

Board Report

Los Angeles County
Metropolitan Transportation
Authority
One Gateway Plaza
3rd Floor Board Room
Los Angeles, CA

File #: 2019-0719, File Type: Informational Report Agenda Number:

OPERATIONS, SAFETY AND CUSTOMER EXPERIENCE COMMITTEE EXECUTIVE MANAGEMENT COMMITTEE OCTOBER 17, 2019

SUBJECT: MONTHLY UPDATE ON TRANSIT SAFETY AND SECURITY PERFORMANCE

ACTION: RECEIVE AND FILE

RECOMMENDATION

RECEIVE AND FILE Transit Safety and Security Report.

ISSUE

This report reflects August 2019 performance data as reported under the transit policing deployment strategy which is a combination of in-house fare compliance officers, private security for fixed assets and a multi-agency law enforcement deployment strategy by the Los Angeles Police Department (LAPD), Los Angeles County Sheriff's Department (LASD), and Long Beach Police Department (LBPD). The information in this report summarizes Crimes Against Persons, Crimes Against Property, and Crimes Against Society data under Uniform Crime Reporting (UCR) Program, average emergency response times, assaults on bus operators, and Metro's fare compliance and homeless outreach efforts. The Six Key Performance Indicators (KPI) are Uniform Crime Reporting guidelines, Average Emergency Response Times, Percentage of Time Spent on the System, Ratio of Staffing Levels vs Vacant Assignments, Ratio of Proactive vs Dispatched Activity, and Number of Grade Crossing Operations.

BACKGROUND

UCR is a National Incident-Based Reporting System from the US Department of Justice. It captures crime offenses in one of three categories: Crimes Against Persons, Crimes Against Property, and Crimes Against Society.

DISCUSSION

Crime stats are as follows:

Crimes Against Persons

For the month of August 2019, crimes against persons decreased by 20 crimes system-wide compared to the same period last year.

Crimes Against Property

For the month of August 2019, crimes against property decreased by 2 crimes system-wide compared to the same period last year.

Crimes Against Society

For the month of August 2019, crimes against society increased by 9 crimes system-wide compared to the same period last year.

Bus Operator Assaults

There were 2 bus operator assaults reported in August, which is 6 fewer compared to the same period last year.

Average Emergency Response Times:

Emergency response times averaged 5.52 minutes for the month of August.

Physical Security Improvements:

The Systems Security and Law Enforcement division continues to provide a secure and safe environment for our patrons and employees. The New Blue Line North construction started on June 1st, and an effective policing plan for the bus-only lanes in Los Angeles was developed. We worked closely with the LAPD, LA Sheriff and Metro to provide coverage for the bus-only lanes and the heavily-trafficked area South of Olympic Blvd.

The New Blue Line North construction team was confronted with multiple thefts of copper wire along the tracks during August. Metro Construction and Security teamed up to deploy law enforcement, contract security and Metro personnel along the Blue Line to thwart the thefts, which would have affected the opening date of the New Blue Line if they continued.

We deployed the Thruvision explosive detection device on August 6th. We worked closely with the Los Angeles Police Department and Metro Security to develop a concept of the operation for the deployment.

We continue to improve our new Transit Watch application, and we hope to have the prototype ready this winter.

The Red Line ancillary area surge continues, and we are making progress with securing our underground rail stations.

Emergency Management: August 2019

The Office of Emergency Management has the responsibility of comprehensively planning for, responding to and recovering from large-scale emergencies and disasters that impact Los Angeles County Metropolitan Transportation Authority and our stakeholders.

Training & Exercise:

 August 16, 2019 - Gold Line Police Response Instructional Video: Developed training video for new Metro staff and law enforcement entities whom functions relate to responding to

- an incident. A secondary learning tool demonstrating visual actions required by Metro Rail Operations and LAPD in coordination and communication in response to a criminal light rail incident.
- August 30, 2019 First Responder Rail Safety 15 min Video. Updated the 2001 rail safety
 video with inclusion of new rail systems, emergency equipment, and updated procedures to
 ensure the safety of law enforcement and fire department personnel during incident response
 to Metro Rail Systems.

Outreach & Preparedness

 Preparing to observe National Preparedness Month, September 2019. This September will be the first annual observance of National Preparedness Month at LA Metro. Activities will promote emergency preparedness to employees and Metro Riders.

ATTACHMENTS

Attachment A - System-Wide Law Enforcement Overview August 2019

Attachment B - MTA Supporting Data August 2019

Attachment C - Key Performance Indicators August 2019

Attachment D - Transit Police Summary August 2019

Prepared by: Aston T. Greene, Interim Chief, System Security and Law Enforcement,

(213) 922-2599

Reviewed by: Phillip A. Washington, Chief Executive Officer, (213) 922-7555

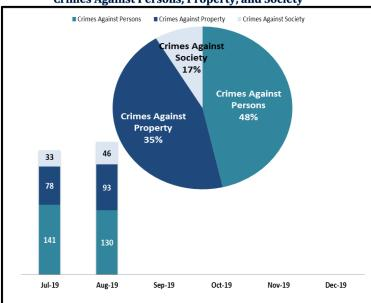
Phillip A. Washington Chief Executive Officer

SYSTEM-WIDE LAW ENFORCEMENT OVERVIEW

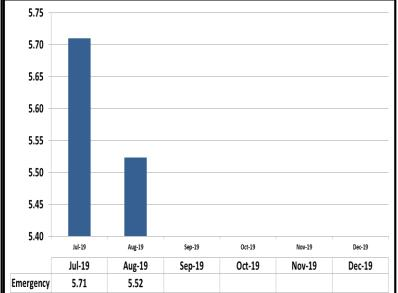
AUGUST 2019

Attachment A

Crimes Against Persons, Property, and Society



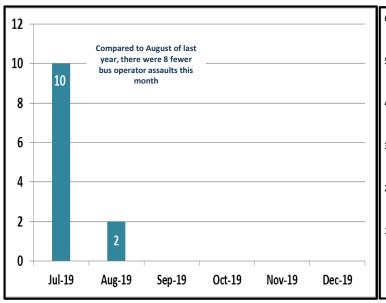
Average Emergency Response Times



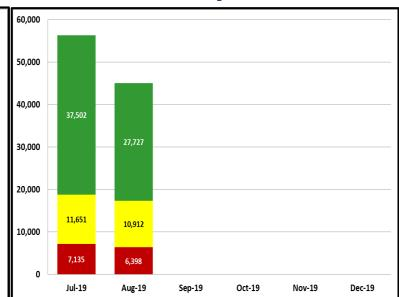
When compared to the same period last year, Crimes Against Persons decreased by 20 crimes, Crimes Against Property decreased by 2 crimes, and Crimes Against Society increased by 9 crimes.

Average emergency response time was 5.71 mins.

Bus Operator Assaults



Fare Compliance



Green Checks- Occurs when a patron has valid fare

Yellow Checks- Occurs when a patron has valid fare, but did not tap at transfer station

Red Checks- Occurs when a patron has invalid fare

MONTHLY UPDATE ON TRANSIT POLICING PERFORMANCE - AUGUST 2019

REPORTED CRIME					
CRIMES AGAINST PERSONS	LAPD	LASD	LBPD	FYTD	
Homicide	0	0	0	0	
Rape	0	0	0	0	
Robbery	0	2	1	7	
Aggravated Assault	0	2	0	3	
Aggravated Assault on Operator	0	0	0	0	
Battery	0	2	1	8	
Battery Rail Operator	0	0	0	0	
Sex Offenses	0	1	0	1	
SUB-TOTAL	0	7	2	19	
CRIMES AGAINST PROPERTY	LAPD	LASD	LBPD	FYTD	
Burglary	0	0	0	0	
Larceny	0	2	1	3	
Bike Theft	0	0	0	0	
Motor Vehicle Theft	0	0	0	1	
Arson	0	0	0	0	
Vandalism	0	0	0	3	
Other	0	0	0	0	
SUB-TOTAL	0	2	1	7	
CRIMES AGAINST SOCIETY	LAPD	LASD	LBPD	FYTD	
Weapons	0	2	1	6	
Narcotics	0	10	0	12	
Trespassing	0	4	0	4	
SUB-TOTAL	0	16	1	22	
TOTAL	0	25	4	48	

CRIMES PER STATION						
STATION	CRIMES AGAINST PERSONS	CRIMES AGAINST PROPERTY	CRIMES AGAINST SOCIETY	FYTD		
7th St/Metro Ctr	0	0	0	1		
Pico	0	0	0	0		
Grand/LATTC	0	0	0	0		
San Pedro St	0	0	0	0		
Washington	0	0	0	0		
Vernon	0	0	0	0		
Slauson	0	0	2	5		
Florence	0	1	4	5		
Firestone	0	0	0	1		
103rd St/Watts Towers	0	0	0	0		
Willowbrook/Rosa Parks	3	1	2	12		
Compton	4	0	5	12		
Artesia	0	0	3	5		
Del Amo	0	0	0	1		
Wardlow	0	0	0	0		
Willow St	0	0	0	0		
PCH	1	0	1	4		
Anaheim St	1	0	0	1		
5th St	0	1	0	1		
1st St	0	0	0	0		
Downtown Long Beach	0	0	0	0		
Pacific Av	0	0	0	0		
Blue Line Rail Yard	0	0	0	0		
Total	9	3	17	48		

ARRESTS						
AGENCY LAPD LASD LBPD FYTD						
Felony	3	14	9	69		
Misdemeanor	8	49	35	172		
TOTAL	11	63	44	241		

CITATIONS						
AGENCY LAPD LASD LBPD FYTD						
Other Citations	1,302	63	37	2,955		
Vehicle Code Citations	900	5	125	2,095		
TOTAL	2,202	68	162	5,050		

CALLS FOR SERVICE						
AGENCY LAPD LASD LBPD FYTD						
3	68	8	155			
11	51	44	200			
3	7	16	53			
17	126	68	408			
	3 11 3	LAPD LASD 3 68 11 51 3 7	LAPD LASD LBPD 3 68 8 11 51 44 3 7 16			

DISPATCHED VS. PROACTIVE					
AGENCY	LAPD	LASD	LBPD		
Dispatched	18%	3%	4%		
Proactive	82%	97%	96%		
TOTAL	100%	100%	100%		

PERCENTAGE OF TIME ON THE RAIL SYSTEM				
Blue Line-LAPD 89%				
Blue Line-LASD	65%			
Blue Line-LBPD	70%			

GRADE CROSSING OPERATIONS					
LOCATION	LAPD	LASD	LBPD	FYTD	
Washington St	13	0	0	13	
Flower St	5	0	0	5	
103rd St	1	0	0	1	
Wardlow Rd	0	0	3	3	
Pacific Ave.	0	0	0	0	
Willowbrook	0	33	0	33	
Slauson	0	6	0	6	
Firestone	0	5	0	5	
Florence	0	13	0	13	
Compton	0	37	0	37	
Artesia	0	5	0	5	
Del Amo	0	1	0	1	
Long Beach Blvd	0	0	0	0	
TOTAL	19	100	3	122	

LEGEND Los Angeles Police Department Los Angeles County Sheriff's Department Long Beach Police Department

GREEN LINE

ATTACHMENT B

REPORTED CRIME					
CRIMES AGAINST PERSONS	LAPD	LASD	FYTD		
Homicide	0	0	0		
Rape	0	2	2		
Robbery	0	1	8		
Aggravated Assault	0	2	3		
Aggravated Assault on Operator	0	0	0		
Battery	0	4	10		
Battery Rail Operator	0	0	0		
Sex Offenses	0	0	1		
SUB-TOTAL	0	9	24		
CRIMES AGAINST PROPERTY	LAPD	LASD	FYTD		
Burglary	0	0	0		
Larceny	1	0	5		
Bike Theft	0	0	0		
Motor Vehicle Theft	0	0	0		
Arson	0	0	0		
Vandalism	0	1	2		
SUB-TOTAL	1	1	7		
CRIMES AGAINST SOCIETY	LAPD	LASD	FYTD		
Weapons	0	2	3		
Narcotics	0	2	8		
Trespassing	0	0	0		
SUB-TOTAL	0	4	11		
TOTAL	1	14	42		

CRIMES PER STATION					
STATION	CRIMES AGAINST PERSONS	CRIMES AGAINST PROPERTY	CRIMES AGAINST SOCIETY	FYTD	
Redondo Beach	0	0	1	2	
Douglas	0	0	0	0	
El Segundo	1	0	0	1	
Mariposa	0	0	0	0	
Aviation/LAX	0	0	0	0	
Hawthorne/Lennox	0	0	0	0	
Crenshaw	0	0	0	2	
Vermont/Athens	3	0	0	4	
Harbor Fwy	0	0	0	0	
Avalon	0	1	0	3	
Willowbrook/Rosa Parks	1	0	2	14	
Long Beach Bl	0	1	0	6	
Lakewood Bl	0	0	1	4	
Norwalk	4	0	0	6	
Total	9	2	4	42	

ARRESTS						
AGENCY LAPD LASD FYTD						
Felony	1	6	14			
Misdemeanor	0	33	79			
TOTAL	1	39	93			

CITATIONS						
AGENCY LAPD LASD FYTD						
Other Citations	10	42	112			
Vehicle Code Citations	19	14	40			
TOTAL	29	56	152			

CALLS FOR SERVICE				
AGENCY	LAPD	LASD	FYTD	
Routine	1	103	201	
Priority	10	75	171	
Emergency	1	14	25	
TOTAL	12	192	397	

DISPATCHED VS. PROACTIVE				
AGENCY LAPD LASD				
Dispatched	16%	5%		
Proactive	84%	95%		
TOTAL 100% 100%				

PERCENTAGE OF TIME SPENT ON THE RAIL SYSTEM			
Green Line-LAPD 90%			
Green Line-LASD	85%		

LEGEND
Los Angeles Police Department
Los Angeles County Sheriff's Department

MONTHLY UPDATE ON TRANSIT POLICING PERFORMANCE - AUGUST 2019

REPORTED CRIME					
CRIMES AGAINST PERSONS	LAPD	LASD	FYTD		
Homicide	0	0	0		
Rape	0	0	0		
Robbery	2	0	2		
Aggravated Assault	1	0	4		
Aggravated Assault on Operator	0	0	0		
Battery	4	0	7		
Battery Rail Operator	0	0	0		
Sex Offenses	0	0	2		
SUB-TOTAL	7	0	15		
CRIMES AGAINST PROPERTY	LAPD	LASD	FYTD		
Burglary	0	0	0		
Larceny	8	1	20		
Bike Theft	1	0	7		
Motor Vehicle Theft	0	0	0		
Arson	0	0	0		
Vandalism	0	1	1		
SUB-TOTAL	9	2	28		
CRIMES AGAINST SOCIETY	LAPD	LASD	FYTD		
Weapons	0	0	1		
Narcotics	0	0	0		
Trespassing	0	0	1		
SUB-TOTAL	0	0	2		
TOTAL	16	2	45		

CRIMES PER STATION				
STATION	CRIMES AGAINST PERSONS	CRIMES AGAINST PROPERTY	CRIMES AGAINST SOCIETY	FYTD
7th St/Metro Ctr	0	1	0	1
Pico	0	0	0	0
LATTC/Ortho Institute	1	0	0	7
Jefferson/USC	0	0	0	2
Expo Park/USC	0	0	0	1
Expo/Vermont	1	1	0	3
Expo/Western	1	1	1	5
Expo/Crenshaw	1	0	0	2
Farmdale	1	2	0	4
Expo/La Brea	0	0	0	2
La Cienega/Jefferson	0	1	0	1
Culver City	0	0	1	2
Palms	0	0	0	0
Westwood/Rancho Park	0	0	0	0
Expo/Sepulveda	0	1	0	4
Expo/Bundy	1	2	0	7
26th St/Bergamot	0	0	0	1
17th St/SMC	0	0	0	0
Downtown Santa Monica	1	0	0	3
Expo Line Rail Yard	0	0	0	0
Total	7	9	2	45

ARRESTS				
AGENCY LAPD LASD FYTD				
Felony	1	0	3	
Misdemeanor	10	1	14	
TOTAL	11	1	17	

CITATIONS					
AGENCY LAPD LASD FYTD					
Other Citations	27	2	33		
Vehicle Code Citations	16	1	17		
TOTAL	43	3	50		

CALLS FOR SERVICE					
AGENCY LAPD LASD FYTD					
Routine	1	48	92		
Priority	45	38	154		
Emergency	7	3	17		
TOTAL	53	89	263		

DISPATCHED VS. PROACTIVE				
AGENCY LAPD LASD				
Dispatched	20%	9%		
Proactive	80%	91%		
TOTAL 100% 100%				

PERCENTAGE OF TIME SPENT ON THE RAIL SYSTEM			
Expo Line-LAPD 89%			
Expo Line-LASD	91%		

GRADE CROSSING OPERATIONS					
LOCATION LAPD LASD FYTD					
Exposition Blvd	151	0	151		
Santa Monica	0	54	54		
Culver City	0	1	1		
TOTAL	151	55	206		

LEGEND Los Angeles Police Department Los Angeles County Sheriff's Department

MONTHLY UPDATE ON TRANSIT POLICING PERFORMANCE - AUGUST 2019

REPORTED CRIME				
CRIMES AGAINST PERSONS	LAPD	FYTD		
Homicide	0	0		
Rape	0	0		
Robbery	5	8		
Aggravated Assault	7	14		
Aggravated Assault on Operator	0	0		
Battery	21	38		
Battery Rail Operator	0	0		
Sex Offenses	1	4		
SUB-TOTAL	34	64		
CRIMES AGAINST PROPERTY	LAPD	FYTD		
Burglary	0	0		
Larceny	18	24		
Bike Theft	1	3		
Motor Vehicle Theft	0	0		
Arson	0	0		
Vandalism	2	3		
SUB-TOTAL	21	30		
CRIMES AGAINST SOCIETY	LAPD	FYTD		
Weapons	0	0		
Narcotics	0	0		
Trespassing	3	5		
SUB-TOTAL	3	5		
TOTAL	58	99		

CRIMES PER STATION				
STATION	CRIMES AGAINST PERSONS	CRIMES AGAINST PROPERTY	CRIMES AGAINST SOCIETY	FYTD
Union Station	4	5	2	16
Civic Center/Grand Park	0	0	0	0
Pershing Square	4	4	0	12
7th St/Metro Ctr	5	1	0	9
Westlake/MacArthur Park	6	2	0	13
Wilshire/Vermont	2	2	0	9
Wilshire/Normandie	0	0	0	0
Vermont/Beverly	3	0	0	8
Wilshire/Western	1	0	0	2
Vermont/Santa Monica	0	1	1	5
Vermont/Sunset	1	0	0	1
Hollywood/Western	3	0	0	4
Hollywood/Vine	1	1	0	2
Hollywood/Highland	0	1	0	4
Universal City/Studio City	2	0	0	3
North Hollywood	2	4	0	11
Red Line Rail Yard	0	0	0	0
Total	34	21	3	99

ARRESTS				
AGENCY	LAPD	FYTD		
Felony	32	72		
Misdemeanor	106	201		
TOTAL	138	273		

CITATIONS			
AGENCY	LAPD	FYTD	
Other Citations	549	1,344	
Vehicle Code Citations	209	431	
TOTAL	758	1,775	

CALLS FOR SERVICE					
AGENCY	LAPD FYTD				
Routine	3	6			
Priority	74	167			
Emergency	7	15			
TOTAL	84	188			

DISPATCHED VS. PROACTIVE			
AGENCY LAPD			
Dispatched	23%		
Proactive	77%		
TOTAL	100%		

PERCENTAGE OF TIME SPENT O	N THE RAIL SYSTEN
Red Line- LAPD	84%

LEGEND Los Angeles Police Department

MONTHLY UPDATE ON TRANSIT POLICING PERFORMANCE - AUGUST 2019

REPORTED CRIME					
CRIMES AGAINST PERSONS	LAPD	LASD	FYTD		
Homicide	0	0	0		
Rape	0	0	0		
Robbery	1	1	4		
Aggravated Assault	1	0	2		
Aggravated Assault on Operator	0	0	0		
Battery	2	2	4		
Battery Rail Operator	0	0	0		
Sex Offenses	0	1	1		
SUB-TOTAL	4	4	11		
CRIMES AGAINST PROPERTY	LAPD	LASD	FYTD		
Burglary	0	0	0		
Larceny	3	3	11		
Bike Theft	0	2	3		
Motor Vehicle Theft	0	0	1		
Arson	0	0	0		
Vandalism	1	4	7		
SUB-TOTAL	4	9	22		
CRIMES AGAINST SOCIETY	LAPD	LASD	FYTD		
Weapons	0	1	1		
Narcotics	0	1	3		
Trespassing	0	0	0		
SUB-TOTAL	0	2	4		
TOTAL	8	15	37		

CRIMES PER STATION				
STATION	CRIMES AGAINST PERSONS	CRIMES AGAINST PROPERTY	CRIMES AGAINST SOCIETY	FYTD
APU/Citrus College	1	0	0	2
Azusa Downtown	0	1	0	1
Irwindale	0	1	0	3
Duarte/City of Hope	0	2	0	5
Monrovia	0	2	0	2
Arcadia	0	0	0	0
Sierra Madre Villa	1	0	0	2
Allen	0	1	0	1
Lake	0	1	1	2
Memorial Park	0	1	0	2
Del Mar	1	0	0	1
Fillmore	0	0	1	1
South Pasadena	0	0	0	1
Highland Park	0	1	0	2
Southwest Museum	0	0	0	1
Heritage Square	0	0	0	0
Lincoln/Cypress	0	0	0	0
Chinatown	1	0	0	1
Union Station	0	1	0	2
Little Tokyo/Arts Dist	1	1	0	2
Pico/Aliso	1	0	0	1
Mariachi Plaza	0	0	0	0
Soto	1	1	0	3
Indiana (both LAPD & LASD)	0	0	0	1
Maravilla	0	0	0	0
East LA Civic Ctr	0	0	0	0
Atlantic	1	0	0	1
Total	8	13	2	37 Page 5

ARRESTS				
AGENCY	LAPD	LASD	FYTD	
Felony	1	6	9	
Misdemeanor	4	22	51	
TOTAL	5	28	60	

CITATIONS					
AGENCY	LAPD	LASD	FYTD		
Other Citations	33	30	143		
Vehicle Code Citations	9	2	39		
TOTAL 42 32 182					

CALLS FOR SERVICE			
AGENCY	LAPD	LASD	FYTD
Routine	1	73	150
Priority	47	107	297
Emergency	1	15	33
TOTAL	49	195	480

DISPATCHED VS. PROACTIVE					
AGENCY LAPD LASD					
Dispatched	21%	3%			
Proactive	79%	97%			
TOTAL 100% 100%					

PERCENTAGE OF TIME SPENT ON THE RAIL SYSTEM			
Gold Line-LAPD 89%			
Gold Line-LASD	72%		

GRADE CROSSING OPERATIONS							
LOCATION LAPD LASD FYTD							
Marmion Way	107	0	107				
Arcadia Station	0	10	10				
Irwindale	0	2	2				
Monrovia	0	11	11				
City of Pasadena	0	9	9				
Magnolia Ave	0	0	0				
Duarte Station	0	2	2				
City Of Azusa	0	13	13				
South Pasadena	0	18	18				
City Of East LA	0	6	6				
Figueroa St	52	0	52				
TOTAL GOAL= 10	159	71	230				

LEGEND Los Angeles Police Department Los Angeles County Sheriff's Department

ORANGE LINE

ATTACHMENT B

MONTHLY UPDATE ON TRANSIT POLICING PERFORMANCE - AUGUST 2019

REPORTED CRIME					
AAAAAAAAAA					
CRIMES AGAINST PERSONS	LAPD	FYTD			
Homicide	0	1			
Rape	0	0			
Robbery	1	1			
Aggravated Assault	1	1			
Aggravated Assault on Operator	0	0			
Battery	3	5			
Battery Bus Operator	0	0			
Sex Offenses	0	0			
SUB-TOTAL	5	8			
CRIMES AGAINST PROPERTY	LAPD	FYTD			
Burglary	0	0			
Larceny	1	2			
Bike Theft	0	1			
Motor Vehicle Theft	0	0			
Arson	0	0			
Vandalism	0	0			
SUB-TOTAL	1	3			
CRIMES AGAINST SOCIETY	LAPD	FYTD			
Weapons	0	0			
Narcotics	0	0			
Trespassing	0	0			
SUB-TOTAL	0	0			
TOTAL	6	11			

CRIMES PER STATION				
STATION	CRIMES AGAINST PERSONS	CRIMES AGAINST PROPERTY	CRIMES AGAINST SOCIETY	FYTD
North Hollywood	2	0	0	3
Laurel Canyon	0	0	0	0
Valley College	0	0	0	0
Woodman	0	0	0	0
Van Nuys	0	1	0	1
Sepulveda	0	0	0	0
Woodley	0	0	0	1
Balboa	0	0	0	1
Reseda	0	0	0	0
Tampa	0	0	0	0
Pierce College	0	0	0	0
De Soto	0	0	0	0
Canoga	1	0	0	1
Warner Center	0	0	0	0
Sherman Way	0	0	0	0
Roscoe	1	0	0	1
Nordhoff	0	0	0	2
Chatsworth	1	0	0	1
Total	5	1	0	11

ARRESTS				
AGENCY LAPD FYT				
Felony	0	3		
Misdemeanor	8	11		
TOTAL	8	14		

CITATIONS				
AGENCY LAPD FYT				
Other Citations	246	374		
Vehicle Code Citations	237	378		
TOTAL	483	752		

CALLS FOR SERVICE					
AGENCY LAPD FYTD					
Routine	0	0			
Priority	24	31			
Emergency	1	2			
TOTAL	25	33			

DISPATCHED VS. PROACTIVE			
AGENCY LAPD			
Dispatched	18%		
Proactive 82%			
TOTAL	100%		

PERCENTAGE OF TIME SPENT ON	THE BUS SYSTEM
Orange Line- LAPD	89%

LEGEND Los Angeles Police Department

SILVER LINE

ATTACHMENT B

REPORTED CRIME							
CRIMES AGAINST PERSONS	CRIMES AGAINST PERSONS LAPD LASD FYTD						
Homicide	0	0	0				
Rape	0	0	0				
Robbery	0	0	0				
Aggravated Assault	0	0	0				
Aggravated Assault on Operator	0	0	0				
Battery	1	0	1				
Battery Bus Operator	0	0	0				
Sex Offenses	0	0	0				
SUB-TOTAL	1	0	1				
CRIMES AGAINST PROPERTY	LAPD	LASD	FYTD				
Burglary	0	0	0				
Larceny	1	0	1				
Bike Theft	0	0	0				
Motor Vehicle Theft	0	0	0				
Arson	0	0	0				
Vandalism	0	0	0				
SUB-TOTAL	1	0	1				
CRIMES AGAINST SOCIETY	LAPD	LASD	FYTD				
Weapons	0	0	0				
Narcotics	0	0	0				
Trespassing	0	0	0				
SUB-TOTAL	0	0	0				
TOTAL	2	0	2				

CRIMES PER STATION				
STATION	CRIMES AGAINST PERSONS	CRIMES AGAINST PROPERTY	CRIMES AGAINST SOCIETY	FYTD
El Monte	0	0	0	0
Cal State LA	0	0	0	0
LAC/USC Medical Ctr	0	0	0	0
Alameda	0	0	0	0
Downtown	0	1	0	1
37th St/USC	0	0	0	0
Slauson	0	0	0	0
Manchester	0	0	0	0
Harbor Fwy	0	0	0	0
Rosecrans	0	0	0	0
Harbor Gateway Transit Ctr	0	0	0	0
Carson	0	0	0	0
PCH	0	0	0	0
San Pedro/Beacon	1	0	0	1
Total	1	1	0	2

ARRESTS						
AGENCY LAPD LASD FYTD						
Felony	0	0	0			
Misdemeanor	2	0	10			
TOTAL 2 0						

CITATIONS							
AGENCY LAPD LASD FYTD							
Other Citations	211	0	417				
Vehicle Code Citations	286	0	487				
TOTAL 497 0 904							

CALLS FOR SERVICE						
AGENCY	LAPD LASD FYTE					
Routine	0	2	5			
Priority	7	1	18			
Emergency	0	0	1			
TOTAL	7	3	24			

DISPATCHED VS. PROACTIVE				
AGENCY LAPD LASD				
Dispatched	18%	0%		
Proactive	82%	100%		
TOTAL 100% 100%				

PERCENTAGE OF TIME SPENT ON THE BUS SYSTEM				
Silver Line- LAPD 90%				
Silver Line- LASD 91%				

LEGEND	
Los Angeles Police Department	
Los Angeles County Sheriff's Department	

BUS PATROL

ATTACHMENT B

REPORTED CRIME								
CRIMES AGAINST PERSONS LAPD LASD FYTD								
Homicide	0	0	0					
Rape	0	0	0					
Robbery	7	2	15					
Aggravated Assault	3	2	14					
Aggravated Assault on Operator	0	0	1					
Battery	25	1	52					
Battery Bus Operator	2	0	11					
Sex Offenses	3	0	11					
SUB-TOTAL	40	5	104					
CRIMES AGAINST PROPERTY	LAPD	LASD	FYTD					
Burglary	0	0	0					
Larceny	20	7	47					
Bike Theft	3	0	4					
Motor Vehicle Theft	0	0	0					
Arson	0	0	0					
Vandalism	2	0	7					
SUB-TOTAL	25	7	58					
CRIMES AGAINST SOCIETY	LAPD	LASD	FYTD					
Weapons	0	1	3					
Narcotics	0	15	23					
Trespassing	0	1	3					
SUB-TOTAL	0	17	29					
TOTAL	65	29	191					

LASD's Crimes per Sector			
Sector		FYTD	
Westside	1	3	
San Fernando	0	0	
San Gabriel Valley	1	8	
Gateway Cities	13	25	
South Bay	14	25	
Total	29	61	

LAPD's Crimes per Sector			
Sector		FYTD	
Valley Bureau			
Van Nuys	2	4	
West Valley	1	1	
North Hollywood	2	5	
Foothill	0	0	
Devonshire	1	3	
Mission	1	3	
Topanga	1	2	
Central	Bureau		
Central	10	24	
Rampart	3	8	
Hollenbeck	1	2	
Northeast	0	1	
Newton	8	11	
West Bureau			
Hollywood	1	3	
Wilshire	7	11	
West LA	1	4	
Pacific	1	3	
Olympic	8	12	
Southwe	st Bureau		
Southwest	10	19	
Harbor	0	0	
77th Street	7	11	
Southeast	0	3	
Total	65	130	

ARRESTS					
AGENCY	LAPD	LASD	FYTD		
Felony	3	12	22		
Misdemeanor	0	72	146		
TOTAL	3	84	168		

CITATIONS				
AGENCY	LAPD	LASD	FYTD	
Other Citations	15	76	236	
Vehicle Code Citations	7	28	58	
TOTAL	22	104	294	

CALLS FOR SERVICE					
AGENCY LAPD LASD FYTD					
Routine	2	109	196		
Priority	15	149	336		
Emergency	1	16	31		
TOTAL	18	274	563		

DISPATCHED VS. PROACTIVE			
AGENCY	LAPD	LASD	
Dispatched	18%	2%	
Proactive	82%	98%	
TOTAL	100%	100%	

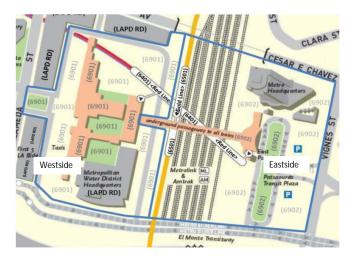
PERCENTAGE OF TIME SPENT ON THE BUS SYSTEM			
LAPD BUS	89%		
LASD BUS	78%		

LEGEND
Los Angeles Police Department
Los Angeles County Sheriff's Department

UNION STATION

ATTACHMENT B

REPORTED CRIME			
CRIMES AGAINST PERSONS	LAPD	FYTD	
Homicide	0	0	
Rape	0	0	
Robbery	1	1	
Aggravated Assault	4	4	
Aggravated Assault on Operator	0	0	
Battery	7	17	
Battery Rail Operator	0	0	
Sex Offenses	0	3	
SUB-TOTAL	12	25	
CRIMES AGAINST PROPERTY	LAPD	FYTD	
Burglary	0	1	
Larceny	9	13	
Bike Theft	0	0	
Motor Vehicle Theft	0	0	
Arson	0	0	
Vandalism	0	1	
SUB-TOTAL	9	15	
CRIMES AGAINST SOCIETY	LAPD	FYTD	
Weapons	0	0	
Narcotics	0	0	
Trespassing	3	6	
SUB-TOTAL	3	6	
TOTAL	24	46	



ARRESTS				
AGENCY LAPD FYTD				
Felony	5	10		
Misdemeanor	18	36		
TOTAL	23	46		

CITATIONS		
AGENCY	LAPD	FYTD
Other Citations	10	64
Vehicle Code Citations	11	22
TOTAL	21	86

CALLS FOR SERVICE			
AGENCY	LAPD	FYTD	
Routine	6	18	
Priority	43	82	
Emergency	4	6	
TOTAL	53	106	

DISPATCHED VS. PROACTIVE			
AGENCY LAPD			
Dispatched	43%		
Proactive	57%		
TOTAL	100%		

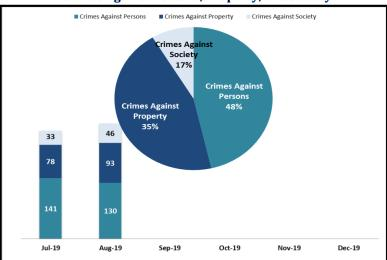
RCENTAGE OF TIME SPENT AT UNION STATI		
LOCATION LAPD		
Union Station	91%	

LEGEND		
Los Angeles Police Department		

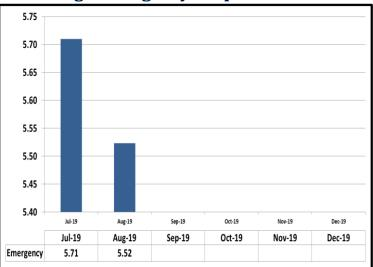
KEY PERFORMANCE INDICATORS AUGUST 2019

Attachment C

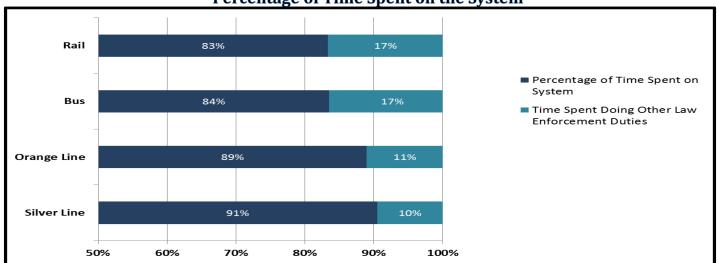
Crimes Against Persons, Property, and Society

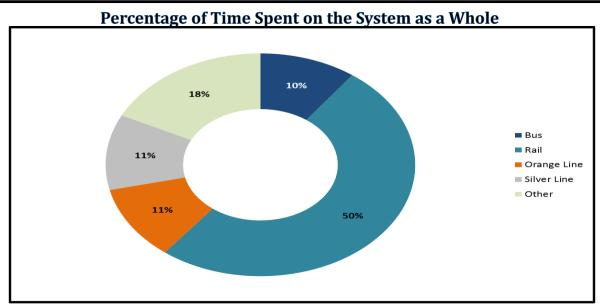


Average Emergency Response Times



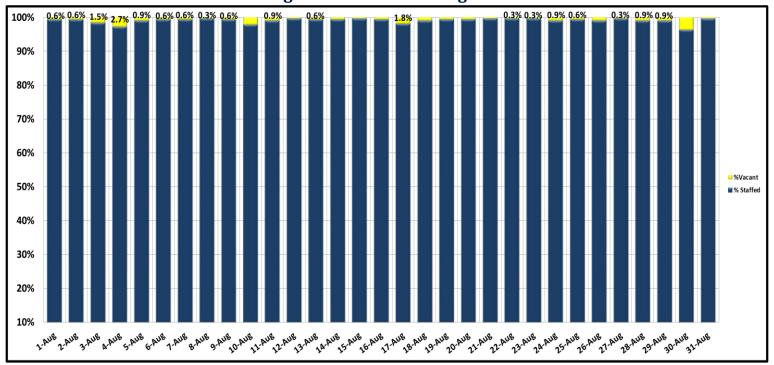
Percentage of Time Spent on the System



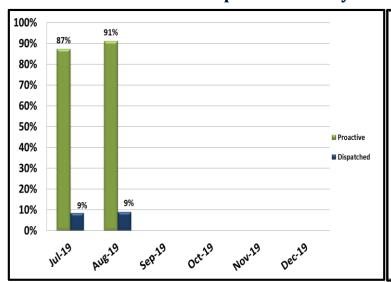


KEY PERFORMANCE INDICATORS AUGUST 2019

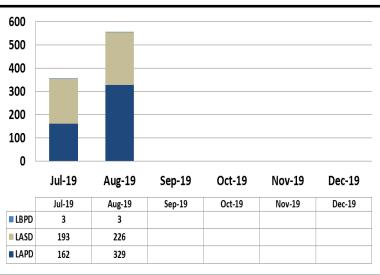
Ratio of Staffing Levels vs Vacant Assignments



Ratio of Proactive vs Dispatched Activity



Grade Crossing Operations



Grade Crossing Operation Locations August:

- 1. Blue Line Stations (122)
- 2. Expo Line Stations (206)
- 3. Gold Line Stations (230)

Transit Police

Monthly Crime Report







Attachment D

	2018	2019
	August	August
CRIMES AGAINST PERSONS		,
Homicide	0	0
Rape	1	2
Robbery	28	24
Aggravated Assault	28	23
Aggravated Assault on Operator	3	0
Battery	70	73
Battery Rail Operator	8	2
Sex Offenses	12	6
SUB-TOTAL	150	130
CRIMES AGAINST PROPERTY		
Burglary	3	0
Larceny	60	75
Bike Theft	10	7
Motor Vehicle Theft	4	0
Arson	0	0
Other	2	0
Vandalism	16	11
SUB-TOTAL	95	93
CRIMES AGAINST SOCIETY		
Weapons	8	7
Narcotics	25	28
Trespassing	4	11
SUB-TOTAL	37	46
TOTAL	282	269
ENFORCEMENT FEFORES		
ENFORCEMENT EFFORTS	007	404
Arrests	267	461
Citations	1,271	4,522
Fare Checks	248,378	45,037
Calls for Service	1,642	1,265



August 2019 Transit Policing Performance Summary 2019-0719

October 17, 2019 Operations, Safety, and Customer Experience Committee Executive Management Committee



August 2019

Systemwide Activity

	2018	2019
	August	August
CRIMES AGAINST PERSONS		
Homicide	0	0
Rape	1	0
Robbery	28	24
Aggravated Assault	28	23
Aggravated Assault on Operator	3	0
Battery	70	73
Battery Rail Operator	8	2
Sex Offenses	12	6
SUB-TOTAL	150	128
CRIMES AGAINST PROPERTY		
Burglary	3	0
Larceny	60	75
Bike Theft	10	7
Motor Vehicle Theft	4	0
Arson	0	0
Other	2	0
Vandalism	16	11
SUB-TOTAL	95	93
CRIMES AGAINST SOCIETY		
Weapons	8	7
Narcotics	25	28
Trespassing	4	11
SUB-TOTAL	37	46
TOTAL	282	267
ENFORCEMENT EFFORTS		
Arrests	267	461
Citations	1,271	4,522
Fare Checks	248,378	45,037
Calls for Service	1,642	1,265



Crimes Against Persons – August 2019

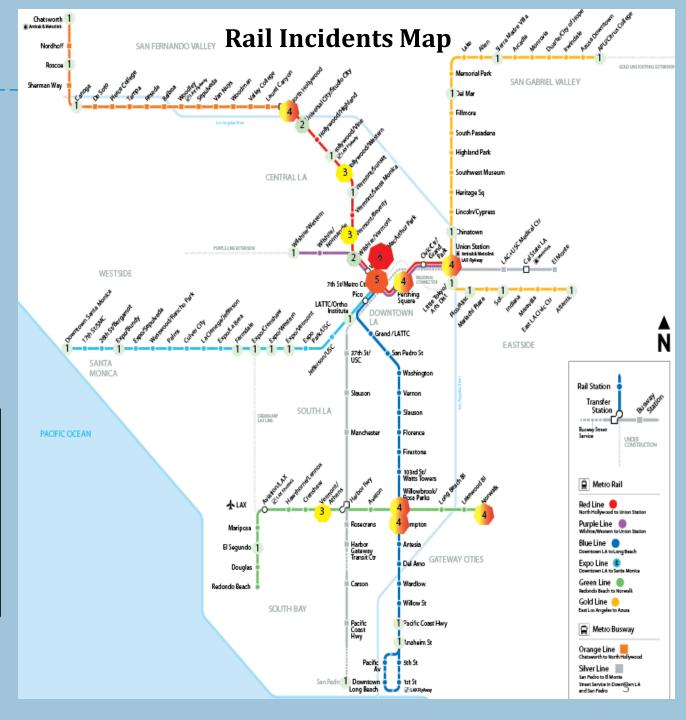
Rail Incidents

CRIMES AGAINST PERSONS	TOTAL
Homicide	0
Rape	0
Robbery	14
Aggravated Assault	14
Aggravated Assault on Operator	0
Battery	40
Battery Rail Operator	0
Sex Offenses	3
SUB-TOTAL	71

Bus Incidents

CRIMES AGAINST PERSONS	TOTAL
Homicide	0
Rape	0
Robbery	9
Aggravated Assault	5
Aggravated Assault on Operator	0
Battery	26
Battery Bus Operator	2
Sex Offenses	3
SUB-TOTAL	45





Crimes Against Property – August 2019

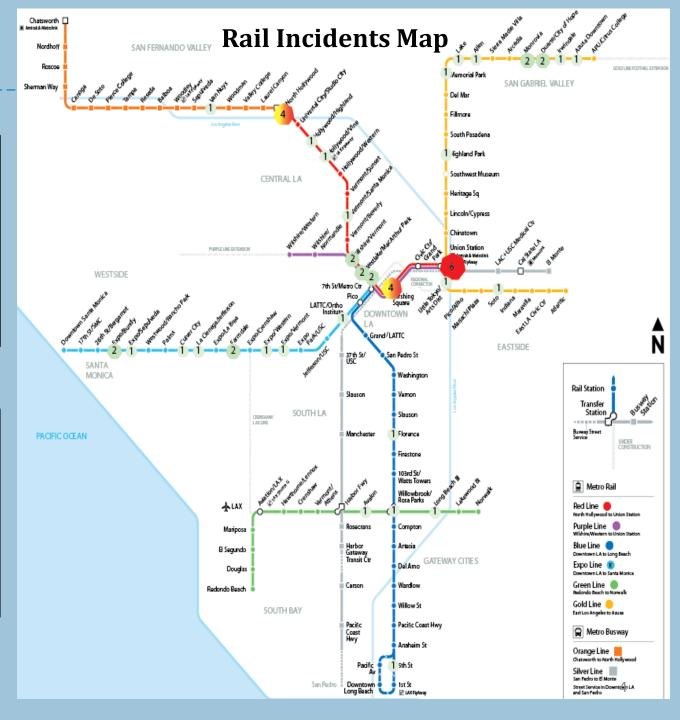
Rail Incidents

CRIMES AGAINST PROPERTY	TOTAL
Burglary	0
Larceny	39
Bike Theft	4
Motor Vehicle Theft	0
Arson	0
Vandalism	9
Other	0
SUB-TOTAL	52

Bus Incidents

CRIMES AGAINST PROPERTY	TOTAL
Burglary	0
Larceny	27
Bike Theft	3
Motor Vehicle Theft	0
Arson	0
Vandalism	2
SUB-TOTAL	32





Crimes Against Society – August 2019

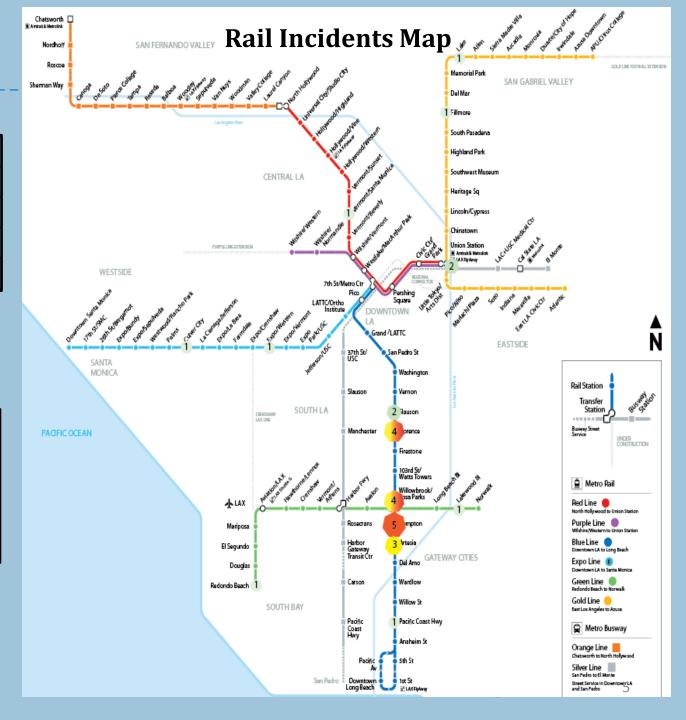
Rail Incidents

CRIMES AGAINST SOCIETY	TOTAL
Weapons	6
Narcotics	13
Trespassing	7
SUB-TOTAL	26

Bus Incidents

CRIMES AGAINST SOCIETY	TOTAL
Weapons	1
Narcotics	15
Trespassing	1
SUB-TOTAL	17





August 2019

Emergency Management

August 16th – Gold Line Emergency Response
 Instructional Video – Completed training video for
 Metro personnel and law enforcement agencies'
 coordination and communication in responding to a
 light rail criminal incident.

August 30th – First Responder Rail Safety Video – Updated the 2001 rail safety video to include new rail systems, emergency equipment, and updated procedures.



August 2019

Video Presentation



METRO EMERGENCY MANAGEMENT DEPARTMENT PRESENTS:





Board Report

Los Angeles County
Metropolitan Transportation
Authority
One Gateway Plaza
3rd Floor Board Room
Los Angeles, CA

File #: 2019-0719, File Type: Informational Report Agenda Number:

OPERATIONS, SAFETY AND CUSTOMER EXPERIENCE COMMITTEE EXECUTIVE MANAGEMENT COMMITTEE OCTOBER 17, 2019

SUBJECT: MONTHLY UPDATE ON TRANSIT SAFETY AND SECURITY PERFORMANCE

ACTION: RECEIVE AND FILE

RECOMMENDATION

RECEIVE AND FILE Transit Safety and Security Report.

ISSUE

This report reflects August 2019 performance data as reported under the transit policing deployment strategy which is a combination of in-house fare compliance officers, private security for fixed assets and a multi-agency law enforcement deployment strategy by the Los Angeles Police Department (LAPD), Los Angeles County Sheriff's Department (LASD), and Long Beach Police Department (LBPD). The information in this report summarizes Crimes Against Persons, Crimes Against Property, and Crimes Against Society data under Uniform Crime Reporting (UCR) Program, average emergency response times, assaults on bus operators, and Metro's fare compliance and homeless outreach efforts. The Six Key Performance Indicators (KPI) are Uniform Crime Reporting guidelines, Average Emergency Response Times, Percentage of Time Spent on the System, Ratio of Staffing Levels vs Vacant Assignments, Ratio of Proactive vs Dispatched Activity, and Number of Grade Crossing Operations.

BACKGROUND

UCR is a National Incident-Based Reporting System from the US Department of Justice. It captures crime offenses in one of three categories: Crimes Against Persons, Crimes Against Property, and Crimes Against Society.

DISCUSSION

Crime stats are as follows:

Crimes Against Persons

For the month of August 2019, crimes against persons decreased by 20 crimes system-wide compared to the same period last year.

Crimes Against Property

For the month of August 2019, crimes against property decreased by 2 crimes system-wide compared to the same period last year.

Crimes Against Society

For the month of August 2019, crimes against society increased by 9 crimes system-wide compared to the same period last year.

Bus Operator Assaults

There were 2 bus operator assaults reported in August, which is 6 fewer compared to the same period last year.

Average Emergency Response Times:

Emergency response times averaged 5.52 minutes for the month of August.

Physical Security Improvements:

The Systems Security and Law Enforcement division continues to provide a secure and safe environment for our patrons and employees. The New Blue Line North construction started on June 1st, and an effective policing plan for the bus-only lanes in Los Angeles was developed. We worked closely with the LAPD, LA Sheriff and Metro to provide coverage for the bus-only lanes and the heavily-trafficked area South of Olympic Blvd.

The New Blue Line North construction team was confronted with multiple thefts of copper wire along the tracks during August. Metro Construction and Security teamed up to deploy law enforcement, contract security and Metro personnel along the Blue Line to thwart the thefts, which would have affected the opening date of the New Blue Line if they continued.

We deployed the Thruvision explosive detection device on August 6th. We worked closely with the Los Angeles Police Department and Metro Security to develop a concept of the operation for the deployment.

We continue to improve our new Transit Watch application, and we hope to have the prototype ready this winter.

The Red Line ancillary area surge continues, and we are making progress with securing our underground rail stations.

Emergency Management: August 2019

The Office of Emergency Management has the responsibility of comprehensively planning for, responding to and recovering from large-scale emergencies and disasters that impact Los Angeles County Metropolitan Transportation Authority and our stakeholders.

Training & Exercise:

 August 16, 2019 - Gold Line Police Response Instructional Video: Developed training video for new Metro staff and law enforcement entities whom functions relate to responding to

- an incident. A secondary learning tool demonstrating visual actions required by Metro Rail Operations and LAPD in coordination and communication in response to a criminal light rail incident.
- August 30, 2019 First Responder Rail Safety 15 min Video. Updated the 2001 rail safety
 video with inclusion of new rail systems, emergency equipment, and updated procedures to
 ensure the safety of law enforcement and fire department personnel during incident response
 to Metro Rail Systems.

Outreach & Preparedness

 Preparing to observe National Preparedness Month, September 2019. This September will be the first annual observance of National Preparedness Month at LA Metro. Activities will promote emergency preparedness to employees and Metro Riders.

ATTACHMENTS

Attachment A - System-Wide Law Enforcement Overview August 2019

Attachment B - MTA Supporting Data August 2019

Attachment C - Key Performance Indicators August 2019

Attachment D - Transit Police Summary August 2019

Prepared by: Aston T. Greene, Interim Chief, System Security and Law Enforcement,

(213) 922-2599

Reviewed by: Phillip A. Washington, Chief Executive Officer, (213) 922-7555

Phillip A. Washington Chief Executive Officer



Board Report

Los Angeles County
Metropolitan Transportation
Authority
One Gateway Plaza
3rd Floor Board Room
Los Angeles, CA

File #: 2019-0719, File Type: Informational Report Agenda Number:

OPERATIONS, SAFETY AND CUSTOMER EXPERIENCE COMMITTEE EXECUTIVE MANAGEMENT COMMITTEE OCTOBER 17, 2019

SUBJECT: MONTHLY UPDATE ON TRANSIT SAFETY AND SECURITY PERFORMANCE

ACTION: RECEIVE AND FILE

RECOMMENDATION

RECEIVE AND FILE Transit Safety and Security Report.

ISSUE

This report reflects August 2019 performance data as reported under the transit policing deployment strategy which is a combination of in-house fare compliance officers, private security for fixed assets and a multi-agency law enforcement deployment strategy by the Los Angeles Police Department (LAPD), Los Angeles County Sheriff's Department (LASD), and Long Beach Police Department (LBPD). The information in this report summarizes Crimes Against Persons, Crimes Against Property, and Crimes Against Society data under Uniform Crime Reporting (UCR) Program, average emergency response times, assaults on bus operators, and Metro's fare compliance and homeless outreach efforts. The Six Key Performance Indicators (KPI) are Uniform Crime Reporting guidelines, Average Emergency Response Times, Percentage of Time Spent on the System, Ratio of Staffing Levels vs Vacant Assignments, Ratio of Proactive vs Dispatched Activity, and Number of Grade Crossing Operations.

BACKGROUND

UCR is a National Incident-Based Reporting System from the US Department of Justice. It captures crime offenses in one of three categories: Crimes Against Persons, Crimes Against Property, and Crimes Against Society.

DISCUSSION

Crime stats are as follows:

Crimes Against Persons

For the month of August 2019, crimes against persons decreased by 20 crimes system-wide compared to the same period last year.

Crimes Against Property

For the month of August 2019, crimes against property decreased by 2 crimes system-wide compared to the same period last year.

Crimes Against Society

For the month of August 2019, crimes against society increased by 9 crimes system-wide compared to the same period last year.

Bus Operator Assaults

There were 2 bus operator assaults reported in August, which is 6 fewer compared to the same period last year.

Average Emergency Response Times:

Emergency response times averaged 5.52 minutes for the month of August.

Physical Security Improvements:

The Systems Security and Law Enforcement division continues to provide a secure and safe environment for our patrons and employees. The New Blue Line North construction started on June 1st, and an effective policing plan for the bus-only lanes in Los Angeles was developed. We worked closely with the LAPD, LA Sheriff and Metro to provide coverage for the bus-only lanes and the heavily-trafficked area South of Olympic Blvd.

The New Blue Line North construction team was confronted with multiple thefts of copper wire along the tracks during August. Metro Construction and Security teamed up to deploy law enforcement, contract security and Metro personnel along the Blue Line to thwart the thefts, which would have affected the opening date of the New Blue Line if they continued.

We deployed the Thruvision explosive detection device on August 6th. We worked closely with the Los Angeles Police Department and Metro Security to develop a concept of the operation for the deployment.

We continue to improve our new Transit Watch application, and we hope to have the prototype ready this winter.

The Red Line ancillary area surge continues, and we are making progress with securing our underground rail stations.

Emergency Management: August 2019

The Office of Emergency Management has the responsibility of comprehensively planning for, responding to and recovering from large-scale emergencies and disasters that impact Los Angeles County Metropolitan Transportation Authority and our stakeholders.

Training & Exercise:

 August 16, 2019 - Gold Line Police Response Instructional Video: Developed training video for new Metro staff and law enforcement entities whom functions relate to responding to

- an incident. A secondary learning tool demonstrating visual actions required by Metro Rail Operations and LAPD in coordination and communication in response to a criminal light rail incident.
- August 30, 2019 First Responder Rail Safety 15 min Video. Updated the 2001 rail safety
 video with inclusion of new rail systems, emergency equipment, and updated procedures to
 ensure the safety of law enforcement and fire department personnel during incident response
 to Metro Rail Systems.

Outreach & Preparedness

 Preparing to observe National Preparedness Month, September 2019. This September will be the first annual observance of National Preparedness Month at LA Metro. Activities will promote emergency preparedness to employees and Metro Riders.

ATTACHMENTS

Attachment A - System-Wide Law Enforcement Overview August 2019

Attachment B - MTA Supporting Data August 2019

Attachment C - Key Performance Indicators August 2019

Attachment D - Transit Police Summary August 2019

Prepared by: Aston T. Greene, Interim Chief, System Security and Law Enforcement,

(213) 922-2599

Reviewed by: Phillip A. Washington, Chief Executive Officer, (213) 922-7555

Phillip A. Washington Chief Executive Officer