Los Angeles County Metropolitan Transportation Authority One Gateway Plaza 3rd Floor Board Room Los Angeles, CA



Board Report

File #: 2019-0496, File Type: Informational Report

Agenda Number: 27.

OPERATIONS, SAFETY AND CUSTOMER EXPERIENCE COMMITTEE EXECUTIVE MANAGEMENT COMMITTEE JULY 18, 2019

SUBJECT: MONTHLY UPDATE ON TRANSIT SAFETY AND SECURITY PERFORMANCE

ACTION: RECEIVE AND FILE

RECOMMENDATION

RECEIVE AND FILE Transit Safety and Security Report.

ISSUE

This report reflects May 2019 performance data as reported under the transit policing deployment strategy which is a combination of in-house fare compliance officers, private security for fixed assets and a multi-agency law enforcement deployment strategy by the Los Angeles Police Department (LAPD), Los Angeles County Sheriff's Department (LASD), and Long Beach Police Department (LBPD). The information in this report summarizes Crimes Against Persons, Crimes Against Property, and Crimes Against Society data under Uniform Crime Reporting (UCR) Program, average emergency response times, assaults on bus operators, and Metro's fare compliance and homeless outreach efforts. The Six Key Performance Indicators (KPI) are Uniform Crime Reporting guidelines, Average Emergency Response Times, Percentage of Time Spent on the System, Ratio of Staffing Levels vs Vacant Assignments, Ratio of Proactive vs Dispatched Activity, and Number of Grade Crossing Operations.

BACKGROUND

UCR is a National Incident-Based Reporting System from the US Department of Justice. It captures crime offenses in one of three categories: Crimes Against Persons, Crimes Against Property, and Crimes Against Society.

DISCUSSION

Crime stats are as follows:

Crimes Against Persons

For the month of May 2019, crimes against persons increased by 9 crimes system-wide compared to the same period last year.

Crimes Against Property

For the month of May 2019, crimes against property decreased by 16 crimes system-wide compared to the same period last year.

Crimes Against Society

For the month of May 2019, crimes against society decreased by 10 crimes system-wide compared to the same period last year.

Bus Operator Assaults

There were 9 bus operator assaults reported in May, which is four more compared to the same period last year.

Average Emergency Response Times:

Emergency response times averaged 4.61 minutes for the month of May.

Physical Security Improvements:

The Systems Security and Law Enforcement division continues to provide a secure and safe environment for our patrons and employees. Our Metro Facility physical security assessment was completed, and the report was presented to key Metro leaders in Bus and Rail Operations, Information Technology and Facilities. The physical security assessment of Union Station started in August and concluded in February 2019.

We are working closely with the Los Angeles Police Department to develop a concept of the operations for the deployment of the Thruvision detection at range technology. We have had several meetings with the LAPD, and we continue to develop the procedures that will protect the public and Metro.

We met with the California Public Utilities Commission representatives to plan our Triennial Audit which will occur in September 2019.

We continue to improve our new Transit Watch application, and we hope to have the prototype ready this winter.

The Red Line ancillary area surge continues, and we are making progress with securing our underground rail stations.

The New Blue Line North project planning commenced, and the site walks were conducted to identify law enforcement and security locations to support the construction.

Metro's Homeless Efforts:

In spring 2016, Metro created the Metro Homeless Task Force to address the displaced persons that have turned to Metro system and property for alternative shelter. Out of the Task Force, Metro created the Metro Transit Homeless Action Plan which was presented to the Metro Board of Directors in February 2017. The Action Plan's goals are to enhance the customer experience, maintain a safe and secure system, and provide coordinated outreach. Components of the plan include Metro's coordination with County and City Measure H and Measure HHH. The plan also called for the hiring

File #: 2019-0496, File Type: Informational Report

of two C3 teams (County, City, Community) through the County Department of Health Services as indicated by Metro's Board of Directors. The C3 teams are to provide coordinated and responsive outreach to the homeless and to ultimately get them in housing resources.

Metro's C3 Homeless Outreach Teams:

Metro's C3 Homeless Outreach teams' twelve-month pilot program began on May 22, 2017 with initial homeless outreach on the Red Line. Since the launch of Metro's C3 Homeless Outreach teams they have provided substantial homeless outreach-with 5,194 total unduplicated homeless contacts,1,315 of whom have been linked to permanent housing solutions with a total of 114 homeless persons permanently housed. In FY19 Metro expanded the C3 teams from two to eight teams to cover rail, bus and Union Station.

Performance Measure	May Number Served	Project Year to date Number Served
Contacts with unduplicated individuals	220	5,194
Unduplicated individuals engaged	82	2,785
Unduplicated individuals provided services (obtaining vital documents, follow-up activities, transportation, CES packet, clinical assessment, etc.) or successful referral (supportive services, benefits linkage etc.)	134	2,122
Unduplicated individuals engaged who are successfully linked to an interim housing resource	83	862
Unduplicated individuals engaged who are linked to a permanent housing resource	22	339
Unduplicated individuals engaged who are permanently housed	16	114

C3 Homeless Outreach May1, 2019 through May 31, 2019:

Staff received eight referrals from LAPD. Of these, two could not be located and two declined services. Of those remaining:

- Four people were placed in interim housing.
- One of these four is now living with her significant other.
- The other three are continuing to work with the team toward permanent housing.

Impact Story resulting in Stable Housing

Recently Metro Security referred a 30 year old female and her three male children ages 10, 8, 6 to PATH Metro. The client reported that she was stranded in Los Angeles after fleeing a domestic violence relationship and was trying to return to her mother's home in Hemet, California. The client displayed obvious signs of being distraught and worried that her abuser would find her at the station. The determination was made by PATH Outreach Team members to transport the client and her children to her mother's home in Hemet rather than trying to place her on the next available train. The client's mother was contacted and gladly agreed to receive her daughter and grandchildren. PATH Metro Outreach Team then transported all four individuals to Hemet, California in PATH's company vehicle. Client and children were reunified with her mother and are residing in her home. The Client promised to follow-up with the police to report the abuse. Client also stated that her abuser did not know the location of her mother's home and as a result of that she "felt safe" at her mother's home.

C3 Coordination with Law Enforcement

With Metro System Security and Law Enforcement personnel as the lead, Metro's C3 teams coordinate with LAPD's Homeless Outreach and Protective Engagement (HOPE) Teams, LASD's Mental Evaluation Teams (MET), Long Beach PD, and Metro's Transit Security Officers, in an effort to engage the homeless and provide placement into services. These law enforcement entities provide gap service on the lines for homeless outreach when the C3 Teams are off duty or working another portion of the system.

Sheriff Mental Evaluation Team (MET) Contacts May 5, 2019 through June 1, 2019

These monthly statistics only include contacts of the Transit MET Units. They do not include contacts made by other Transit Services Bureau personnel. In addition to the data reported below, Transit MET Units:

- Transported 21 clients to other homeless outreach connection services.
- 2 teams attended LASD/MET MILO training at Industry Station 05/22/2019.
- 7 teams attended LACMET training meeting hosted by LASD County-Met 05/22/2019.
- 6 teams attended Basic Crisis Negotiation training course from 05/28/2019 05/31/2019.
- 7 teams attended Advance Crisis Negotiation training course from 06/03/2019 06/05/2019.

Long Beach Quality of Life Officers Update May 2019

The Quality of Life Officers began working with LBPD at the beginning of February 2019. The Blue Line Closure was in effect for the entire month of May. The number of contacts should increase once the "New Blue" opens in June.

The Quality of Life Officers have concluded their work with Metro personnel and Long Beach Health Department's Multi-Service Center Homeless Outreach personnel at two right-of-way homeless encampments in Long Beach. The encampment locations are:

- An abandoned golf course property adjacent to the blue Line and north of the Wardlow Station.
- On the eastern perimeter right-of-way at Division 11.

These locations are in maintenance mode with Quality of Life Officers checking on the locations daily to ensure encampments do not become re-entrenched.

May 2019 Law Enforcement Homeless Outreach

ACTION	LAPD HOPE	LASD MET	LBPD	
Contacts	1,183	441	14	
Referrals	30	267	4	
5150 Holds	15	15	0	
Mental Illness	24	140	0	
Substance Abuse	44	138	4	
Veterans	7	5	0	
Shelter	5	7	0	
Motel Housing Plan	1	0	0	
VA Housing	0	0	0	
Return to Family	1	0	0	
Transitional Long Term Housing	5	0	0	
Detox	0	0	0	
Rehab	3	0	0	

Metro ROW Encampment:

• May 1, 2019 - MRL Vermont Beverly Station Plaza, abandoned site. Trash cleanup completed on May 3, 2019.

Metro Encampments Outside, Adjacent to Metro ROW:

 May 24, 2019 - Burbank Branch Chandler Bikeway East of Vineland Avenue - Active Encampment Cleanup was cleared by LAPD and cleaned by LADOT on May 30, 2019.

Measure H Generalist:

Metro's Homeless Action Plan integrates itself into the work provided under Measures H and HHH. Part of the E6 Strategies of Measure H includes 40 additional outreach workers otherwise known as "generalists" to conduct outreach on government properties including Metro, and countywide parks, libraries, beaches and harbors. These generalists do not go past the fare gates and their data, per the county will not be extrapolated for Metro. However, these generalists currently work with the C3 teams to provide outreach services.

Connect Days

Connect Days provide comprehensive homeless resources at location sites throughout LA County. These resource opportunity events are led by Council Districts (CD) and are utilized by Metro's C3 and Measure H teams when the Connect Days are adjacent to Metro properties. CD1 hosts a standing Connect Day at MacArthur Park that was utilized in May by Metro's C3 teams to provide comprehensive resources to the homeless.

Mental Health Outreach Workers:

The LA County Department of Mental Health has provided a mental health clinician to one of Metro's contracted HOPE team. Mental Health professionals are paired with all MET Teams.

Faith Based Partnership

Since January 2019, Metro has hosted four regional faith leader roundtable discussions to identity ways that Metro and the Faith based community in LA County may partner to serve the homeless. There is a major opportunity for faith-based groups to provide additional resources to homeless contacts on Metro in several ways: hosting Connect Days; partnering with entities that provide necessities (food, shelter, clothing) and providing referral information. Metro invites faith based groups and local nonprofits interested in providing resources to transit located homeless to contact Metro's System Security and Law Enforcement Department.

..Attachments ATTACHMENTS

Attachment A - System-Wide Law Enforcement Overview May 2019 Attachment B - MTA Supporting Data May 2019 Attachment C - Key Performance Indicators May 2019 Attachment D - Transit Police Summary May 2019

Prepared by: Aston T. Greene, Interim Chief, System Security and Law Enforcement, (213) 922-2599

Reviewed by: Phillip A. Washington, Chief Executive Officer, (213) 922-7555

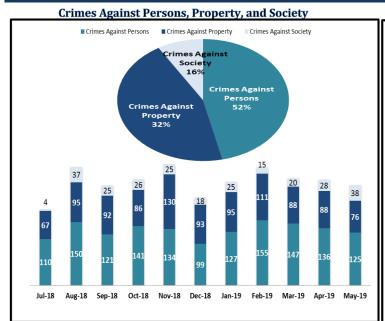
Phillip A. Washington

Chief Executive Officer

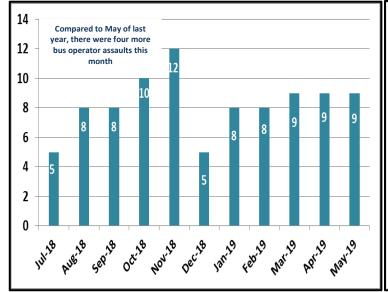
SYSTEM-WIDE LAW ENFORCEMENT OVERVIEW

MAY 2019

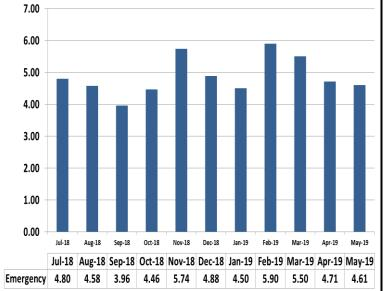
Attachment A



When compared to the same period last year, Crimes Against Persons increased by 9 crimes, Crimes Against Property decreased by 16 crimes, and Crimes Against Society decreased by 10 crimes.



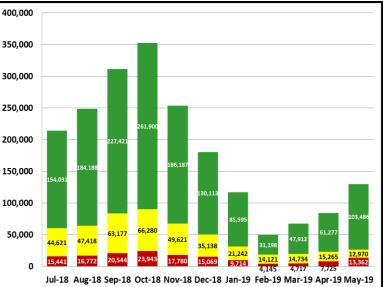
Bus Operator Assaults



Average Emergency Response Times

Average emergency response time was 4.61 mins.

Fare Compliance



Green Checks- Occurs when a patron has valid fare

Yellow Checks- Occurs when a patron has valid fare, but did not tap at transfer station

transfer station

Red Checks- Occurs when a patron has invalid fare

REPORTED CRIME					
CRIMES AGAINST PERSONS	LAPD	LASD	LBPD	FYTD	
Homicide	0	0	0	0	
Rape	0	0	0	0	
Robbery	1	0	0	46	
Aggravated Assault	1	2	1	42	
Aggravated Assault on Operator	0	0	0	0	
Battery	3	5	0	65	
Battery Rail Operator	0	0	0	3	
Sex Offenses	1	0	0	8	
SUB-TOTAL	6	7	1	164	
CRIMES AGAINST PROPERTY	LAPD	LASD	LBPD	FYTD	
Burglary	0	0	0	3	
Larceny	5	2	0	84	
Bike Theft	0	0	0	4	
Motor Vehicle Theft	0	0	0	9	
Arson	0	0	0	0	
Vandalism	0	0	0	17	
Other	0	0	0	7	
SUB-TOTAL	5	2	0	124	
CRIMES AGAINST SOCIETY	LAPD	LASD	LBPD	FYTD	
Weapons	0	1	1	17	
Narcotics	0	5	0	76	
Trespassing	1	1	0	13	
SUB-TOTAL	1	7	1	106	
TOTAL	12	16	2	394	

CRIMES PER STATION					
STATION	CRIMES AGAINST PERSONS	CRIMES AGAINST PROPERTY	CRIMES AGAINST SOCIETY	FYTD	
7th St/Metro Ctr	2	1	0	13	
Pico	0	1	0	7	
Grand/LATTC	1	0	0	5	
San Pedro St	0	0	0	6	
Washington	2	1	1	11	
Vernon	0	0	0	4	
Slauson	0	1	3	14	
Florence	1	0	0	18	
Firestone	0	1	0	18	
103rd St/Watts Towers	2	1	0	17	
Willowbrook/Rosa Parks	4	0	3	37	
Compton	0	0	1	23	
Artesia	1	0	0	11	
Del Amo	1	0	0	9	
Wardlow	0	0	0	14	
Willow St	0	0	0	9	
РСН	0	0	0	1	
Anaheim St	0	0	0	4	
5th St	0	0	0	2	
1st St	0	0	0	1	
Downtown Long Beach	1	0	1	6	
Pacific Av	0	0	0	4	
Blue Line Rail Yard	0	0	0	3	
Total	15	6	9	237	

ARRESTS					
AGENCY	LAPD	LASD	LBPD	FYTD	
Felony	6	6	4	198	
Misdemeanor	4	44	44	1,107	
TOTAL	10	50	48	1,305	

CITATIONS					
AGENCY	LAPD	LASD	LBPD	FYTD	
Other Citations	13	47	5	1,101	
Vehicle Code Citations	10	13	232	1,710	
TOTAL	23	60	237	2,811	

LAPD	LASD	LBPD	
		LBPD	FYTD
4	31	5	572
31	43	20	1,333
1	3	6	443
36	77	31	2,348
	1	31 43 1 3	31 43 20 1 3 6

DISPATCHED VS. PROACTIVE					
AGENCY	LAPD	LASD	LBPD		
Dispatched	22%	2%	1%		
Proactive	78%	98%	99%		
TOTAL	100%	100%	100%		

PERCENTAGE OF TIME ON THE RAIL SYSTEM				
Blue Line-LAPD 85%				
Blue Line-LASD	69%			
Blue Line-LBPD 0%				

GRADE CROSSING OPERATIONS					
LOCATION	LAPD	LASD	LBPD	FYTD	
Washington St	80	0	0	779	
Flower St	30	0	0	273	
103rd St	2	0	0	48	
Wardlow Rd	0	0	4	41	
Pacific Ave.	0	0	0	1	
Willowbrook	0	26	0	353	
Slauson	0	3	0	35	
Firestone	0	3	0	52	
Florence	0	8	0	102	
Compton	0	34	0	252	
Artesia	0	24	0	175	
Del Amo	0	11	0	138	
Long Beach Blvd	0	0	0	0	
TOTAL	112	109	4	2,249	

LEGEND
Los Angeles Police Department
Los Angeles County Sheriff's Department
Long Beach Police Department

REPORTED CRIME						
CRIMES AGAINST PERSONS	LAPD	LASD	FYTD			
Homicide	0	0	0			
Rape	0	0	1			
Robbery	1	1	29			
Aggravated Assault	0	1	11			
Aggravated Assault on Operator	0	0	0			
Battery	0	3	34			
Battery Rail Operator	0	0	0			
Sex Offenses	0	0	10			
SUB-TOTAL	1	5	85			
CRIMES AGAINST PROPERTY	LAPD	LASD	FYTD			
Burglary	0	0	0			
Larceny	3	1	44			
Bike Theft	0	0	0			
Motor Vehicle Theft	1	0	9			
Arson	0	0	0			
Vandalism	0	0	12			
SUB-TOTAL	4	1	65			
CRIMES AGAINST SOCIETY	LAPD	LASD	FYTD			
Weapons	0	2	11			
Narcotics	0	7	42			
Trespassing	0	4	7			
SUB-TOTAL	0	13	60			
TOTAL	5	19	210			

CRIMES PER STATION				
STATION	CRIMES AGAINST PERSONS	CRIMES AGAINST PROPERTY	CRIMES AGAINST SOCIETY	FYTD
Redondo Beach	0	1	0	7
Douglas	0	0	0	1
El Segundo	0	0	0	0
Mariposa	0	0	0	5
Aviation/LAX	1	2	0	5
Hawthorne/Lennox	0	0	2	7
Crenshaw	0	0	1	10
Vermont/Athens	0	0	0	11
Harbor Fwy	0	1	0	10
Avalon	0	1	0	14
Willowbrook/Rosa Parks	4	0	5	37
Long Beach Bl	1	0	3	24
Lakewood Bl	0	0	0	9
Norwalk	0	0	2	12
Total	6	5	13	152

ARRESTS				
AGENCY	LAPD	LASD	FYTD	
Felony	0	9	77	
Misdemeanor	0	63	407	
TOTAL	0	72	484	

CITATIONS					
AGENCY LAPD LASD FYT					
Other Citations	0	75	574		
Vehicle Code Citations	0	4	127		
TOTAL	0	79	701		

CALLS FOR SERVICE						
AGENCY	LAPD LASD FYTD					
Routine	0	135	1,510			
Priority	9	79	805			
Emergency	2	7	112			
TOTAL	11	221	2,427			
TOTAL	11	221	2,427			

DISPATCHED VS. PROACTIVE					
AGENCY LAPD LASD					
Dispatched	19%	6%			
Proactive	81%	94%			
TOTAL	100%	100%			

PERCENTAGE OF TIME SPENT ON THE RAIL SYSTEM			
Green Line-LAPD	88%		
Green Line-LASD	73%		

LEGEND
Los Angeles Police Department
Los Angeles County Sheriff's Department

MONTHLY UPDATE ON TRANSIT POLICING PERFORMANCE - MAY 2019

REPORTED CRIME					
CRIMES AGAINST PERSONS	LAPD	LASD	FYTD		
Homicide	0	0	0		
Rape	0	0	5		
Robbery	2	1	41		
Aggravated Assault	1	0	22		
Aggravated Assault on Operator	0	0	0		
Battery	6	2	82		
Battery Rail Operator	0	0	0		
Sex Offenses	0	1	15		
SUB-TOTAL	9	4	165		
CRIMES AGAINST PROPERTY	LAPD	LASD	FYTD		
Burglary	0	0	2		
Larceny	5	1	133		
Bike Theft	0	0	25		
Motor Vehicle Theft	0	0	0		
Arson	0	0	0		
Vandalism	0	0	13		
SUB-TOTAL	5	1	173		
CRIMES AGAINST SOCIETY	LAPD	LASD	FYTD		
Weapons	0	0	3		
Narcotics	0	0	1		
Trespassing	1	0	2		
SUB-TOTAL	1	0	6		
TOTAL	15	5	344		

CRIMES PER STATION					
STATION	CRIMES AGAINST PERSONS	CRIMES AGAINST PROPERTY	CRIMES AGAINST SOCIETY	FYTD	
7th St/Metro Ctr	1	0	0	9	
Pico	0	0	0	6	
LATTC/Ortho Institute	1	0	0	10	
Jefferson/USC	1	2	0	19	
Expo Park/USC	0	0	0	18	
Expo/Vermont	0	0	0	21	
Expo/Western	1	1	0	33	
Expo/Crenshaw	1	0	0	22	
Farmdale	0	0	0	16	
Expo/La Brea	0	0	0	16	
La Cienega/Jefferson	0	0	0	18	
Culver City	0	0	0	7	
Palms	1	1	0	8	
Westwood/Rancho Park	1	1	0	13	
Expo/Sepulveda	2	0	0	12	
Expo/Bundy	0	0	1	10	
26th St/Bergamot	1	1	0	6	
17th St/SMC	0	0	0	6	
Downtown Santa Monica	3	0	0	19	
Expo Line Rail Yard	0	0	0	0	
Total	13	6	1	269	

ARRESTS							
AGENCY LAPD LASD FYTD							
Felony	1	1	27				
Misdemeanor	25	2	88				
TOTAL	26	3	115				

CITATIONS						
AGENCY LAPD LASD FYTD						
Other Citations	38	1	323			
Vehicle Code Citations	21	0	81			
TOTAL	59	1	404			

CALLS FOR SERVICE					
LAPD LASD FYT					
3	43	525			
44	26	471			
8	1	45			
55	70	1,041			
	3 44 8	3 43 44 26 8 1			

DISPATCHED VS. PROACTIVE				
AGENCY LAPD LASD				
Dispatched	21%	12%		
Proactive	79%	88%		
TOTAL	100%	100%		

PERCENTAGE OF TIME SPENT ON THE RAIL SYSTEM			
Expo Line-LAPD 85%			
Expo Line-LASD 96%			

GRADE CROSSING OPERATIONS						
LOCATION LAPD LASD FYTD						
Exposition Blvd	113	0	2,241			
Santa Monica	0	42	312			
Culver City	0	1	33			
TOTAL	113	43	2,586			

LEGEND
Los Angeles Police Department
Los Angeles County Sheriff's Department

RED LINE

ATTACHMENT B

MONTHLY UPDATE ON TRANSIT POLICING PERFORMANCE - MAY 2019

REPORTED CRIME				
CRIMES AGAINST PERSONS	LAPD	FYTD		
Homicide	0	0		
Rape	0	3		
Robbery	4	59		
Aggravated Assault	5	69		
Aggravated Assault on Operator	0	1		
Battery	16	181		
Battery Rail Operator	1	3		
Sex Offenses	1	21		
SUB-TOTAL	27	337		
CRIMES AGAINST PROPERTY	LAPD	FYTD		
Burglary	0	0		
Larceny	15	188		
Bike Theft	0	10		
Motor Vehicle Theft	0	0		
Arson	0	0		
Vandalism	4	14		
SUB-TOTAL	19	212		
CRIMES AGAINST SOCIETY	LAPD	FYTD		
Weapons	0	0		
Narcotics	0	0		
Trespassing	8	28		
SUB-TOTAL	8	28		
TOTAL	54	577		

CRIMES PER STATION				
STATION	CRIMES AGAINST PERSONS	CRIMES AGAINST PROPERTY	CRIMES AGAINST SOCIETY	FYTD
Union Station	4	0	3	54
Civic Center/Grand Park	0	0	1	13
Pershing Square	1	3	0	36
7th St/Metro Ctr	3	1	0	42
Westlake/MacArthur Park	6	1	0	52
Wilshire/Vermont	2	1	1	30
Wilshire/Normandie	0	0	0	4
Vermont/Beverly	1	1	1	16
Wilshire/Western	0	0	0	3
Vermont/Santa Monica	2	1	0	23
Vermont/Sunset	0	0	0	15
Hollywood/Western	0	0	0	16
Hollywood/Vine	4	1	0	51
Hollywood/Highland	1	2	0	29
Universal City/Studio City	0	0	0	9
North Hollywood	4	7	2	44
Red Line Rail Yard	0	0	0	0
Total	28	18	8	437

ARRESTS			
AGENCY	LAPD	FYTD	
Felony	35	50	
Misdemeanor	94	188	
TOTAL	129	238	

CITATIONS			
AGENCY LAPD FYTD			
Other Citations	743	1,385	
Vehicle Code Citations	91	136	
TOTAL	834	1521	

CALLS FOR SERVICE		
AGENCY	LAPD	
Routine	3	
Priority	116	
Emergency	6	
TOTAL	125	

DISPATCHED VS. PROACTIVE		
AGENCY		
Dispatched	26%	
Proactive	74%	
TOTAL	100%	

PERCENTAGE OF TIME SPENT ON THE RAIL SYSTEM Red Line- LAPD 77%

LEGEND	
Los Angeles Police Department	

REPORTED CRIME				
CRIMES AGAINST PERSONS	LAPD	LASD	FYTD	
Homicide	0	0	1	
Rape	0	0	1	
Robbery	0	1	11	
Aggravated Assault	0	0	15	
Aggravated Assault on Operator	0	0	0	
Battery	3	0	31	
Battery Rail Operator	0	0	0	
Sex Offenses	0	0	4	
SUB-TOTAL	3	1	63	
CRIMES AGAINST PROPERTY	LAPD	LASD	FYTD	
Burglary	0	0	1	
Larceny	0	2	36	
Bike Theft	0	2	12	
Motor Vehicle Theft	0	1	10	
Arson	0	0	1	
Vandalism	0	1	12	
SUB-TOTAL	0	6	72	
CRIMES AGAINST SOCIETY	LAPD	LASD	FYTD	
Weapons	0	0	1	
Narcotics	0	2	6	
Trespassing	0	0	1	
SUB-TOTAL	0	2	8	
TOTAL	3	9	143	

CRIMES PER STATION				
STATION	CRIMES AGAINST PERSONS	CRIMES AGAINST PROPERTY	CRIMES AGAINST SOCIETY	FYTD
APU/Citrus College	0	2	1	16
Azusa Downtown	0	0	0	1
Irwindale	0	0	0	3
Duarte/City of Hope	1	0	0	7
Monrovia	0	1	0	6
Arcadia	0	0	0	4
Sierra Madre Villa	0	1	0	8
Allen	0	0	0	0
Lake	0	0	1	4
Memorial Park	0	0	1	4
Del Mar	0	0	0	1
Fillmore	0	0	0	3
South Pasadena	0	0	0	0
Highland Park	1	0	0	4
Southwest Museum	0	0	0	5
Heritage Square	0	0	0	2
Lincoln/Cypress	0	0	0	5
Chinatown	0	0	0	1
Union Station	0	0	0	6
Little Tokyo/Arts Dist	2	0	0	4
Pico/Aliso	0	0	0	4
Mariachi Plaza	0	0	0	8
Soto	0	0	0	3
Indiana (both LAPD & LASD)	0	0	0	6
Maravilla	0	0	0	0
East LA Civic Ctr	0	0	0	1
Atlantic	0	1	0	11
Total	4	5	3	117 Page 5

ARRESTS				
AGENCY LAPD LASD FYTD				
Felony	1	1	22	
Misdemeanor	1	25	100	
TOTAL 2 26 122				

CITATIONS				
AGENCY LAPD LASD FYTD				
Other Citations	5	37	240	
Vehicle Code Citations	0	8	105	
TOTAL	5	45	345	

CALLS FOR SERVICE				
AGENCY LAPD LASD FYTD				
1	59	690		
39	118	1,161		
5	7	108		
45	184	1,959		
	LAPD 1 39 5	LAPD LASD 1 59 39 118 5 7		

DISPATCHED VS. PROACTIVE				
AGENCY LAPD LASD				
Dispatched	19%	3%		
Proactive	81% 97%			
TOTAL 100% 100%				

PERCENTAGE OF TIME SPENT ON THE RAIL SYSTEM			
Gold Line-LAPD 87%			
Gold Line-LASD 61%			

GRADE CROSSING OPERATIONS					
LOCATION	LAPD LASD FYTD				
Marmion Way	123	0	1,698		
Arcadia Station	0	5	50		
Irwindale	0	5	28		
Monrovia	0	9	71		
City of Pasadena	0	17	297		
Magnolia Ave	0	0	0		
Duarte Station	0	6	25		
City Of Azusa	0	5	88		
South Pasadena	0	15	110		
City Of East LA	0	11	136		
Figueroa St	113	0	591		
TOTAL GOAL= 10	236	73	3,094		

LEGEND
Los Angeles Police Department
Los Angeles County Sheriff's Department

MONTHLY UPDATE ON TRANSIT POLICING PERFORMANCE - MAY 2019

REPORTED CRIME					
CRIMES AGAINST PERSONS LAPD FYTD					
Homicide	0	0			
Rape	0	0			
Robbery	0	8			
Aggravated Assault	2	13			
Aggravated Assault on Operator	0	1			
Battery	2	12			
Battery Bus Operator	0	2			
Sex Offenses	2	2			
SUB-TOTAL	6	38			
CRIMES AGAINST PROPERTY	LAPD	FYTD			
Burglary	0	0			
Larceny	1	17			
Bike Theft	0	3			
Motor Vehicle Theft	0	0			
Arson	0	0			
Vandalism	0	11			
SUB-TOTAL	1	31			
CRIMES AGAINST SOCIETY	LAPD	FYTD			
Weapons	0	0			
Narcotics	0	0			
Trespassing	0	0			
SUB-TOTAL	0	0			
TOTAL	7	69			

CRIMES PER STATION				
STATION	CRIMES AGAINST PERSONS	CRIMES AGAINST PROPERTY	CRIMES AGAINST SOCIETY	FYTD
North Hollywood	1	1	0	7
Laurel Canyon	0	0	0	0
Valley College	0	0	0	0
Woodman	0	0	0	3
Van Nuys	3	0	0	12
Sepulveda	0	0	0	2
Woodley	0	0	0	1
Balboa	1	0	0	10
Reseda	0	0	0	5
Tampa	0	0	0	0
Pierce College	0	0	0	0
De Soto	0	0	0	1
Canoga	1	0	0	9
Warner Center	0	0	0	0
Sherman Way	0	0	0	1
Roscoe	0	0	0	0
Nordhoff	0	0	0	1
Chatsworth	0	0	0	1
Total	6	1	0	53

ARRESTS				
AGENCY	LAPD	FYTD		
Felony	1	5		
Misdemeanor	2	18		
TOTAL	3	23		

ATTACHMENT B

CITATIONS				
AGENCY	LAPD	FYTD		
Other Citations	428	3,813		
Vehicle Code Citations	249	2,976		
TOTAL	677	6,789		

CALLS FOR SERVICE					
AGENCY LAPD FYTD					
Routine	0	0			
Priority	7	7			
Emergency	1	1			
TOTAL	8	8			

DISPATCHED VS. PROACTIVE		
AGENCY	LAPD	
Dispatched	14%	
Proactive	86%	
TOTAL	100%	

PERCENTAGE OF TIME SPENT ON THE BUS SYSTEM		
Orange Line- LAPD	87%	

LEGEND	
Los Angeles Police Department	

REPORTED CRIME				
CRIMES AGAINST PERSONS	LAPD	LASD	FYTD	
Homicide	0	0	0	
Rape	0	0	0	
Robbery	1	0	4	
Aggravated Assault	0	0	3	
Aggravated Assault on Operator	0	0	0	
Battery	0	0	6	
Battery Bus Operator	0	0	0	
Sex Offenses	0	0	0	
SUB-TOTAL	1	0	13	
CRIMES AGAINST PROPERTY	LAPD	LASD	FYTD	
Burglary	0	0	0	
Larceny	1	0	4	
Bike Theft	0	0	2	
Motor Vehicle Theft	0	0	0	
Arson	0	0	0	
Vandalism	0	0	3	
SUB-TOTAL	1	0	9	
CRIMES AGAINST SOCIETY	LAPD	LASD	FYTD	
Weapons	0	0	0	
Narcotics	0	0	0	
Trespassing	0	0	0	
SUB-TOTAL	0	0	0	
TOTAL	2	0	22	

CRIMES PER STATION				
STATION	CRIMES AGAINST PERSONS	CRIMES AGAINST PROPERTY	CRIMES AGAINST SOCIETY	FYTD
El Monte	0	0	0	0
Cal State LA	0	0	0	0
LAC/USC Medical Ctr	0	0	0	0
Alameda	0	0	0	0
Downtown	0	0	0	1
37th St/USC	0	0	0	1
Slauson	0	0	0	1
Manchester	0	1	0	2
Harbor Fwy	0	0	0	3
Rosecrans	0	0	0	1
Harbor Gateway Transit Ctr	1	0	0	3
Carson	0	0	0	0
РСН	0	0	0	2
San Pedro/Beacon	0	0	0	1
Total	1	1	0	15

ARRESTS			
AGENCY	LAPD	LASD	FYTD
Felony	0	0	7
Misdemeanor	0	1	28
TOTAL	0	1	35

CITATIONS			
AGENCY	LAPD	LASD	FYTD
Other Citations	439	0	3,818
Vehicle Code Citations	340	0	3,660
TOTAL	779	0	7,478

CALLS FOR SERVICE			
AGENCY	LAPD	LASD	FYTD
Routine	2	0	6
Priority	5	0	28
Emergency	3	0	9
TOTAL	10	0	43
TOTAL	10	v	- V

DISPATCHED VS. PROACTIVE		
AGENCY	LAPD	LASD
Dispatched	12%	0%
Proactive	88%	100%
TOTAL	100%	100%

PERCENTAGE OF TIME SPE	NT ON THE BUS SYSTEM
Silver Line- LAPD	91%
Silver Line- LASD	83%

LEGEND
Los Angeles Police Department
Los Angeles County Sheriff's Department

BUS PATROL

MONTHLY UPDATE ON TRANSIT POLICING PERFORMANCE - MAY 2019

REPORTED CRIME			
CRIMES AGAINST PERSONS	LAPD	LASD	FYTD
Homicide	0	0	0
Rape	0	0	0
Robbery	11	1	100
Aggravated Assault	4	1	82
Aggravated Assault on Operator	0	1	14
Battery	14	4	226
Battery Bus Operator	4	3	69
Sex Offenses	3	1	39
SUB-TOTAL	36	11	530
CRIMES AGAINST PROPERTY	LAPD	LASD	FYTD
Burglary	0	0	2
Larceny	20	4	211
Bike Theft	0	1	25
Motor Vehicle Theft	0	0	2
Arson	0	0	0
Vandalism	1	3	39
SUB-TOTAL	21	8	279
CRIMES AGAINST SOCIETY	LAPD	LASD	FYTD
Weapons	0	0	10
Narcotics	0	5	48
Trespassing	0	0	7
SUB-TOTAL	0	5	65
TOTAL	57	24	874

LASD's Crimes per Sector			
Sector		FYTD	
Westside	1	20	
San Fernando	1	4	
San Gabriel Valley	5	20	
Gateway Cities	5	36	
South Bay	12	48	
Total	24	128	

Sector		FYTD	
Valle	y Bureau		
Van Nuys	1	11	
West Valley	0	4	
North Hollywood	1	10	
Foothill	0	4	
Devonshire	3	6	
Mission	2	7	
Topanga	1	10	
Central Bureau			
Central	6	52	
Rampart	0	26	
Hollenbeck	2	8	
Northeast	0	7	
Newton	8	31	
West Bureau			
Hollywood	3	12	
Wilshire	3	32	
West LA	0	16	
Pacific	0	N/A	
Olympic	4	43	
Southwest Bureau			
Southwest	6	93	
Harbor	1	4	
77th Street	11	88	
Southeast	5	16	
Total	57	480	

ATTACHMENT B

ARRESTS			
AGENCY	LAPD	LASD	FYTD
Felony	1	8	78
Misdemeanor	6	60	425
TOTAL	7	68	503

CITATIONS			
AGENCY	LAPD	LASD	FYTD
Other Citations	28	66	501
Vehicle Code Citations	0	41	293
TOTAL	28	107	794

CALLS FOR SERVICE			
AGENCY	LAPD	LASD	FYTD
Routine	3	98	1,173
Priority	16	128	2,117
Emergency	3	19	238
TOTAL	22	245	3,528

DISPATCHED VS. PROACTIVE		
AGENCY	LAPD	LASD
Dispatched	38%	2%
Proactive	62%	98%
TOTAL	100%	100%

PERCENTAGE OF TIME SPENT ON THE BUS SYSTEM		
LAPD BUS 86%		
LASD BUS	77%	

LEGEND	
Los Angeles Police Department	
Los Angeles County Sheriff's Department	

UNION STATION

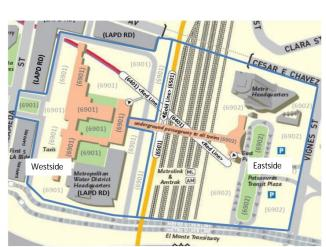
MONTHLY UPDATE ON TRANSIT POLICING PERFORMANCE - MAY 2019

REPORTED CRIME CRIMES AGAINST PERSONS LAPD FYTD Homicide 0 0 Rape 0 0 Robbery 1 7 Aggravated Assault 0 19 0 Aggravated Assault on Operator 0 5 Battery 46 Battery Rail Operator 0 0 Sex Offenses 1 9 SUB-TOTAL 7 81 CRIMES AGAINST PROPERTY LAPD FYTD Burglary 0 2 Larceny 1 67 Bike Theft 0 6 Motor Vehicle Theft 0 0 Arson 0 0 Vandalism 1 11 SUB-TOTAL 2 86 CRIMES AGAINST SOCIETY LAPD FYTD Weapons 0 0 0 0 Narcotics Trespassing 0 12 SUB-TOTAL 0 12

9

179

TOTAL



ARRESTS			
AGENCY	LAPD	FYTD	
Felony	2	33	
Misdemeanor	4	89	
TOTAL	6	122	

CITATIONS			
AGENCY	LAPD	FYTD	
Other Citations	21	113	
Vehicle Code Citations	5	31	
TOTAL	26	144	

CALLS FOR SERVICE			
AGENCY	LAPD	FYTD	
Routine	4	4	
Priority	43	43	
Emergency	7	7	
TOTAL	54	54	

DISPATCHED VS. PROACTIVE		
AGENCY	LAPD	
Dispatched	23%	
Proactive	77%	
TOTAL	100%	

PERCENTAGE OF TIME SPENT AT UNION STATION		
LOCATION	LAPD	
Union Station	83%	

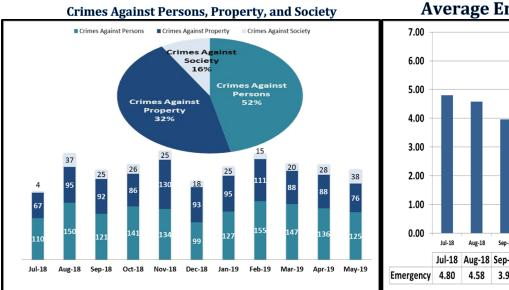
LEGEND Los Angeles Police Department

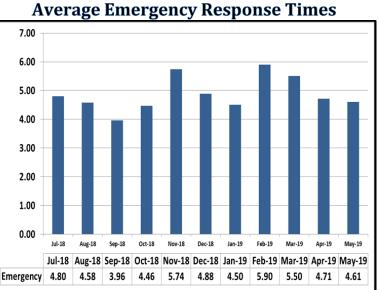
Page 9

ATTACHMENT B

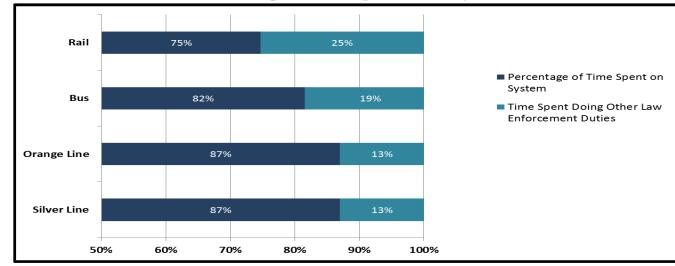
KEY PERFORMANCE INDICATORS MAY 2019

Attachment C

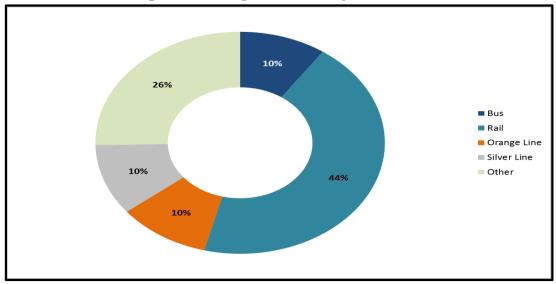




Percentage of Time Spent on the System

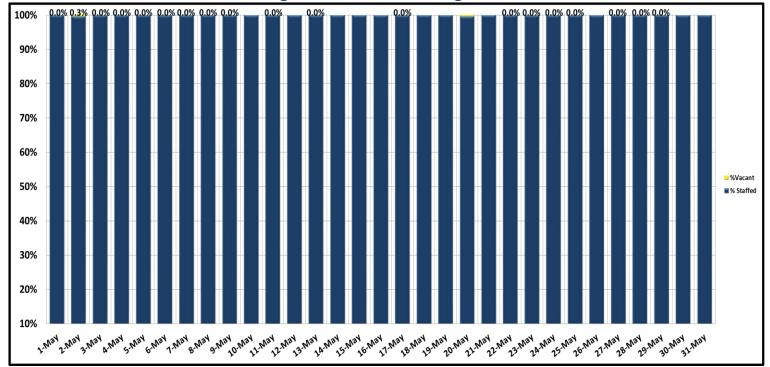


Percentage of Time Spent on the System as a Whole

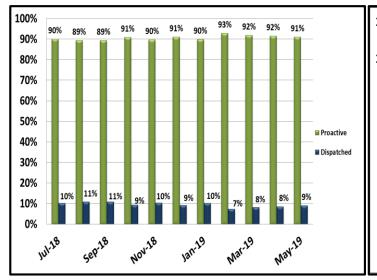


KEY PERFORMANCE INDICATORS MAY 2019

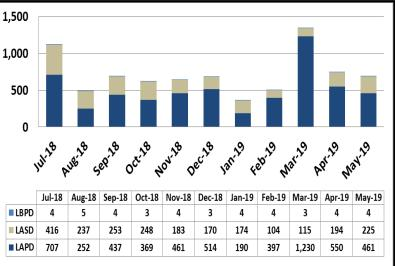
Ratio of Staffing Levels vs Vacant Assignments



Ratio of Proactive vs Dispatched Activity



Grade Crossing Operations



Grade Crossing Operation Locations May:

- 1. Blue Line Stations (225)
- 2. Expo Line Stations (156)
- 3. Gold Line Stations (309)

Transit Police

Monthly Crime Report



	2018	2019
	Мау	Мау
CRIMES AGAINST PERSONS		
Homicide	0	0
Rape	3	0
Robbery	19	25
Aggravated Assault	13	18
Aggravated Assault on Operator	0	1
Battery	63	63
Battery Rail Operator	5	8
Sex Offenses	13	10
SUB-TOTAL	116	125
CRIMES AGAINST PROPERTY	0	0
Burglary	0	0
Larceny	69	61
Bike Theft	7	3
Motor Vehicle Theft	1	
Arson	0	0
Other	0	0
Vandalism	15	10
SUB-TOTAL	92	76
CRIMES AGAINST SOCIETY		
Weapons	9	4
Narcotics	26	19
Trespassing	13	15
SUB-TOTAL	48	38
TOTAL	256	239
ENFORCEMENT EFFORTS		
	271	451
Arrests		
Citations	1,694	2,960
Fare Checks	280,585	129,818
Calls for Service	1,501	1,194



To provide excellence in service and support