

Board Report

Los Angeles County
Metropolitan Transportation
Authority
One Gateway Plaza
3rd Floor Board Room
Los Angeles, CA

File #: 2019-0417, File Type: Informational Report Agenda Number: 35.

OPERATIONS, SAFETY AND CUSTOMER EXPERIENCE COMMITTEE JUNE 20, 2019

SUBJECT: MONTHLY UPDATE ON TRANSIT SAFETY AND SECURITY PERFORMANCE

ACTION: RECEIVE AND FILE

RECOMMENDATION

RECEIVE AND FILE Transit Safety and Security Report.

ISSUE

This report reflects April 2019 performance data as reported under the transit policing deployment strategy which is a combination of in-house fare compliance officers, private security for fixed assets and a multi-agency law enforcement deployment strategy by the Los Angeles Police Department (LAPD), Los Angeles County Sheriff's Department (LASD), and Long Beach Police Department (LBPD). The information in this report summarizes Crimes Against Persons, Crimes Against Property, and Crimes Against Society data under Uniform Crime Reporting (UCR) Program, average emergency response times, assaults on bus operators, and Metro's fare compliance and homeless outreach efforts. The Six Key Performance Indicators (KPI) are Uniform Crime Reporting guidelines, Average Emergency Response Times, Percentage of Time Spent on the System, Ratio of Staffing Levels vs Vacant Assignments, Ratio of Proactive vs Dispatched Activity, and Number of Grade Crossing Operations.

BACKGROUND

UCR is a National Incident-Based Reporting System from the US Department of Justice. It captures crime offenses in one of three categories: Crimes Against Persons, Crimes Against Property, and Crimes Against Society.

DISCUSSION

Crime stats are as follows:

Crimes Against Persons

For the month of April 2019, crimes against persons increased by 14 crimes system-wide compared to the same period last year.

Crimes Against Property

For the month of April 2019, crimes against property decreased by 3 crimes system-wide compared

File #: 2019-0417, File Type: Informational Report Agenda Number: 35.

to the same period last year.

Crimes Against Society

For the month of April 2019, crimes against society decreased by 19 crimes system-wide compared to the same period last year.

The notable increases in robberies and aggravated assaults can be attributed to our juvenile suspects. During the month of April, Los Angeles Unified School District was closed from April 13 through April 21 due to Spring Break. As a result, there was an uptick in crime during Spring Break. Spatial analysis indicated the increases were spread out and were not concentrated in any specific areas. Again, juvenile crime patterns and trends are noted prior to the beginning of school and after school hours.

Bus Operator Assaults

There were 9 bus operator assaults reported in April, which is three more compared to the same period last year.

Average Emergency Response Times:

Emergency response times averaged 4.71 minutes for the month of April.

Physical Security Improvements:

The Systems Security and Law Enforcement division continues to provide a secure and safe environment for our patrons and employees. Our Metro Facility physical security assessment was completed, and the report was presented to key Metro leaders in Bus and Rail Operations, Information Technology and Facilities. The physical security assessment of Union Station started in August and concluded in February 2019.

Representatives from the Transportation Security Agency (TSA) visited us in April and we discussed tunnel intrusion technology and the existing test bed project at Division 24.

We are working closely with the Los Angeles Police Department to develop a concept of the operations for the deployment of the Thruvision detection at range technology. We have had several meetings with the LAPD, and we continue to develop the procedures that will protect the public and Metro.

The System Security Plan was updated for 2018 and submitted to the California Public Utilities Commission representatives and declared in accordance with the law by the CPUC.

We continue to improve our new Transit Watch application, and we hope to have the prototype ready this winter.

The Red Line ancillary area surge continues, and we are making progress with securing our underground rail stations.

The New Blue Line North project planning commenced, and the site walks were conducted to identify law enforcement and security locations to support the construction.

Metro's Homeless Efforts:

In spring 2016, Metro created the Metro Homeless Task Force to address the displaced persons that have turned to Metro system and property for alternative shelter. Out of the Task Force, Metro created the Metro Transit Homeless Action Plan which was presented to the Metro Board of Directors in February 2017. The Action Plan's goals are to enhance the customer experience, maintain a safe and secure system, and provide coordinated outreach. Components of the plan include Metro's coordination with County and City Measure H and Measure HHH. The plan also called for the hiring of two C3 teams (County, City, Community) through the County Department of Health Services as indicated by Metro's Board of Directors. The C3 teams are to provide coordinated and responsive outreach to the homeless and to ultimately get them in housing resources.

Metro's C3 Homeless Outreach Teams:

Metro's C3 Homeless Outreach teams' twelve-month pilot program began on May 22, 2017 with initial homeless outreach on the Red Line. Since the launch of Metro's C3 Homeless Outreach teams they have provided substantial homeless outreach-with 4,976 total unduplicated homeless contacts,1,194 of whom have been linked to permanent housing solutions with a total of 88 homeless persons permanently housed. In FY19 Metro expanded the C3 teams from two to eight teams to cover rail, bus and Union Station.

C3 Homeless Outreach April 1, 2019 through April 30, 2019:

Performance Measure	_	Project Year to date Number Served
Contacts with unduplicated individuals	178	4,976
Unduplicated individuals engaged	45	2,703
Unduplicated individuals provided services (obtaining vital documents, follow-up activities, transportation, CES packet, clinical assessment, etc.) or successful referral (supportive services, benefits linkage etc.)	46	1,988
Unduplicated individuals engaged who are successfully linked to an interim housing resource	37	779
Unduplicated individuals engaged who are linked to a permanent housing resource	10	317
Unduplicated individuals engaged who are permanently housed	10	98

Staff received ten referrals from LAPD. Of these, four declined services. Of those remaining:

- One person was placed in interim housing.
- One person was given an ID voucher and completed a CES packet.
- One person was given an ID voucher, and has maintained contact with the team.
- One person was taken to medical services.
- One person was matched to permanent housing, and is awaiting move-in.

Agenda Number: 35.

• One person completed a CES, was placed in a hotel and provided with food and clothing, and was then reunited with family, with whom he is now permanently housed.

Impact Story resulting in Stable Housing

Recently Metro outreach C3 team members engaged a 36 year old female from Chicago Illinois. This client left Chicago in 2018 because of a bad relationship. This client also thought it best to leave her children behind with her parents until she could get back on her feet. From August 2018 to October 2018, the client was homeless at the LAX airport. In late October 2018, she found a bed at the Good Shepherd Center. Client was determined to improve her situation. She obtained General Relief and connected with a Metro Outreach Mental Health Specialist, whom she met at Union Station. With the aid of the C3 outreach team, the client obtained needed documents and later linked to Mental Health services at portals Mental Health. C3 outreach team connected client to employment services as well as connecting her to the Downtown Women's Center for support and healthy meals. In March 2019, the client had obtained a part-time job and the C3 team referred her to the SPA 5 Rapid Housing Program (RHP) for permanent housing services. Within one month the client along with Raprid Housing Program found the client an apartment. The client successfully moved into her apartment in April 2019. The client now has a stable living condition and plans to transfer her Certified Nursing Assistant certification to California to begin working in the healthcare field again and reconnect with her children.

C3 Coordination with Law Enforcement

With Metro System Security and Law Enforcement personnel as the lead, Metro's C3 teams coordinate with LAPD's Homeless Outreach and Protective Engagement (HOPE) Teams, LASD's Mental Evaluation Teams (MET), Long Beach PD, and Metro's Transit Security Officers, in an effort to engage the homeless and provide placement into services. These law enforcement entities provide gap service on the lines for homeless outreach when the C3 Teams are off duty or working another portion of the system.

Sheriff Mental Evaluation Team (MET) Contacts April 7, 2019 through May 4, 2019

These monthly statistics only include contacts of the Transit MET Units. They do not include contacts made by other Transit Services Bureau personnel. In addition to the data reported below, Transit MET Units:

- Transported 18 clients to other homeless outreach connection services.
- 1 team assessed a homeless encampment on a non-revenue line at 19136 Jacob Ave., Cerritos on 04/09/19.
- 2 teams assisted in the clean-up of a homeless encampment on a non-revenue line at 19136
 Jacob Ave., Cerritos on 04/10/19.
- 1 team attended Active Shooter Training at the Green Line Yard on 04/11/19.
- 2 teams attended a 40 hour Academy Instructor Certification Course at LASD Star Center on 04/08/19 - 04/12/19.
- 4 teams attended a Homicide Training Course in the City of La Mirada on 04/23/19.

 7 teams attended Steppin-In Conference, Mass Casualty Shooting at Route 91 Music Festival on 04/24/19.

Long Beach Quality of Life Officers Update April 2019

The Quality of Life officers began working with LBPD at the beginning of February 2019. The Blue Line Closure was in effect for the entire month of April. The number of contacts should increase once the "New Blue" is opened.

Quality of Life Officers are currently working with Metro on the following homeless encampment locations:

- East side border of Division 11
- Blue Line right of Way border north of the Wardlow Station

April 2019 Law Enforcement Homeless Outreach

ACTION	LAPD HOPE	LASD MET	LBPD
Contacts	1114	442	32
Referrals	30	286	9
5150 Holds	8	12	0
Mental Illness	18	143	5
Substance Abuse	53	134	12
Veterans	6	11	0
Shelter	4	2	0
Motel Housing Plan	0	0	0
VA Housing	0	0	0
Return to Family	1	2	0
Transitional Long Term Housing	1	0	0
Detox	1	0	0
Rehab	5	0	0

Metro's Encampment Protocol:

Metro has developed an encampment protocol.

- April 3, 2019 Santa Ana IROW, outreach to homeless individuals was performed
- April 17, 2019 MRL NOHO Corner of Lankershim Blvd. & Chandler Blvd
- April 29, 2019 Slauson/Western and 4th/Hyde (approx. 1 mile), LAPD responded with Metro's Environmental Compliance and Sustainability staff to post clean up notification. Metro will partner informally with West Angeles Church as a compliment to C3 outreach at this site to integrate faith based partnerships into homeless outreach.

File #: 2019-0417, File Type: Informational Report Agenda Number: 35.

Measure H Generalist:

Metro's Homeless Action Plan integrates itself into the work provided under Measures H and HHH. Part of the E6 Strategies of Measure H includes 40 additional outreach workers otherwise known as "generalists" to conduct outreach on government properties including Metro, and countywide parks, libraries, beaches and harbors. These generalists do not go past the fare gates and their data, per the county will not be extrapolated for Metro. However, these generalists currently work with the C3 teams to provide outreach services.

Connect Days

Connect Days provide comprehensive homeless resources at location sites throughout LA County. These resource opportunity events are led by Council Districts (CD) and are utilized by Metro's C3 and Measure H teams when the Connect Days are adjacent to Metro properties. CD1 hosts a standing Connect Day at MacArthur Park that was utilized in April by Metro's C3 teams to provide comprehensive resources to the homeless.

Mental Health Outreach Workers:

The LA County Department of Mental Health has provided a mental health clinician to one of Metro's contracted HOPE team. Mental Health professionals are paired with all MET Teams.

Faith Based Partnership

Since January, Metro has hosted three regional faith leader roundtable discussions to identity ways that Metro and the Faith based community in LA County may partner to serve the homeless. There is a major opportunity for faith-based groups to provide additional resources to homeless contacts on Metro in several ways: hosting Connect Days; partnering with entities that provide necessities (food, shelter, clothing) and providing referral information. Metro invites faith based groups and local nonprofits interested in providing resources to transit located homeless to contact Metro's System Security and Law Enforcement Department.

<u>ATTACHMENTS</u>

Attachment A - System-Wide Law Enforcement Overview April 2019

Attachment B - MTA Supporting Data April 2019

Attachment C - Key Performance Indicators April 2019

Attachment D - Transit Police Summary April 2019

Prepared by: Alex Z. Wiggins, Chief System Security and Law Enforcement Officer

(213) 922-4433

Reviewed by: Phillip A. Washington, Chief Executive Officer, (213) 922-7555

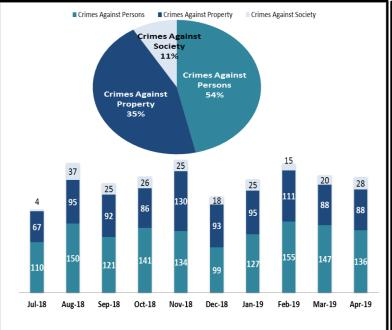
Phillip A. Washington Chief Executive Officer

SYSTEM-WIDE LAW ENFORCEMENT OVERVIEW

APRIL 2019

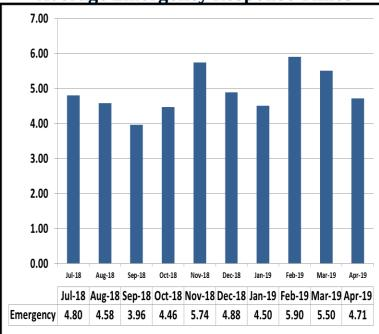
Attachment A

Crimes Against Persons, Property, and Society



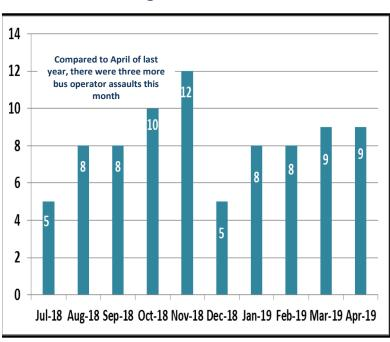
When compared to the same period last year, Crimes Against Persons increased by 14 crimes, Crimes Against Property decreased by 3 crimes, and Crimes Against Society decreased by 19 crimes.

Average Emergency Response Times

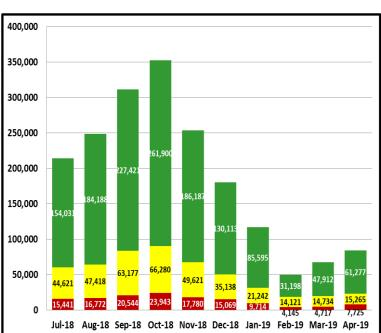


Average emergency response time was 4.71 mins.

Bus Operator Assaults



Fare Compliance



Green Checks- Occurs when a patron has valid fare

Yellow Checks- Occurs when a patron has valid fare, but did not tap at transfer station

Red Checks- Occurs when a patron has invalid fare

MONTHLY UPDATE ON TRANSIT POLICING PERFORMANCE - APRIL 2019

REPORTED CRIME					
CRIMES AGAINST PERSONS	LAPD	LASD	LBPD	FYTD	
Homicide	0	0	0	0	
Rape	0	0	0	0	
Robbery	0	3	0	45	
Aggravated Assault	3	0	1	38	
Aggravated Assault on Operator	0	0	0	0	
Battery	1	2	0	57	
Battery Rail Operator	0	0	0	3	
Sex Offenses	3	0	0	7	
SUB-TOTAL	7	5	1	150	
CRIMES AGAINST PROPERTY	LAPD	LASD	LBPD	FYTD	
Burglary	0	0	0	3	
Larceny	1	3	1	77	
Bike Theft	0	0	0	4	
Motor Vehicle Theft	0	0	0	9	
Arson	0	0	0	0	
Vandalism	0	1	0	17	
Other	0	0	0	7	
SUB-TOTAL	1	4	1	117	
CRIMES AGAINST SOCIETY	LAPD	LASD	LBPD	FYTD	
Weapons	0	0	0	15	
Narcotics	0	4	0	71	
Trespassing	1	0	0	11	
SUB-TOTAL	1	4	0	97	
TOTAL	9	13	2	364	

	CRIMES PER S CRIMES AGAINST	CRIMES AGAINST	CRIMES AGAINST		
STATION	PERSONS	PROPERTY	SOCIETY	FYTD	
7th St/Metro Ctr	1	0	1	10	
Pico	1	0	0	6	
Grand/LATTC	0	0	0	4	
San Pedro St	1	0	0	6	
Washington	2	0	0	7	
Vernon	0	0	0	4	
Slauson	0	0	0	10	
Florence	1	1	2	17	
Firestone	2	0	1	17	
103rd St/Watts Towers	2	1	0	14	
Willowbrook/Rosa Parks	2	2	1	30	
Compton	0	0	0	22	
Artesia	0	1	0	10	
Del Amo	0	0	0	8	
Wardlow	0	0	0	14	
Willow St	0	0	0	9	
PCH	0	0	0	1	
Anaheim St	0	0	0	4	
5th St	0	0	0	2	
1st St	0	0	0	1	
Downtown Long Beach	1	0	0	4	
Pacific Av	0	0	0	4	
Blue Line Rail Yard	0	1	0	3	
Total	13	6	5	207	

ARRESTS					
AGENCY	LAPD	LASD	LBPD	FYTD	
Felony	1	10	0	182	
Misdemeanor	2	39	50	1,015	
TOTAL	3	49	50	1,197	

CITATIONS					
AGENCY	LAPD	LASD	LBPD	FYTD	
Other Citations	0	37	6	1,036	
Vehicle Code Citations	0	21	230	1,455	
TOTAL	0	58	236	2,491	

CALLS FOR SERVICE					
AGENCY	LAPD	LASD	LBPD	FYTD	
Routine	0	23	5	532	
Priority	27	51	24	1,239	
Emergency	7	13	4	433	
TOTAL	34	87	33	2,204	
· · · · · · ·	J 1			_,,	

DISPATCHED VS. PROACTIVE						
AGENCY LAPD LASD LBPD						
Dispatched	19%	2%	1%			
Proactive	81%	98%	99%			
TOTAL	100%	100%	100%			

PERCENTAGE OF TIME ON THE RAIL SYSTEM				
Blue Line-LAPD 91%				
Blue Line-LASD	79%			
Blue Line-LBPD	0%			

GRADE CROSSING OPERATIONS					
LOCATION	LAPD	LASD	LBPD	FYTD	
Washington St	83	0	0	699	
Flower St	42	0	0	243	
103rd St	0	0	0	46	
Wardlow Rd	0	0	4	37	
Pacific Ave.	0	0	0	1	
Willowbrook	0	13	0	327	
Slauson	0	3	0	32	
Firestone	0	11	0	49	
Florence	0	15	0	94	
Compton	0	24	0	218	
Artesia	0	6	0	151	
Del Amo	0	10	0	127	
Long Beach Blvd	0	0	0	0	
TOTAL	125	82	4	2,024	

LEGEND Los Angeles Police Department Los Angeles County Sheriff's Department Long Beach Police Department

GREEN LINE

ATTACHMENT B

REPORTED CRIME					
CRIMES AGAINST PERSONS	LAPD	LASD	FYTD		
Homicide	0	0	0		
Rape	0	1	1		
Robbery	2	1	27		
Aggravated Assault	0	2	10		
Aggravated Assault on Operator	0	0	0		
Battery	1	0	31		
Battery Rail Operator	0	0	0		
Sex Offenses	0	1	10		
SUB-TOTAL	3	5	79		
CRIMES AGAINST PROPERTY	LAPD	LASD	FYTD		
Burglary	0	0	0		
Larceny	1	3	40		
Bike Theft	0	0	0		
Motor Vehicle Theft	0	0	8		
Arson	0	0	0		
Vandalism	1	1	12		
SUB-TOTAL	2	4	60		
CRIMES AGAINST SOCIETY	LAPD	LASD	FYTD		
Weapons	0	0	9		
Narcotics	0	8	35		
Trespassing	0	1	3		
SUB-TOTAL	0	9	47		
TOTAL	5	18	186		

CRIMES PER STATION					
STATION	CRIMES AGAINST PERSONS	CRIMES AGAINST PROPERTY	CRIMES AGAINST SOCIETY	FYTD	
Redondo Beach	1	0	0	6	
Douglas	0	0	0	1	
El Segundo	0	0	0	0	
Mariposa	0	0	0	5	
Aviation/LAX	0	0	0	2	
Hawthorne/Lennox	0	0	0	5	
Crenshaw	0	1	0	9	
Vermont/Athens	0	1	0	11	
Harbor Fwy	2	0	0	9	
Avalon	1	1	1	13	
Willowbrook/Rosa Parks	1	0	8	28	
Long Beach Bl	1	0	0	20	
Lakewood Bl	2	0	0	9	
Norwalk	0	2	1	10	
Total	8	5	10	128	

ARRESTS			
AGENCY	LAPD	LASD	FYTD
Felony	0	5	68
Misdemeanor	1	40	344
TOTAL	1	45	412

CITATIONS					
AGENCY LASD FYTD					
Other Citations	1	52	499		
Vehicle Code Citations	0	14	123		
TOTAL 1 66 622					

CALLS FOR SERVICE			
AGENCY	LAPD	LASD	FYTD
Routine	1	125	1,375
Priority	15	64	717
Emergency	3	13	103
TOTAL	19	202	2,195

DISPATCHED VS. PROACTIVE				
AGENCY LAPD LASD				
Dispatched	21%	6%		
Proactive	79%	94%		
TOTAL 100% 100%				

PERCENTAGE OF TIME SPENT ON THE RAIL SYSTEM			
Green Line-LAPD	89%		
Green Line-LASD	74%		

LEGEND
Los Angeles Police Department
Los Angeles County Sheriff's Department

MONTHLY UPDATE ON TRANSIT POLICING PERFORMANCE - APRIL 2019

REPORTED CRIME				
CRIMES AGAINST PERSONS	LAPD	LASD	FYTD	
Homicide	0	0	0	
Rape	0	0	5	
Robbery	2	0	38	
Aggravated Assault	2	0	21	
Aggravated Assault on Operator	0	0	0	
Battery	5	1	74	
Battery Rail Operator	0	0	0	
Sex Offenses	0	0	14	
SUB-TOTAL	9	1	152	
CRIMES AGAINST PROPERTY	LAPD	LASD	FYTD	
Burglary	0	0	2	
Larceny	9	1	127	
Bike Theft	1	0	25	
Motor Vehicle Theft	0	0	0	
Arson	0	0	0	
Vandalism	0	0	13	
SUB-TOTAL	10	1	167	
CRIMES AGAINST SOCIETY	LAPD	LASD	FYTD	
Weapons	0	0	3	
Narcotics	0	0	1	
Trespassing	0	0	1	
SUB-TOTAL	0	0	5	
TOTAL	19	2	324	

CRIMES PER STATION				
STATION	CRIMES AGAINST PERSONS	CRIMES AGAINST PROPERTY	CRIMES AGAINST SOCIETY	FYTD
7th St/Metro Ctr	1	0	0	8
Pico	0	0	0	6
LATTC/Ortho Institute	0	2	0	9
Jefferson/USC	0	1	0	16
Expo Park/USC	0	0	0	18
Expo/Vermont	1	1	0	21
Expo/Western	1	1	0	31
Expo/Crenshaw	0	2	0	21
Farmdale	1	1	0	16
Expo/La Brea	1	0	0	16
La Cienega/Jefferson	3	0	0	18
Culver City	0	0	0	7
Palms	0	0	0	6
Westwood/Rancho Park	0	0	0	11
Expo/Sepulveda	0	0	0	10
Expo/Bundy	1	2	0	9
26th St/Bergamot	0	0	0	4
17th St/SMC	0	0	0	6
Downtown Santa Monica	0	2	0	16
Expo Line Rail Yard	0	0	0	0
Total	9	12	0	249

ARRESTS			
AGENCY	LAPD	LASD	FYTD
Felony	3	0	25
Misdemeanor	3	3	61
TOTAL	6	3	86

CITATIONS					
AGENCY LAPD LASD FYTD					
Other Citations	59	3	284		
Vehicle Code Citations	10	0	60		
TOTAL 69 3 344					

CALLS FOR SERVICE			
AGENCY	LAPD	LASD	FYTD
Routine	1	45	479
Priority	55	37	401
Emergency	4	3	36
TOTAL	60	85	916

DISPATCHED VS. PROACTIVE				
AGENCY LAPD LASD				
Dispatched	21%	13%		
Proactive	79%	87%		
TOTAL 100% 100%				

PERCENTAGE OF TIME SPENT ON THE RAIL SYSTEM				
Expo Line-LAPD 89%				
Expo Line-LASD	89%			

GRADE CROSSING OPERATIONS					
LOCATION LAPD LASD FYTD					
Exposition Blvd	170	0	2,128		
Santa Monica	0	50	270		
Culver City	0	0	32		
TOTAL 170 50 2,430					

LEGEND Los Angeles Police Department Los Angeles County Sheriff's Department

MONTHLY UPDATE ON TRANSIT POLICING PERFORMANCE - APRIL 2019

REPORTED CRIME					
CRIMES AGAINST PERSONS LAPD FYTD					
Homicide	0	0			
Rape	0	3			
Robbery	8	55			
Aggravated Assault	3	64			
Aggravated Assault on Operator	0	1			
Battery	15	165			
Battery Rail Operator	0	2			
Sex Offenses	0	20			
SUB-TOTAL	26	310			
CRIMES AGAINST PROPERTY	LAPD	FYTD			
Burglary	0	0			
Larceny	20	173			
Bike Theft	1	10			
Motor Vehicle Theft	0	0			
Arson	0	0			
Vandalism	1	10			
SUB-TOTAL	22	193			
CRIMES AGAINST SOCIETY	LAPD	FYTD			
Weapons	0	0			
Narcotics	0	0			
Trespassing	3	20			
SUB-TOTAL	3	20			
TOTAL	51	523			

CRIMES PER STATION				
STATION	CRIMES AGAINST PERSONS	CRIMES AGAINST PROPERTY	CRIMES AGAINST SOCIETY	FYTD
Union Station	3	2	0	47
Civic Center/Grand Park	1	1	1	12
Pershing Square	0	1	0	32
7th St/Metro Ctr	3	2	0	38
Westlake/MacArthur Park	4	2	0	45
Wilshire/Vermont	1	2	0	26
Wilshire/Normandie	0	1	0	4
Vermont/Beverly	1	0	1	13
Wilshire/Western	0	0	0	3
Vermont/Santa Monica	3	0	0	20
Vermont/Sunset	2	1	1	15
Hollywood/Western	1	1	0	16
Hollywood/Vine	2	3	0	46
Hollywood/Highland	3	2	0	26
Universal City/Studio City	0	2	0	9
North Hollywood	2	2	0	31
Red Line Rail Yard	0	0	0	0
Total	26	22	3	383

ARRESTS				
AGENCY	LAPD	FYTD		
Felony	8	15		
Misdemeanor	66	94		
TOTAL	74	109		

CITATIONS					
AGENCY LAPD FYTD					
Other Citations	583	642			
Vehicle Code Citations	32	45			
TOTAL	615	687			

CALLS FOR SERVICE		
AGENCY	LAPD	
Routine	6	
Priority	103	
Emergency	6	
TOTAL	115	

DISPATCHED VS. PROACTIVE			
AGENCY LAPD			
Dispatched	25%		
Proactive	75%		
TOTAL	100%		

PERCENTAGE OF TIME SPENT O	N THE RAIL SYSTEN
Red Line- LAPD	85%

LEGEND Los Angeles Police Department

MONTHLY UPDATE ON TRANSIT POLICING PERFORMANCE - APRIL 2019

REPORTED CRIME						
CRIMES AGAINST PERSONS	LAPD LASD FYTD					
Homicide	0	0	1			
Rape	0	0	1			
Robbery	1	0	10			
Aggravated Assault	0	0	15			
Aggravated Assault on Operator	0	0	0			
Battery	1	0	28			
Battery Rail Operator	0	0	0			
Sex Offenses	0	2	4			
SUB-TOTAL	2	2	59			
CRIMES AGAINST PROPERTY	LAPD	LASD	FYTD			
Burglary	0	0	1			
Larceny	1	0	34			
Bike Theft	0	0	10			
Motor Vehicle Theft	0	1	9			
Arson	0	1	1			
Vandalism	0	0	11			
SUB-TOTAL	1	2	66			
CRIMES AGAINST SOCIETY	LAPD	LASD	FYTD			
Weapons	0	0	1			
Narcotics	0	1	4			
Trespassing	0	0	1			
SUB-TOTAL	0	1	6			
TOTAL	3	5	131			

CRIMES PER STATION				
STATION	CRIMES AGAINST PERSONS	CRIMES AGAINST PROPERTY	CRIMES AGAINST SOCIETY	FYTD
APU/Citrus College	0	0	1	13
Azusa Downtown	0	0	0	1
Irwindale	0	1	0	3
Duarte/City of Hope	0	1	0	6
Monrovia	0	0	0	5
Arcadia	0	0	0	4
Sierra Madre Villa	0	1	0	7
Allen	0	0	0	0
Lake	0	0	0	3
Memorial Park	0	0	0	3
Del Mar	0	0	0	1
Fillmore	0	0	0	3
South Pasadena	0	0	0	0
Highland Park	0	0	0	3
Southwest Museum	0	0	0	5
Heritage Square	0	1	0	2
Lincoln/Cypress	0	0	0	5
Chinatown	0	0	0	1
Union Station	0	0	0	6
Little Tokyo/Arts Dist	0	0	0	2
Pico/Aliso	2	0	0	4
Mariachi Plaza	0	0	0	8
Soto	0	0	0	3
Indiana (both LAPD & LASD)	0	0	0	6
Maravilla	0	0	0	0
East LA Civic Ctr	0	0	0	1
Atlantic	0	1	0	10
Total	2	5	1	105 Page 5

ARRESTS					
AGENCY LAPD LASD FYTD					
Felony	0	0	20		
Misdemeanor	2	21	74		
TOTAL	2	21	94		

CITATIONS			
AGENCY	LAPD	LASD	FYTD
Other Citations	2	38	198
Vehicle Code Citations	0	0	97
TOTAL	2	38	295

CALLS FOR SERVICE			
AGENCY	LAPD	LASD	FYTD
Routine	1	45	630
Priority	34	107	1,004
Emergency	2	7	96
TOTAL	37	159	1,730
			•

DISPATCHED VS. PROACTIVE			
AGENCY	LAPD	LASD	
Dispatched	19%	2%	
Proactive	81%	98%	
TOTAL	100%	100%	

PERCENTAGE OF TIME SPENT ON THE RAIL SYSTEM		
Gold Line-LAPD	90%	
Gold Line-LASD	62%	

GRADE CROSSING OPERATIONS			
LOCATION	LAPD	LASD	FYTD
Marmion Way	150	0	1,575
Arcadia Station	0	2	45
Irwindale	0	1	23
Monrovia	0	8	62
City of Pasadena	0	23	280
Magnolia Ave	0	0	0
Duarte Station	0	2	19
City Of Azusa	0	21	83
South Pasadena	0	4	95
City Of East LA	0	1	125
Figueroa St	105	0	478
TOTAL GOAL= 10	255	62	2,785

LEGEND Los Angeles Police Department Los Angeles County Sheriff's Department

ORANGE LINE

ATTACHMENT B

MONTHLY UPDATE ON TRANSIT POLICING PERFORMANCE - APRIL 2019

REPORTED CRIME			
CRIMES AGAINST PERSONS	LAPD	FYTD	
Homicide	0	0	
Rape	0	0	
Robbery	0	8	
Aggravated Assault	0	11	
Aggravated Assault on Operator	0	1	
Battery	1	10	
Battery Bus Operator	0	2	
Sex Offenses	0	0	
SUB-TOTAL	1	32	
CRIMES AGAINST PROPERTY	LAPD	FYTD	
Burglary	0	0	
Larceny	1	16	
Bike Theft	0	3	
Motor Vehicle Theft	0	0	
Arson	0	0	
Vandalism	0	11	
SUB-TOTAL	1	30	
CRIMES AGAINST SOCIETY	LAPD	FYTD	
Weapons	0	0	
Narcotics	0	0	
Trespassing	0	0	
SUB-TOTAL	0	0	
TOTAL	2	62	

CRIMES PER STATION				
STATION	CRIMES AGAINST PERSONS	CRIMES AGAINST PROPERTY	CRIMES AGAINST SOCIETY	FYTD
North Hollywood	0	0	0	5
Laurel Canyon	0	0	0	0
Valley College	0	0	0	0
Woodman	0	1	0	3
Van Nuys	0	0	0	9
Sepulveda	0	0	0	2
Woodley	0	0	0	1
Balboa	0	0	0	9
Reseda	0	0	0	5
Tampa	0	0	0	0
Pierce College	0	0	0	0
De Soto	0	0	0	1
Canoga	1	0	0	8
Warner Center	0	0	0	0
Sherman Way	0	0	0	1
Roscoe	0	0	0	0
Nordhoff	0	0	0	1
Chatsworth	0	0	0	1
Total	1	1	0	46

ARRESTS			
AGENCY	LAPD	FYTD	
Felony	2	4	
Misdemeanor	0	16	
TOTAL	2	20	

CITATIONS			
AGENCY	LAPD	FYTD	
Other Citations	321	3,385	
Vehicle Code Citations	214	2,727	
TOTAL	535	6,112	

CALLS FOR SERVICE			
AGENCY	LAPD	FYTD	
Routine	3	3	
Priority	5	5	
Emergency	0	0	
TOTAL	8	8	

DISPATCHED VS. PROACTIVE		
AGENCY	LAPD	
Dispatched	12%	
Proactive 88%		
TOTAL 100%		

PERCENTAGE OF TIME SPENT ON	THE BUS SYSTEM
Orange Line- LAPD	99%

LEGEND Los Angeles Police Department

SILVER LINE

ATTACHMENT B

REPORTED CRIME				
CRIMES AGAINST PERSONS	LAPD	LASD	FYTD	
Homicide	0	0	0	
Rape	0	0	0	
Robbery	0	0	3	
Aggravated Assault	2	0	3	
Aggravated Assault on Operator	0	0	0	
Battery	0	0	6	
Battery Bus Operator	0	0	0	
Sex Offenses	0	0	0	
SUB-TOTAL	2	0	12	
CRIMES AGAINST PROPERTY	LAPD	LASD	FYTD	
Burglary	0	0	0	
Larceny	0	0	3	
Bike Theft	0	0	2	
Motor Vehicle Theft	0	0	0	
Arson	0	0	0	
Vandalism	1	0	3	
SUB-TOTAL	1	0	8	
CRIMES AGAINST SOCIETY	LAPD	LASD	FYTD	
Weapons	0	0	0	
Narcotics	0	0	0	
Trespassing	0	0	0	
SUB-TOTAL	0	0	0	
TOTAL	3	0	20	

CRIMES PER STATION							
CRIMES CRIMES CRIMES AGAINST AGAINST AGAINST STATION PERSONS PROPERTY SOCIETY FYTD							
El Monte	0	0	0	0			
Cal State LA	0	0	0	0			
LAC/USC Medical Ctr	0	0	0	0			
Alameda	0	0	0	0			
Downtown	0	0	0	1			
37th St/USC	0	0	0	1			
Slauson	0	0	0	1			
Manchester	0	0	0	1			
Harbor Fwy	0	0	0	3			
Rosecrans	0	0	0	1			
Harbor Gateway Transit Ctr	2	0	0	2			
Carson	0	0	0	0			
PCH	0	1	0	2			
San Pedro/Beacon	0	0	0	1			
Total	2	1	0	13			

ARRESTS							
AGENCY LAPD LASD FYTD							
Felony	1	0	7				
Misdemeanor	0	0	27				
TOTAL	1	0	34				

CITATIONS						
AGENCY LASD FYTD						
Other Citations	266	0	3,379			
Vehicle Code Citations	323	0	3,320			
TOTAL	589	0	6,699			

CALLS FOR SERVICE							
AGENCY LAPD LASD FYTD							
Routine	1	2	4				
Priority	3	2	23				
Emergency	1	0	6				
TOTAL	5	4	33				

DISPATCHED VS. PROACTIVE				
AGENCY LAPD LASD				
Dispatched	13%	8%		
Proactive	87%	92%		
TOTAL	100%	100%		

PERCENTAGE OF TIME SPENT ON THE BUS SYSTEM			
Silver Line- LAPD 89%			
Silver Line- LASD	90%		

LEGEND	
Los Angeles Police Department	
Los Angeles County Sheriff's Department	

BUS PATROL

ATTACHMENT B

REPORTED CRIME							
CRIMES AGAINST PERSONS LAPD LASD FYTD							
Homicide	0	0	0				
Rape	0	0	0				
Robbery	8	3	88				
Aggravated Assault	2	7	77				
Aggravated Assault on Operator	1	2	13				
Battery	20	7	208				
Battery Bus Operator	3	3	62				
Sex Offenses	7	1	35				
SUB-TOTAL	41	23	483				
CRIMES AGAINST PROPERTY	LAPD	LASD	FYTD				
Burglary	0	0	2				
Larceny	16	3	187				
Bike Theft	2	0	24				
Motor Vehicle Theft	0	0	2				
Arson	0	0	0				
Vandalism	2	3	35				
SUB-TOTAL	20	6	250				
CRIMES AGAINST SOCIETY	LAPD	LASD	FYTD				
Weapons	0	1	10				
Narcotics	0	5	43				
Trespassing	1	0	7				
SUB-TOTAL	1	6	60				
TOTAL	62	35	793				

LASD's Crimes per Sector			
Sector		FYTD	
Westside	4	19	
San Fernando	1	3	
San Gabriel Valley	4	15	
Gateway Cities	13	31	
South Bay	13	36	
Total	35	104	

LAPD's Crimes per Sector			
Sector		FYTD	
Valley	Bureau		
Van Nuys	3	10	
West Valley	3	4	
North Hollywood	3	9	
Foothill	0	4	
Devonshire	2	3	
Mission	2	5	
Topanga	1	9	
Central	Bureau		
Central	10	46	
Rampart	4	26	
Hollenbeck	4	6	
Northeast	1	7	
Newton	3	23	
West I	Bureau		
Hollywood	3	9	
Wilshire	2	29	
West LA	1	16	
Pacific	1	N/A	
Olympic	6	39	
Southwe	st Bureau		
Southwest	6	87	
Harbor	0	3	
77th Street	7	77	
Southeast	0	11	
Total	62	423	

ARRESTS				
AGENCY	LAPD	LASD	FYTD	
Felony	2	3	69	
Misdemeanor	4	50	359	
TOTAL	6	53	428	

CITATIONS			
AGENCY	LAPD	LASD	FYTD
Other Citations	1	55	407
Vehicle Code Citations	1	33	252
TOTAL	2	88	659

CALLS FOR SERVICE			
AGENCY	LAPD	LASD	FYTD
Routine	5	68	1,072
Priority	22	136	1,973
Emergency	0	15	216
TOTAL	27	219	3,261

DISPATCHED VS. PROACTIVE			
AGENCY	LAPD	LASD	
Dispatched	19%	1%	
Proactive	81%	99%	
TOTAL	100%	100%	

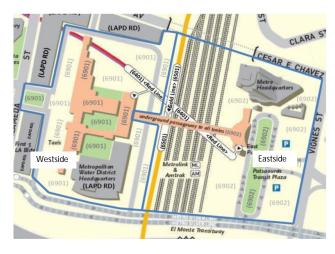
PERCENTAGE OF TIME SPENT ON THE BUS SYSTEM		
LAPD BUS	89%	
LASD BUS	78%	

LEGEND
Los Angeles Police Department
Los Angeles County Sheriff's Department

UNION STATION

ATTACHMENT B

REPORTED CRIME			
CRIMES AGAINST PERSONS	LAPD	FYTD	
Homicide	0	0	
Rape	0	0	
Robbery	0	6	
Aggravated Assault	2	19	
Aggravated Assault on Operator	0	0	
Battery	6	41	
Battery Rail Operator	0	0	
Sex Offenses	0	8	
SUB-TOTAL	8	74	
CRIMES AGAINST PROPERTY	LAPD	FYTD	
Burglary	0	2	
Larceny	10	66	
Bike Theft	1	6	
Motor Vehicle Theft	0	0	
Arson	0	0	
Vandalism	1	10	
SUB-TOTAL	12	84	
CRIMES AGAINST SOCIETY	LAPD	FYTD	
Weapons	0	0	
Narcotics	0	0	
Trespassing	3	12	
SUB-TOTAL	3	12	
TOTAL	23	170	



ARRESTS			
AGENCY	LAPD	FYTD	
Felony	5	31	
Misdemeanor	5	85	
TOTAL	10	116	

CITATIONS		
AGENCY	LAPD	FYTD
Other Citations	19	92
Vehicle Code Citations	3	26
TOTAL	22	118

CALLS FOR SERVICE		
LAPD	FYTD	
4	4	
43	43	
0	0	
47	47	
	4 43 0	

DISPATCHED VS. PROACTIVE		
AGENCY	LAPD	
Dispatched	20%	
Proactive	80%	
TOTAL	100%	

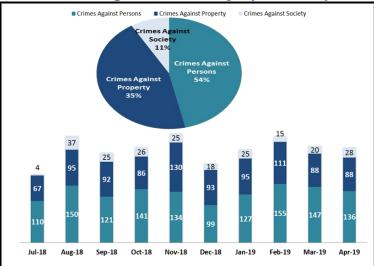
PERCENTAGE OF TIME SPENT AT UNION STATION		
LOCATION	LAPD	
Union Station	90%	

LEGEND	
Los Angeles Police Department	

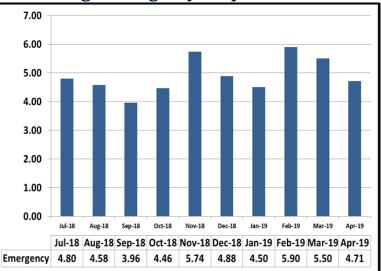
KEY PERFORMANCE INDICATORS APRIL 2019

Attachment C

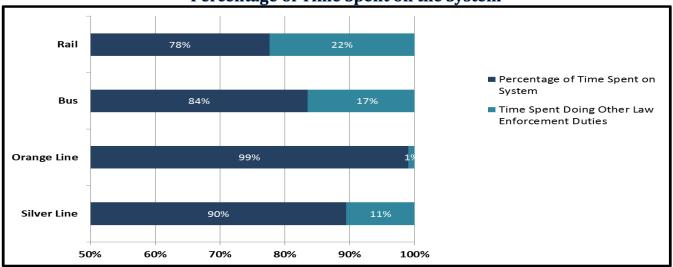
Crimes Against Persons, Property, and Society



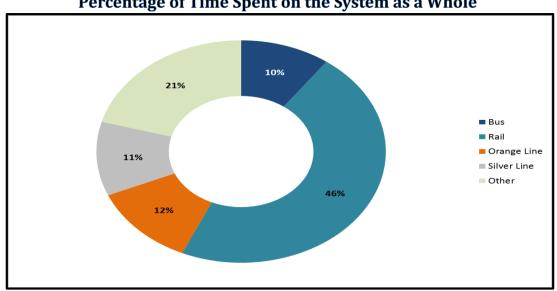
Average Emergency Response Times



Percentage of Time Spent on the System

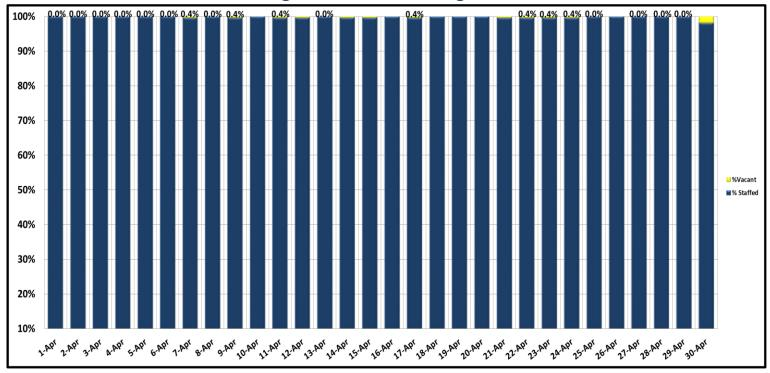


Percentage of Time Spent on the System as a Whole

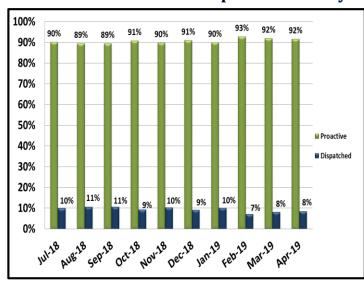


KEY PERFORMANCE INDICATORS APRIL 2019

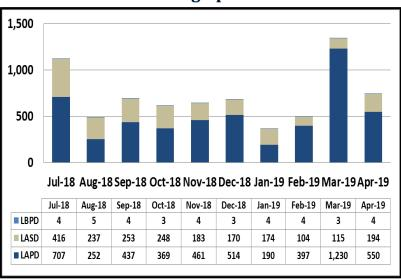
Ratio of Staffing Levels vs Vacant Assignments



Ratio of Proactive vs Dispatched Activity



Grade Crossing Operations



Grade Crossing Operation Locations April:

- 1. Blue Line Stations (211)
- 2. Expo Line Stations (220)
- 3. Gold Line Stations (317)

Transit Police

Monthly Crime Report







Attachment D

	2018	2019 April
	April	
CRIMES AGAINST PERSONS	·	-
Homicide	0	0
Rape	0	1
Robbery	23	28
Aggravated Assault	10	24
Aggravated Assault on Operator	0	3
Battery	71	60
Battery Rail Operator	7	6
Sex Offenses	11	14
SUB-TOTAL	122	136
CRIMES AGAINST PROPERTY		
Burglary	0	0
Larceny	68	70
Bike Theft	8	5
Motor Vehicle Theft	2	1
Arson	0	1
Other	0	0
Vandalism	13	11
SUB-TOTAL	91	88
ODIMES AS AINST SOCIETY		
CRIMES AGAINST SOCIETY	7	4
Weapons		1 10
Narcotics	23	18
Trespassing SUB-TOTAL	17 47	9
TOTAL	260	28 252
TOTAL	200	232
ENFORCEMENT EFFORTS		
Arrests	343	326
Citations	1,758	2,324
Fare Checks	316,593	84,267
Calls for Service	1,460	1,141

