Metro



Board Report

Los Angeles County
Metropolitan Transportation
Authority
One Gateway Plaza
3rd Floor Board Room
Los Angeles, CA

File #: 2019-0559, File Type: Informational Report Agenda Number: 25.

OPERATIONS, SAFETY AND CUSTOMER EXPERIENCE COMMITTEE EXECUTIVE MANAGEMENT COMMITTEE SEPTEMBER 19, 2019

SUBJECT: UPDATE FOR JUNE AND JULY 2019 TRANSIT SAFETY AND SECURITY

PERFORMANCE

ACTION: RECEIVE AND FILE

RECOMMENDATION

RECEIVE AND FILE Transit Safety and Security Report.

ISSUE

This report reflects June and July 2019 performance data as reported under the transit policing deployment strategy which is a combination of in-house fare compliance officers, private security for fixed assets and a multi-agency law enforcement deployment strategy by the Los Angeles Police Department (LAPD), Los Angeles County Sheriff's Department (LASD), and Long Beach Police Department (LBPD). The information in this report summarizes Crimes Against Persons, Crimes Against Property, and Crimes Against Society data under Uniform Crime Reporting (UCR) Program, average emergency response times, assaults on bus operators, and Metro's fare compliance and homeless outreach efforts. The Six Key Performance Indicators (KPI) are Uniform Crime Reporting guidelines, Average Emergency Response Times, Percentage of Time Spent on the System, Ratio of Staffing Levels vs Vacant Assignments, Ratio of Proactive vs Dispatched Activity, and Number of Grade Crossing Operations.

BACKGROUND

UCR is a National Incident-Based Reporting System from the US Department of Justice. It captures crime offenses in one of three categories: Crimes Against Persons, Crimes Against Property, and Crimes Against Society.

DISCUSSION

Crime stats are as follows:

Crimes Against Persons

Agenda Number: 25.

For the month of June 2019, crimes against persons increased by 4 crimes system-wide compared to the same period last year.

For the month of July 2019, crimes against persons remained unchanged compared to the same period last year.

Crimes Against Property

For the month of June 2019, crimes against property decreased by 33 crimes system-wide compared to the same period last year.

For the month of July 2019, crimes against property decreased by 19 crimes system-wide compared to the same period last year.

Crimes Against Society

For the month of June 2019, crimes against society decreased by 10 crimes system-wide compared to the same period last year.

For the month of July 2019, crimes against society increased by 5 crimes system-wide compared to the same period last year.

Bus Operator Assaults

There were 6 bus operator assaults reported in June, which is one more compared to the same period last year.

There were 10 bus operator assaults reported in July, which is five more compared to the same period last year.

Average Emergency Response Times

Emergency response times averaged 5.04 minutes for the month of June.

Emergency response times averaged 5.71 minutes for the month of July.

Physical Security Improvements

The Systems Security and Law Enforcement division continues to provide a secure and safe environment for our patrons and employees. The New Blue Line North construction started on June 1st, and an effective policing plan for the bus-only lanes in Los Angeles was developed. We worked closely with the LAPD, LA Sheriff and Metro to provide coverage for the bus-only lanes and the heavily-trafficked area South of Olympic Blvd.

The Expo Line closed the 7th/Metro and Pico Stations to support the New Blue, and the law enforcement support was planned and executed for this phase of the New Blue.

We are working closely with the Los Angeles Police Department to develop a concept of the operations for the deployment of the Thruvision detection at range technology. We have had several meetings with the LAPD, and we continue to develop the procedures that will protect the public and Metro.

We met with the California Public Utilities Commission representatives to plan our Triennial Audit which will occur in September 2019.

We continue to improve our new Transit Watch application, and we hope to have the prototype ready this winter.

The Red Line ancillary area surge continues, and we are making progress with securing our underground rail stations.

Metro's Homeless Efforts

In spring 2016, Metro created the Metro Homeless Task Force to address the displaced persons that have turned to Metro system and property for alternative shelter. Out of the Task Force, Metro created the Metro Transit Homeless Action Plan which was presented to the Metro Board of Directors in February 2017. The Action Plan's goals are to enhance the customer experience, maintain a safe and secure system, and provide coordinated outreach. Components of the plan include Metro's coordination with County and City Measure H and Measure HHH. The plan also called for the hiring of two C3 teams (County, City, Community) through the County Department of Health Services as indicated by Metro's Board of Directors. The C3 teams are to provide coordinated and responsive outreach to the homeless and to ultimately get them in housing resources.

Metro's C3 Homeless Outreach Teams

Metro's C3 Homeless Outreach teams' twelve-month pilot program began on May 22, 2017 with initial homeless outreach on the Red Line. Since the launch of Metro's C3 Homeless Outreach teams they have provided substantial homeless outreach-with 5,626 total unduplicated homeless contacts,1,469 of whom have been linked to permanent housing solutions with a total of 135 homeless persons permanently housed. In FY19 Metro expanded the C3 teams from two to eight teams to cover rail, bus and Union Station.

C3 Homeless Outreach June 1, 2019 through August 9, 2019:

Performance Measure	June Number Served	July Number Served	Project Year to date Number Served
Number of unduplicated individuals' initiated contact (pre-engagement phase)	178	254	5,626
Number of Unduplicated individuals engaged (engagement phase)	80	138	3,003
Number of unduplicated individuals who are provided services or who successfully attained referrals*	72	175	2,369
Number of unduplicated individuals engaged who successfully attained an interim housing resource (this includes crisis and/or bridge housing)	56	65	983
Number of unduplicated individuals engaged who are successfully linked to a permanent housing program	6	6	351

File #: 2019-0559, File Type: Informational Report Agenda Number: 25.

Number of unduplicated individuals engaged who are	14	7	135
permanently housed			

Team received 18 referrals from LAPD. Of these referrals:

- Five declined services or could not be located.
- Four were cancelled by LAPD.
- Two were placed in hotels; one of these was matched to permanent housing and one is awaiting shelter placement.
- One was hospitalized for psychiatric reasons.
- One was linked to case management and is awaiting placement.
- Two have declined shelter placement, but are continuing to work with the team toward permanent housing.
- Two completed a CES, received an ID voucher and food.
- One was connected to Access.

PATH Impact Story resulting in Stable Housing

Client is a 41 year old female who has been working with PATH Metro MDT since March 2019. Client has a history of incarceration and an active case with DCFS. Prior to accepting the full spectrum of social services, Client was placed at Salvation Army Bell Shelter. It was not until June 2019, after much rapport building with Mental Health Specialist, Jennifer, that the client began showing significant interest in her personal and housing goals. Client independently began pursuing her education units in phlebotomy. PATH Metro MDT provided support funds to take the California state exam and in June, Client passed the state exam which allowed her to have her phlebotomy license reinstated. In June, MH specialist also connected the client to her DCFS social worker and successfully advocated for the client to be referred to the DCFS Housing programs. In addition to reinstating her phlebotomy license, Client has also begun addressing her emotional health by accessing mental health services in June. With the guidance and encouragement of the MH specialist, client has also begun taking culinary classes at Bell Shelter. She attends eight hour classes four times per week. She has two children and is actively working toward reunifying with them. As a result of passing the state exam and engaging in mental health services, the client is in the process of being reunified with her children. Client Quote: "Months ago I wouldn't believe any of this could happen."

Client, J, is a 65 year old female who was living on the street in Boyle Heights for a number of years. She has a small dog who is her pride and joy and her protector.

Our outreach team responded to an LAPD referral call on December 12, 2018 regarding a female and her dog. We met J and her dog that afternoon at the Metro Gold Line Mariachi Plaza station. J was staying in a small encampment on Cesar Chavez in Boyle Heights with a shopping cart loaded with her belongings and recycling bags. The cart was her shelter at night and transportation during the day. She spend many hours traveling the streets of Boyle Heights pushing the cart to collect and turn in recyclables as a way to stay busy and make a little extra money. Everyone was familiar with J and seeing her pushing her cart with her dog perched on top like a ship's captain was a fixture in the neighborhood.

Agenda Number: 25.

J has an extensive history of homelessness as well as outreach and intervention attempts dating back to at least 4 years. By the time we met her in December 2018, J seemed to have resigned herself to believing she would be on the street for the rest of her life. As her outreach team, our biggest obstacle...and biggest success, was helping J believe that she could and WOULD get off the street. More importantly, she DESERVED to be off the street.

J and our team clicked instantly, which allowed us to gain her trust. Over the past several months, J has consistently received medical care and has been linked to behavioral health support. She has developed a good rapport and working relationship with both our outreach team and her HFSP team.

As of July 2, 2019, 6 ½ months after our initial meeting, J and her dog are off the streets and in Permanent Supportive Housing. She has developed positive relationships with her housing case manager as well as the property manager and others in the building. She has proudly organized and decorated her environment to reflect her one-of-a-kind personality and is proud to show it off to visitors.

C3 Coordination with Law Enforcement

With Metro System Security and Law Enforcement personnel as the lead, Metro's C3 teams coordinate with LAPD's Homeless Outreach and Protective Engagement (HOPE) Teams, LASD's Mental Evaluation Teams (MET), Long Beach PD, and Metro's Transit Security Officers, in an effort to engage the homeless and provide placement into services. These law enforcement entities provide gap service on the lines for homeless outreach when the C3 Teams are off duty or working another portion of the system.

LAPD Impact Story resulting in Stable Housing

- I. Two Senior Lead Officers observed a female pushing a stroller at the Grand/LATTC Station. The officers had observed her on the system several times before and it appeared that she was using the stroller to haul her property. During their most recent encounter officers observed a child's foot sticking out from the stroller. Officers engaged the woman and discovered that she has been living on the street with her 15-month old for the last 8 months. She had been staying with her mother but due to section 8 housing rules she was forced to leave. HOPE Officers responded along with DMH to further assess and they requested PATH for assistance. The mother and daughter were placed into a motel until other arrangements could be secured. LAPD HOPE Officers followed up with the DCFS MART to have the family further assessed. DCSF advised that the child is healthy and in the normal range of development. The expectation is shelter or transitional housing will be secured.
- II. HOPE Officers engaged a mother and her 12 year old autistic son living out of their vehicle. Due to the time of day officers were unable to contact a service provider for assistance so they elected to pay for a motel stay out of their own pocket until a service provider could follow up. Officers contacted St. Joseph's and they will continue to fund the motel stay until shelter or transitional housing can be secured.

LAPD Outreach

Reported several contacts during the month of July resulted in positive contacts with individuals that were interested in services. There is ongoing efforts to bring these outreach efforts to a long-term solution. The most significant success for July is the 35 new contacts by HOPE's DMH clinician that

Agenda Number: 25.

has resulted in several individuals being connected to outpatient mental health and other services.

Sheriff Mental Evaluation Team (MET) Contacts June 2, 2019 through August 3, 2019

These monthly statistics only include contacts of the Transit MET Units. They do not include contacts made by other Transit Services Bureau personnel. In addition to the data reported below, Transit MET Units:

- Transported 37 clients to other homeless outreach connection services.
- One team assisted Cal Trans assess a homeless encampment adjacent to the Gold Line, between Irwindale Pax and Duarte Pax, Azusa.
- 9 teams attended Project Life Saver training at LASD County MET 07/10/2019.
- 2 teams assessed a homeless encampment on Hawthorne Blvd/190th St., Torrance, CA -07/10/2019.
- 3 teams assessed a homeless encampment at 1772 Studebaker Blvd, Cerritos, CA 90703 -07/16/19.
- 4 teams assisted Lieutenant Chaves conduct a homeless encampment outreach operation in the City of Azusa adjacent to the Gold Line tracks - 07/18/19.
- Contacted 50 homeless persons. Everyone refused homeless outreach services, no one met 5150 W.I.C. criteria 07/18/2019.
- One cleaned up a homeless encampment at Long Beach Pax, Green Line 07/23/2019.
- 2 teams assisted in the clean-up of a homeless encampment at Foothill Blvd/Virginia Ave, Azusa adjacent to the Gold Line ROW 07/30/2019.
- 1 team attended Threat Assessment Seminar 07/29/2019.

Long Beach Quality of Life Officers Update June 2019

Long Beach Police Department reported very low numbers due to low ridership on the Blue Line with the Northern Closure. Additionally, both of the Quality of Life Officers were off work for two weeks each during this period as well.

Long Beach Quality of Life Officers Update July 2019

In addition to the data reported below, Quality of Life Officers:

- Located a gravely disabled subject on a Blue Line Train and returned him to his conservatorship.
- A subject was placed into the Long Beach Health Department Multi-Service Center Homeward Bound Project

 Quality of Life officers attended the Law Enforcement Meet and Greet with Interim Chief Aston Green.

June 2019 Law Enforcement Homeless Outreach

ACTION	LAPD HOPE	LASD MET	LBPD
Contacts	1,136	557	9
Referrals	17	303	2
5150 Holds	12	13	0
Mental Illness	20	162	5
Substance Abuse	26	163	4
Veterans	4	4	0
Shelter	1	5	1
Motel Housing Plan	2	1	0
VA Housing	2	0	0
Return to Family	0	1	0
Transitional Long Term Housing	0	0	1
Detox	0	0	0
Rehab	1	2	0

Metro ROW Encampment:

No encampments cleared within Metro ROW

Metro Encampments Outside, Adjacent to Metro ROW:

- June 18, 2019 Location: MOL Bike Path and Adjacent to MOL Bus way at Bessemer St. and Cedros Ave. Active Encampment Clean-up remains in effect.
- June 26, 2019 Location: Adjacent to Expo Mainline near USC Expo Station, Track 3 side, next to 110 Exit Ramp. Active Encampment Clean-up remains in effect.

July 2019 Law Enforcement Homeless Outreach

ACTIONLAPD HOPELASD METLBPD			
Contacts	1,226	503	82
Referrals	27	288	16
5150 Holds	10	15	1
Mental Illness	19	155	16
Substance Abuse	44	134	11
Veterans	0	7	0

File #: 2019-0559, File Type: Informational Report

1		i	
Shelter	0	5	2
Motel Housing Plan	0	0	0
VA Housing	0	0	0
Return to Family	0	0	2
Transitional Long Term Housing	0	0	0
Detox	8	0	0
Rehab	0	0	0

Metro ROW Encampment:

 One, PGL - ROW Mile Post Marker 23.6-23.7 Azusa, CA: Nearest Cross Street Virginia Ave -July 30, 2019

Metro Encampments Outside, Adjacent to Metro ROW:

• One, MOL - Adjacent to DeSoto Station at 6530 Independence Ave - July 3, 2019

Measure H Generalist:

Metro's Homeless Action Plan integrates itself into the work provided under Measures H and HHH. Part of the E6 Strategies of Measure H includes 40 additional outreach workers otherwise known as "generalists" to conduct outreach on government properties including Metro, and countywide parks, libraries, beaches and harbors. These generalists do not go past the fare gates and their data, per the county will not be extrapolated for Metro. However, these generalists currently work with the C3 teams to provide outreach services.

Connect Days

Connect Days provide comprehensive homeless resources at location sites throughout LA County. These resource opportunity events are led by Council Districts (CD) and are utilized by Metro's C3 and Measure H teams when the Connect Days are adjacent to Metro properties. CD1 hosts a standing Connect Day at MacArthur Park that was utilized in June by Metro's C3 teams to provide comprehensive resources to the homeless.

Mental Health Outreach Workers:

The LA County Department of Mental Health has provided a mental health clinician to one of Metro's contracted HOPE team. Mental Health professionals are paired with all MET Teams.

Faith Based Partnership

Since January 2019, Metro has hosted four regional faith leader roundtable discussions to identity ways that Metro and the Faith based community in LA County may partner to serve the homeless. There is a major opportunity for faith based groups to provide additional resources to homeless contacts on Metro in several ways: hosting Connect Days; partnering with entities that provide necessities (food, shelter, clothing) and providing referral information. Metro invites faith based

Agenda Number: 25.

groups and local nonprofits interested in providing resources to transit located homeless to contact Metro's System Security and Law Enforcement Department.

Peace over Violence

In 2014, a Los Angeles County Metropolitan Transportation Authority survey of nearly 20,000 passengers asked whether they felt unsafe during the last month while riding Metro due to "unwanted touching, exposure, comments, or any other form of unwanted sexual behavior." About 21% of rail passengers and 18% of bus passengers said yes. About 17% of bus riders and 13% of train riders said they felt unsafe while waiting at bus stops or train stations.

In December 2016, Metro approached Peace Over Violence (POV) to help address the response of safety and sexual harassment. Together both entities decided to create the Sexual Harassment Off Limits Hotline, which is 1-844-OFF-LIMITS or 1-844-633-5464. The Off Limits Hotline is a toll-free hotline for victims/Metro Transit customers who have experienced sexual harassment on the bus, bus stop, train or platform. The Off Limits Hotline is publicized by Metro on their buses, Metro lines, etc. for riders to make them aware of the support that is available to them. This hotline is customized to address the needs of Metro customers and Metro transportation. Peace Over Violence also distributes the Off Limits Hotline number throughout the community, whether that is through trainings, presentations, networking events, etc. POV maintains advertising of the hotline.

From August 2017 to July 31, 2019, POV has received a total of <u>1,087 calls</u> through the Off Limits Hotline. In addition to the 24-hour response via the hotline, Peace Over Violence also provides:

- 72 hour follow up
- Advocacy on behalf of the caller to report an incident or address any specific needs (with law enforcement, Metro representatives, other service providers)
- Counseling

Our comprehensive case management services for survivors of sexual violence plus our emergency response services to survivors at local police stations, Sexual Assault Centers and ER hospitals is also offered to callers. Customized services that our POV representatives also provide are:

- assisting callers in reporting abuse/harassment
- processing complaints against bus drivers/operators

The Off Limits Hotline has been able to provide Metro riders with additional resources to report and receive support after sexual violence or trauma. Advocates have been able to provide immediate crisis intervention, safety planning and continuation of services for Metro customers.

Performance Measure	June	July
	Number Served	Number Served
Total Number of individuals that contacted POV Line	11	12

Number of individuals that contacted POV Line regarding sexual harassment	8	3
Number of individuals that requested counseling services	0	0
Number of police reports filed or intended to file regarding sexual harassment	7	3
Number of active cases	1	1

Emergency Management: June & July 2019

The Office of Emergency Management has the responsibility of comprehensively planning for, responding to and recovering from large-scale emergencies and disasters that impact Los Angeles County Metropolitan Transportation Authority and our stakeholders.

Training & Exercise:

- June 9, 2019 Gold Line Full Scale Exercise. Scenario: Criminal Activity with Police Chase at Soto Station/East Portal. Communication and coordination among various Metro departments and with First Responder stakeholders along with improving First Responder familiarization of tunnel access and emergency evacuation were the primary objectives.
- July 10, 2019 Red Line Full Scale Exercise & North Hollywood Station. Scenario Fire
 on a Train at a Station. Testing Metro Standard Operating Procedures and communication
 during response along with First Responder familiarization of Station's Fire Life Safety
 systems were the exercise main objectives.
- July 25, 2019 Participated in USC/NFL Annual Coliseum Pre-season Tabletop Exercise. Emergency Management along with Rail Operations shared Metro's roles and responsibilities based on the scenario of a high magnitude earthquake, occurring during a regular season football game.

Outreach & Preparedness

Department continues to support agency stakeholders with current information on general emergency preparedness and earthquake preparedness, fielding several requests:

• After July 4th and 5th earthquakes, centered in Ridgecrest, provided emergency preparedness and earthquake response materials to employees and LA County Supervisors' Offices, as requested.

..Attachments ATTACHMENTS

Attachment A - System-Wide Law Enforcement Overview June & July 2019 Attachment B - MTA Supporting Data June & July 2019

Attachment C - Key Performance Indicators June & July 2019 Attachment D - Transit Police Summary June & July 2019

Prepared by: Aston T. Greene, Interim Chief, System Security and Law Enforcement,

(213) 922-2599

Reviewed by: Phillip A. Washington, Chief Executive Officer, (213) 922-7555

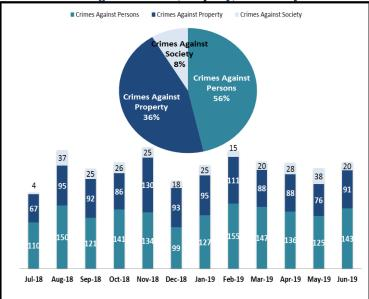
Phillip A. Washington Chief Executive Officer

SYSTEM-WIDE LAW ENFORCEMENT OVERVIEW

JUNE 2019

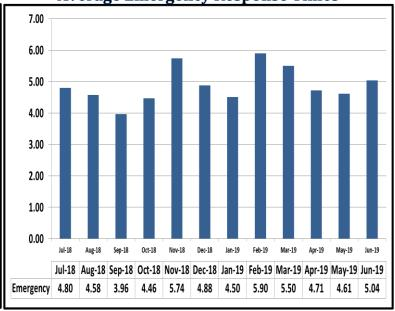
Attachment A





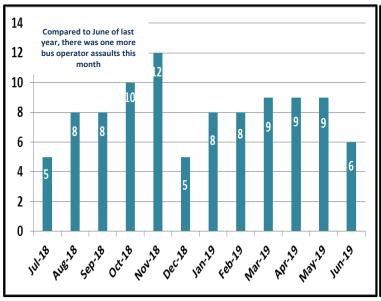
When compared to the same period last year, Crimes Against Persons increased by 3 crimes, Crimes Against Property decreased by 33 crimes, and Crimes Against Society decreased by 10 crimes.

Average Emergency Response Times

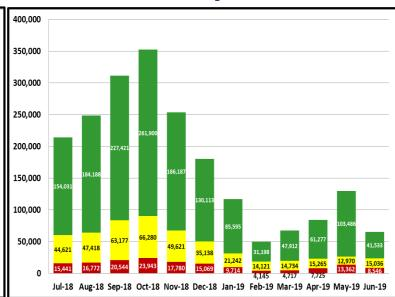


Average emergency response time was 5.04 mins.

Bus Operator Assaults



Fare Compliance



Green Checks- Occurs when a patron has valid fare

Yellow Checks- Occurs when a patron has valid fare, but did not tap at transfer station

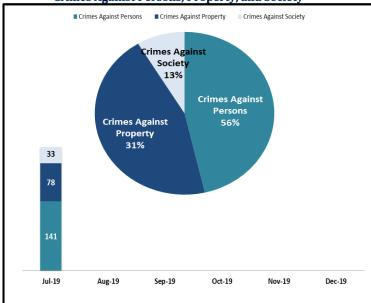
Red Checks- Occurs when a patron has invalid fare

SYSTEM-WIDE LAW ENFORCEMENT OVERVIEW

JULY 2019

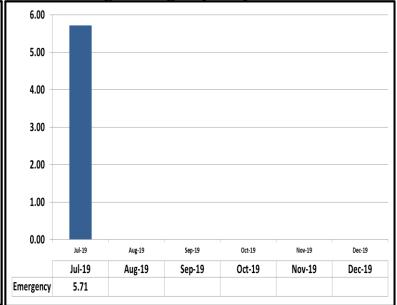
Attachment A





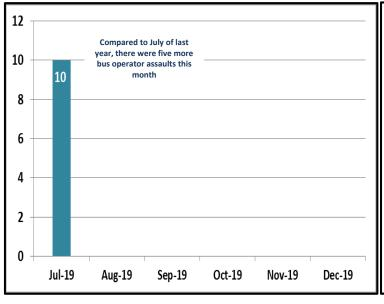
When compared to the same period last year, Crimes Against Persons remained the same, Crimes Against Property decreased by 19 crimes, and Crimes Against Society increased by 5 crimes.

Average Emergency Response Times

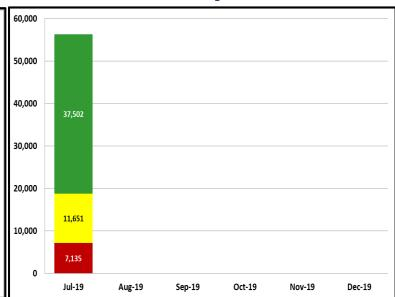


Average emergency response time was 5.71 mins.

Bus Operator Assaults



Fare Compliance



Green Checks- Occurs when a patron has valid fare

Yellow Checks- Occurs when a patron has valid fare, but did not tap at transfer station

Red Checks- Occurs when a patron has invalid fare

MONTHLY UPDATE ON TRANSIT POLICING PERFORMANCE - JUNE 2019

	REPORTED CRIME					
CRIMES AGAINST PERSONS	LAPD	LASD	LBPD	FYTD		
Homicide	0	0	0	0		
Rape	0	0	0	0		
Robbery	0	1	0	47		
Aggravated Assault	0	0	3	45		
Aggravated Assault on Operator	0	0	0	0		
Battery	0	0	0	65		
Battery Rail Operator	0	0	0	3		
Sex Offenses	0	1	0	9		
SUB-TOTAL	0	2	3	169		
CRIMES AGAINST PROPERTY	LAPD	LASD	LBPD	FYTD		
Burglary	0	0	0	3		
Larceny	0	1	2	87		
Bike Theft	0	0	0	4		
Motor Vehicle Theft	0	1	0	10		
Arson	0	0	0	0		
Vandalism	0	0	2	19		
Other	0	0	0	7		
SUB-TOTAL	0	2	4	130		
CRIMES AGAINST SOCIETY	LAPD	LASD	LBPD	FYTD		
Weapons	0	0	0	17		
Narcotics	0	2	2	80		
Trespassing	0	2	0	15		
SUB-TOTAL	0	4	2	112		
TOTAL	0	8	9	411		

CRIMES PER STATION						
STATION	CRIMES AGAINST PERSONS	CRIMES AGAINST PROPERTY	CRIMES AGAINST SOCIETY	FYTD		
7th St/Metro Ctr	0	0	0	13		
Pico	0	0	0	7		
Grand/LATTC	0	0	0	5		
San Pedro St	0	0	0	6		
Washington	0	0	0	11		
Vernon	0	0	0	4		
Slauson	0	0	0	14		
Florence	0	1	0	19		
Firestone	0	0	0	18		
103rd St/Watts Towers	0	0	0	17		
Willowbrook/Rosa Parks	1	0	1	39		
Compton	0	1	1	25		
Artesia	0	0	2	13		
Del Amo	1	0	0	10		
Wardlow	0	2	0	16		
Willow St	1	0	1	11		
PCH	0	0	0	1		
Anaheim St	0	0	0	4		
5th St	0	0	0	2		
1st St	0	0	0	1		
Downtown Long Beach	2	1	1	10		
Pacific Av	0	0	0	4		
Blue Line Rail Yard	0	1	0	4		
Total	5	6	6	254		

ARRESTS							
AGENCY LAPD LASD LBPD FYTD							
Felony	2	5	9	214			
Misdemeanor	10	56	33	1,206			
TOTAL	12	61	42	1,420			

CITATIONS						
AGENCY LAPD LASD LBPD FYTD						
Other Citations	20	70	44	1,235		
Vehicle Code Citations	247	3	119	2,079		
TOTAL	267	73	163	3,314		

CALLS FOR SERVICE				
AGENCY	LAPD	LASD	LBPD	FYTD
Routine	1	33	9	615
Priority	14	53	33	1,433
Emergency	2	7	11	463
TOTAL	17	93	53	2,511

DISPATCHED VS. PROACTIVE						
AGENCY LAPD LASD LBPD						
Dispatched	13%	2%	4%			
Proactive	87%	98%	96%			
TOTAL 100% 100% 100%						

PERCENTAGE OF TIME ON THE RAIL SYSTEM			
Blue Line-LAPD 83%			
Blue Line-LASD 66%			
Blue Line-LBPD 0%			

GRADE CROSSING OPERATIONS					
LOCATION	LAPD	LASD	LBPD	FYTD	
Washington St	13	0	0	792	
Flower St	5	0	0	278	
103rd St	1	0	0	49	
Wardlow Rd	0	0	3	44	
Pacific Ave.	0	0	0	1	
Willowbrook	0	13	0	366	
Slauson	1	1	0	37	
Firestone	0	4	0	56	
Florence	0	1	0	103	
Compton	0	40	0	292	
Artesia	0	5	0	180	
Del Amo	0	6	0	144	
Long Beach Blvd	0	0	0	0	
TOTAL	20	70	3	2,342	

LEGEND Los Angeles Police Department Los Angeles County Sheriff's Department Long Beach Police Department

GREEN LINE

ATTACHMENT B

REPORTED CRIME				
CRIMES AGAINST PERSONS	LAPD	LASD	FYTD	
Homicide	0	0	0	
Rape	0	0	1	
Robbery	0	3	32	
Aggravated Assault	1	3	15	
Aggravated Assault on Operator	0	0	0	
Battery	1	4	39	
Battery Rail Operator	0	0	0	
Sex Offenses	2	0	12	
SUB-TOTAL	4	10	99	
CRIMES AGAINST PROPERTY	LAPD	LASD	FYTD	
Burglary	0	1	1	
Larceny	1	2	47	
Bike Theft	0	1	1	
Motor Vehicle Theft	0	0	9	
Arson	0	0	0	
Vandalism	0	1	13	
SUB-TOTAL	1	5	71	
CRIMES AGAINST SOCIETY	LAPD	LASD	FYTD	
Weapons	0	0	11	
Narcotics	0	3	45	
Trespassing	0	0	7	
SUB-TOTAL	0	3	63	
TOTAL	5	18	233	

CRIMES PER STATION				
STATION	CRIMES AGAINST PERSONS	CRIMES AGAINST PROPERTY	CRIMES AGAINST SOCIETY	FYTD
Redondo Beach	1	0	0	8
Douglas	0	0	0	1
El Segundo	0	0	0	0
Mariposa	0	0	0	5
Aviation/LAX	1	1	0	7
Hawthorne/Lennox	0	1	1	9
Crenshaw	0	0	1	11
Vermont/Athens	3	1	0	15
Harbor Fwy	3	0	0	13
Avalon	0	0	0	14
Willowbrook/Rosa Parks	1	2	0	40
Long Beach Bl	3	1	1	29
Lakewood BI	0	0	0	9
Norwalk	2	0	0	14
Total	14	6	3	175

ARRESTS						
AGENCY LAPD LASD FYTD						
Felony	0	5	82			
Misdemeanor	2	49	458			
TOTAL	2	54	540			

CITATIONS							
AGENCY LAPD LASD FYTD							
Other Citations	0	60	634				
Vehicle Code Citations	2	9	138				
TOTAL	TOTAL 2 69 772						

CALLS FOR SERVICE						
AGENCY LAPD LASD FYTD						
Routine	0	118	1,628			
Priority	6	67	878			
Emergency	0	10	122			
TOTAL	6	195	2,628			

DISPATCHED VS. PROACTIVE					
AGENCY LAPD LASD					
Dispatched	12%	8%			
Proactive	88% 92%				
TOTAL 100% 100%					

PERCENTAGE OF TIME SPENT ON THE RAIL SYSTEM				
Green Line-LAPD 88%				
Green Line-LASD	74%			

LEGEND
Los Angeles Police Department
Los Angeles County Sheriff's Department

MONTHLY UPDATE ON TRANSIT POLICING PERFORMANCE - JUNE 2019

REPOR	REPORTED CRIME					
CRIMES AGAINST PERSONS	LAPD	LASD	FYTD			
Homicide	0	0	0			
Rape	0	0	5			
Robbery	0	0	41			
Aggravated Assault	0	1	23			
Aggravated Assault on Operator	0	0	0			
Battery	5	3	90			
Battery Rail Operator	0	0	0			
Sex Offenses	0	0	15			
SUB-TOTAL	5	4	174			
CRIMES AGAINST PROPERTY	LAPD	LASD	FYTD			
Burglary	0	0	2			
Larceny	5	0	138			
Bike Theft	0	0	25			
Motor Vehicle Theft	0	0	0			
Arson	0	0	0			
Vandalism	0	0	13			
SUB-TOTAL	5	0	178			
CRIMES AGAINST SOCIETY	LAPD	LASD	FYTD			
Weapons	0	0	3			
Narcotics	0	1	2			
Trespassing	0	0	2			
SUB-TOTAL	0	1	7			
TOTAL	10	5	359			

CRIMES PER STATION				
STATION	CRIMES AGAINST PERSONS	CRIMES AGAINST PROPERTY	CRIMES AGAINST SOCIETY	FYTD
7th St/Metro Ctr	2	0	0	11
Pico	0	0	0	6
LATTC/Ortho Institute	0	0	0	10
Jefferson/USC	1	1	0	21
Expo Park/USC	0	0	0	18
Expo/Vermont	0	2	0	23
Expo/Western	1	1	0	35
Expo/Crenshaw	1	1	0	24
Farmdale	0	0	0	16
Expo/La Brea	0	0	0	16
La Cienega/Jefferson	0	0	0	18
Culver City	0	0	0	7
Palms	0	0	0	8
Westwood/Rancho Park	0	0	0	13
Expo/Sepulveda	0	0	0	12
Expo/Bundy	0	0	0	10
26th St/Bergamot	1	0	0	7
17th St/SMC	0	0	0	6
Downtown Santa Monica	3	0	1	23
Expo Line Rail Yard	0	0	0	0
Total	9	5	1	284

ARRESTS					
AGENCY LAPD LASD FYTD					
Felony	2	0	29		
Misdemeanor 5 1 9			94		
TOTAL 7 1 123					

CITATIONS				
AGENCY LAPD LASD FYTD				
Other Citations	48	2	373	
Vehicle Code Citations	16	1	98	
TOTAL	64	3	471	

CALLS FOR SERVICE				
AGENCY LAPD LASD FYTD				
Routine	1	45	571	
Priority	53	29	553	
Emergency	5	4	54	
TOTAL	59	78	1,178	

DISPATCHED VS. PROACTIVE			
AGENCY LAPD LASD			
Dispatched	9%	11%	
Proactive	91%	89%	
TOTAL	100%	100%	

PERCENTAGE OF TIME SPENT ON THE RAIL SYSTEM			
Expo Line-LAPD 90%			
Expo Line-LASD 90%			

GRADE CROSSING OPERATIONS					
LOCATION LAPD LASD FYTD					
Exposition Blvd	101	0	2,342		
Santa Monica	0	46	358		
Culver City	0	0	33		
TOTAL 101 46 2,733					

LEGEND Los Angeles Police Department Los Angeles County Sheriff's Department

MONTHLY UPDATE ON TRANSIT POLICING PERFORMANCE - JUNE 2019

REPORTED CRIME			
CRIMES AGAINST PERSONS	LAPD	FYTD	
Homicide	0	0	
Rape	0	3	
Robbery	2	61	
Aggravated Assault	5	74	
Aggravated Assault on Operator	0	1	
Battery	24	205	
Battery Rail Operator	0	3	
Sex Offenses	3	24	
SUB-TOTAL	34	371	
CRIMES AGAINST PROPERTY	LAPD	FYTD	
Burglary	0	0	
Larceny	9	197	
Bike Theft	3	13	
Motor Vehicle Theft	0	0	
Arson	0	0	
Vandalism	2	16	
SUB-TOTAL	14	226	
CRIMES AGAINST SOCIETY	LAPD	FYTD	
Weapons	0	0	
Narcotics	0	0	
Trespassing	2	30	
SUB-TOTAL	2	30	
TOTAL	50	627	

CRIMES PER STATION				
STATION	CRIMES AGAINST PERSONS	CRIMES AGAINST PROPERTY	CRIMES AGAINST SOCIETY	FYTD
Union Station	5	1	0	60
Civic Center/Grand Park	1	0	0	14
Pershing Square	4	0	1	41
7th St/Metro Ctr	5	0	0	47
Westlake/MacArthur Park	5	1	0	58
Wilshire/Vermont	1	2	0	33
Wilshire/Normandie	1	1	0	6
Vermont/Beverly	1	1	0	18
Wilshire/Western	0	0	0	3
Vermont/Santa Monica	3	1	0	27
Vermont/Sunset	1	0	0	16
Hollywood/Western	1	0	0	17
Hollywood/Vine	0	2	0	53
Hollywood/Highland	3	2	0	34
Universal City/Studio City	1	1	0	11
North Hollywood	2	2	1	49
Red Line Rail Yard	0	0	0	0
Total	34	14	2	487

ARRESTS				
AGENCY	LAPD	FYTD		
Felony	21	71		
Misdemeanor	72	260		
TOTAL	93	331		

CITATIONS			
AGENCY	LAPD	FYTD	
Other Citations	462	1,847	
Vehicle Code Citations	89	225	
TOTAL	551	2072	

CALLS FOR SERVICE		
AGENCY	LAPD	
Routine	4	
Priority	93	
Emergency	9	
TOTAL	106	

DISPATCHED VS. PROACTIVE			
AGENCY LAPD			
Dispatched	10%		
Proactive	90%		
TOTAL	100%		

PERCENTAGE OF TIME SPENT O	N THE RAIL SYSTEN
Red Line- LAPD	92%

LEGEND Los Angeles Police Department

MONTHLY UPDATE ON TRANSIT POLICING PERFORMANCE - JUNE 2019

REPORTED CRIME					
CRIMES AGAINST PERSONS	LAPD	LASD	FYTD		
Homicide	0	0	1		
Rape	0	0	1		
Robbery	0	0	11		
Aggravated Assault	0	1	16		
Aggravated Assault on Operator	0	0	0		
Battery	3	0	34		
Battery Rail Operator	0	0	0		
Sex Offenses	0	0	4		
SUB-TOTAL	3	1	67		
CRIMES AGAINST PROPERTY	LAPD	LASD	FYTD		
Burglary	0	0	1		
Larceny	3	3	42		
Bike Theft	0	1	13		
Motor Vehicle Theft	0	0	10		
Arson	0	0	1		
Vandalism	1	0	13		
SUB-TOTAL	4	4	80		
CRIMES AGAINST SOCIETY	LAPD	LASD	FYTD		
Weapons	0	1	2		
Narcotics	0	2	8		
Trespassing	0	0	1		
SUB-TOTAL	0	3	11		
TOTAL	7	8	158		

CRIMES PER STATION				
STATION	CRIMES AGAINST PERSONS	CRIMES AGAINST PROPERTY	CRIMES AGAINST SOCIETY	FYTD
APU/Citrus College	0	1	0	17
Azusa Downtown	0	0	0	1
Irwindale	0	0	0	3
Duarte/City of Hope	0	2	0	9
Monrovia	0	1	0	7
Arcadia	0	0	0	4
Sierra Madre Villa	0	0	1	9
Allen	0	0	0	0
Lake	1	0	1	6
Memorial Park	0	0	0	4
Del Mar	0	0	0	1
Fillmore	0	0	1	4
South Pasadena	0	0	0	0
Highland Park	1	0	0	5
Southwest Museum	0	0	0	5
Heritage Square	0	0	0	2
Lincoln/Cypress	0	2	0	7
Chinatown	0	0	0	1
Union Station	1	1	0	8
Little Tokyo/Arts Dist	0	0	0	4
Pico/Aliso	0	1	0	5
Mariachi Plaza	1	0	0	9
Soto	0	0	0	3
Indiana (both LAPD & LASD)	0	0	0	6
Maravilla	0	0	0	0
East LA Civic Ctr	0	0	0	1
Atlantic	0	0	0	11
Total	4	8	3	132 Page 5

ARRESTS						
AGENCY LAPD LASD FYTD						
Felony	1	3	26			
Misdemeanor	3	14	117			
TOTAL	4	17	143			

CITATIONS				
AGENCY LAPD LASD FYTD				
Other Citations	8	22	270	
Vehicle Code Citations	0	4	109	
TOTAL	8	26	379	

CALLS FOR SERVICE						
AGENCY LAPD LASD FYTD						
Routine	1	66	757			
Priority	49	84	1,294			
Emergency	3	9	120			
TOTAL	53	159	2,171			

DISPATCHED VS. PROACTIVE				
AGENCY LAPD LASD				
Dispatched	14%	2%		
Proactive	86%	98%		
TOTAL 100% 100%				

PERCENTAGE OF TIME SPENT ON THE RAIL SYSTEM			
Gold Line-LAPD 89%			
Gold Line-LASD 65%			

GRADE CROSSING OPERATIONS			
LOCATION	LAPD	LASD	FYTD
Marmion Way	75	0	1,773
Arcadia Station	0	16	66
Irwindale	0	5	33
Monrovia	0	7	78
City of Pasadena	0	28	325
Magnolia Ave	0	0	0
Duarte Station	0	4	29
City Of Azusa	0	10	98
South Pasadena	0	18	128
City Of East LA	0	12	148
Figueroa St	0	0	591
TOTAL GOAL= 10	75	100	3,269

Legend Los Angeles Police Department Los Angeles County Sheriff's Department

ORANGE LINE

ATTACHMENT B

MONTHLY UPDATE ON TRANSIT POLICING PERFORMANCE - JUNE 2019

REPORTED CRIME					
CRIMES AGAINST PERSONS	LAPD	FYTD			
Homicide	0	0			
Rape	0	0			
Robbery	3	11			
Aggravated Assault	0	13			
Aggravated Assault on Operator	0	1			
Battery	1	13			
Battery Bus Operator	0	2			
Sex Offenses	0	2			
SUB-TOTAL	4	42			
CRIMES AGAINST PROPERTY	LAPD	FYTD			
Burglary	0	0			
Larceny	2	19			
Bike Theft	1	4			
Motor Vehicle Theft	0	0			
Arson	0	0			
Vandalism	1	12			
SUB-TOTAL	4	35			
CRIMES AGAINST SOCIETY	LAPD	FYTD			
Weapons	0	0			
Narcotics	0	0			
Trespassing	0	0			
SUB-TOTAL	0	0			
TOTAL	8	77			

CRIMES PER STATION				
STATION	CRIMES AGAINST PERSONS	CRIMES AGAINST PROPERTY	CRIMES AGAINST SOCIETY	FYTD
North Hollywood	0	0	0	7
Laurel Canyon	0	0	0	0
Valley College	0	0	0	0
Woodman	0	0	0	3
Van Nuys	1	1	0	14
Sepulveda	0	0	0	2
Woodley	0	0	0	1
Balboa	0	1	0	11
Reseda	0	0	0	5
Tampa	0	0	0	0
Pierce College	0	1	0	1
De Soto	0	0	0	1
Canoga	1	1	0	11
Warner Center	0	0	0	0
Sherman Way	2	0	0	3
Roscoe	0	0	0	0
Nordhoff	0	0	0	1
Chatsworth	0	0	0	1
Total	4	4	0	61

ARRESTS				
AGENCY	LAPD	FYTD		
Felony	5	10		
Misdemeanor	8	26		
TOTAL	13	36		

CITATIONS				
AGENCY	LAPD	FYTD		
Other Citations	10	3,823		
Vehicle Code Citations	69	3,045		
TOTAL	79	6,868		

CALLS FOR SERVICE			
AGENCY	LAPD	FYTD	
Routine	1	1	
Priority	11	11	
Emergency	0	0	
TOTAL	12	12	

DISPATCHED VS. PROACTIVE			
AGENCY LAPD			
Dispatched	8%		
Proactive	92%		
TOTAL 100%			

PERCENTAGE OF TIME SPENT ON THE BUS SYSTEM		
Orange Line- LAPD	94%	

LEGEND Los Angeles Police Department

SILVER LINE

ATTACHMENT B

REPORTED CRIME				
CRIMES AGAINST PERSONS	LAPD	LASD	FYTD	
Homicide	0	0	0	
Rape	0	0	0	
Robbery	0	0	4	
Aggravated Assault	0	0	3	
Aggravated Assault on Operator	0	0	0	
Battery	0	0	6	
Battery Bus Operator	0	0	0	
Sex Offenses	0	0	0	
SUB-TOTAL	0	0	13	
CRIMES AGAINST PROPERTY	LAPD	LASD	FYTD	
Burglary	0	0	0	
Larceny	0	0	4	
Bike Theft	0	0	2	
Motor Vehicle Theft	0	0	0	
Arson	0	0	0	
Vandalism	0	0	3	
SUB-TOTAL	0	0	9	
CRIMES AGAINST SOCIETY	LAPD	LASD	FYTD	
Weapons	0	0	0	
Narcotics	0	0	0	
Trespassing	0	0	0	
SUB-TOTAL	0	0	0	
TOTAL	0	0	22	

CRIMES PER STATION				
STATION	CRIMES AGAINST PERSONS	CRIMES AGAINST PROPERTY	CRIMES AGAINST SOCIETY	FYTD
El Monte	0	0	0	0
Cal State LA	0	0	0	0
LAC/USC Medical Ctr	0	0	0	0
Alameda	0	0	0	0
Downtown	0	0	0	1
37th St/USC	0	0	0	1
Slauson	0	0	0	1
Manchester	0	0	0	2
Harbor Fwy	0	0	0	3
Rosecrans	0	0	0	1
Harbor Gateway Transit Ctr	0	0	0	3
Carson	0	0	0	0
PCH	0	0	0	2
San Pedro/Beacon	0	0	0	1
Total	0	0	0	15

ARRESTS			
AGENCY	LAPD	LASD	FYTD
Felony	0	0	7
Misdemeanor	6	1	35
TOTAL	6	1	42

CITATIONS			
AGENCY	LAPD	LASD	FYTD
Other Citations	2	0	3,820
Vehicle Code Citations	105	0	3,765
TOTAL	107	0	7,585

CALLS FOR SERVICE			
AGENCY	LAPD	LASD	FYTD
Routine	1	0	7
Priority	11	2	41
Emergency	1	0	10
TOTAL	13	2	58

DISPATCHED VS. PROACTIVE				
AGENCY LAPD LASD				
Dispatched	22%	0%		
Proactive	78%	100%		
TOTAL 100% 100%				

PERCENTAGE OF TIME SPENT ON THE BUS SYSTEM			
Silver Line- LAPD 88%			
Silver Line- LASD 93%			

LEGEND		
Los Angeles Police Department		
Los Angeles County Sheriff's Department		

BUS PATROL

ATTACHMENT B

REPORTED CRIME			
CRIMES AGAINST PERSONS	LAPD	LASD	FYTD
Homicide	0	0	0
Rape	0	0	0
Robbery	5	1	106
Aggravated Assault	8	2	92
Aggravated Assault on Operator	0	0	14
Battery	30	6	262
Battery Bus Operator	4	2	75
Sex Offenses	2	1	42
SUB-TOTAL	49	12	591
CRIMES AGAINST PROPERTY	LAPD	LASD	FYTD
Burglary	0	0	2
Larceny	25	2	238
Bike Theft	1	0	26
Motor Vehicle Theft	0	0	2
Arson	0	0	0
Vandalism	7	4	50
SUB-TOTAL	33	6	318
CRIMES AGAINST SOCIETY	LAPD	LASD	FYTD
Weapons	0	0	10
Narcotics	0	4	52
Trespassing	0	0	7
SUB-TOTAL	0	4	69
TOTAL	82	22	978

LASD's Crimes per Sector			
Sector		FYTD	
Westside	1	21	
San Fernando	3	7	
San Gabriel Valley	3	23	
Gateway Cities	10	46	
South Bay	5	53	
Total	22	150	

LAPD's Crimes per Sector			
Sector		FYTD	
Valley Bureau			
Van Nuys	2	13	
West Valley	0	4	
North Hollywood	3	13	
Foothill	0	4	
Devonshire	2	8	
Mission	0	7	
Topanga	1	11	
Central	Bureau		
Central	8	60	
Rampart	3	29	
Hollenbeck	0	8	
Northeast	2	9	
Newton	10	41	
West I	Bureau		
Hollywood	3	15	
Wilshire	8	40	
West LA	1	17	
Pacific	0	N/A	
Olympic	10	53	
Southwe	st Bureau		
Southwest	10	103	
Harbor	0	4	
77th Street	16	104	
Southeast	3	19	
Total	82	562	

ARRESTS			
AGENCY	LAPD	LASD	FYTD
Felony	5	5	88
Misdemeanor	3	54	482
TOTAL	8	59	570

CITATIONS			
AGENCY	LAPD	LASD	FYTD
Other Citations	12	50	563
Vehicle Code Citations	3	28	324
TOTAL	15	78	887

CALLS FOR SERVICE			
AGENCY	LAPD	LASD	FYTD
Routine	0	98	1,271
Priority	18	146	2,281
Emergency	2	6	246
TOTAL	20	250	3,798

DISPATCHED VS. PROACTIVE				
AGENCY LAPD LASD				
Dispatched	13%	1%		
Proactive	87%	99%		
TOTAL 100% 100%				

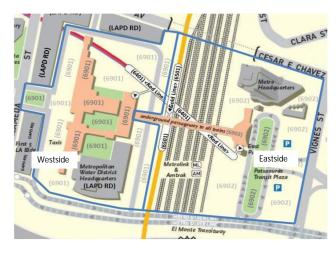
PERCENTAGE OF TIME SPENT ON THE BUS SYSTEM			
LAPD BUS	91%		
LASD BUS	79%		

LEGEND	
Los Angeles Police Department	
Los Angeles County Sheriff's Department	

UNION STATION

ATTACHMENT B

REPORTED CRIME			
CRIMES AGAINST PERSONS	LAPD	FYTD	
Homicide	0	0	
Rape	0	0	
Robbery	0	7	
Aggravated Assault	0	19	
Aggravated Assault on Operator	0	0	
Battery	12	58	
Battery Rail Operator	0	0	
Sex Offenses	0	9	
SUB-TOTAL	12	93	
CRIMES AGAINST PROPERTY	LAPD	FYTD	
Burglary	0	2	
Larceny	4	71	
Bike Theft	0	6	
Motor Vehicle Theft	0	0	
Arson	0	0	
Vandalism	5	16	
SUB-TOTAL	9	95	
CRIMES AGAINST SOCIETY	LAPD	FYTD	
Weapons	0	0	
Narcotics	0	0	
Trespassing	1	13	
SUB-TOTAL	1	13	
TOTAL	22	201	



ARRESTS			
AGENCY LAPD FYTD			
Felony	4	37	
Misdemeanor	9	98	
TOTAL	13	135	

CITATIONS				
AGENCY	LAPD	FYTD		
Other Citations	48	161		
Vehicle Code Citations	3	34		
TOTAL	51	195		

CALLS FOR SERVICE			
LAPD	FYTD		
1	1		
44	44		
3	3		
48	48		
	1 44 3		

DISPATCHED VS. PROACTIVE				
AGENCY LAPD				
Dispatched	11%			
Proactive	89%			
TOTAL	100%			

PERCENTAGE OF TIME SPENT AT UNION STATION		
LOCATION	LAPD	
Union Station	81%	

LEGEND		
Los Angeles Police Department		

MONTHLY UPDATE ON TRANSIT POLICING PERFORMANCE - JULY 2019

REPORTED CRIME					
CRIMES AGAINST PERSONS	LAPD	LASD	LBPD	FYTD	
Homicide	0	0	0	0	
Rape	0	0	0	0	
Robbery	0	3	1	4	
Aggravated Assault	0	1	0	1	
Aggravated Assault on Operator	0	0	0	0	
Battery	0	5	0	5	
Battery Rail Operator	0	0	0	0	
Sex Offenses	0	0	0	0	
SUB-TOTAL	0	9	1	10	
CRIMES AGAINST PROPERTY	LAPD	LASD	LBPD	FYTD	
Burglary	0	0	0	0	
Larceny	0	0	0	0	
Bike Theft	0	0	0	0	
Motor Vehicle Theft	0	1	0	1	
Arson	0	0	0	0	
Vandalism	1	2	0	3	
Other	0	0	0	0	
SUB-TOTAL	1	3	0	4	
CRIMES AGAINST SOCIETY	LAPD	LASD	LBPD	FYTD	
Weapons	0	3	0	3	
Narcotics	0	1	1	2	
Trespassing	0	0	0	0	
SUB-TOTAL	0	4	1	5	
TOTAL	1	16	2	19	

CRIMES PER STATION					
STATION	CRIMES AGAINST PERSONS	CRIMES AGAINST PROPERTY	CRIMES AGAINST SOCIETY	FYTD	
7th St/Metro Ctr	0	1	0	1	
Pico	0	0	0	0	
Grand/LATTC	0	0	0	0	
San Pedro St	0	0	0	0	
Washington	0	0	0	0	
Vernon	0	0	0	0	
Slauson	0	1	2	3	
Florence	0	0	0	0	
Firestone	1	0	0	1	
103rd St/Watts Towers	0	0	0	0	
Willowbrook/Rosa Parks	6	0	0	6	
Compton	0	1	2	3	
Artesia	2	0	0	2	
Del Amo	0	1	0	1	
Wardlow	0	0	0	0	
Willow St	0	0	0	0	
PCH	1	0	1	2	
Anaheim St	0	0	0	0	
5th St	0	0	0	0	
1st St	0	0	0	0	
Downtown Long Beach	0	0	0	0	
Pacific Av	0	0	0	0	
Blue Line Rail Yard	0	0	0	0	
Total	10	4	5	19	

ARRESTS				
AGENCY	LAPD	LASD	LBPD	FYTD
Felony	0	13	30	43
Misdemeanor	12	63	5	80
TOTAL	12	76	35	123

CITATIONS				
AGENCY	LAPD	LASD	LBPD	FYTD
Other Citations	1,452	63	38	1,553
Vehicle Code Citations	957	6	102	1,065
TOTAL	2,409	69	140	2,618

100			
LAPD	LASD	LBPD	FYTD
0	67	9	76
8	54	32	94
4	8	15	27
12	129	56	197
	4	8 54 4 8	8 54 32 4 8 15

DISPATCHED VS. PROACTIVE			
AGENCY	LAPD	LASD	LBPD
Dispatched	17%	3%	3%
Proactive	83%	97%	97%
TOTAL	100%	100%	100%

PERCENTAGE OF TIME ON THE RAIL SYSTEM		
Blue Line-LAPD	88%	
Blue Line-LASD	72%	
Blue Line-LBPD	70%	

GRADE CROSSING OPERATIONS					
LOCATION	LAPD	LASD	LBPD	FYTD	
Washington St	4	0	0	4	
Flower St	3	0	0	3	
103rd St	0	0	0	0	
Wardlow Rd	0	0	2	2	
Pacific Ave.	0	0	1	1	
Willowbrook	0	13	0	13	
Slauson	4	2	0	6	
Firestone	0	1	0	1	
Florence	0	2	0	2	
Compton	0	29	0	29	
Artesia	0	3	0	3	
Del Amo	0	4	0	4	
Long Beach Blvd	0	0	0	0	
TOTAL	11	54	3	68	

LEGEND Los Angeles Police Department Los Angeles County Sheriff's Department Long Beach Police Department

GREEN LINE

ATTACHMENT B

REPORTED CRIME					
CRIMES AGAINST PERSONS	LAPD	LASD	FYTD		
Homicide	0	0	0		
Rape	0	0	0		
Robbery	1	6	7		
Aggravated Assault	0	1	1		
Aggravated Assault on Operator	0	0	0		
Battery	0	6	6		
Battery Rail Operator	0	0	0		
Sex Offenses	0	1	1		
SUB-TOTAL	1	14	15		
CRIMES AGAINST PROPERTY	LAPD	LASD	FYTD		
Burglary	0	0	0		
Larceny	0	4	4		
Bike Theft	0	0	0		
Motor Vehicle Theft	0	0	0		
Arson	0	0	0		
Vandalism	1	0	1		
SUB-TOTAL	1	4	5		
CRIMES AGAINST SOCIETY	LAPD	LASD	FYTD		
Weapons	0	1	1		
Narcotics	0	6	6		
Trespassing	0	0	0		
SUB-TOTAL	0	7	7		
TOTAL	2	25	27		

CRIMES PER STATION				
STATION	CRIMES AGAINST PERSONS	CRIMES AGAINST PROPERTY	CRIMES AGAINST SOCIETY	FYTD
Redondo Beach	1	0	0	1
Douglas	0	0	0	0
El Segundo	0	0	0	0
Mariposa	0	0	0	0
Aviation/LAX	0	0	0	0
Hawthorne/Lennox	0	0	0	0
Crenshaw	2	0	0	2
Vermont/Athens	1	0	0	1
Harbor Fwy	0	0	0	0
Avalon	1	1	0	2
Willowbrook/Rosa Parks	6	0	5	11
Long Beach Bl	2	3	0	5
Lakewood Bl	2	1	0	3
Norwalk	0	0	2	2
Total	15	5	7	27

ARRESTS				
AGENCY LAPD LASD FYTD				
Felony	0	7	7	
Misdemeanor	1	45	46	
TOTAL	1	52	53	

CITATIONS				
AGENCY LAPD LASD FYTD				
Other Citations	9	51	60	
Vehicle Code Citations	2	5	7	
TOTAL	11	56	67	

CALLS FOR SERVICE			
AGENCY	LAPD	LASD	FYTD
Routine	0	97	97
Priority	10	76	86
Emergency	0	10	10
TOTAL	10	183	193

DISPATCHED VS. PROACTIVE					
AGENCY LAPD LASD					
Dispatched	18%	5%			
Proactive	82%	95%			
TOTAL 100% 100%					

PERCENTAGE OF TIME SPENT ON THE RAIL SYSTEM			
Green Line-LAPD	89%		
Green Line-LASD	85%		

LEGEND
Los Angeles Police Department
Los Angeles County Sheriff's Department

MONTHLY UPDATE ON TRANSIT POLICING PERFORMANCE - JULY 2019

REPOR	REPORTED CRIME					
CRIMES AGAINST PERSONS	LAPD	LASD	FYTD			
Homicide	0	0	0			
Rape	0	0	0			
Robbery	0	0	0			
Aggravated Assault	2	1	3			
Aggravated Assault on Operator	0	0	0			
Battery	2	1	3			
Battery Rail Operator	0	0	0			
Sex Offenses	2	0	2			
SUB-TOTAL	6	2	8			
CRIMES AGAINST PROPERTY	LAPD	LASD	FYTD			
Burglary	0	0	0			
Larceny	11	0	11			
Bike Theft	5	1	6			
Motor Vehicle Theft	0	0	0			
Arson	0	0	0			
Vandalism	0	0	0			
SUB-TOTAL	16	1	17			
CRIMES AGAINST SOCIETY	LAPD	LASD	FYTD			
Weapons	0	1	1			
Narcotics	0	0	0			
Trespassing	1	0	1			
SUB-TOTAL	1	1	2			
TOTAL	23	4	27			

CRIMES PER STATION				
STATION	CRIMES AGAINST PERSONS	CRIMES AGAINST PROPERTY	CRIMES AGAINST SOCIETY	FYTD
7th St/Metro Ctr	0	0	0	0
Pico	0	0	0	0
LATTC/Ortho Institute	3	3	0	6
Jefferson/USC	1	1	0	2
Expo Park/USC	0	1	0	1
Expo/Vermont	0	1	0	1
Expo/Western	0	1	1	2
Expo/Crenshaw	0	1	0	1
Farmdale	0	1	0	1
Expo/La Brea	1	1	0	2
La Cienega/Jefferson	0	0	0	0
Culver City	0	1	0	1
Palms	0	0	0	0
Westwood/Rancho Park	0	0	0	0
Expo/Sepulveda	0	3	0	3
Expo/Bundy	1	3	0	4
26th St/Bergamot	1	0	0	1
17th St/SMC	0	0	0	0
Downtown Santa Monica	1	0	1	2
Expo Line Rail Yard	0	0	0	0
Total	8	17	2	27

ARRESTS				
AGENCY LAPD LASD FYTD				
Felony	0	2	2	
Misdemeanor	0	3	3	
TOTAL	0	5	5	

CITATIONS				
AGENCY LAPD LASD FYTD				
Other Citations	0	4	4	
Vehicle Code Citations	0	0	0	
TOTAL	0	4	4	

LASD	FYTD
40	
43	43
28	71
4	7
75	121
	4

DISPATCHED VS. PROACTIVE		
AGENCY	LAPD	LASD
Dispatched	0%	11%
Proactive	0%	89%
TOTAL	0%	100%

PERCENTAGE OF TIME SPENT ON THE RAIL SYSTEM		
Expo Line-LAPD 85%		
Expo Line-LASD	95%	

GRADE CROSSING OPERATIONS			
LOCATION	LAPD	LASD	FYTD
Exposition Blvd	0	0	0
Santa Monica	0	42	42
Culver City	0	3	3
TOTAL	0	45	45

LEGEND Los Angeles Police Department Los Angeles County Sheriff's Department

MONTHLY UPDATE ON TRANSIT POLICING PERFORMANCE - JULY 2019

REPORTED CRIME		
CRIMES AGAINST PERSONS	LAPD	FYTD
Homicide	0	0
Rape	0	0
Robbery	3	3
Aggravated Assault	7	7
Aggravated Assault on Operator	0	0
Battery	17	17
Battery Rail Operator	0	0
Sex Offenses	3	3
SUB-TOTAL	30	30
CRIMES AGAINST PROPERTY	LAPD	FYTD
Burglary	0	0
Larceny	6	6
Bike Theft	2	2
Motor Vehicle Theft	0	0
Arson	0	0
Vandalism	1	1
SUB-TOTAL	9	9
CRIMES AGAINST SOCIETY	LAPD	FYTD
Weapons	0	0
Narcotics	0	0
Trespassing	2	2
SUB-TOTAL	2	2
TOTAL	41	41

CRIMES PER STATION				
STATION	CRIMES AGAINST PERSONS	CRIMES AGAINST PROPERTY	CRIMES AGAINST SOCIETY	FYTD
Union Station	3	2	0	5
Civic Center/Grand Park	0	0	0	0
Pershing Square	4	0	0	4
7th St/Metro Ctr	1	2	0	3
Westlake/MacArthur Park	5	0	0	5
Wilshire/Vermont	4	0	1	5
Wilshire/Normandie	0	0	0	0
Vermont/Beverly	2	2	1	5
Wilshire/Western	0	1	0	1
Vermont/Santa Monica	3	0	0	3
Vermont/Sunset	0	0	0	0
Hollywood/Western	0	1	0	1
Hollywood/Vine	0	0	0	0
Hollywood/Highland	3	0	0	3
Universal City/Studio City	1	0	0	1
North Hollywood	4	1	0	5
Red Line Rail Yard	0	0	0	0
Total	30	9	2	41

ARRESTS			
AGENCY	LAPD	FYTD	
Felony	40	40	
Misdemeanor	95	95	
TOTAL	135	135	

CITATIONS			
AGENCY	LAPD	FYTD	
Other Citations	795	795	
Vehicle Code Citations	222	222	
TOTAL	1017	1017	

CALLS FOR SERVICE		
AGENCY	LAPD	
Routine	3	
Priority	93	
Emergency	8	
TOTAL	104	

DISPATCHED VS. PROACTIVE		
AGENCY LAPD		
Dispatched	26%	
Proactive	74%	
TOTAL	100%	

PERCENTAGE OF TIME SPENT ON THE RAIL SYSTE	
Red Line- LAPD	80%

LEGEND Los Angeles Police Department

MONTHLY UPDATE ON TRANSIT POLICING PERFORMANCE - JULY 2019

REPORTED CRIME					
CRIMES AGAINST PERSONS	LAPD	LASD	FYTD		
Homicide	0	0	0		
Rape	0	0	0		
Robbery	2	0	2		
Aggravated Assault	1	0	1		
Aggravated Assault on Operator	0	0	0		
Battery	0	0	0		
Battery Rail Operator	0	0	0		
Sex Offenses	0	0	0		
SUB-TOTAL	3	0	3		
CRIMES AGAINST PROPERTY	LAPD	LASD	FYTD		
Burglary	0	0	0		
Larceny	0	5	5		
Bike Theft	0	1	1		
Motor Vehicle Theft	0	1	1		
Arson	0	0	0		
Vandalism	2	0	2		
SUB-TOTAL	2	7	9		
CRIMES AGAINST SOCIETY	LAPD	LASD	FYTD		
Weapons	0	0	0		
Narcotics	0	2	2		
Trespassing	0	0	0		
SUB-TOTAL	0	2	2		
TOTAL	5	9	14		

CRIMES PER STATION				
STATION	CRIMES AGAINST PERSONS	CRIMES AGAINST PROPERTY	CRIMES AGAINST SOCIETY	FYTD
APU/Citrus College	0	0	1	1
Azusa Downtown	0	0	0	0
Irwindale	0	2	0	2
Duarte/City of Hope	0	3	0	3
Monrovia	0	0	0	0
Arcadia	0	0	0	0
Sierra Madre Villa	0	1	0	1
Allen	0	0	0	0
Lake	0	0	0	0
Memorial Park	0	0	1	1
Del Mar	0	0	0	0
Fillmore	0	0	0	0
South Pasadena	0	1	0	1
Highland Park	1	0	0	1
Southwest Museum	1	0	0	1
Heritage Square	0	0	0	0
Lincoln/Cypress	0	0	0	0
Chinatown	0	0	0	0
Union Station	1	0	0	1
Little Tokyo/Arts Dist	0	0	0	0
Pico/Aliso	0	0	0	0
Mariachi Plaza	0	0	0	0
Soto	0	1	0	1
Indiana (both LAPD & LASD)	0	1	0	1
Maravilla	0	0	0	0
East LA Civic Ctr	0	0	0	0
Atlantic	0	0	0	0
Total	3	9	2	14 Page 5

ARRESTS				
AGENCY	LAPD	LASD	FYTD	
Felony	1	1	2	
Misdemeanor	9	16	25	
TOTAL	10	17	27	

CITATIONS				
AGENCY	LAPD	LASD	FYTD	
Other Citations	50	30	80	
Vehicle Code Citations	25	3	28	
TOTAL	75	33	108	

CALLS FOR SERVICE				
AGENCY	LAPD	LASD	FYTD	
Routine	0	76	76	
Priority	44	99	143	
Emergency	6	11	17	
TOTAL	50	186	236	

DISPATCHED VS. PROACTIVE				
AGENCY LAPD LASD				
Dispatched	24%	3%		
Proactive	76%	97%		
TOTAL 100% 100%				

PERCENTAGE OF TIME SPENT ON THE RAIL SYSTEM			
Gold Line-LAPD 82%			
Gold Line-LASD	74%		

GRADE CROSSING OPERATIONS						
LOCATION LAPD LASD FYTD						
Marmion Way	101	0	101			
Arcadia Station	0	17	17			
Irwindale	0	0	0			
Monrovia	0	6	6			
City of Pasadena	0	20	20			
Magnolia Ave	0	0	0			
Duarte Station	0	2	2			
City Of Azusa	0	19	19			
South Pasadena	0	20	20			
City Of East LA	0	10	10			
Figueroa St	50	0	50			
TOTAL GOAL= 10	151	94	245			

Legend Los Angeles Police Department Los Angeles County Sheriff's Department

ORANGE LINE

ATTACHMENT B

MONTHLY UPDATE ON TRANSIT POLICING PERFORMANCE - JULY 2019

REPORTED CRIME				
CRIMES AGAINST PERSONS	LAPD	FYTD		
Homicide	1	1		
Rape	0	0		
Robbery	0	0		
Aggravated Assault	0	0		
Aggravated Assault on Operator	0	0		
Battery	2	2		
Battery Bus Operator	0	0		
Sex Offenses	0	0		
SUB-TOTAL	3	3		
CRIMES AGAINST PROPERTY	LAPD	FYTD		
Burglary	0	0		
Larceny	1	1		
Bike Theft	1	1		
Motor Vehicle Theft	0	0		
Arson	0	0		
Vandalism	0	0		
SUB-TOTAL	2	2		
CRIMES AGAINST SOCIETY	LAPD	FYTD		
Weapons	0	0		
Narcotics	0	0		
Trespassing	0	0		
SUB-TOTAL	0	0		
TOTAL	5	5		

CRIMES PER STATION				
STATION	CRIMES AGAINST PERSONS	CRIMES AGAINST PROPERTY	CRIMES AGAINST SOCIETY	FYTD
North Hollywood	1	0	0	1
Laurel Canyon	0	0	0	0
Valley College	0	0	0	0
Woodman	0	0	0	0
Van Nuys	0	0	0	0
Sepulveda	0	0	0	0
Woodley	1	0	0	1
Balboa	0	1	0	1
Reseda	0	0	0	0
Tampa	0	0	0	0
Pierce College	0	0	0	0
De Soto	0	0	0	0
Canoga	0	0	0	0
Warner Center	0	0	0	0
Sherman Way	0	0	0	0
Roscoe	0	0	0	0
Nordhoff	1	1	0	2
Chatsworth	0	0	0	0
Total	3	2	0	5

ARRESTS				
AGENCY	LAPD	FYTD		
Felony	3	3		
Misdemeanor	3	3		
TOTAL	6	6		

CITATIONS				
AGENCY	LAPD	FYTD		
Other Citations	128	128		
Vehicle Code Citations	141	141		
TOTAL	269	269		

CALLS FOR SERVICE					
AGENCY LAPD FYTD					
Routine	0	0			
Priority	7	7			
Emergency	1	1			
TOTAL	8	8			

DISPATCHED VS. PROACTIVE		
AGENCY LAPD		
Dispatched	20%	
Proactive	80%	
TOTAL	100%	

PERCENTAGE OF TIME SPENT ON		THE BUS SYSTEM
	Orange Line- LAPD	85%

LEGEND Los Angeles Police Department

SILVER LINE

ATTACHMENT B

REPORTED CRIME						
CRIMES AGAINST PERSONS	LAPD	LAPD LASD				
Homicide	0	0	0			
Rape	0	0	0			
Robbery	0	0	0			
Aggravated Assault	0	0	0			
Aggravated Assault on Operator	0	0	0			
Battery	0	0	0			
Battery Bus Operator	0	0	0			
Sex Offenses	0	0	0			
SUB-TOTAL	0	0	0			
CRIMES AGAINST PROPERTY	LAPD	LASD	FYTD			
Burglary	0	0	0			
Larceny	0	0	0			
Bike Theft	0	0	0			
Motor Vehicle Theft	0	0	0			
Arson	0	0	0			
Vandalism	0	0	0			
SUB-TOTAL	0	0	0			
CRIMES AGAINST SOCIETY	LAPD	LASD	FYTD			
Weapons	0	0	0			
Narcotics	0	0	0			
Trespassing	0	0	0			
SUB-TOTAL	0	0	0			
TOTAL	0	0	0			

CRIMES PER STATION				
STATION	CRIMES AGAINST PERSONS	CRIMES AGAINST PROPERTY	CRIMES AGAINST SOCIETY	FYTD
El Monte	0	0	0	0
Cal State LA	0	0	0	0
LAC/USC Medical Ctr	0	0	0	0
Alameda	0	0	0	0
Downtown	0	0	0	0
37th St/USC	0	0	0	0
Slauson	0	0	0	0
Manchester	0	0	0	0
Harbor Fwy	0	0	0	0
Rosecrans	0	0	0	0
Harbor Gateway Transit Ctr	0	0	0	0
Carson	0	0	0	0
PCH	0	0	0	0
San Pedro/Beacon	0	0	0	0
Total	0	0	0	0

ARRESTS					
AGENCY LAPD LASD FYTD					
Felony	0	0	0		
Misdemeanor	8	0	8		
TOTAL	8	0	8		

CITATIONS					
AGENCY LAPD LASD FYTD					
Other Citations	206	0	206		
Vehicle Code Citations	201	0	201		
TOTAL	407	0	407		

CALLS FOR SERVICE						
AGENCY LAPD LASD FYTD						
Routine	0	3	3			
Priority	10	0	10			
Emergency	1	0	1			
TOTAL	11	3	14			

DISPATCHED VS. PROACTIVE				
AGENCY LAPD LASD				
Dispatched	21%	0%		
Proactive	79%	100%		
TOTAL	100%	100%		

PERCENTAGE OF TIME SPENT ON THE BUS SYSTEM			
Silver Line- LAPD 86%			
Silver Line- LASD 78%			

LEGEND	
Los Angeles Police Department	
Los Angeles County Sheriff's Department	

BUS PATROL

ATTACHMENT B

REPORTED CRIME				
CRIMES AGAINST PERSONS	LAPD	LASD	FYTD	
Homicide	0	0	0	
Rape	0	0	0	
Robbery	5	1	6	
Aggravated Assault	6	3	9	
Aggravated Assault on Operator	1	0	1	
Battery	23	3	26	
Battery Bus Operator	6	3	9	
Sex Offenses	7	1	8	
SUB-TOTAL	48	11	59	
CRIMES AGAINST PROPERTY	LAPD	LASD	FYTD	
Burglary	0	0	0	
Larceny	13	7	20	
Bike Theft	0	1	1	
Motor Vehicle Theft	0	0	0	
Arson	0	0	0	
Vandalism	3	2	5	
SUB-TOTAL	16	10	26	
CRIMES AGAINST SOCIETY	LAPD	LASD	FYTD	
Weapons	0	2	2	
Narcotics	0	8	8	
Trespassing	1	1	2	
SUB-TOTAL	1	11	12	
TOTAL	65	32	97	

LASD's Crimes per Sector		
Sector		FYTD
Westside	2	2
San Fernando	0	0
San Gabriel Valley	7	7
Gateway Cities	12	12
South Bay	11	11
Total	32	32

LAPD's Crimes per Sector			
Sector FY1			
Valley	Bureau		
Van Nuys	2	2	
West Valley	0	0	
North Hollywood	3	3	
Foothill	0	0	
Devonshire	2	2	
Mission	2	2	
Topanga	1	1	
Central	Bureau		
Central	14	14	
Rampart	5	5	
Hollenbeck	1	1	
Northeast	1	1	
Newton	3	3	
West Bureau			
Hollywood	2	2	
Wilshire	4	4	
West LA	3	3	
Pacific	2	2	
Olympic	4	4	
Southwest Bureau			
Southwest	9	9	
Harbor	0	0	
77th Street	4	4	
Southeast	3	3	
Total	65	65	

ARRESTS			
AGENCY	LAPD	LASD	FYTD
Felony	0	7	7
Misdemeanor	9	65	74
TOTAL	9	72	81

CITATIONS			
AGENCY	LAPD	LASD	FYTD
Other Citations	70	75	145
Vehicle Code Citations	1	22	23
TOTAL	71	97	168

CALLS FOR SERVICE			
AGENCY	LAPD	LASD	FYTD
Routine	1	84	85
Priority	23	149	172
Emergency	1	13	14
TOTAL	25	246	271

DISPATCHED VS. PROACTIVE		
AGENCY	LAPD	LASD
Dispatched	21%	2%
Proactive	79%	98%
TOTAL	100%	100%


PERCENTAGE OF TIME SPENT ON THE BUS SYSTEM		
LAPD BUS	86%	
LASD BUS	78%	

LEGEND	
Los Angeles Police Department	
Los Angeles County Sheriff's Department	

UNION STATION

ATTACHMENT B

REPORTED CRIME				
CRIMES AGAINST PERSONS	LAPD	FYTD		
Homicide	0	0		
Rape	0	0		
Robbery	0	0		
Aggravated Assault	0	0		
Aggravated Assault on Operator	0	0		
Battery	10	10		
Battery Rail Operator	0	0		
Sex Offenses	3	3		
SUB-TOTAL	13	13		
CRIMES AGAINST PROPERTY	LAPD	FYTD		
Burglary	1	1		
Larceny	4	4		
Bike Theft	0	0		
Motor Vehicle Theft	0	0		
Arson	0	0		
Vandalism	1	1		
SUB-TOTAL	6	6		
CRIMES AGAINST SOCIETY	LAPD	FYTD		
Weapons	0	0		
Narcotics	0	0		
Trespassing	3	3		
SUB-TOTAL	3	3		
TOTAL	22	22		



ARRESTS			
AGENCY	LAPD	FYTD	
Felony	5	5	
Misdemeanor	18	18	
TOTAL	23	23	

CITATIONS			
AGENCY	LAPD	FYTD	
Other Citations	54	54	
Vehicle Code Citations	11	11	
TOTAL	65	65	

CALLS FOR SERVICE			
LAPD	FYTD		
12	12		
39	39		
2	2		
53	53		
	12 39 2		

DISPATCHED VS. PROACTIVE		
AGENCY LAPD		
Dispatched	24%	
Proactive	76%	
TOTAL	100%	

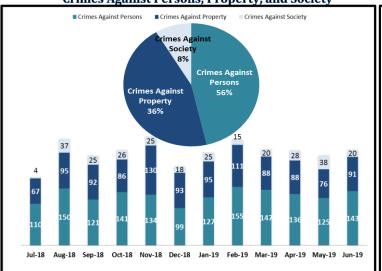
PERCENTAGE OF TIME SPENT AT UNION STATION		
LOCATION LAPD		
Union Station	82%	

LEGEND		
Los Angeles Police Department		

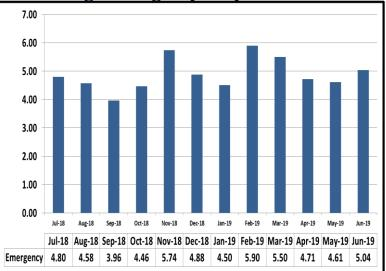
KEY PERFORMANCE INDICATORS JUNE 2019

Attachment C

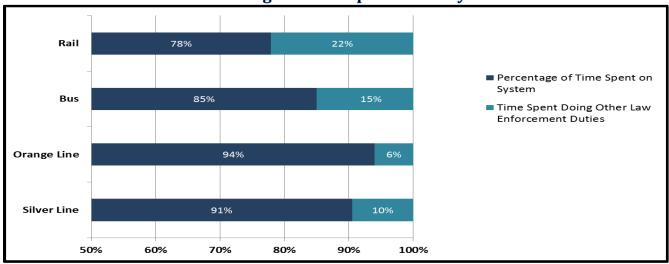
Crimes Against Persons, Property, and Society



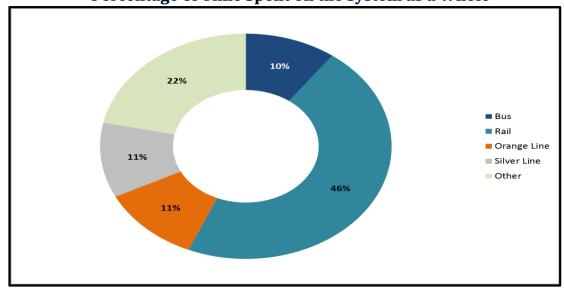
Average Emergency Response Times



Percentage of Time Spent on the System

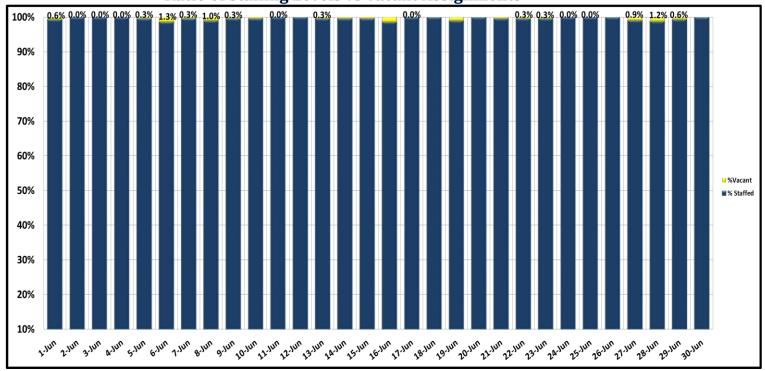


Percentage of Time Spent on the System as a Whole

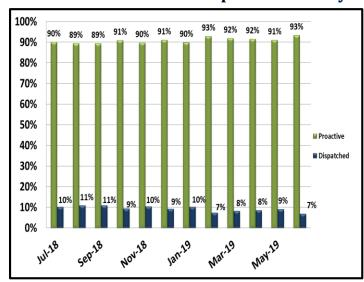


KEY PERFORMANCE INDICATORS JUNE 2019

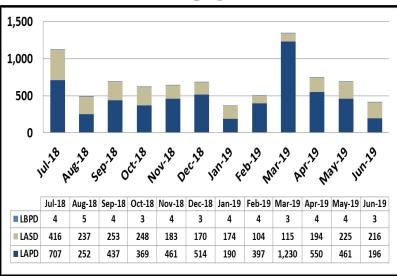
Ratio of Staffing Levels vs Vacant Assignments



Ratio of Proactive vs Dispatched Activity



Grade Crossing Operations



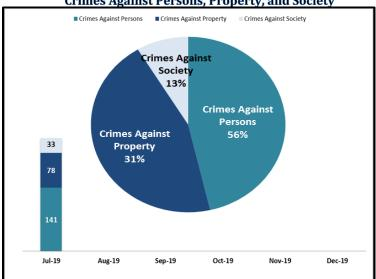
Grade Crossing Operation Locations June:

- 1. Blue Line Stations (93)
- 2. Expo Line Stations (147)
- 3. Gold Line Stations (175)

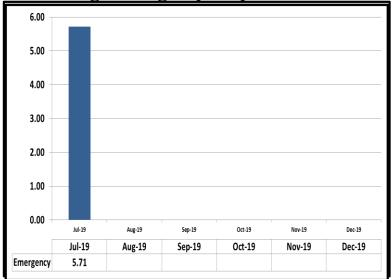
KEY PERFORMANCE INDICATORS JULY 2019

Attachment C

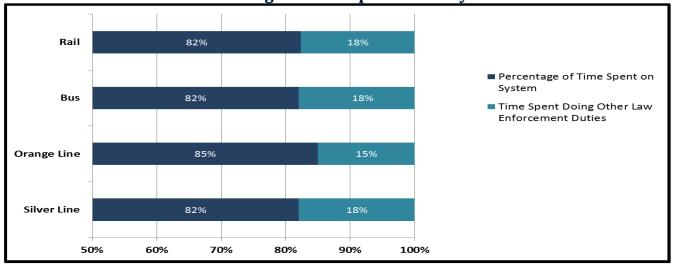
Crimes Against Persons, Property, and Society



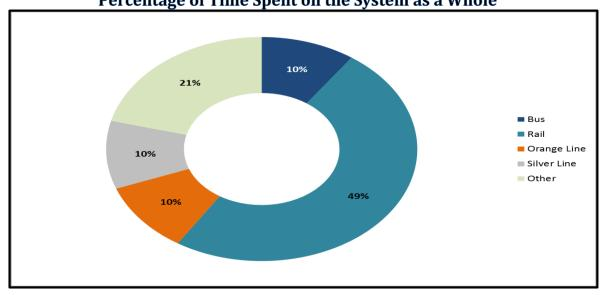
Average Emergency Response Times



Percentage of Time Spent on the System

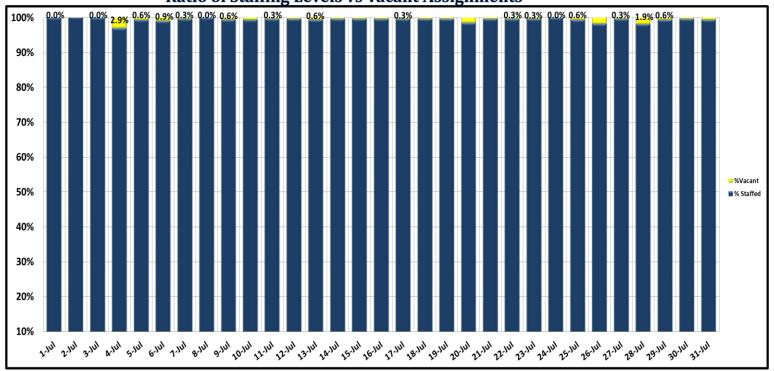


Percentage of Time Spent on the System as a Whole

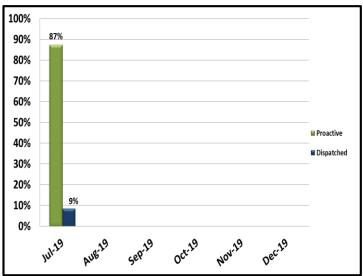


KEY PERFORMANCE INDICATORS JULY 2019

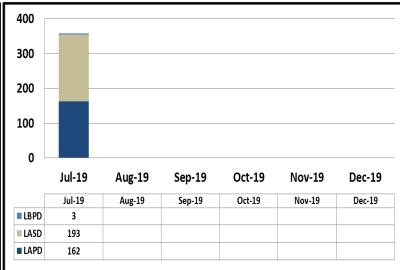
Ratio of Staffing Levels vs Vacant Assignments



Ratio of Proactive vs Dispatched Activity



Grade Crossing Operations



Grade Crossing Operation Locations July:

- 1. Blue Line Stations (68)
- 2. Expo Line Stations (45)
- 3. Gold Line Stations (245)

Transit Police

Monthly Crime Report







Attachment D

	2018	2019
	June	June
CRIMES AGAINST PERSONS	00	0.110
Homicide	0	0
Rape	1	0
Robbery	32	15
Aggravated Assault	23	24
Aggravated Assault on Operator	1	0
Battery	63	89
Battery Rail Operator	3	6
Sex Offenses	16	9
SUB-TOTAL	139	143
CRIMES AGAINST PROPERTY		
Burglary	2	1
Larceny	100	59
Bike Theft	7	7
Motor Vehicle Theft	5	1
Arson	0	0
Other	0	0
Vandalism	10	23
SUB-TOTAL	124	91
CRIMES AGAINST SOCIETY		
Weapons	8	1
Narcotics	19	14
Trespassing	3	5
SUB-TOTAL	30	20
TOTAL	293	254
ENFORCEMENT EFFORTS		
Arrests	252	393
Citations	1,492	 1,556
Fare Checks	276,014	65,115
Calls for Service	890	1,164
Calls for Service	890	1,104



Transit Police

Monthly Crime Report







Attachment D

	2018 July	2019
		July
CRIMES AGAINST PERSONS		
Homicide	0	1
Rape	0	0
Robbery	36	22
Aggravated Assault	29	22
Aggravated Assault on Operator	2	1
Battery	64	69
Battery Rail Operator	2	9
Sex Offenses	8	17
SUB-TOTAL	141	141
CRIMES AGAINST PROPERTY		
Burglary	1	1
Larceny	68	51
Bike Theft	11	11
Motor Vehicle Theft	4	2
Arson	0	0
Other	0	0
Vandalism	13	13
SUB-TOTAL	97	78
CRIMES AGAINST SOCIETY		7
Weapons	6	7
Narcotics	18	18
Trespassing	4	8
SUB-TOTAL	28	33
TOTAL	266	252
ENFORCEMENT EFFORTS		
Arrests	248	461
Citations	1,880	4,723
Fare Checks	214,093	56,288
Calls for Service	1,085	1,197



July 2019 Transit Policing Performance Summary 2019-0559

September 12, 2019 Operations, Safety, and Customer Experience Committee Executive Management Committee



Systemwide Activity

	2018	2019
	July	July
CRIMES AGAINST PERSONS		
Homicide	0	1
Rape	0	0
Robbery	36	22
Aggravated Assault	29	22
Aggravated Assault on Operator	2	1
Battery	64	69
Battery Rail Operator	2	9
Sex Offenses	8	17
SUB-TOTAL	141	141
CRIMES AGAINST PROPERTY		
Burglary	1	1
Larceny	68	51
Bike Theft	11	11
Motor Vehicle Theft	4	2
Arson	0	0
Other	0	0
Vandalism	13	13
SUB-TOTAL	97	78
CRIMES AGAINST SOCIETY		
Weapons	6	7
Narcotics	18	18
Trespassing	4	8
SUB-TOTAL	28	33
TOTAL	266	252
ENFORCEMENT EFFORTS		
Arrests	248	461
Citations	1,880	4,723
Fare Checks	214,093	56,288
Calls for Service	1,085	1,197



Crimes Against Persons – July 2019

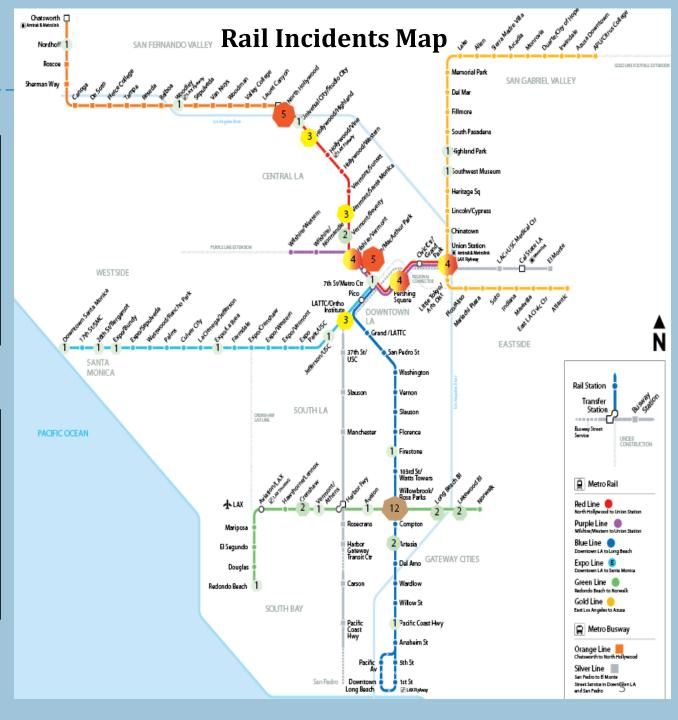
Rail Incidents

CRIMES AGAINST PERSONS	TOTAL
Homicide	1
Rape	0
Robbery	16
Aggravated Assault	13
Aggravated Assault on Operator	0
Battery	33
Battery Rail Operator	0
Sex Offenses	6
SUB-TOTAL	69

Bus Incidents

CRIMES AGAINST PERSONS	TOTAL
Homicide	0
Rape	0
Robbery	6
Aggravated Assault	9
Aggravated Assault on Operator	1
Battery	26
Battery Bus Operator	9
Sex Offenses	8
SUB-TOTAL	59





Crimes Against Property – July 2019

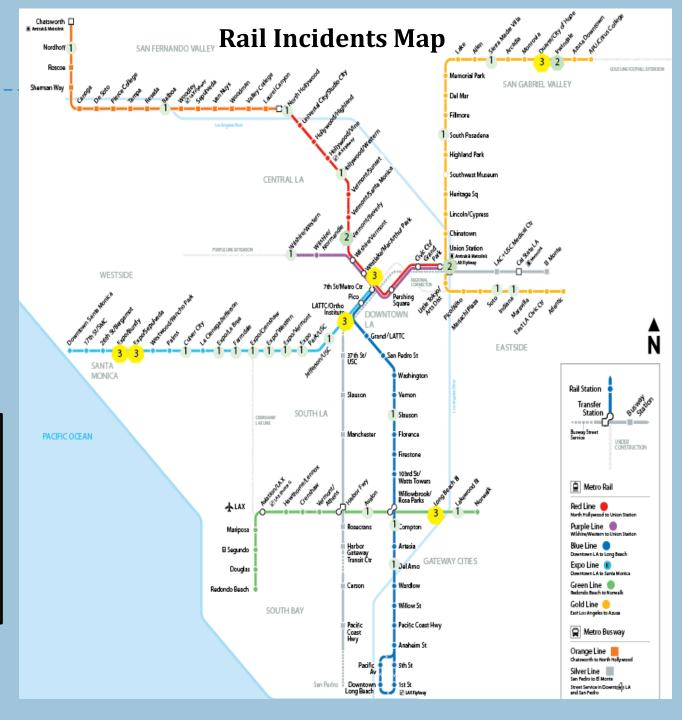
Rail Incidents

CRIMES AGAINST PROPERTY	TOTAL
Burglary	0
Larceny	27
Bike Theft	10
Motor Vehicle Theft	2
Arson	0
Vandalism	7
Other	0
SUB-TOTAL	46

Bus Incidents

CRIMES AGAINST PROPERTY	TOTAL
Burglary	0
Larceny	20
Bike Theft	1
Motor Vehicle Theft	0
Arson	0
Vandalism	5
SUB-TOTAL	26





Crimes Against Society – July 2019

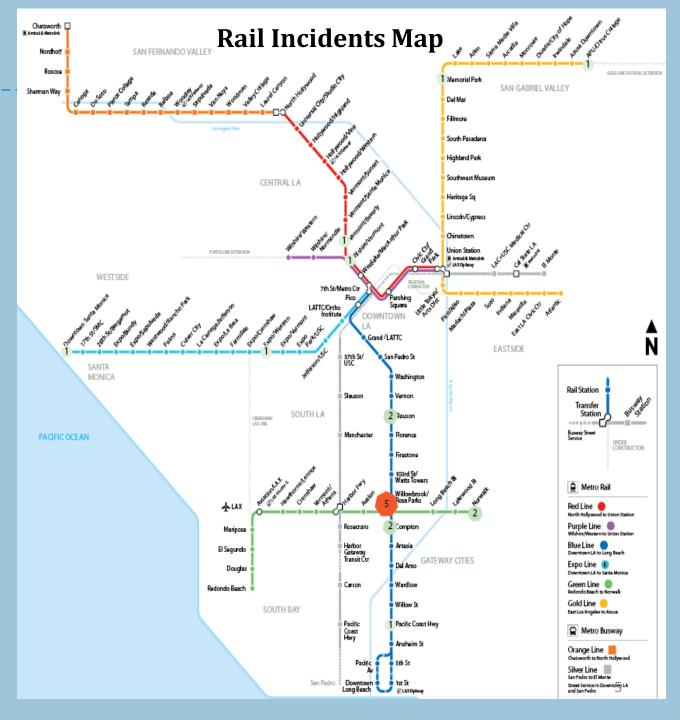
Rail Incidents

CRIMES AGAINST SOCIETY	TOTAL
Weapons	5
Narcotics	10
Trespassing	3
SUB-TOTAL	18

Bus Incidents

CRIMES AGAINST SOCIETY	TOTAL
Weapons	2
Narcotics	8
Trespassing	2
SUB-TOTAL	12





Homeless not Hopeless

- PATH & LAPD HOPE Success Stories
- Faith Leader Survey
- ESRI Mapping Tool



Emergency Management

• Outreach and Preparedness: In response to the July 4th & 5th Ridgecrest earthquakes, provided emergency preparedness and earthquake response materials to employees and LA County Supervisors' Offices upon request.



Emergency Management

- July 11th Full Scale Exercise: Tunnel Fire at the Red Line North Hollywood Station
- Scenario: Fire erupts on the train as it pulls into the station
- Participating Agencies: LAPD & LAFD; Red Line Rail Transportation, MOW, Rail Operations Control

