

#### **Board Report**

Los Angeles County
Metropolitan Transportation
Authority
One Gateway Plaza
3rd Floor Board Room
Los Angeles, CA

File #: 2020-0486, File Type: Informational Report Agenda Number: 29.

### OPERATIONS, SAFETY AND CUSTOMER EXPERIENCE COMMITTEE AUGUST 20, 2020

SUBJECT: MONTHLY UPDATE ON TRANSIT SAFETY AND SECURITY PERFORMANCE

ACTION: RECEIVE AND FILE

#### RECOMMENDATION

RECEIVE AND FILE Transit Safety and Security Report

#### **ISSUE**

This report reflects June 2020 performance data as reported under the transit policing deployment strategy which is a combination of in-house fare compliance officers, private security for fixed post assets and a multi-agency law enforcement deployment strategy by the Los Angeles Police Department (LAPD), Los Angeles County Sheriff's Department (LASD), and Long Beach Police Department (LBPD). In addition, the report highlights initiatives from the System Security and Law Enforcement department and its efforts to create a safer environment for Metro employees and a safer experience for Metro customers.

#### BACKGROUND

The System Security and Law Enforcement (SSLE) department entered into a multi-agency policing partnership in 2017 to increase the number of police on the Metro system to provide a greater, more visible "felt presence" of police to help deter criminal activity on Metro buses and trains.

#### **DISCUSSION**

#### **DEPLOYMENT ANALYSIS AND FORMULA DEVELOPMENT**

Transit Security has conducted the following review of overall deployment of resources and has taken the following actions.

 Evaluated RMI Security and their subcontractors' deployments throughout the system. We have removed several assignments that were determined to be no longer needed and redeployed several guards to new assignments. Following this assessment, the Department realized a total cost savings of approximately \$35,155 per week.

Transit Security managerial staff will continue to assess the need for contract security throughout the Metro system and further adjust staffing as necessary.

Staff has also reviewed Transit Security Department's overtime assignments to include supervisory assignments, priority assignments and special skill assignments (i.e., Dispatcher; Transit Watch; Training staff, etc.). These positions must be filled with straight time personnel unless the Director of Transit Security approves a deviation. We are currently looking to train additional personnel for these special skill assignments to further reduce overtime.

#### LAW ENFORCEMENT CONTRACT COMPLIANCE

Subsequent testing of the Mobile Phone Validator (MPV) dashboard has shown uneven to subpar results. When specific dates, times, deployment periods and watch/shift are researched the results are sporadic an undependable. After additional discussion with Axiom personnel, it was determined that this is likely a result of poor or no connectivity in the subterranean portions of the system. Once Officers enter the underground portion of the system, their location is not detected by the satellite which isolates their position until they surface again. Many Officers do not surface at all during a shift because they are assigned to stations or platforms that are underground. However, some officers, show up routinely and frequently on our map because many of their assignments are fixed posts at mezzanines, terraces, or other non-tunnel locations. On Monday June 29<sup>th</sup>, Axiom's Project Manager, sent us an information sheet about how their satellite works, and addressed some questions about the poor connectivity and the impact on our mapping functionality. He admitted that the lack of connectivity will continue, and they currently do not have a solution.

An alternative to the map features could be a report conducted by the Mobile Device Manager (MDM) system, which would tell us which TAP cards (in this case, badges) were read and at what times. With this tool we could see which employees logged into the MPV application, at what time, and at which point they logged off. However, we have tried running reports on three different occasions and no reports were ever generated, Axiom personnel stated on July 14<sup>th</sup> that the reports function should be operational. We will continue to run reports and report any issues to Axiom. SSLE has begun to look at other vendors, or options that may provide a better solution. We will work with Metro IT to develop a Request for Proposal to determine if there are effective options.

#### TRANSIT SECURITY HIRING EFFORTS

**Current Staffing Levels** 

As of 7/16/20:

Job Title	# Budgeted	# Filled	Vacancies	Capacity
Transit Security LT	5	5	0	100.00%
Transit Security SGT	12	10	2	83.33 %
SR Transit Security OFCR	15	13	2	86.67%
Transit Security OFCR II	75	72	3	98.67%
Transit Security OFCR I	77	67	10	87.01%
TOTAL	184	167	17	90.76%

#### Hiring Plan

We have processed 161 applicants through the qualification process (interview, written assessment, physical agility, and live scan). Intake meetings are being completed with qualified candidates to select those suitable to continue with the process. Beginning July 27, 2020, we will process another 87 applicants.

File #: 2020-0486, File Type: Informational Report Agenda Number: 29.

#### <u>Training: Metro Academy Program (MAP)</u>

• **M A P CLASS 18** -. The curriculum has been modified similarly to the Class 17 curriculum due to the unavailability of most 3<sup>rd</sup> party training vendors. Also, staffing of the training cadre will be modified because of the small size of the class as to have minimal impact on operations.

• **ENHANCED SEXUAL HARASSMENT TRAINING** - PowerPoint training completed at roll calls. 97% complete.

#### **BUS OPERATOR ASSAULTS**

In June, there were a total of (13) assaults on bus operators, with (6) assaults occurring in LAPD's jurisdiction and (7) assaults occurring in LASD's jurisdiction. All (13) assaults occurred on the bus system on different lines. Ten of the suspects were males and (3) of the suspects were females. Five suspects were arrested.

#### **EMERGENCY MANAGEMENT COVID-19 RESPONSE**

The Emergency Management Department (EMD) has continued to support Metro's Incident Management Team in the Agency's response to COVID-19. EMD activated Metro's Emergency Operations Center (EOC) starting March 10, 2020, and began coordination of bi-weekly Command Staff meetings, intelligence briefings and communication with local government and transit partners on regional response, best practices and real-time lessons learned during this incident.

EMD has implemented a Duty Officer Program, with 24/7 availability to aid Metro employees with any questions regarding Metro's COVID-19 response, COVID-19 case tracking and reporting, and all incident related assistance or inquiries for information. Metro's EOC has facilitated and/or provided guidance in notifications to staff, acquiring of emergency supplies, funding regulations & expense reimbursement strategies, safety protocols, regional transit communications (Joint Information Center), and requests from LA County and City EOCs.

Since March 10, 2020 the Emergency Management Department has facilitated the following for COVID-19 response activities:

- 60 Command Staff Meetings
- Over 200 Duty Officer calls
- 77 Command Staff Public Health Intelligence Briefs
- 92 Operational Periods of EOC Activation
- Through LA County Office of Emergency Management, acquired over 100,000 masks and other personal protective equipment and supplies, for employees
- Maintain direct communication with APTA & DHS/TSA/CISA, LA County Public Health, LA County Office of Emergency Management, and LA City Emergency Management Department COVID-19 Planning Groups
- Assisted in collecting data and facilitating the FEMA reimbursement application process for Metro's COVID-19 response and mitigation expenses

Emergency Management has also procured emergency water with a 50-year shelf life and distributed

File #: 2020-0486, File Type: Informational Report Agenda Number: 29.

to all divisions, locations and headquarters.

#### **HOMELESS OUTREACH SERVICES**

Updates are reflected on the Quarterly Homeless Outreach report.

#### SEXUAL HARASSMENT INITIATIVES

SSLE has developed a new Sexual Harassment response protocol and Sensitivity Training to better meet the needs of victims of sexual harassment while aboard Metro. Training was complete as of July 1, 2020 and internal and external Metro marketing materials have been updated.

#### PEACE OVER VIOLENCE PERFORMANCE JUNE 2020 METRICS

Performance Measure	Number Served
Total Sexual Harassment Cases Contacting POV	2
Total Cases of Metro Located Sexual Harassment Contacting POV	2
Total Number of Metro Riders Requesting Counseling Services	2
Total Number of Police Reports Filed or Intended to File	2
Total Number of Active Cases	1

#### JUNE FULL BOARD MEETING

At June's Full Board Meeting, Board Director Fasana requested a report back on how the changes in Metro's fare enforcement have impacted our fare revenue. The FY20 budget assumption before COVID for fare revenue was approximately \$23.7 million per month, of which \$16.6M was estimated for Bus and \$6.8M for Rail. The fare revenue collected after COVID-19 is around \$1.2 to \$1.6 million a month. This is a 95% drop in fare revenue since the Safe-at-Home orders were implemented.

The decrease in fare revenue is mostly attributed to a decrease in ridership as a result of the Safe-at-Home orders and Metro implementing rear-door boarding on buses to minimize contact between our bus operators and riders. Also, our fare enforcement officers realigned their efforts from fare enforcement to educating our riders on essential travel.

#### **NEXT STEPS**

Staff will continue to monitor our law enforcement partners, private security, and Transit Security performance, monitor crime stats, and adjust deployment as necessary.

#### <u>ATTACHMENTS</u>

Attachment A - System-Wide Law Enforcement Overview June 2020

Attachment B - MTA Supporting Data June 2020

Attachment C - Key Performance Indicators June 2020

Attachment D - Transit Police Summary June 2020

Prepared by: Jimmy Abarca, Senior Administrative Analyst, System Security and Law Enforcement,

(213) 922-2615

Reviewed by: Bob Green, Chief System Security and Law Enforcement Officer, (213) 922-4811

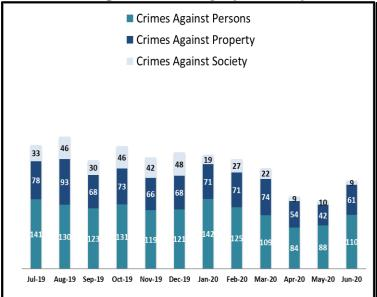
Phillip A. Washington Chief Executive Officer

#### SYSTEM-WIDE LAW ENFORCEMENT OVERVIEW

**JUNE 2020** 

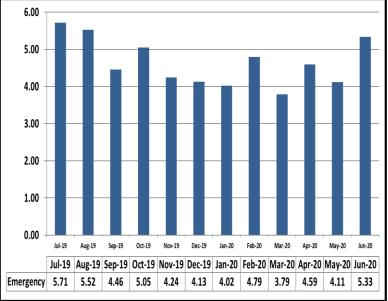
Attachment A





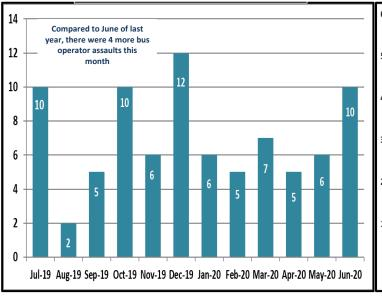
When compared to the same period last year, Crimes Against Persons decreased by 33 crimes, Crimes Against Property decreased by 30 crimes, and Crimes Against Society decreased by 11 crimes.

#### **Average Emergency Response Times**

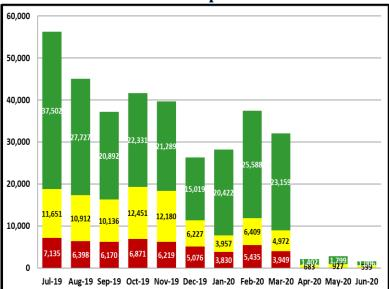


Average emergency response time was 5.33 mins.

#### **Bus Operator Assaults**



#### **Fare Compliance**



Green Checks- Occurs when a patron has valid fare

Yellow Checks- Occurs when a patron has valid fare, but did not tap at transfer station

Red Checks- Occurs when a patron has invalid fare

#### MONTHLY UPDATE ON TRANSIT POLICING PERFORMANCE - JUNE 2020

REPORTED CRIME						
CRIMES AGAINST PERSONS	LAPD	LASD	LBPD	FYTD		
Homicide	0	0	0	0		
Rape	0	0	0	1		
Robbery	0	3	1	42		
Aggravated Assault	0	0	0	28		
Aggravated Assault on Operator	0	0	0	0		
Battery	1	3	0	56		
Battery Rail Operator	0	0	0	0		
Sex Offenses	0	0	0	8		
SUB-TOTAL	1	6	1	135		
CRIMES AGAINST PROPERTY	LAPD	LASD	LBPD	FYTD		
Burglary	0	0	0	3		
Larceny	2	4	1	46		
Bike Theft	0	0	0	1		
Motor Vehicle Theft	0	0	0	6		
Arson	0	0	0	1		
Vandalism	1	2	0	30		
Other	0	0	0	0		
SUB-TOTAL	3	6	1	87		
CRIMES AGAINST SOCIETY	LAPD	LASD	LBPD	FYTD		
Weapons	0	1	0	18		
Narcotics	0	1	0	55		
Trespassing	0	0	0	15		
SUB-TOTAL	0	2	0	88		
TOTAL	4	14	2	310		

CRIMES PER STATION					
STATION	CRIMES AGAINST PERSONS	CRIMES AGAINST PROPERTY	CRIMES AGAINST SOCIETY	FYTD	
7th St/Metro Ctr	0	1	0	19	
Pico	1	0	0	9	
Grand/LATTC	0	0	0	1	
San Pedro St	0	0	0	5	
Washington	0	1	0	6	
Vernon	0	0	0	4	
Slauson	2	1	0	19	
Florence	0	0	0	20	
Firestone	1	0	0	14	
103rd St/Watts Towers	0	1	0	10	
Willowbrook/Rosa Parks	1	2	2	72	
Compton	1	1	0	39	
Artesia	0	1	0	37	
Del Amo	1	1	0	12	
Wardlow	0	0	0	2	
Willow St	0	0	0	10	
PCH	0	0	0	8	
Anaheim St	0	0	0	8	
5th St	0	0	0	2	
1st St	1	0	0	3	
Downtown Long Beach	0	3	0	12	
Pacific Av	0	0	0	1	
Blue Line Rail Yard	0	0	0	0	
Total	8	12	2	313	

ARRESTS					
AGENCY	LAPD	LASD	LBPD	FYTD	
Felony	0	0	1	197	
Misdemeanor	1	15	17	808	
TOTAL	1	15	18	1005	

CITATIONS					
AGENCY	LAPD	LASD	LBPD	FYTD	
Other Citations	2	14	0	10,132	
Vehicle Code Citations	1	0	15	8,698	
TOTAL	3	14	15	18,830	

CALLS FOR SERVICE					
AGENCY	LAPD	LASD	LBPD	FYTD	
Routine	1	74	4	827	
Priority	10	83	27	1,412	
Emergency	2	15	12	345	
TOTAL	13	172	43	2,584	

DISPATCHED VS. PROACTIVE					
AGENCY	LAPD	LASD	LBPD		
Dispatched	24%	4%	3%		
Proactive	76%	96%	97%		
TOTAL	100%	100%	100%		

PERCENTAGE OF TIME ON THE RAIL SYSTEM				
Blue Line-LAPD 91%				
Blue Line-LASD	15%			
Blue Line-LBPD	70%			

GRADE CROSSING OPERATIONS					
LOCATION	LAPD	LASD	LBPD	FYTD	
Washington St	0	0	0	109	
Flower St	0	0	0	46	
103rd St	0	0	0	3	
Wardlow Rd	0	0	2	33	
Pacific Ave.	0	0	0	2	
Willowbrook	0	35	0	311	
Slauson	0	0	0	83	
Firestone	0	0	0	38	
Florence	0	17	0	134	
Compton	0	36	0	209	
Artesia	0	21	0	61	
Del Amo	0	0	0	40	
Long Beach Blvd	0	0	0	10	
TOTAL	0	109	2	1,079	

# LEGEND Los Angeles Police Department Los Angeles County Sheriff's Department Long Beach Police Department

#### **GREEN LINE**

#### ATTACHMENT B

#### MONTHLY UPDATE ON TRANSIT POLICING PERFORMANCE - JUNE 2020

REPORTED CRIME					
CRIMES AGAINST PERSONS	LAPD	LASD	FYTD		
Homicide	0	0	0		
Rape	0	0	3		
Robbery	0	5	39		
Aggravated Assault	0	2	21		
Aggravated Assault on Operator	0	0	0		
Battery	2	0	42		
Battery Rail Operator	0	0	0		
Sex Offenses	0	0	8		
SUB-TOTAL	2	7	113		
CRIMES AGAINST PROPERTY	LAPD	LASD	FYTD		
Burglary	0	0	3		
Larceny	1	2	21		
Bike Theft	0	0	1		
Motor Vehicle Theft	0	0	4		
Arson	0	1	2		
Vandalism	0	2	17		
SUB-TOTAL	1	5	48		
CRIMES AGAINST SOCIETY	LAPD	LASD	FYTD		
Weapons	0	0	12		
Narcotics	0	0	21		
Trespassing	0	0	5		
SUB-TOTAL	0	0	38		
TOTAL	3	12	199		

CRIMES PER STATION					
STATION	CRIMES AGAINST PERSONS	CRIMES AGAINST PROPERTY	CRIMES AGAINST SOCIETY	FYTD	
Redondo Beach	0	0	0	9	
Douglas	0	0	0	0	
El Segundo	0	0	0	4	
Mariposa	0	0	0	1	
Aviation/LAX	0	0	0	5	
Hawthorne/Lennox	1	1	0	11	
Crenshaw	0	0	0	19	
Vermont/Athens	4	2	0	23	
Harbor Fwy	1	0	0	11	
Avalon	1	1	0	16	
Willowbrook/Rosa Parks	0	1	0	47	
Long Beach Bl	0	0	0	26	
Lakewood Bl	1	0	0	14	
Norwalk	1	1	0	16	
Total	9	6	0	202	

ARRESTS			
AGENCY	LAPD	LASD	FYTD
Felony	0	3	75
Misdemeanor	1	4	291
TOTAL	1	7	366

CITATIONS			
AGENCY	LAPD	LASD	FYTD
Other Citations	0	4	397
Vehicle Code Citations	5	0	103
TOTAL 5 4 500			

CALLS FOR SERVICE			
AGENCY	LAPD	LASD	FYTD
Routine	0	91	1,220
Priority	5	70	980
Emergency	0	11	135
TOTAL	5	172	2,335

DISPATCHED VS. PROACTIVE			
AGENCY	LAPD	LASD	
Dispatched	18%	5%	
Proactive	82%	95%	
TOTAL 100% 100%			

PERCENTAGE OF TIME SPENT ON THE RAIL SYSTEM		
Green Line-LAPD	89%	
Green Line-LASD	20%	

# Los Angeles Police Department Los Angeles County Sheriff's Department

#### **MONTHLY UPDATE ON TRANSIT POLICING PERFORMANCE - JUNE 2020**

REPORTED CRIME			
CRIMES AGAINST PERSONS	LAPD	LASD	FYTD
Homicide	0	0	0
Rape	0	0	0
Robbery	5	0	34
Aggravated Assault	1	0	23
Aggravated Assault on Operator	0	0	0
Battery	7	0	60
Battery Rail Operator	0	0	0
Sex Offenses	0	1	17
SUB-TOTAL	13	1	134
CRIMES AGAINST PROPERTY	LAPD	LASD	FYTD
Burglary	0	0	1
Larceny	2	1	63
Bike Theft	1	0	18
Motor Vehicle Theft	0	0	0
Arson	0	0	0
Vandalism	1	1	6
SUB-TOTAL	4	2	88
CRIMES AGAINST SOCIETY	LAPD	LASD	FYTD
Weapons	0	0	2
Narcotics	0	0	3
Trespassing	0	0	6
SUB-TOTAL	0	0	11
TOTAL	17	3	233

CRIMES PER STATION				
STATION	CRIMES AGAINST PERSONS	CRIMES AGAINST PROPERTY	CRIMES AGAINST SOCIETY	FYTD
7th St/Metro Ctr	0	0	0	9
Pico	0	0	0	1
LATTC/Ortho Institute	0	0	0	18
Jefferson/USC	0	0	0	10
Expo Park/USC	2	0	0	6
Expo/Vermont	1	0	0	18
Expo/Western	2	0	0	21
Expo/Crenshaw	1	2	0	18
Farmdale	4	0	0	20
Expo/La Brea		1	0	20
La Cienega/Jefferson	3	0	0	16
Culver City	0	0	0	11
Palms	0	0	0	7
Westwood/Rancho Park	0	0	0	2
Expo/Sepulveda	0	1	0	10
Expo/Bundy	0	0	0	22
26th St/Bergamot	0	1	0	7
17th St/SMC	1	1	0	8
Downtown Santa Monica	0	0	0	19
Expo Line Rail Yard	0	0	0	0
Total	14	6	0	243

ARRESTS			
AGENCY	LAPD	LASD	FYTD
Felony	0	0	56
Misdemeanor	1	0	112
TOTAL 1 0 168			

CITATIONS				
AGENCY	LAPD	LASD	FYTD	
Other Citations	0	0	270	
Vehicle Code Citations	2	0	203	
TOTAL	TOTAL 2 0 473			

CALLS FOR SERVICE			
AGENCY	LAPD	LASD	FYTD
Routine	6	51	963
Priority	36	22	829
Emergency	3	4	84
TOTAL	45	77	1,876

DISPATCHED VS. PROACTIVE		
AGENCY	LAPD	LASD
Dispatched	18%	8%
Proactive	82%	92%
TOTAL 100% 100%		

PERCENTAGE OF TIME SPENT ON THE RAIL SYSTEM		
Expo Line-LAPD	91%	
Expo Line-LASD	8%	

GRADE CROSSING OPERATIONS							
LOCATION LAPD LASD FYTD							
Exposition Blvd	0	0	995				
Santa Monica	N/A	6	148				
Culver City	N/A	0	6				
TOTAL	0	6	1,149				

# LEGEND Los Angeles Police Department Los Angeles County Sheriff's Department

#### MONTHLY UPDATE ON TRANSIT POLICING PERFORMANCE - JUNE 2020

REPORTED CRIME				
CRIMES AGAINST PERSONS	LAPD	FYTD		
Homicide	0	0		
Rape	0	2		
Robbery	2	34		
Aggravated Assault	3	52		
Aggravated Assault on Operator	0	0		
Battery	11	190		
Battery Rail Operator	0	2		
Sex Offenses	3	19		
SUB-TOTAL	19	299		
CRIMES AGAINST PROPERTY	LAPD	FYTD		
Burglary	0	0		
Larceny	6	144		
Bike Theft	0	10		
Motor Vehicle Theft	0	1		
Arson	0	0		
Vandalism	4	18		
SUB-TOTAL	10	173		
CRIMES AGAINST SOCIETY	LAPD	FYTD		
Weapons	0	0		
Narcotics	0	0		
Trespassing	1	35		
SUB-TOTAL	1	35		
TOTAL	30	507		

CRIMES PER STATION				
STATION	CRIMES AGAINST PERSONS	CRIMES AGAINST PROPERTY	CRIMES AGAINST SOCIETY	FYTD
Union Station	3	0	0	75
Civic Center/Grand Park	0	0	0	12
Pershing Square	2	0	0	41
7th St/Metro Ctr	1	0	0	50
Westlake/MacArthur Park	4	2	0	68
Wilshire/Vermont	1	1	0	35
Wilshire/Normandie	0	0	0	6
Vermont/Beverly	1	0	0	29
Wilshire/Western	0	2	0	17
Vermont/Santa Monica	1	0	0	23
Vermont/Sunset	0	0	0	16
Hollywood/Western	0	0	0	17
Hollywood/Vine	0	0	0	24
Hollywood/Highland	2	0	0	28
Universal City/Studio City	3	1	1	17
North Hollywood	1	4	0	47
Red Line Rail Yard	0	0	0	0
Total	19	10	1	505

ARRESTS				
AGENCY	LAPD	FYTD		
Felony	1	257		
Misdemeanor	4	888		
TOTAL	5	1,145		

CITATIONS						
AGENCY LAPD FYTD						
Other Citations	0	3,940				
Vehicle Code Citations	0	1,276				
TOTAL	0	5,216				

CALLS FOR SERVICE				
AGENCY	LAPD	FYTD		
Routine	19	40		
Priority	97	189		
Emergency	6	9		
TOTAL	122	238		

DISPATCHED VS. PROACTIVE			
AGENCY LAPD			
Dispatched	18%		
Proactive	82%		
TOTAL	100%		

PERCENTAGE OF TIME SPENT O	N THE RAIL SYSTEN
Red Line- LAPD	89%

### LEGEND Los Angeles Police Department

#### MONTHLY UPDATE ON TRANSIT POLICING PERFORMANCE - JUNE 2020

REPORTED CRIME					
CRIMES AGAINST PERSONS	LAPD	LASD	FYTD		
Homicide	0	0	0		
Rape	0	0	2		
Robbery	0	2	16		
Aggravated Assault	0	1	14		
Aggravated Assault on Operator	0	0	0		
Battery	2	5	41		
Battery Rail Operator	0	0	2		
Sex Offenses	0	0	3		
SUB-TOTAL	2	8	78		
CRIMES AGAINST PROPERTY	LAPD	LASD	FYTD		
Burglary	0	0	0		
Larceny	0	0	37		
Bike Theft	0	0	13		
Motor Vehicle Theft	0	0	4		
Arson	0	0	1		
Vandalism	1	1	22		
SUB-TOTAL	1	1	77		
CRIMES AGAINST SOCIETY	LAPD	LASD	FYTD		
Weapons	0	0	5		
Narcotics	0	1	7		
Trespassing	1	0	3		
SUB-TOTAL	1	1	15		
TOTAL	4	10	170		

ODIMES DED STATION				
STATION	CRIMES PER S' CRIMES AGAINST PERSONS	CRIMES AGAINST PROPERTY	CRIMES AGAINST SOCIETY	FYTD
APU/Citrus College	0	0	0	10
Azusa Downtown	0	0	0	5
Irwindale	1	0	1	9
Duarte/City of Hope	1	0	0	10
Monrovia	3	0	0	13
Arcadia	0	0	0	4
Sierra Madre Villa	1	1	0	11
Allen	0	0	0	4
Lake	0	0	0	5
Memorial Park	2	0	0	14
Del Mar	0	0	0	2
Fillmore	0	0	0	2
South Pasadena	0	0	0	2
Highland Park	0	0	0	6
Southwest Museum	0	0	0	6
Heritage Square	0	0	0	2
Lincoln/Cypress	0	1	0	7
Chinatown	0	0	0	4
Union Station	2	0	0	17
Little Tokyo/Arts Dist	0	0	0	4
Pico/Aliso	0	0	0	2
Mariachi Plaza	0	0	0	4
Soto	0	0	1	7
Indiana (both LAPD & LASD)	0	0	0	6
Maravilla	0	0	0	2
East LA Civic Ctr	0	0	0	2
Atlantic	0	0	0	10
Total	10	2	2	<b>170</b> Page 5

ARRESTS					
AGENCY LAPD LASD FYTD					
Felony	0	0	43		
Misdemeanor	2	2	165		
TOTAL	2	2	208		

CITATIONS					
AGENCY LAPD LASD FYTD					
Other Citations	2	5	384		
Vehicle Code Citations	0	0	100		
TOTAL 2 5 484					

CALLS FOR SERVICE						
AGENCY LAPD LASD FYTD						
Routine	6	106	1,401			
Priority	17	87	1,345			
Emergency	2	7	151			
TOTAL	25	200	2,897			

DISPATCHED VS. PROACTIVE				
AGENCY LAPD LASD				
Dispatched	21%	6%		
Proactive	79%	94%		
TOTAL 100% 100%				

PERCENTAGE OF TIME SPENT ON THE RAIL SYSTEM			
Gold Line-LAPD 88%			
Gold Line-LASD 22%			

GRADE CROSSING OPERATIONS				
LOCATION	LAPD	LASD	FYTD	
Marmion Way	0	0	684	
Arcadia Station	0	7	100	
Irwindale	0	6	48	
Monrovia	0	6	50	
City of Pasadena	0	12	251	
Magnolia Ave	0	0	1	
Duarte Station	0	4	45	
City Of Azusa	0	20	136	
South Pasadena	0	7	135	
City Of East LA	0	38	136	
Figueroa St	0	0	342	
TOTAL GOAL= 10	0	100	1,928	

## LEGEND Los Angeles Police Department Los Angeles County Sheriff's Department

### **ORANGE LINE**

#### ATTACHMENT B

#### MONTHLY UPDATE ON TRANSIT POLICING PERFORMANCE - JUNE 2020

REPORTED CRIME				
CRIMES AGAINST PERSONS	LAPD	FYTD		
Homicide	0	1		
Rape	0	0		
Robbery	2	14		
Aggravated Assault	0	7		
Aggravated Assault on Operator	0	0		
Battery	3	19		
Battery Bus Operator	0	1		
Sex Offenses	0	1		
SUB-TOTAL	5	43		
CRIMES AGAINST PROPERTY	LAPD	FYTD		
Burglary	0	0		
Larceny	1	8		
Bike Theft	1	4		
Motor Vehicle Theft	0	0		
Arson	0	0		
Vandalism	1	5		
SUB-TOTAL	3	17		
CRIMES AGAINST SOCIETY	LAPD	FYTD		
Weapons	0	0		
Narcotics	0	0		
Trespassing	0	0		
SUB-TOTAL	0	0		
TOTAL	8	60		

CRIMES PER STATION				
STATION	CRIMES AGAINST PERSONS	CRIMES AGAINST PROPERTY	CRIMES AGAINST SOCIETY	FYTD
North Hollywood	1	0	0	15
Laurel Canyon	0	0	0	0
Valley College	0	0	0	1
Woodman	0	0	0	0
Van Nuys	0	0	0	8
Sepulveda	0	0	0	2
Woodley	0	0	0	2
Balboa	0	1	0	4
Reseda	0	0	0	3
Tampa	1	0	0	4
Pierce College	0	0	0	2
De Soto	0	1	0	1
Canoga	1	0	0	5
Warner Center	0	0	0	0
Sherman Way	0	0	0	1
Roscoe	1	0	0	2
Nordhoff	0	0	0	3
Chatsworth	1	1	0	8
Total	5	3	0	61

ARRESTS			
AGENCY	LAPD	FYTD	
Felony	0	10	
Misdemeanor	0	40	
TOTAL	0	50	

CITATIONS			
AGENCY	LAPD	FYTD	
Other Citations	0	2,480	
Vehicle Code Citations	0	2,391	
TOTAL	0	4,871	

CALLS FOR SERVICE					
AGENCY LAPD FYTD					
Routine	2	41			
Priority	5	145			
Emergency	2	11			
TOTAL	9	197			

DISPATCHED VS. PROACTIVE			
AGENCY LAPD			
Dispatched 15%			
Proactive 85%			
TOTAL 100%			

PERCENTAGE OF TIME SPENT ON	THE BUS SYSTEM
Orange Line- LAPD	91%

### LEGEND Los Angeles Police Department

#### **SILVER LINE**

#### ATTACHMENT B

#### MONTHLY UPDATE ON TRANSIT POLICING PERFORMANCE - JUNE 2020

REPORTED CRIME				
CRIMES AGAINST PERSONS	LAPD	LASD	FYTD	
Homicide	0	0	0	
Rape	0	0	0	
Robbery	0	0	3	
Aggravated Assault	0	0	2	
Aggravated Assault on Operator	0	0	0	
Battery	2	0	5	
Battery Bus Operator	0	0	0	
Sex Offenses	0	0	2	
SUB-TOTAL	2	0	12	
CRIMES AGAINST PROPERTY	LAPD	LASD	FYTD	
Burglary	0	0	0	
Larceny	2	0	10	
Bike Theft	0	0	0	
Motor Vehicle Theft	0	0	0	
Arson	0	0	0	
Vandalism	0	0	2	
SUB-TOTAL	2	0	12	
CRIMES AGAINST SOCIETY	LAPD	LASD	FYTD	
Weapons	0	0	0	
Narcotics	0	0	2	
Trespassing	0	0	0	
SUB-TOTAL	0	0	2	
TOTAL	4	0	26	

CRIMES PER STATION				
STATION	CRIMES AGAINST PERSONS	CRIMES AGAINST PROPERTY	CRIMES AGAINST SOCIETY	FYTD
El Monte	0	0	0	2
Cal State LA	0	0	0	0
LAC/USC Medical Ctr	0	0	0	0
Alameda	0	0	0	2
Downtown	0	0	0	3
37th St/USC	0	0	0	0
Slauson	0	0	0	1
Manchester	0	0	0	0
Harbor Fwy	2	0	0	5
Rosecrans	0	1	0	4
Harbor Gateway Transit Ctr	1	1	0	7
Carson	0	0	0	1
PCH	0	0	0	1
San Pedro/Beacon	0	0	0	1
Total	3	2	0	27

ARRESTS						
AGENCY LAPD LASD FYTD						
Felony	0	0	1			
Misdemeanor	0	0	74			
TOTAL	0 0 75					

CITATIONS							
AGENCY LAPD LASD FYTD							
Other Citations	0	0	2,364				
Vehicle Code Citations	0	0	2,445				
TOTAL	0 0 4,80						

CALLS FOR SERVICE							
AGENCY	LAPD LASD FYTD						
Routine	1	2	40				
Priority	2	2	74				
Emergency	0	0	7				
TOTAL	3	4	121				
		-					

DISPATCHED VS. PROACTIVE			
AGENCY	LAPD	LASD	
Dispatched	0%	2%	
Proactive	0%	98%	
TOTAL	0%	100%	

PERCENTAGE OF TIME SPENT ON THE BUS SYSTEM			
Silver Line- LAPD 0%			
Silver Line- LASD	98%		

# LEGEND Los Angeles Police Department Los Angeles County Sheriff's Department

#### **BUS PATROL**

#### ATTACHMENT B

#### MONTHLY UPDATE ON TRANSIT POLICING PERFORMANCE - JUNE 2020

REPORTED CRIME					
CRIMES AGAINST PERSONS	LAPD LASD FYT				
Homicide	0	0	0		
Rape	0	0	0		
Robbery	2	0	56		
Aggravated Assault	3	4	77		
Aggravated Assault on Operator	2	1	13		
Battery	8	11	251		
Battery Bus Operator	4	3	66		
Sex Offenses	0	0	31		
SUB-TOTAL	19	19	494		
CRIMES AGAINST PROPERTY	LAPD	LASD	FYTD		
Burglary	0	0	0		
Larceny	9	2	162		
Bike Theft	0	1	12		
Motor Vehicle Theft	0	0	2		
Arson	0	0	0		
Vandalism	2	4	56		
SUB-TOTAL	11	7	232		
CRIMES AGAINST SOCIETY	LAPD	LASD	FYTD		
Weapons	0	0	14		
Narcotics	0	3	78		
Trespassing	0	0	6		
SUB-TOTAL	0	3	98		
TOTAL	30	29	824		

LASD's Crimes per Sector				
Sector		FYTD		
Westside	6	20		
San Fernando	0	11		
San Gabriel Valley	8	50		
Gateway Cities	9	107		
South Bay	6	94		
Total	29	282		

LAPD's Crimes per Sector			
Sector		FYTD	
Valley Bureau			
Van Nuys	1	16	
West Valley	1	9	
North Hollywood	2	18	
Foothill	0	5	
Devonshire	0	4	
Mission	0	5	
Topanga	0	6	
Central	Bureau		
Central	1	84	
Rampart	1	32	
Hollenbeck	0	7	
Northeast	1	8	
Newton	2	43	
West I	Bureau		
Hollywood	1	18	
Wilshire	0	26	
West LA	1	13	
Pacific	1	6	
Olympic	2	50	
Southwe	st Bureau		
Southwest	11	81	
Harbor	1	7	
77th Street	0	74	
Southeast	4	30	
Total	30	542	

ARRESTS				
AGENCY	LAPD	LASD	FYTD	
Felony	2	6	116	
Misdemeanor	1	11	638	
TOTAL	3	17	754	

CITATIONS			
AGENCY	LAPD	LASD	FYTD
Other Citations	0	11	762
Vehicle Code Citations	1	12	391
TOTAL	1	23	1,153

CALLS FOR SERVICE			
AGENCY	LAPD	LASD	FYTD
Routine	0	92	1,368
Priority	6	168	1,930
Emergency	0	16	214
TOTAL	6	276	3,512

DISPATCHED VS. PROACTIVE			
AGENCY	LAPD	LASD	
Dispatched	19%	2%	
Proactive	81%	98%	
TOTAL	100%	100%	

PERCENTAGE OF TIME SPENT ON THE BUS SYSTEM				
LAPD BUS 88%				
LASD BUS 35%				

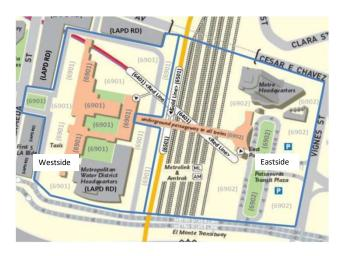
LEGEND		
Los Angeles Police Department		
Los Angeles County Sheriff's Department		

#### **UNION STATION**

#### ATTACHMENT B

#### MONTHLY UPDATE ON TRANSIT POLICING PERFORMANCE - JUNE 2020

REPORTED CRIME			
CRIMES AGAINST PERSONS	LAPD	FYTD	
Homicide	0	0	
Rape	0	0	
Robbery	1	10	
Aggravated Assault	0	11	
Aggravated Assault on Operator	0	0	
Battery	3	85	
Battery Rail Operator	0	0	
Sex Offenses	1	7	
SUB-TOTAL	5	113	
CRIMES AGAINST PROPERTY	LAPD	FYTD	
Burglary	0	1	
Larceny	3	69	
Bike Theft	0	7	
Motor Vehicle Theft	0	0	
Arson	0	0	
Vandalism	1	8	
SUB-TOTAL	4	85	
CRIMES AGAINST SOCIETY	LAPD	FYTD	
Weapons	0	0	
Narcotics	0	0	
Trespassing	1	54	
SUB-TOTAL	1	54	
TOTAL	10	252	



ARRESTS				
AGENCY LAPD FYTD				
Felony	3	50		
Misdemeanor	7	178		
TOTAL	10	228		

CITATIONS				
AGENCY LAPD FYTD				
Other Citations	2	239		
Vehicle Code Citations	0	92		
TOTAL	2	331		

CALLS FOR SERVICE			
AGENCY	LAPD	FYTD	
Routine	9	218	
Priority	29	377	
Emergency	0	19	
TOTAL	38	614	

DISPATCHED VS. PROACTIVE			
AGENCY LAPD			
Dispatched	25%		
Proactive	75%		
TOTAL 100%			

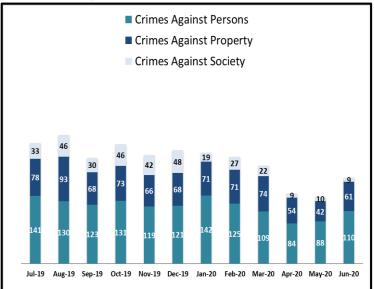
PERCENTAGE OF TIME SPENT AT UNION STATION		
LOCATION LAPD		
Union Station	87%	

LEGEND	
Los Angeles Police Department	

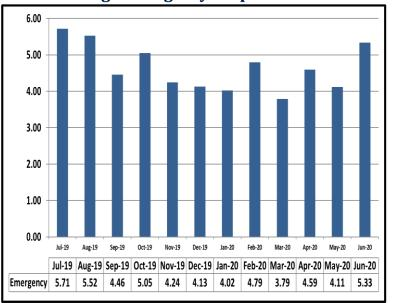
# KEY PERFORMANCE INDICATORS JUNE 2020

Attachment C

#### Crimes Against Persons, Property, and Society



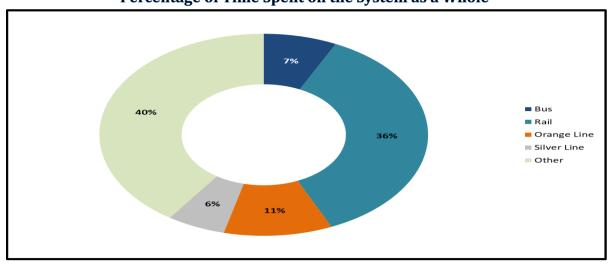
#### **Average Emergency Response Times**



#### Percentage of Time Spent on the System



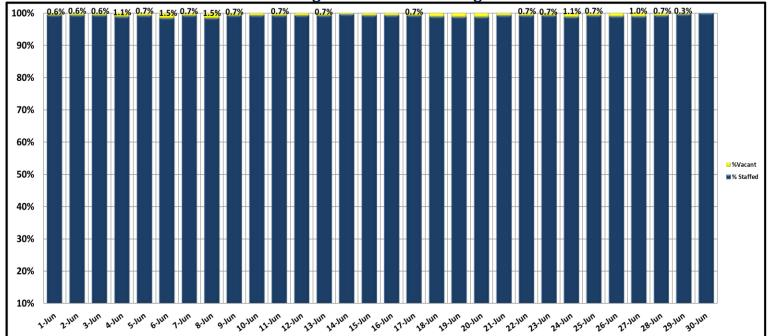
#### Percentage of Time Spent on the System as a Whole



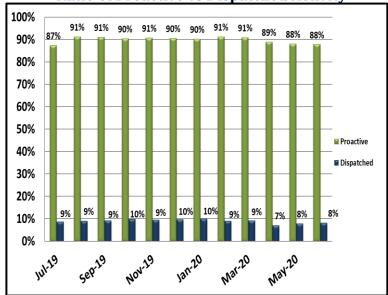
# KEY PERFORMANCE INDICATORS JUNE 2020

Attachment C

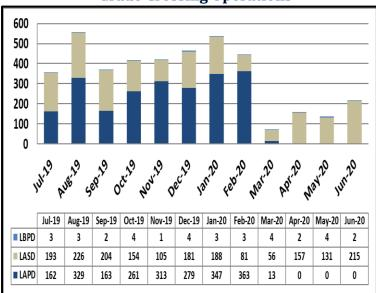




**Ratio of Proactive vs Dispatched Activity** 



#### **Grade Crossing Operations**



**Grade Crossing Operation Locations June:** 

- 1. Blue Line Stations (111)
- 2. Expo Line Stations (6)
- 3. Gold Line Stations (100)

### **Transit Police**

### **Monthly Crime Report**







**Attachment D** 

	2019	2020
	June	June
CRIMES AGAINST PERSONS		
Homicide	0	0
Rape	0	0
Robbery	15	23
Aggravated Assault	24	14
Aggravated Assault on Operator	0	3
Battery	89	58
Battery on Operator	6	7
Sex Offenses	9	5
SUB-TOTAL	143	110
CRIMES AGAINST PROPERTY		
Burglary	1	0
Larceny	59	36
Bike Theft	7	3
Motor Vehicle Theft	1	0
Arson	0	1
Vandalism	23	21
Other	0	0
SUB-TOTAL	91	61
CRIMES AGAINST SOCIETY		
Weapons	1	1
Narcotics	14	5
Trespassing	5	3
SUB-TOTAL	20	9
TOTAL	254	180
ENFORCEMENT FEFORE		
ENFORCEMENT EFFORTS	000	
Arrests	393	82
Citations	1,556	76
Fare Checks	65,115	1,619
Calls for Service	1,164	1,210

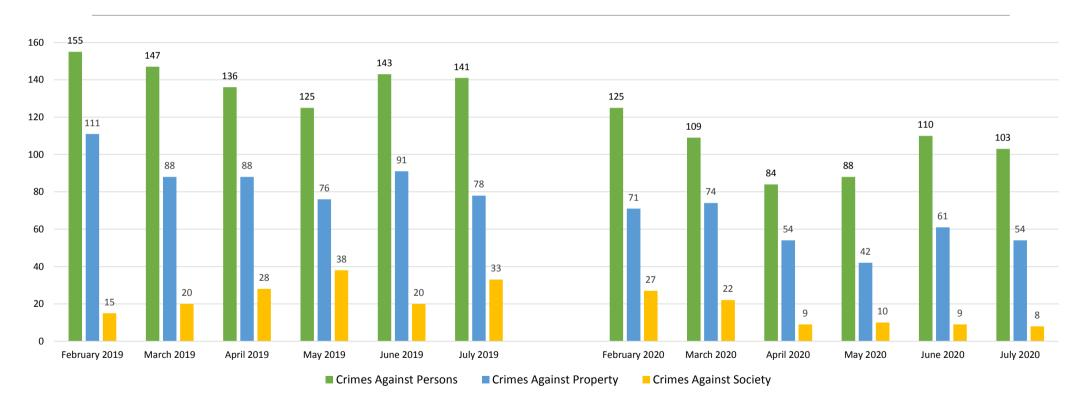


# Monthly Update on Transit Safety and Security Performance

2020-0486

OPERATIONS, SAFETY, AND CUSTOMER EXPERIENCE COMMITTEE

### Crime Overview: 2019 vs 2020



# Fare Compliance: 2019 vs 2020









### Divisions 1 and 2

20 Encampment Fires since January 2020









New Security Measures at Harbor Subway Station (Slauson/Western Ave)



Provided over 40,000 masks to Law Enforcement and Transit Security personnel use and to utilize as a de-escalation tool for Metro system patrons without masks.

Assisted with FEMA reimbursement application process for Metro's COVID-19 response and mitigation expenses, totaling over \$177 million.

Received a \$12.1 million grant for an enterprise video management system, a cyber-security assessment, and a facility hardening project.