

Board Report

Los Angeles County
Metropolitan Transportation
Authority
One Gateway Plaza
3rd Floor Board Room
Los Angeles, CA

File #: 2020-0016, File Type: Informational Report Agenda Number: 23.

OPERATIONS, SAFETY AND CUSTOMER EXPERIENCE COMMITTEE EXECUTIVE MANAGEMENT COMMITTEE JANUARY 16, 2020

SUBJECT: MONTHLY UPDATE ON TRANSIT SAFETY AND SECURITY PERFORMANCE

ACTION: RECEIVE AND FILE

RECOMMENDATION

RECEIVE AND FILE Transit Safety and Security Report.

ISSUE

This report reflects October and November 2019 performance data as reported under the transit policing deployment strategy which is a combination of in-house fare compliance officers, private security for fixed assets and a multi-agency law enforcement deployment strategy by the Los Angeles Police Department (LAPD), Los Angeles County Sheriff's Department (LASD), and Long Beach Police Department (LBPD). The information in this report summarizes Crimes Against Persons, Crimes Against Property, and Crimes Against Society data under Uniform Crime Reporting (UCR) Program, average emergency response times, assaults on bus operators, and Metro's fare compliance and homeless outreach efforts. The Six Key Performance Indicators (KPI) are Uniform Crime Reporting guidelines, Average Emergency Response Times, Percentage of Time Spent on the System, Ratio of Staffing Levels vs Vacant Assignments, Ratio of Proactive vs Dispatched Activity, and Number of Grade Crossing Operations.

BACKGROUND

UCR is a National Incident-Based Reporting System from the US Department of Justice. It captures crime offenses in one of three categories: Crimes Against Persons, Crimes Against Property, and Crimes Against Society.

DISCUSSION

Crime stats are as follows:

Crimes Against Persons

For the month of October 2019, crimes against persons decreased by 10 crimes system-wide

Agenda Number: 23.

compared to the same period last year.

For the month of November 2019, crimes against persons decreased by 15 crimes system-wide compared to the same period last year.

Crimes Against Property

For the month of October 2019, crimes against property decreased by 13 crimes system-wide compared to the same period last year.

For the month of November 2019, crimes against property decreased by 64 crimes system-wide compared to the same period last year.

Crimes Against Society

For the month of October 2019, crimes against society increased by 20 crimes system-wide compared to the same period last year.

For the month of November 2019, crimes against society increased by 17 crimes system-wide compared to the same period last year.

Bus Operator Assaults

There were 10 bus operator assaults reported in October, which is the same compared to the same period last year.

There were 6 bus operator assaults reported in November, which is 6 fewer compared to the same period last year.

Average Emergency Response Times

Emergency response times averaged 5.05 minutes for the month of October and 4.24 minutes for the month of November.

Crime Victimization Survey

In December, SSLE staff met with Metro's Countywide Planning & Development Department's Technical Services Team to begin planning for a National Crime Victimization Survey in coordination with the Department of Justice standards to include training for SSLE staff on how to develop and implement this program. Staff will meet on a bi-weekly basis and will provide monthly updates on our expected timeline and progress.

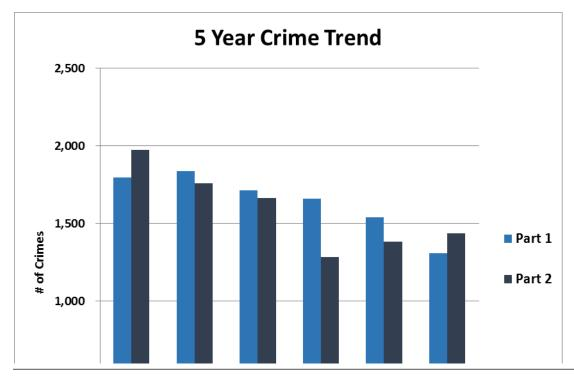
Five-Year Crime Trend

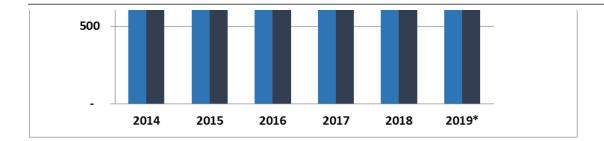
Metro has experienced a steady decline in Part 1 and 2 crimes over the past 5 years as seen in the table and graph below. One of the reasons behind this steady decline may be attributed to our multipolicing model with the Los Angeles Police Department, Los Angeles County Sheriff's Department, and Long Beach Police Department. More recently, Metro has implemented a surge strategy in our law enforcement deployments to help with the increase in homeless population that rides on our bus and rail systems.

From 2014 to 2019, Part 1 crimes have decreased by 27%, Part 2 crimes have decreased by 27%,

and total crimes have also decreased by 27%.

	2014	2015	2016	2017	2018	2019*
Part 1	1,795	1,836	1,714	1,660	1,541	1,308
Part 2	1,975	1,761	1,663	1,283	1,384	1,439
Total Crime	3,770	3,597	3,377	2,943	2,925	2,747





* December 2019 data not included

Physical Security Improvements

The Systems Security and Law Enforcement division continues to provide a secure and safe environment for our patrons and employees. The New Blue Line North construction was completed in November, and we were successful in assisting the construction team in this effort. We continue to work closely with the LAPD, LA Sheriff and Metro to provide coverage for the bus-only lanes and the heavily-trafficked area South of Olympic Blvd.

The New Blue Line North construction team was confronted with multiple thefts of copper wire along the tracks during August. Metro Construction and Security teamed up to deploy law enforcement, contract security and Metro personnel along the Blue Line to thwart the thefts, and the thefts were

stopped with this enhanced deployment.

We deployed the Thruvision explosive detection device in October and November at two rail stations; and will continue to deploy the device randomly throughout our system. We worked closely with the Los Angeles Police Department and Metro Security to develop a concept of the operation for the deployment.

We continue to improve our new Transit Watch application, and we hope to have the prototype ready this winter.

The Red Line ancillary area surge continues, and we are making progress with securing our underground rail stations.

Emergency Management: October and November 2019

The Office of Emergency Management has the responsibility of comprehensively planning for, responding to and recovering from large-scale emergencies and disasters that impact Los Angeles County Metropolitan Transportation Authority and our stakeholders.

- Saddleridge, Tick, and Getty Fires Emergency Management Department provided situational awareness to all Metro department leads. The Emergency Operations Center was on standby for all three fires and maintained communication with LA City and LA County Emergency Management Agencies.
- October 13, 2019 Division 13 Bus Operations Hazardous Material Release Functional Exercise: Conducted a two-phase exercise with Division 13 Transportation and Maintenance staff with participation from LAFD and LAPD Hazardous Materials units. Phase one objective was a full facility evacuation with accountability for all staff at the off-site assembly area. Phase two objectives were a HazMat response to an unknown chemical on a bus, an improvised chemical release device reported on a second bus, in addition to testing internal and external communications with Metro departments and partner agencies.
- October 17, 2019 Great California Shakeout: Emergency Management Department
 coordinated the Enterprise-wide participation in the annual earthquake drill. All buses and
 trains were stopped for 30 seconds as announcements were made to thousands of
 passengers riding our system. All 27 Divisions and locations including Gateway Headquarters,
 participated in the drop, cover and hold-on drill. The California Governor's Office of
 Emergency Services presented Metro with a certificate for its participation.
- Emergency Plans Emergency Site Plans (ESP) for all Divisions and Locations were completed, approved and signed by each site Director.
- November 16, 2019 Annual Notification Drill: All 12,087 employees were notified through Metro's emergency notification system, via phone call, text and/or email. Receipt of notification responses were received from 4,882 (40%) of staff.

File #: 2020-0016, File Type: Informational Report

Agenda Number: 23.

November 23, 2019 - Active Shooter Functional Exercise: Emergency Management in collaboration with LAPD SWAT and Air Support conducted an active shooter on the Gateway building rooftop, exercise. The scenario of the exercise was modeled after the Las Vegas Mandalay Bay mass shooting. During the exercise Emergency Management and Transit Security tested Metro's lockdown procedures along with mass notification and the Public Announcement (PA) System. Mass notification was tested for stakeholders within the building in addition to external stakeholders in the Union Station Gateway Campus. Transit Security also swept the building floors to simulate searching for the armed intruder.

ATTACHMENTS

Attachment A - System-Wide Law Enforcement Overview October and November 2019

Attachment B - MTA Supporting Data October and November 2019

Attachment C - Key Performance Indicators October and November 2019

Attachment D - Transit Police Summary October and November 2019

Prepared by: Jimmy Abarca, Senior Administrative Analyst, System Security and Law Enforcement, (213) 922-2615

Reviewed by: Aston T. Greene, Interim Chief, System Security and Law Enforcement, (213) 922-2599

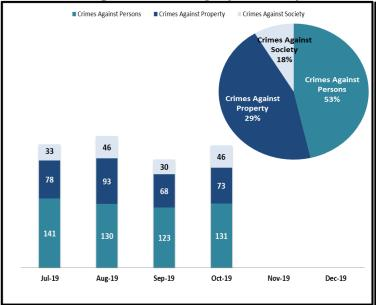
Phillip A. Washington Chief Executive Officer

SYSTEM-WIDE LAW ENFORCEMENT OVERVIEW

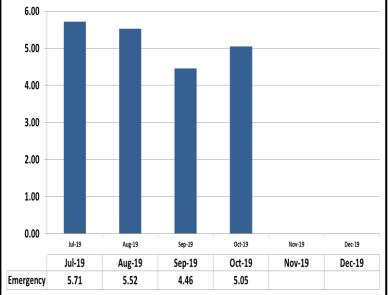
OCTOBER 2019

Attachment A

Crimes Against Persons, Property, and Society



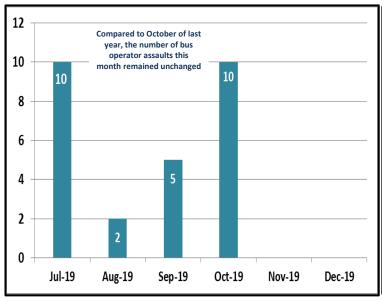
Average Emergency Response Times



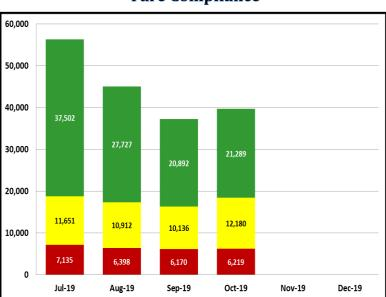
Average emergency response time was 5.05 mins.

When compared to the same period last year, Crimes Against Persons decreased by 10 crimes, Crimes Against Property decreased by 13 crimes, and Crimes Against Society increased by 20 crimes.

Bus Operator Assaults



Fare Compliance



Green Checks- Occurs when a patron has valid fare

Yellow Checks- Occurs when a patron has valid fare, but did not tap at transfer station

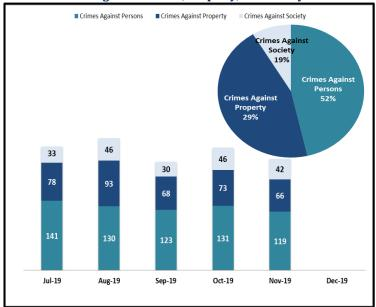
Red Checks- Occurs when a patron has invalid fare

SYSTEM-WIDE LAW ENFORCEMENT OVERVIEW

NOVEMBER 2019

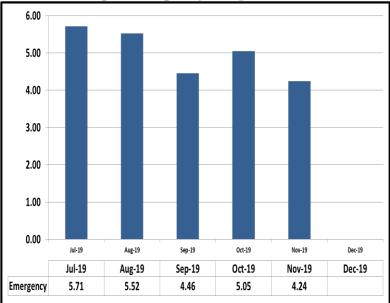
Attachment A

Crimes Against Persons, Property, and Society



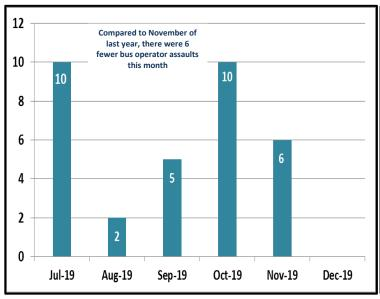
When compared to the same period last year, Crimes Against Persons decreased by 15 crimes, Crimes Against Property decreased by 64 crimes, and Crimes Against Society increased by 17 crimes.

Average Emergency Response Times

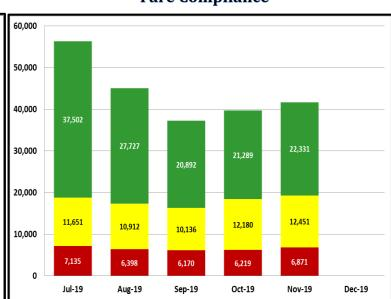


Average emergency response time was 4.24 mins.

Bus Operator Assaults



Fare Compliance



Green Checks- Occurs when a patron has valid fare

Yellow Checks- Occurs when a patron has valid fare, but did not tap at transfer station

Red Checks- Occurs when a patron has invalid fare

MONTHLY UPDATE ON TRANSIT POLICING PERFORMANCE - OCTOBER 2019

	REPORTED C	RIME		
CRIMES AGAINST PERSONS	LAPD	LASD	LBPD	FYTD
Homicide	0	0	0	0
Rape	0	0	0	0
Robbery	1	0	0	9
Aggravated Assault	0	1	1	6
Aggravated Assault on Operator	0	0	0	0
Battery	0	2	4	20
Battery Rail Operator	0	0	0	0
Sex Offenses	0	1	0	3
SUB-TOTAL	1	4	5	38
CRIMES AGAINST PROPERTY	LAPD	LASD	LBPD	FYTD
Burglary	0	0	0	1
Larceny	0	0	0	10
Bike Theft	0	0	0	0
Motor Vehicle Theft	0	0	0	2
Arson	0	0	0	0
Vandalism	0	1	2	7
Other	0	0	0	0
SUB-TOTAL	0	1	2	20
CRIMES AGAINST SOCIETY	LAPD	LASD	LBPD	FYTD
Weapons	0	2	0	9
Narcotics	0	6	1	24
Trespassing	0	1	0	6
SUB-TOTAL	0	9	1	39
TOTAL	1	14	8	97

ORINES REPORTATION					
Cl	RIMES PER S	TATION			
STATION	CRIMES AGAINST PERSONS	CRIMES AGAINST PROPERTY	CRIMES AGAINST SOCIETY	FYTD	
7th St/Metro Ctr	0	0	0	6	
Pico	0	0	0	0	
Grand/LATTC	0	0	0	0	
San Pedro St	0	0	0	0	
Washington	1	0	0	1	
Vernon	0	0	0	1	
Slauson	0	0	0	8	
Florence	0	0	0	5	
Firestone	0	0	1	2	
103rd St/Watts Towers	0	0	0	0	
Willowbrook/Rosa Parks	0	0	3	19	
Compton	4	1	4	24	
Artesia	0	0	1	8	
Del Amo	0	0	0	2	
Wardlow	0	0	0	1	
Willow St	2	1	1	6	
PCH	0	0	0	4	
Anaheim St	0	0	0	2	
5th St	0	0	0	1	
1st St	2	0	0	2	
Downtown Long Beach	1	1	0	4	
Pacific Av	0	0	0	1	
Blue Line Rail Yard	0	0	0	0	
Total	10	3	10	97	

ARRESTS						
AGENCY LAPD LASD LBPD FYTD						
Felony	1	9	9	109		
Misdemeanor	10	37	44	341		
TOTAL	11	46	53	450		

CITATIONS					
AGENCY LAPD LASD LBPD FYTD					
Other Citations	1,307	35	36	5,598	
Vehicle Code Citations	1,152	8	151	4,519	
TOTAL	2,459	43	187	10,117	

CALLS FOR SERVICE							
AGENCY LAPD LASD LBPD FYTD							
Routine	6	53	7	294			
Priority	5	56	33	399			
Emergency	3	9	20	107			
TOTAL 14 118 60 800							

DISPATCHED VS. PROACTIVE					
AGENCY LAPD LASD LBPD					
Dispatched	18%	1%	3%		
Proactive	82%	99%	97%		
TOTAL	100%	100%	100%		

PERCENTAGE OF TIME ON THE RAIL SYSTEM					
Blue Line-LAPD	88%				
Blue Line-LASD	54%				
Blue Line-LBPD	70%				

GRADE CROS	SING OPE	ERATIONS		
LOCATION	LAPD	LASD	LBPD	FYTD
Washington St	6	0	0	25
Flower St	6	0	0	15
103rd St	0	0	0	2
Wardlow Rd	0	0	3	10
Pacific Ave.	0	0	1	2
Willowbrook	0	32	0	131
Slauson	3	9	0	28
Firestone	0	6	0	18
Florence	0	16	0	44
Compton	0	14	0	114
Artesia	0	0	0	12
Del Amo	0	7	0	14
Long Beach Blvd	0	0	0	1
TOTAL	15	84	4	416

LEGEND Los Angeles Police Department Los Angeles County Sheriff's Department Long Beach Police Department

GREEN LINE

ATTACHMENT B

REPORTED CRIME						
CRIMES AGAINST PERSONS	LAPD	LASD	FYTD			
Homicide	0	0	0			
Rape	0	0	0			
Robbery	1	6	18			
Aggravated Assault	0	3	6			
Aggravated Assault on Operator	0	0	0			
Battery	0	1	17			
Battery Rail Operator	0	0	0			
Sex Offenses	0	0	2			
SUB-TOTAL	1	10	43			
CRIMES AGAINST PROPERTY	LAPD	LASD	FYTD			
Burglary	0	0	0			
Larceny	1	0	7			
Bike Theft	0	1	1			
Motor Vehicle Theft	0	0	0			
Arson	0	0	0			
Vandalism	0	0	3			
SUB-TOTAL	1	1	11			
CRIMES AGAINST SOCIETY	LAPD	LASD	FYTD			
Weapons	0	2	8			
Narcotics	0	1	11			
Trespassing	0	1	1			
SUB-TOTAL	0	4	20			
TOTAL	2	15	74			

CRIMES PER STATION						
STATION	CRIMES AGAINST PERSONS	CRIMES AGAINST PROPERTY	CRIMES AGAINST SOCIETY	FYTD		
Redondo Beach	0	0	1	3		
Douglas	0	0	0	0		
El Segundo	0	0	0	1		
Mariposa	1	0	0	1		
Aviation/LAX	0	1	0	1		
Hawthorne/Lennox	1	0	0	2		
Crenshaw	2	0	0	7		
Vermont/Athens	0	0	0	6		
Harbor Fwy	0	0	0	3		
Avalon	1	0	0	4		
Willowbrook/Rosa Parks	4	1	0	23		
Long Beach Bl	1	0	2	11		
Lakewood BI	1	0	0	7		
Norwalk	0	0	1	7		
Total	11	2	4	76		

ARRESTS							
AGENCY LAPD LASD FYTD							
Felony	1	5	27				
Misdemeanor	0	50	164				
TOTAL	1	55	191				

CITATIONS			
AGENCY	LAPD	LASD	FYTD
Other Citations	7	60	228
Vehicle Code Citations	2	2	57
TOTAL	9	62	285

CALLS FOR SERVICE			
AGENCY	LAPD	LASD	FYTD
Routine	2	89	389
Priority	12	86	358
Emergency	2	14	51
TOTAL	16	189	798

DISPATCHED VS. PROACTIVE			
AGENCY LAPD LASD			
Dispatched	18%	4%	
Proactive	82%	96%	
TOTAL	100%	100%	

PERCENTAGE OF TIME SPENT ON THE RAIL SYSTEM			
Green Line-LAPD	90%		
Green Line-LASD 83%			

LEGEND
Los Angeles Police Department
Los Angeles County Sheriff's Department

EXPO LINE

ATTACHMENT B

MONTHLY UPDATE ON TRANSIT POLICING PERFORMANCE - OCTOBER 2019

REPORTED CRIME				
CRIMES AGAINST PERSONS	LAPD	LASD	FYTD	
Homicide	0	0	0	
Rape	0	0	0	
Robbery	7	2	12	
Aggravated Assault	1	0	6	
Aggravated Assault on Operator	0	0	0	
Battery	3	0	20	
Battery Rail Operator	0	0	0	
Sex Offenses	0	0	4	
SUB-TOTAL	11	2	42	
CRIMES AGAINST PROPERTY	LAPD	LASD	FYTD	
Burglary	0	0	1	
Larceny	4	0	32	
Bike Theft	2	1	11	
Motor Vehicle Theft	0	0	0	
Arson	0	0	0	
Vandalism	1	0	2	
SUB-TOTAL	7	1	46	
CRIMES AGAINST SOCIETY	LAPD	LASD	FYTD	
Weapons	0	1	2	
Narcotics	0	0	0	
Trespassing	2	0	3	
SUB-TOTAL	2	1	5	
TOTAL	20	4	93	

CRIMES PER STATION				
STATION	CRIMES AGAINST PERSONS	CRIMES AGAINST PROPERTY	CRIMES AGAINST SOCIETY	FYTD
7th St/Metro Ctr	1	0	0	3
Pico	0	0	0	0
LATTC/Ortho Institute	0	0	0	18
Jefferson/USC	0	0	0	4
Expo Park/USC	0	0	1	3
Expo/Vermont	2	1	0	7
Expo/Western	1	0	0	7
Expo/Crenshaw	1	0	0	5
Farmdale	0	0	0	7
Expo/La Brea	2	1	0	9
La Cienega/Jefferson	2	0	0	4
Culver City	1	1	0	5
Palms	2	2	0	4
Westwood/Rancho Park	0	1	0	1
Expo/Sepulveda	0	0	0	4
Expo/Bundy	0	2	1	11
26th St/Bergamot	0	0	0	2
17th St/SMC	1	0	0	2
Downtown Santa Monica	0	0	1	7
Expo Line Rail Yard	0	0	0	0
Total	13	8	3	103

ARRESTS			
AGENCY	LAPD	LASD	FYTD
Felony	2	2	14
Misdemeanor	12	2	43
TOTAL	14	4	57

CITATIONS			
AGENCY	LAPD	LASD	FYTD
Other Citations	15	2	95
Vehicle Code Citations	55	0	101
TOTAL	70	2	196

CALLS FOR SERVICE			
AGENCY	LAPD	LASD	FYTD
Routine	7	52	204
Priority	53	37	329
Emergency	5	1	36
TOTAL	65	90	569

DISPATCHED VS. PROACTIVE			
AGENCY LAPD LASD			
Dispatched	21%	11%	
Proactive	79%	89%	
TOTAL 100% 100%			

PERCENTAGE OF TIME SPENT ON THE RAIL SYSTEM			
Expo Line-LAPD	88%		
Expo Line-LASD 83%			

GRADE CROSSING OPERATIONS						
LOCATION LAPD LASD FYTD						
Exposition Blvd	132	0	365			
Santa Monica	N/A	6	103			
Culver City	N/A	0	4			
TOTAL	132	6	472			

LEGEND Los Angeles Police Department Los Angeles County Sheriff's Department

MONTHLY UPDATE ON TRANSIT POLICING PERFORMANCE - OCTOBER 2019

REPORTED CRIME				
CRIMES AGAINST PERSONS	LAPD	FYTD		
Homicide	0	0		
Rape	0	0		
Robbery	4	13		
Aggravated Assault	1	17		
Aggravated Assault on Operator	0	0		
Battery	19	73		
Battery Rail Operator	0	0		
Sex Offenses	1	8		
SUB-TOTAL	25	111		
CRIMES AGAINST PROPERTY	LAPD	FYTD		
Burglary	0	0		
Larceny	14	48		
Bike Theft	2	6		
Motor Vehicle Theft	0	0		
Arson	0	0		
Vandalism	0	4		
SUB-TOTAL	16	58		
CRIMES AGAINST SOCIETY	LAPD	FYTD		
Weapons	0	0		
Narcotics	0	0		
Trespassing	5	13		
SUB-TOTAL	5	13		
TOTAL	46	182		

CRIMES PER STATION				
STATION	CRIMES AGAINST PERSONS	CRIMES AGAINST PROPERTY	CRIMES AGAINST SOCIETY	FYTD
Union Station	4	3	1	27
Civic Center/Grand Park	2	0	1	3
Pershing Square	1	0	0	14
7th St/Metro Ctr	2	1	0	14
Westlake/MacArthur Park	2	3	0	24
Wilshire/Vermont	1	0	1	14
Wilshire/Normandie	0	0	0	1
Vermont/Beverly	1	1	1	14
Wilshire/Western	1	3	1	9
Vermont/Santa Monica	2	0	0	10
Vermont/Sunset	1	0	0	5
Hollywood/Western	2	0	0	9
Hollywood/Vine	0	1	0	6
Hollywood/Highland	1	2	0	9
Universal City/Studio City	0	1	0	5
North Hollywood	3	1	0	16
Red Line Rail Yard	0	0	0	0
Total	23	16	5	180

ARRESTS				
AGENCY	LAPD	FYTD		
Felony	33	126		
Misdemeanor	100	400		
TOTAL	133	526		

CITATIONS					
AGENCY LAPD FYTD					
Other Citations	649	2,515			
Vehicle Code Citations	250	861			
TOTAL	899	3,376			

CALLS FOR SERVICE						
AGENCY LAPD FYTD						
Routine	13	19				
Priority	65	147				
Emergency	6	13				
TOTAL 84 179						

DISPATCHED VS. PROACTIVE				
AGENCY LAPD				
Dispatched	27%			
Proactive	73%			
TOTAL 100%				

PERCENTAGE OF TIME SPENT O	N THE RAIL SYSTEN
Red Line- LAPD	82%

LEGEND Los Angeles Police Department

MONTHLY UPDATE ON TRANSIT POLICING PERFORMANCE - OCTOBER 2019

REPORTED CRIME					
CRIMES AGAINST PERSONS	LAPD	LASD	FYTD		
Homicide	0	0	0		
Rape	0	1	1		
Robbery	0	0	7		
Aggravated Assault	0	2	6		
Aggravated Assault on Operator	0	0	0		
Battery	3	1	11		
Battery Rail Operator	0	0	0		
Sex Offenses	0	1	2		
SUB-TOTAL	3	5	27		
CRIMES AGAINST PROPERTY	LAPD	LASD	FYTD		
Burglary	0	0	0		
Larceny	2	2	16		
Bike Theft	0	0	5		
Motor Vehicle Theft	0	0	2		
Arson	0	0	0		
Vandalism	0	3	11		
SUB-TOTAL	2	5	34		
CRIMES AGAINST SOCIETY	LAPD	LASD	FYTD		
Weapons	0	0	1		
Narcotics	0	1	5		
Trespassing	0	1	1		
SUB-TOTAL	0	2	7		
TOTAL	5	12	68		

CRIMES PER STATION				
STATION	CRIMES AGAINST PERSONS	CRIMES AGAINST PROPERTY	CRIMES AGAINST SOCIETY	FYTD
APU/Citrus College	0	0	1	4
Azusa Downtown	0	0	0	1
Irwindale	0	1	1	5
Duarte/City of Hope	0	0	0	5
Monrovia	2	0	0	5
Arcadia	1	0	0	1
Sierra Madre Villa	2	0	0	4
Allen	0	0	0	3
Lake	0	0	0	3
Memorial Park	0	1	0	4
Del Mar	0	0	0	1
Fillmore	0	0	0	1
South Pasadena	0	0	0	2
Highland Park	0	0	0	3
Southwest Museum	0	0	0	1
Heritage Square	0	1	0	1
Lincoln/Cypress	0	1	0	2
Chinatown	1	0	0	2
Union Station	0	0	0	2
Little Tokyo/Arts Dist	0	0	0	3
Pico/Aliso	1	0	0	2
Mariachi Plaza	0	0	0	1
Soto	1	0	0	5
Indiana (both LAPD & LASD)	0	2	0	3
Maravilla	0	0	0	1
East LA Civic Ctr	0	1	0	1
Atlantic	0	0	0	2
Total	8	7	2	68 Page 5

ARRESTS					
AGENCY LAPD LASD FYTD					
Felony	2	2	20		
Misdemeanor	5	15	81		
TOTAL	7	17	101		

CITATIONS					
AGENCY LAPD LASD FYTD					
Other Citations	14	23	229		
Vehicle Code Citations	2	2	51		
TOTAL 16 25 280					

CALLS FOR SERVICE			
AGENCY	LAPD	LASD	FYTD
Routine	3	190	543
Priority	20	87	539
Emergency	6	11	66
TOTAL	29	288	1,148

DISPATCHED VS. PROACTIVE		
AGENCY	LAPD	LASD
Dispatched	25%	4%
Proactive	75%	96%
TOTAL	100%	100%

PERCENTAGE OF TIME SPENT ON THE RAIL SYSTEM		
Gold Line-LAPD	89%	
Gold Line-LASD	66%	

GRADE CROSSING OPERATIONS			
LOCATION	LAPD	LASD	FYTD
Marmion Way	78	0	344
Arcadia Station	0	4	47
Irwindale	0	3	11
Monrovia	0	2	28
City of Pasadena	0	31	82
Magnolia Ave	0	0	0
Duarte Station	0	0	6
City Of Azusa	0	5	46
South Pasadena	0	7	59
City Of East LA	0	12	37
Figueroa St	36	0	156
TOTAL GOAL= 10	114	64	816

LEGEND Los Angeles Police Department Los Angeles County Sheriff's Department

ORANGE LINE

ATTACHMENT B

REPORTED CRIME				
CRIMES AGAINST PERSONS	LAPD	FYTD		
Homicide	0	1		
Rape	0	0		
Robbery	1	3		
Aggravated Assault	2	4		
Aggravated Assault on Operator	0	0		
Battery	1	10		
Battery Bus Operator	0	0		
Sex Offenses	0	0		
SUB-TOTAL	4	18		
CRIMES AGAINST PROPERTY	LAPD	FYTD		
Burglary	0	0		
Larceny	3	5		
Bike Theft	0	2		
Motor Vehicle Theft	0	0		
Arson	0	0		
Vandalism	1	2		
SUB-TOTAL	4	9		
CRIMES AGAINST SOCIETY	LAPD	FYTD		
Weapons	0	0		
Narcotics	0	0		
Trespassing	0	0		
SUB-TOTAL	0	0		
TOTAL	8	27		

CRIMES PER STATION				
STATION	CRIMES AGAINST PERSONS	CRIMES AGAINST PROPERTY	CRIMES AGAINST SOCIETY	FYTD
North Hollywood	1	1	0	7
Laurel Canyon	0	0	0	0
Valley College	0	0	0	0
Woodman	0	0	0	0
Van Nuys	1	1	0	4
Sepulveda	0	0	0	0
Woodley	0	0	0	1
Balboa	0	0	0	1
Reseda	0	0	0	1
Tampa	0	0	0	1
Pierce College	2	0	0	2
De Soto	0	0	0	0
Canoga	0	1	0	2
Warner Center	0	0	0	0
Sherman Way	0	1	0	1
Roscoe	0	0	0	1
Nordhoff	0	0	0	2
Chatsworth	0	0	0	4
Total	4	4	0	27

ARRESTS		
AGENCY	LAPD	FYTD
Felony	0	7
Misdemeanor	7	19
TOTAL	7	26

CITATIONS		
AGENCY	LAPD	FYTD
Other Citations	285	902
Vehicle Code Citations	166	773
TOTAL	451	1,675

CALLS FOR SERVICE		
AGENCY	LAPD	FYTD
Routine	4	4
Priority	20	73
Emergency	3	7
TOTAL	27	84

DISPATCHED VS. PROACTIVE		
AGENCY	LAPD	
Dispatched	18%	
Proactive	82%	
TOTAL	100%	

PERCENTAGE OF TIME SPENT ON	THE BUS SYSTEM
Orange Line- LAPD	89%

LEGEND
Los Angeles Police Department

SILVER LINE

ATTACHMENT B

REPORTED CRIME					
CRIMES AGAINST PERSONS	LAPD	LASD	FYTD		
Homicide	0	0	0		
Rape	0	0	0		
Robbery	0	0	0		
Aggravated Assault	0	0	2		
Aggravated Assault on Operator	0	0	0		
Battery	0	0	1		
Battery Bus Operator	0	0	0		
Sex Offenses	0	0	0		
SUB-TOTAL	0	0	3		
CRIMES AGAINST PROPERTY	LAPD	LASD	FYTD		
Burglary	0	0	0		
Larceny	0	0	2		
Bike Theft	0	0	0		
Motor Vehicle Theft	0	0	0		
Arson	0	0	0		
Vandalism	0	0	0		
SUB-TOTAL	0	0	2		
CRIMES AGAINST SOCIETY	LAPD	LASD	FYTD		
Weapons	0	0	0		
Narcotics	0	1	2		
Trespassing	0	0	0		
SUB-TOTAL	0	1	2		
TOTAL	0	1	7		

CRIMES PER STATION						
CRIMES CRIMES CRIMES AGAINST AGAINST AGAINST STATION PERSONS PROPERTY SOCIETY F						
El Monte	0	0	1	2		
Cal State LA	0	0	0	0		
LAC/USC Medical Ctr	0	0	0	0		
Alameda	0	0	0	0		
Downtown	0	0	0	1		
37th St/USC	0	0	0	0		
Slauson	0	0	0	0		
Manchester	0	0	0	0		
Harbor Fwy	0	0	0	1		
Rosecrans	0	0	0	0		
Harbor Gateway Transit Ctr	0	0	0	2		
Carson	0	0	0	0		
PCH	0	0	0	0		
San Pedro/Beacon	0	0	0	1		
Total	0	0	1	7		

ARRESTS						
AGENCY LAPD LASD FYTD						
Felony	1	0	1			
Misdemeanor	10	1	43			
TOTAL	11	1	44			

CITATIONS							
AGENCY LAPD LASD FYTD							
Other Citations 294 0 1,02							
Vehicle Code Citations	307 0						
TOTAL 601 0 2,082							

CALLS FOR SERVICE							
AGENCY LAPD LASD FYTD							
Routine	1	2	9				
Priority	2 1		33				
Emergency	0	0	2				
TOTAL	3	3	44				

DISPATCHED VS. PROACTIVE				
AGENCY LAPD LASD				
Dispatched	15%	1%		
Proactive	85%	99%		
TOTAL	100%	100%		

PERCENTAGE OF TIME SPENT ON THE BUS SYSTEM				
Silver Line- LAPD 90%				
Silver Line- LASD 85%				

LEGEND		
Los Angeles Police Department	Ī	
Los Angeles County Sheriff's Department		
	Ξ	

BUS PATROL

ATTACHMENT B

REPORTED CRIME				
CRIMES AGAINST PERSONS	LAPD	LASD	FYTD	
Homicide	0	0	0	
Rape	0	0	0	
Robbery	4	2	26	
Aggravated Assault	5	3	31	
Aggravated Assault on Operator	0	0	2	
Battery	19	8	101	
Battery Bus Operator	10	0	25	
Sex Offenses	6	0	17	
SUB-TOTAL	44	13	202	
CRIMES AGAINST PROPERTY	LAPD	LASD	FYTD	
Burglary	0	0	0	
Larceny	12	6	80	
Bike Theft	0	1	6	
Motor Vehicle Theft	0	0	0	
Arson	0	0	0	
Vandalism	2	7	20	
SUB-TOTAL	14	14	106	
CRIMES AGAINST SOCIETY	LAPD	LASD	FYTD	
Weapons	0	1	5	
Narcotics	0	17	47	
Transpairs	0	0	4	
Trespassing				
SUB-TOTAL	0	18	56	

LASD's Crimes per Sector			
Sector		FYTD	
Westside	3	6	
San Fernando	2	3	
San Gabriel Valley	5	16	
Gateway Cities	21	53	
South Bay	14	47	
Total	45	125	

LAPD's Crimes per Sector				
Sector		FYTD		
Valley Bureau				
Van Nuys	2	7		
West Valley	0	1		
North Hollywood	2	8		
Foothill	0	0		
Devonshire	0	3		
Mission	0	3		
Topanga	0	2		
Central	Bureau			
Central	12	46		
Rampart	7	15		
Hollenbeck	1	3		
Northeast	1	2		
Newton	5	26		
West Bureau				
Hollywood	1	4		
Wilshire	2	14		
West LA	0	4		
Pacific	0	5		
Olympic	6	22		
Southwe	st Bureau			
Southwest	4	32		
Harbor	2	2		
77th Street	8	26		
Southeast	5	14		
Total	58	239		

ARRESTS					
AGENCY	LAPD	LASD	FYTD		
Felony	0	13	47		
Misdemeanor	6	93	310		
TOTAL	6	106	357		

CITATIONS			
AGENCY	LAPD	LASD	FYTD
Other Citations	18	95	428
Vehicle Code Citations	0	50	166
TOTAL	18	145	594

CALLS FOR SERVICE			
AGENCY	LAPD	LASD	FYTD
Routine	7	130	421
Priority	27	151	711
Emergency	5	17	76
TOTAL	39	298	1,208

DISPATCHED VS. PROACTIVE			
AGENCY	LAPD	LASD	
Dispatched	35%	2%	
Proactive	65%	98%	
TOTAL	100%	100%	

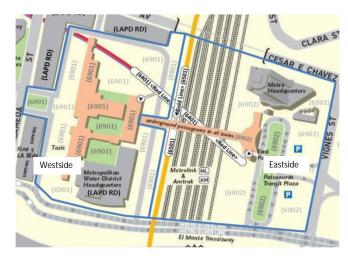
PERCENTAGE OF TIME SPENT ON THE BUS SYSTEM			
LAPD BUS	91%		
LASD BUS	72%		

LEGEND
Los Angeles Police Department
Los Angeles County Sheriff's Department

UNION STATION

ATTACHMENT B

REPORTED CRIME			
CRIMES AGAINST PERSONS	LAPD	FYTD	
Homicide	0	0	
Rape	0	0	
Robbery	1	3	
Aggravated Assault	1	6	
Aggravated Assault on Operator	0	0	
Battery	1	26	
Battery Rail Operator	0	0	
Sex Offenses	0	4	
SUB-TOTAL	3	39	
CRIMES AGAINST PROPERTY	LAPD	FYTD	
Burglary	0	1	
Larceny	4	21	
Bike Theft	1	2	
Motor Vehicle Theft	0	0	
Arson	0	0	
Vandalism	0	2	
SUB-TOTAL	5	26	
CRIMES AGAINST SOCIETY	LAPD	FYTD	
Weapons	0	0	
Narcotics	0	0	
Trespassing	3	13	
SUB-TOTAL	3	13	
TOTAL	11	78	



ARRESTS			
AGENCY	LAPD	FYTD	
Felony	2	14	
Misdemeanor	8	56	
TOTAL	10	70	

CITATIONS		
AGENCY	LAPD	FYTD
Other Citations	10	85
Vehicle Code Citations	2	58
TOTAL	12	143

CALLS FOR SERVICE			
AGENCY	LAPD	FYTD	
Routine	13	38	
Priority	33	172	
Emergency	3	10	
TOTAL	49	220	

DISPATCHED VS. PROACTIVE		
AGENCY	LAPD	
Dispatched	21%	
Proactive	79%	
TOTAL	100%	

RCENTAGE OF TIME SPENT AT UNION STATI		
LOCATION	LAPD	
Union Station	88%	

LEGEND	
Los Angeles Police Department	

MONTHLY UPDATE ON TRANSIT POLICING PERFORMANCE - NOVEMBER 2019

REPORTED CRIME					
CRIMES AGAINST PERSONS	LAPD	LASD	LBPD	FYTD	
Homicide	0	0	0	0	
Rape	1	0	0	1	
Robbery	2	5	0	16	
Aggravated Assault	0	0	0	6	
Aggravated Assault on Operator	0	0	0	0	
Battery	2	1	0	23	
Battery Rail Operator	0	0	0	0	
Sex Offenses	0	0	0	3	
SUB-TOTAL	5	6	0	49	
CRIMES AGAINST PROPERTY	LAPD	LASD	LBPD	FYTD	
Burglary	0	0	0	1	
Larceny	1	1	0	12	
Bike Theft	0	0	0	0	
Motor Vehicle Theft	0	0	0	2	
Arson	0	0	0	0	
Vandalism	0	4	0	11	
Other	0	0	0	0	
SUB-TOTAL	1	5	0	26	
CRIMES AGAINST SOCIETY	LAPD	LASD	LBPD	FYTD	
Weapons	0	2	0	11	
Narcotics	0	8	2	34	
Trespassing	1	2	0	9	
SUB-TOTAL	1	12	2	54	
TOTAL	7	23	2	129	

CF	RIMES PER S	TATION			
STATION	CRIMES AGAINST PERSONS	CRIMES AGAINST PROPERTY	CRIMES AGAINST SOCIETY	FYTD	
7th St/Metro Ctr	1	0	0	7	
Pico	2	0	0	2	
Grand/LATTC	0	0	0	0	
San Pedro St	0	0	0	0	
Washington	0	1	1	3	
Vernon	0	0	0	1	
Slauson	0	0	0	8	
Florence	3	4	0	12	
Firestone	1	0	2	5	
103rd St/Watts Towers	2	0	0	2	
Willowbrook/Rosa Parks	1	1	7	28	
Compton	1	0	1	26	
Artesia	0	0	2	10	
Del Amo	0	0	0	2	
Wardlow	0	0	0	1	
Willow St	0	0	1	7	
PCH	0	0	0	4	
Anaheim St	0	0	0	2	
5th St	0	0	0	1	
1st St	0	0	0	2	
Downtown Long Beach	0	0	1	5	
Pacific Av	0	0	0	1	
Blue Line Rail Yard	0	0	0	0	
Total	11	6	15	129	

ARRESTS							
AGENCY LAPD LASD LBPD FYT							
Felony	3	5	5	122			
Misdemeanor	9	58	47	455			
TOTAL	12	63	52	577			

CITATIONS						
AGENCY LAPD LASD LBPD FYTD						
Other Citations	982	83	30	6,693		
Vehicle Code Citations	751	9	176	5,455		
TOTAL	1,733	92	206	12,148		

CALLS FOR SERVICE							
AGENCY LAPD LASD LBPD FYT							
Routine	10	52	5	361			
Priority	18	70	39	526			
Emergency	1	12	13	133			
TOTAL 29 134 57 1,020							
	-			,			

DISPATCHED VS. PROACTIVE						
AGENCY	LAPD LASD LBPD					
Dispatched	19%	3%	3%			
Proactive	81%	97%	97%			
TOTAL	100%	100%	100%			

PERCENTAGE OF TIME ON THE RAIL SYSTEM				
Blue Line-LAPD 90%				
Blue Line-LASD 69%				
Blue Line-LBPD 70%				

GRADE CROSSING OPERATIONS					
LOCATION	LAPD	LASD	LBPD	FYTD	
Washington St	30	0	0	55	
Flower St	11	0	0	26	
103rd St	0	0	0	2	
Wardlow Rd	0	0	1	11	
Pacific Ave.	0	0	0	2	
Willowbrook	0	28	0	159	
Slauson	0	0	0	28	
Firestone	0	4	0	22	
Florence	0	8	0	52	
Compton	0	9	0	123	
Artesia	0	4	0	16	
Del Amo	0	4	0	18	
Long Beach Blvd	7	0	0	8	
TOTAL	48	57	1	522	

LEGEND Los Angeles Police Department Los Angeles County Sheriff's Department Long Beach Police Department

GREEN LINE

ATTACHMENT B

REPORTED CRIME						
CRIMES AGAINST PERSONS	LAPD	LASD	FYTD			
Homicide	0	0	0			
Rape	0	1	1			
Robbery	0	2	20			
Aggravated Assault	1	0	7			
Aggravated Assault on Operator	0	0	0			
Battery	1	4	22			
Battery Rail Operator	0	0	0			
Sex Offenses	0	0	2			
SUB-TOTAL	2	7	52			
CRIMES AGAINST PROPERTY	LAPD	LASD	FYTD			
Burglary	0	1	1			
Larceny	2	1	10			
Bike Theft	0	0	1			
Motor Vehicle Theft	0	1	1			
Arson	0	0	0			
Vandalism	0	1	4			
SUB-TOTAL	2	4	17			
CRIMES AGAINST SOCIETY	LAPD	LASD	FYTD			
Weapons	0	1	9			
Narcotics	0	2	13			
Trespassing	0	0	1			
SUB-TOTAL	0	3	23			
TOTAL	4	14	92			

CRIMES PER STATION					
STATION	CRIMES AGAINST PERSONS	CRIMES AGAINST PROPERTY	CRIMES AGAINST SOCIETY	FYTD	
Redondo Beach	0	0	0	3	
Douglas	0	0	0	0	
El Segundo	2	0	0	3	
Mariposa	0	0	0	1	
Aviation/LAX	0	0	0	1	
Hawthorne/Lennox	2	0	0	4	
Crenshaw	0	1	0	8	
Vermont/Athens	0	0	0	6	
Harbor Fwy	2	0	0	5	
Avalon	2	0	0	6	
Willowbrook/Rosa Parks	0	0	1	24	
Long Beach Bl	2	1	2	16	
Lakewood Bl	0	1	0	8	
Norwalk	1	1	0	9	
Total	11	4	3	94	

ARRESTS						
AGENCY LAPD LASD FYTD						
Felony	0	7	34			
Misdemeanor	1	31	196			
TOTAL	1	38	230			

CITATIONS						
AGENCY LAPD LASD FYTD						
Other Citations	1	32	261			
Vehicle Code Citations	1	2	60			
TOTAL	2	34	321			

CALLS FOR SERVICE			
AGENCY	LAPD	LASD	FYTD
Routine	3	91	483
Priority	6	71	435
Emergency	0	12	63
TOTAL	9	174	981

DISPATCHED VS. PROACTIVE				
AGENCY LAPD LASD				
Dispatched	19%	4%		
Proactive	81%	96%		
TOTAL 100% 100%				

PERCENTAGE OF TIME SPENT ON THE RAIL SYSTEM			
Green Line-LAPD 89%			
Green Line-LASD	85%		

LEGEND	
Los Angeles Police Department	
Los Angeles County Sheriff's Department	

MONTHLY UPDATE ON TRANSIT POLICING PERFORMANCE - NOVEMBER 2019

REPORTED CRIME					
CRIMES AGAINST PERSONS	LAPD	LASD	FYTD		
Homicide	0	0	0		
Rape	0	0	0		
Robbery	2	0	14		
Aggravated Assault	0	0	6		
Aggravated Assault on Operator	0	0	0		
Battery	3	2	25		
Battery Rail Operator	0	0	0		
Sex Offenses	1	0	5		
SUB-TOTAL	6	2	50		
CRIMES AGAINST PROPERTY	LAPD	LASD	FYTD		
Burglary	0	0	1		
Larceny	8	0	40		
Bike Theft	2	1	14		
Motor Vehicle Theft	0	0	0		
Arson	0	0	0		
Vandalism	0	0	2		
SUB-TOTAL	10	1	57		
CRIMES AGAINST SOCIETY	LAPD	LASD	FYTD		
Weapons	0	0	2		
Narcotics	0	0	0		
Trespassing	1	0	4		
SUB-TOTAL	1	0	6		
TOTAL	17	3	113		

CRIMES PER STATION				
STATION	CRIMES AGAINST PERSONS	CRIMES AGAINST PROPERTY	CRIMES AGAINST SOCIETY	FYTD
7th St/Metro Ctr	2	0	1	6
Pico	0	0	0	0
LATTC/Ortho Institute	0	0	0	18
Jefferson/USC	1	1	0	6
Expo Park/USC	0	1	0	4
Expo/Vermont	0	1	0	8
Expo/Western	1	2	0	10
Expo/Crenshaw	0	2	0	7
Farmdale	2	0	0	9
Expo/La Brea	0	1	0	10
La Cienega/Jefferson	0	1	0	5
Culver City	1	1	0	7
Palms	0	0	0	4
Westwood/Rancho Park	0	0	0	1
Expo/Sepulveda	0	0	0	4
Expo/Bundy	0	1	0	12
26th St/Bergamot	0	0	0	2
17th St/SMC	1	0	0	3
Downtown Santa Monica	0	0	0	7
Expo Line Rail Yard	0	0	0	0
Total	8	11	1	123

ARRESTS					
AGENCY LAPD LASD FYTD					
Felony	2	0	16		
Misdemeanor	8	9	60		
TOTAL	10	9	76		

CITATIONS					
AGENCY LAPD LASD FYTD					
Other Citations	18	18	131		
Vehicle Code Citations	6	0	107		
TOTAL 24 18 238					

CALLS FOR SERVICE			
AGENCY	LAPD	LASD	FYTD
Routine	27	81	312
Priority	39	24	392
Emergency	4	2	42
TOTAL	70	107	746

DISPATCHED VS. PROACTIVE				
AGENCY LAPD LASD				
Dispatched	20%	14%		
Proactive	80% 86%			
TOTAL 100% 100%				

PERCENTAGE OF TIME SPENT ON THE RAIL SYSTEM				
Expo Line-LAPD 88%				
Expo Line-LASD 89%				

GRADE CROSSING OPERATIONS					
LOCATION LAPD LASD FYTD					
Exposition Blvd	140	0	505		
Santa Monica	0	1	104		
Culver City	0	0	4		
TOTAL	140	1	613		

LEGEND Los Angeles Police Department Los Angeles County Sheriff's Department

MONTHLY UPDATE ON TRANSIT POLICING PERFORMANCE - NOVEMBER 2019

REPORTED CRIME				
CRIMES AGAINST PERSONS	LAPD	FYTD		
Homicide	0	0		
Rape	0	0		
Robbery	3	16		
Aggravated Assault	1	18		
Aggravated Assault on Operator	0	0		
Battery	13	86		
Battery Rail Operator	0	0		
Sex Offenses	2	10		
SUB-TOTAL	19	130		
CRIMES AGAINST PROPERTY	LAPD	FYTD		
Burglary	0	0		
Larceny	15	63		
Bike Theft	0	6		
Motor Vehicle Theft	0	0		
Arson	0	0		
Vandalism	1	5		
SUB-TOTAL	16	74		
CRIMES AGAINST SOCIETY	LAPD	FYTD		
Weapons	0	0		
Narcotics	0	0		
Trespassing	3	16		
SUB-TOTAL	3	16		
TOTAL	38	220		

CRIMES PER STATION				
STATION	CRIMES AGAINST PERSONS	CRIMES AGAINST PROPERTY	CRIMES AGAINST SOCIETY	FYTD
Union Station	5	2	3	37
Civic Center/Grand Park	0	2	0	5
Pershing Square	0	0	0	14
7th St/Metro Ctr	2	3	0	19
Westlake/MacArthur Park	2	1	0	27
Wilshire/Vermont	0	1	0	15
Wilshire/Normandie	1	1	0	3
Vermont/Beverly	0	0	0	14
Wilshire/Western	0	1	0	10
Vermont/Santa Monica	0	0	0	10
Vermont/Sunset	0	0	0	5
Hollywood/Western	0	0	0	9
Hollywood/Vine	3	3	0	12
Hollywood/Highland	3	0	0	12
Universal City/Studio City	1	1	0	7
North Hollywood	2	1	0	19
Red Line Rail Yard	0	0	0	0
Total	19	16	3	218

ARRESTS				
AGENCY	LAPD	FYTD		
Felony	37	163		
Misdemeanor	94	494		
TOTAL	131	657		

CITATIONS			
AGENCY	LAPD	FYTD	
Other Citations	408	2,923	
Vehicle Code Citations	111	972	
TOTAL	519	3,895	

CALLS FOR SERVICE					
AGENCY	Y LAPD FYTD				
Routine	74	87			
Priority	66	131			
Emergency	5	11			
TOTAL	145	229			

DISPATCHED VS. PROACTIVE			
AGENCY LAPD			
Dispatched	36%		
Proactive	64%		
TOTAL 100%			

PERCENTAGE OF TIME SPENT O	N THE RAIL SYSTEN
Red Line- LAPD	85%

LEGEND Los Angeles Police Department

MONTHLY UPDATE ON TRANSIT POLICING PERFORMANCE - NOVEMBER 2019

REPORTED CRIME					
CRIMES AGAINST PERSONS	LAPD	LASD	FYTD		
Homicide	0	0	0		
Rape	0	0	1		
Robbery	0	0	7		
Aggravated Assault	1	1	8		
Aggravated Assault on Operator	0	0	0		
Battery	2	2	15		
Battery Rail Operator	0	0	0		
Sex Offenses	0	0	2		
SUB-TOTAL	3	3	33		
CRIMES AGAINST PROPERTY	LAPD	LASD	FYTD		
Burglary	0	0	0		
Larceny	2	0	18		
Bike Theft	1	0	6		
Motor Vehicle Theft	0	0	2		
Arson	0	0	0		
Vandalism	1	2	14		
SUB-TOTAL	4	2	40		
CRIMES AGAINST SOCIETY	LAPD	LASD	FYTD		
Weapons	0	1	2		
Narcotics	0	0	5		
Trespassing	0	0	1		
SUB-TOTAL	0	1	8		
TOTAL	7	6	81		

CRIMES PER STATION				
STATION	CRIMES AGAINST PERSONS	CRIMES AGAINST PROPERTY	CRIMES AGAINST SOCIETY	FYTD
APU/Citrus College	1	0	0	5
Azusa Downtown	0	0	0	1
Irwindale	0	1	0	6
Duarte/City of Hope	0	0	0	5
Monrovia	0	0	0	5
Arcadia	1	0	0	2
Sierra Madre Villa	0	0	0	4
Allen	1	0	0	4
Lake	0	0	1	4
Memorial Park	0	0	0	4
Del Mar	0	0	0	1
Fillmore	0	0	0	1
South Pasadena	0	0	0	2
Highland Park	1	1	0	5
Southwest Museum	1	1	0	3
Heritage Square	0	0	0	1
Lincoln/Cypress	0	0	0	2
Chinatown	0	0	0	2
Union Station	0	1	0	3
Little Tokyo/Arts Dist	0	1	0	4
Pico/Aliso	0	0	0	2
Mariachi Plaza	1	0	0	2
Soto	0	0	0	5
Indiana (both LAPD & LASD)	0	0	0	3
Maravilla	0	0	0	1
East LA Civic Ctr	0	1	0	2
Atlantic	0	0	0	2
Total	6	6	1	81 Page 5

ARRESTS				
AGENCY	LAPD	LASD	FYTD	
Felony	1	5	26	
Misdemeanor	3	9	93	
TOTAL	4	14	119	

CITATIONS					
AGENCY LAPD LASD FYTD					
Other Citations	15	16	260		
Vehicle Code Citations	1	2	54		
TOTAL 16 18 314					

CALLS FOR SERVICE			
AGENCY	LAPD	LASD	FYTD
Routine	13	177	733
Priority	16	84	639
Emergency	2	16	84
TOTAL	31	277	1,456

DISPATCHED VS. PROACTIVE					
AGENCY LAPD LASD					
Dispatched	14%	4%			
Proactive	86%	96%			
TOTAL	100%	100%			

PERCENTAGE OF TIME SPENT ON THE RAIL SYSTEM				
Gold Line-LAPD 90%				
Gold Line-LASD 75%				

GRADE CROSSING OPERATIONS							
LOCATION LAPD LASD FYTI							
Marmion Way	81	0	425				
Arcadia Station	0	1	48				
Irwindale	0	4	15				
Monrovia	0	1	29				
City of Pasadena	0	22	104				
Magnolia Ave	0	0	0				
Duarte Station	0	0	6				
City Of Azusa	0	13	59				
South Pasadena	0	4	63				
City Of East LA	0	2	39				
Figueroa St	44	0	200				
TOTAL GOAL= 10	125	47	988				

LEGEND Los Angeles Police Department Los Angeles County Sheriff's Department

ORANGE LINE

ATTACHMENT B

MONTHLY UPDATE ON TRANSIT POLICING PERFORMANCE - NOVEMBER 2019

REPORTED CRIME					
CRIMES AGAINST PERSONS	LAPD	FYTD			
Homicide	0	1			
Rape	0	0			
Robbery	1	4			
Aggravated Assault	1	5			
Aggravated Assault on Operator	0	0			
Battery	1	11			
Battery Bus Operator	0	0			
Sex Offenses	0	0			
SUB-TOTAL	3	21			
CRIMES AGAINST PROPERTY	LAPD	FYTD			
Burglary	0	0			
Larceny	0	5			
Bike Theft	0	2			
Motor Vehicle Theft	0	0			
Arson	0	0			
Vandalism	0	2			
SUB-TOTAL	0	9			
CRIMES AGAINST SOCIETY	LAPD	FYTD			
Weapons	0	0			
Narcotics	0	0			
Trespassing	0	0			
SUB-TOTAL	0	0			
TOTAL	3	30			

CRIMES PER STATION					
STATION	CRIMES AGAINST PERSONS	CRIMES AGAINST PROPERTY	CRIMES AGAINST SOCIETY	FYTD	
North Hollywood	0	0	0	7	
Laurel Canyon	0	0	0	0	
Valley College	0	0	0	0	
Woodman	0	0	0	0	
Van Nuys	1	0	0	5	
Sepulveda	1	0	0	1	
Woodley	0	0	0	1	
Balboa	1	0	0	2	
Reseda	0	0	0	1	
Tampa	0	0	0	1	
Pierce College	0	0	0	2	
De Soto	0	0	0	0	
Canoga	0	0	0	2	
Warner Center	0	0	0	0	
Sherman Way	0	0	0	1	
Roscoe	0	0	0	1	
Nordhoff	0	0	0	2	
Chatsworth	0	0	0	4	
Total	3	0	0	30	

ARRESTS					
AGENCY LAPD FYTD					
Felony	1	8			
Misdemeanor	1	20			
TOTAL	2	28			

CITATIONS					
AGENCY LAPD FYTE					
Other Citations	250	1,152			
Vehicle Code Citations	208	981			
TOTAL	458	2,133			

CALLS FOR SERVICE					
AGENCY LAPD FYTD					
Routine	7	11			
Priority	16	89			
Emergency	0	7			
TOTAL	23	107			

DISPATCHED VS. PROACTIVE			
AGENCY LAPD			
Dispatched	18%		
Proactive	82%		
TOTAL	100%		

PERCENTAGE OF TIME SPENT ON	THE BUS SYSTEM
Orange Line- LAPD	90%

LEGEND Los Angeles Police Department

SILVER LINE

ATTACHMENT B

REPORTED CRIME						
CRIMES AGAINST PERSONS	LAPD LASD FY					
Homicide	0	0	0			
Rape	0	0	0			
Robbery	1	0	1			
Aggravated Assault	0	0	2			
Aggravated Assault on Operator	0	0	0			
Battery	0	0	1			
Battery Bus Operator	0	0	0			
Sex Offenses	2	0	2			
SUB-TOTAL	3	0	6			
CRIMES AGAINST PROPERTY	LAPD	LASD	FYTD			
Burglary	0	0	0			
Larceny	0	0	2			
Bike Theft	0	0	0			
Motor Vehicle Theft	0	0	0			
Arson	0	0	0			
Vandalism	0	0	0			
SUB-TOTAL	0	0	2			
CRIMES AGAINST SOCIETY	LAPD	LASD	FYTD			
Weapons	0	0	0			
Narcotics	0	0	2			
Trespassing	0	0	0			
SUB-TOTAL	0	0	2			
TOTAL	3	0	10			

CRIMES PER STATION				
STATION	CRIMES AGAINST PERSONS	CRIMES AGAINST PROPERTY	CRIMES AGAINST SOCIETY	FYTD
El Monte	0	0	0	2
Cal State LA	0	0	0	0
LAC/USC Medical Ctr	0	0	0	0
Alameda	1	0	0	1
Downtown	1	0	0	2
37th St/USC	0	0	0	0
Slauson	0	0	0	0
Manchester	0	0	0	0
Harbor Fwy	0	0	0	1
Rosecrans	1	0	0	1
Harbor Gateway Transit Ctr	0	0	0	2
Carson	0	0	0	0
PCH	0	0	0	0
San Pedro/Beacon	0	0	0	1
Total	3	0	0	10

ARRESTS						
AGENCY LAPD LASD FYTD						
Felony	0	0	1			
Misdemeanor	3	0	46			
TOTAL	3	0	47			

CITATIONS							
AGENCY LAPD LASD FYTD							
Other Citations	307	0	1,330				
Vehicle Code Citations	348	0	1,407				
TOTAL 655 0 2,737							

CALLS FOR SERVICE							
AGENCY LAPD LASD FYTD							
Routine	6	1	16				
Priority	6	0	39				
Emergency	1	0	3				
TOTAL	13	1	58				

DISPATCHED VS. PROACTIVE			
AGENCY LAPD LASD			
Dispatched	16%	0%	
Proactive	84%	100%	
TOTAL	100%	100%	

PERCENTAGE OF TIME SPENT ON THE BUS SYSTEM				
Silver Line- LAPD 90%				
Silver Line- LASD 82%				

LEGEND	
Los Angeles Police Department	Ī
Los Angeles County Sheriff's Department	

BUS PATROL

ATTACHMENT B

REPORTED CRIME								
CRIMES AGAINST PERSONS LAPD LASD FYTD								
Homicide	0	0	0					
Rape	0	0	0					
Robbery	5	0	31					
Aggravated Assault	6	3	40					
Aggravated Assault on Operator	2	0	4					
Battery	20	2	123					
Battery Bus Operator	3	1	29					
Sex Offenses	4	3	24					
SUB-TOTAL	40	9	251					
CRIMES AGAINST PROPERTY	LAPD	LASD	FYTD					
Burglary	0	0	0					
Larceny	13	2	95					
Bike Theft	0	0	6					
Motor Vehicle Theft	0	0	0					
Arson	0	0	0					
Vandalism	2	0	22					
SUB-TOTAL	15	2	123					
CRIMES AGAINST SOCIETY	LAPD	LASD	FYTD					
Weapons	0	4	9					
Narcotics	0	10	57					
Trespassing	0	1	5					
SUB-TOTAL	0	15	71					
TOTAL	55	26	445					

LASD's Crimes per Sector				
Sector FYTD				
Westside	1	7		
San Fernando	2	5		
San Gabriel Valley	2	18		
Gateway Cities	14	67		
South Bay	7	54		
Total	26	151		

LAPD's Crimes per Sector				
Sector		FYTD		
Valley Bureau				
Van Nuys	1	8		
West Valley	0	1		
North Hollywood	1	9		
Foothill	0	0		
Devonshire	0	3		
Mission	0	3		
Topanga	2	4		
Central	Bureau			
Central	11	57		
Rampart	5	20		
Hollenbeck	0	3		
Northeast	1	3		
Newton	3	29		
West I	Bureau			
Hollywood	2	6		
Wilshire	3	17		
West LA	2	6		
Pacific	0	5		
Olympic	6	28		
Southwe	st Bureau			
Southwest	12	44		
Harbor	0	2		
77th Street	6	32		
Southeast	0	14		
Total	55	294		

ARRESTS				
AGENCY	LAPD	LASD	FYTD	
Felony	0	10	57	
Misdemeanor	3	76	389	
TOTAL	3	86	446	

CITATIONS			
AGENCY	LAPD	LASD	FYTD
Other Citations	3	77	508
Vehicle Code Citations	3	35	204
TOTAL	6	112	712

CALLS FOR SERVICE					
AGENCY LAPD LASD FYTD					
Routine	29	111	561		
Priority	9	115	835		
Emergency	4	15	95		
TOTAL	42	241	1,491		

DISPATCHED VS. PROACTIVE				
AGENCY LAPD LASD				
Dispatched	21%	2%		
Proactive	79%	98%		
TOTAL	100%	100%		

PERCENTAGE OF TIME SPENT ON THE BUS SYSTEM				
LAPD BUS 89%				
LASD BUS	75%			

LEGEND
Los Angeles Police Department
Los Angeles County Sheriff's Department

UNION STATION

ATTACHMENT B

REPORTED CRIME				
CRIMES AGAINST PERSONS	LAPD	FYTD		
Homicide	0	0		
Rape	0	0		
Robbery	1	4		
Aggravated Assault	0	6		
Aggravated Assault on Operator	0	0		
Battery	10	36		
Battery Rail Operator	0	0		
Sex Offenses	0	4		
SUB-TOTAL	11	50		
CRIMES AGAINST PROPERTY	LAPD	FYTD		
Burglary	0	1		
Larceny	4	25		
Bike Theft	0	2		
Motor Vehicle Theft	0	0		
Arson	0	0		
Vandalism	0	2		
SUB-TOTAL	4	30		
CRIMES AGAINST SOCIETY	LAPD	FYTD		
Weapons	0	0		
Narcotics	0	0		
Trespassing	4	17		
SUB-TOTAL	4	17		
TOTAL	19	97		



ARRESTS		
AGENCY	LAPD	FYTD
Felony	6	20
Misdemeanor	14	70
TOTAL	20	90

CITATIONS		
AGENCY	LAPD	FYTD
Other Citations	10	95
Vehicle Code Citations	0	58
TOTAL	10	153

CALLS FOR SERVICE		
AGENCY	LAPD	FYTD
Routine	37	75
Priority	35	207
Emergency	1	11
TOTAL	73	293

DISPATCHED VS. PROACTIVE		
AGENCY LAPD		
Dispatched	48%	
Proactive	52%	
TOTAL	100%	

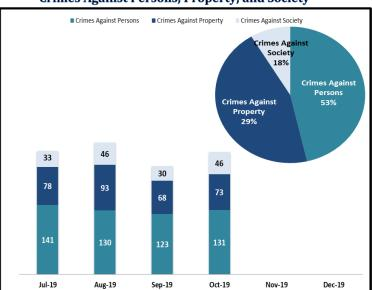
RCENTAGE OF TIME SPENT AT UNION STATI		
LOCATION LAPD		
Union Station	91%	

LEGEND	
Los Angeles Police Department	

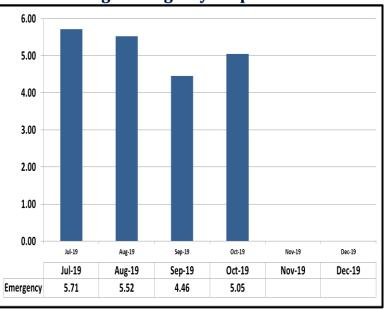
KEY PERFORMANCE INDICATORS OCTOBER 2019

Crimes Against Persons, Property, and Society

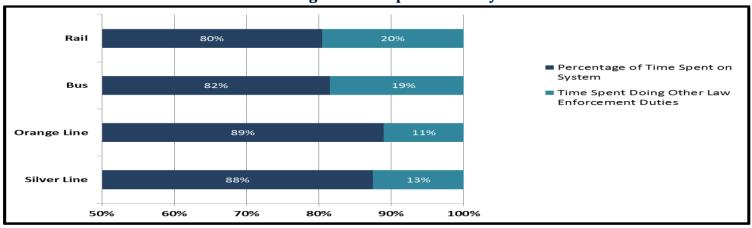




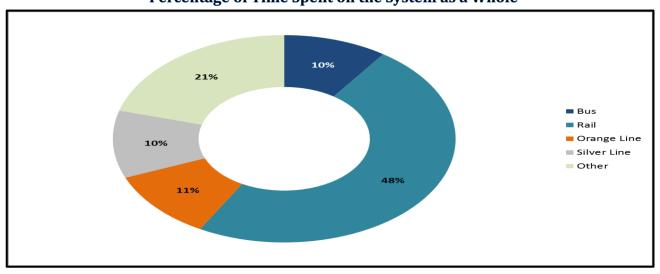
Average Emergency Response Times



Percentage of Time Spent on the System

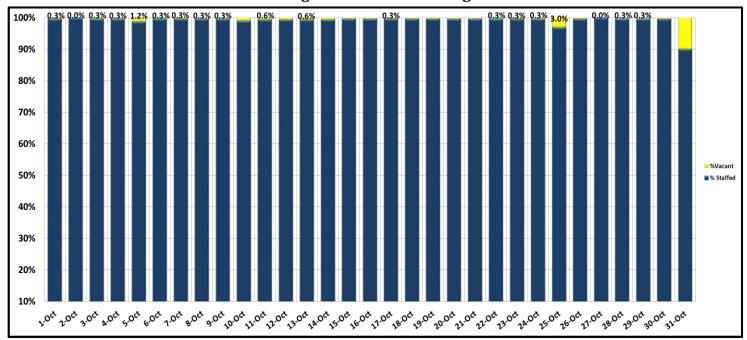


Percentage of Time Spent on the System as a Whole

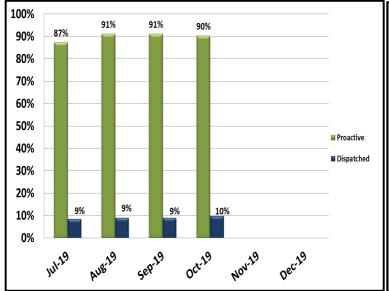


KEY PERFORMANCE INDICATORS OCTOBER 2019

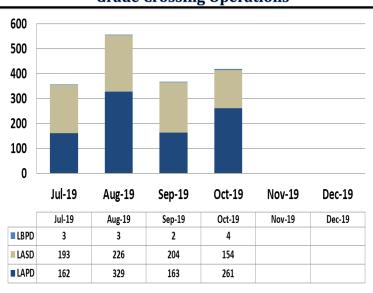
Ratio of Staffing Levels vs Vacant Assignments



Ratio of Proactive vs Dispatched Activity



Grade Crossing Operations

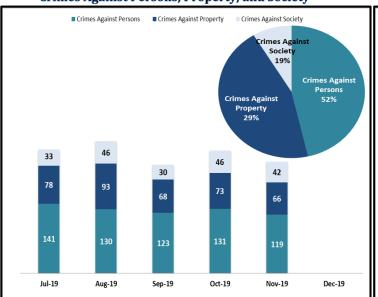


Grade Crossing Operation Locations October:

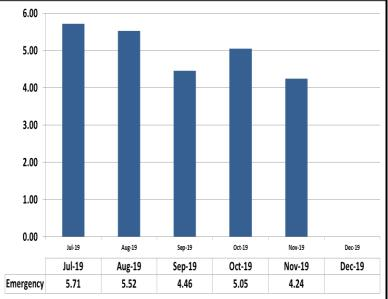
- 1. Blue Line Stations (103)
- 2. Expo Line Stations (138)
- 3. Gold Line Stations (178)

KEY PERFORMANCE INDICATORS NOVEMBER 2019

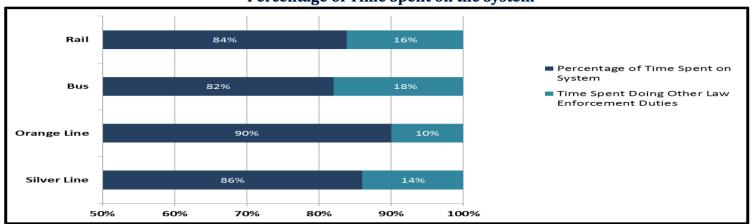
Crimes Against Persons, Property, and Society



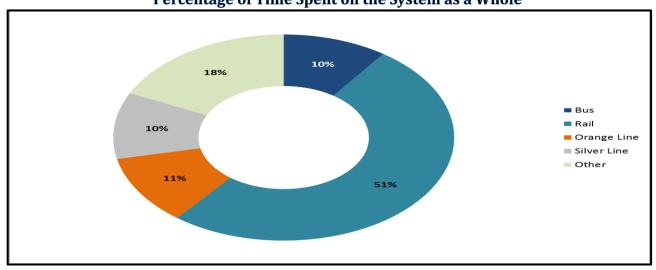
Average Emergency Response Times



Percentage of Time Spent on the System

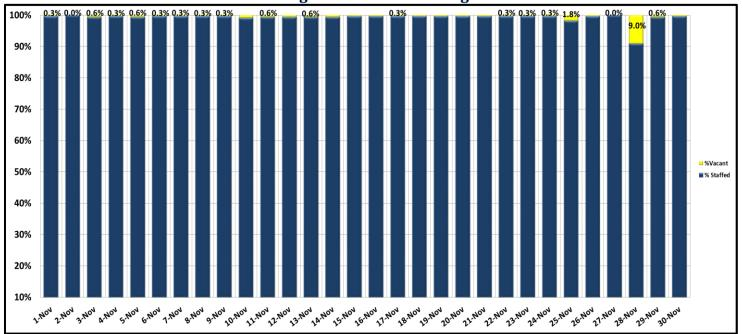


Percentage of Time Spent on the System as a Whole

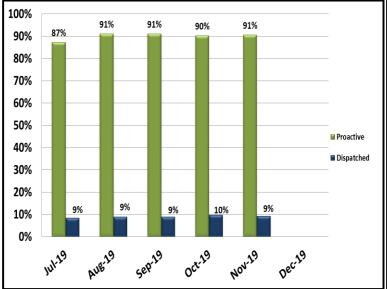


KEY PERFORMANCE INDICATORS NOVEMBER 2019

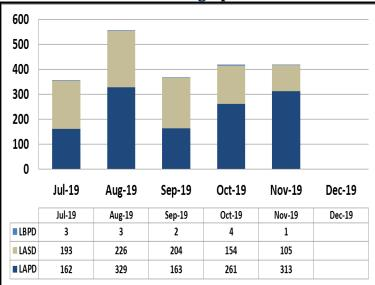
Ratio of Staffing Levels vs Vacant Assignments



Ratio of Proactive vs Dispatched Activity



Grade Crossing Operations



Grade Crossing Operation Locations November:

- 1. Blue Line Stations (106)
- 2. Expo Line Stations (141)
- 3. Gold Line Stations (172)

Transit Police

Monthly Crime Report







Attachment D

	2018	2019
	October	October
CRIMES AGAINST PERSONS		
Homicide	0	0
Rape	0	1
Robbery	24	29
Aggravated Assault	24	20
Aggravated Assault on Operator	1	0
Battery	70	62
Battery Rail Operator	9	10
Sex Offenses	13	9
SUB-TOTAL	141	131
CRIMES AGAINST PROPERTY		
Burglary	2	0
Larceny	60	48
Bike Theft	10	8
Motor Vehicle Theft	0	0
Arson	0	0
Other	1	0
Vandalism	13	17
SUB-TOTAL	86	73
CRIMES AGAINST SOCIETY		
Weapons	2	6
Narcotics	18	27
Trespassing	6	13
SUB-TOTAL	26	46
TOTAL	253	250
ENFORCEMENT FEFORES		
ENFORCEMENT EFFORTS	000	400
Arrests	230	482
Citations	2,021	4,999
Fare Checks	352,123	39,688
Calls for Service	992	1,372



Transit Police

Monthly Crime Report







Attachment D

	2018	2019
	November	November
CRIMES AGAINST PERSONS	November	November
Homicide	1	0
	0	2
Rape	30	22
Robbery	37	14
Aggravated Assault on Operator	2	2
Aggravated Assault on Operator	53	
Battery Beil Operator		63
Battery Rail Operator	10	4 12
Sex Offenses	134	
SUB-TOTAL	134	119
CRIMES AGAINST PROPERTY		
Burglary	2	1
Larceny	107	49
Bike Theft	8	4
Motor Vehicle Theft	1	1
Arson	0	0
Other	2	0
Vandalism	10	11
SUB-TOTAL	130	66
CRIMES AGAINST SOCIETY		
Weapons	4	8
Narcotics	15	22
Trespassing	6	12
SUB-TOTAL	25	42
TOTAL	289	227
ENFORCEMENT EFFORTS		
Arrests	247	448
Citations	1,868	3,903
Fare Checks	253,588	41,653
Calls for Service	967	1,426

