Organizational Charts

July 1, 2022 – June 30, 2023

Organizational Chart is as of 09/06/2022



How to Use Metro's FY23 Organization Chart Book

This book provides charts showing the organization of staffing for every cost center throughout the entire Los Angeles County Metropolitan Transportation Authority. The book is organized as follows:

- First, by each of Metro's Cabinets;
- Second, by function within each Department (Dept); and,
- Third, by cost center within each function within each Department.

Each Cabinet's section in this book opens with a summary of all functions and all positions.

The number of positions and position titles shown in this Organization Chart Book tie directly to the Metro Board of Directors-approved FY23 Budget. Also, any specific positions that appear in more than one cost center in this book have their "home" budgeted cost center indicated in the position title box, in order to avoid double-counting.

We invite you to refer to the Table of Contents to quickly find your desired cabinet, department function, and cost center. Should you have any questions about the content of this book or need additional information, you can email Jeffrey Lopez at LopezJef@metro.net.

Finally, for your reference, positions are labeled as shown below.

Symbol	Description
Named Positions	
[Name]/Vacant Job Title	> Personnel names are provided for any persons in management positions, regardless of their job classification or title. > Vacant management positions are shown as "Vacant"
All Other Positions	
(#) Job Title	> The number in parentheses (#) indicates the total number of FTEs for that job classification. > Non-management vacancies are not separately noted in the organizational charts
Double Lined Boxes	
Name Title	> Managers with direct reports, or of Director level and above are displayed with a double-lined border
Org Hierarchy/Functio	n Boxes
CC/Dept Name CC/Dept #	> Grey boxes indicate a division by organizational hierarchy and/or function

Cabinet	Executive Office	Department	Cost Center	Page #
LACMTA Overv	/iew			1
Agency Board	Authorized FTE's			2
BOARD OF DI	IRECTORS			4
	1000 OFFICE OF	THE BOARD A	DMINISTRATION	
		1100 OFFICE	E OF BOARD ADMINISTRATION	
			1010 BOARD OFFICE	6
			1110 OFFICE OF BOARD ADMINISTRATION	6
			1130 LEGAL SERVICES	6
			2411 POLICY, RESEARCH & LIBRARY SERVICE (PRLS)	6
			6440 RESEARCH & RECORDS INFORMATION MANAGEMENT	6
	1111 ETHICS OF	FICE		
		1101 ETHICS	S OFFICE	
			1120 ETHICS	7
	1299 COUNTY CO	DUNSEL		
		1200 COUNT	TY COUNSEL	
			1210 COUNTY COUNSEL	8
	1399 INSPECTOR	R GENERAL		
		1300 INSPEC	CTOR GENERAL	
			1310 INSPECTOR GENERAL	9
			1311 TRANSIT COURT ADMINISTRATION	9
CHIEF EXECU	JTIVE OFFICE			11
	2000 CHIEF EXEC	CUTIVE OFFICE	E	
		2001 CHIEF	EXECUTIVE OFFICE	
			2010 CHIEF EXECUTIVE OFFICE	13
			2614 HOMELESS OUTREACH AND STRATEGIC PLANNING	14
		2500 MANAC	GEMENT AUDIT SERVICES	
			2510 MANAGEMENT AUDIT	15
CHIEF OF STA	AFF			17
	2800 BOARD REL	ATIONS		
		2401 Board F	Relation, Policy & Research Service	
			2410 BOARD RELATIONS, POLICY & RESEARCH	19
	2810 SUSTAINAE	ILITY POLICY		
		2840 SUSTA	INABILITY POLICY	
			2150 SUSTAINABILITY POLICY	20
	2820 GOVERNME	ENT RELATION	S	
			RNMENT RELATIONS	

Cabinet	Executive Office	Department	Cost Center	Page #
			7130 GOVERNMENT RELATIONS	21
	2830 OFFICE OF	CIVIL RIGHTS,	RACIAL EQUITY & INCLUSION	
		2406 OFFICE	OF CIVIL RIGHTS, RACIAL EQUITY & INCLUSION	
			2011 EQUITY AND RACE	22
			2413 OFFICE OF CIVIL RIGHTS, RACIAL EQUITY & INCLUSION	22
	2850 CHIEF OF S	TAFF ADMINST	FRATION FRATION	
		2403 CHIEF	OF STAFF ADMINISTRATION	
			2015 CHIEF OF STAFF ADMINISTRATIVE	23
CHIEF PEOPLE	OFFICE			25
	2450 HUMAN CAF	PITAL & DEVEL	OPMENT	
		2321 HEAR 8	WELLNESS PROGRAM	
			2311 HEAR AND WELLNESS PROGRAM	27
		2322 TALENT	F ACQUISITION	
			2314 STRATEGIC HIRING	28
			6240 TALENT ACQUISITION	28
		2405 LABOR	/EMPLOYEE RELATIONS AND PENSION & BENEFITS	
			2420 EMPLOYEE & LABOR RELATIONS	29
			5211 PENSION & BENEFITS	30
		2460 EO, CP	0	
			2465 EO, CPO	31
		6001 ADMINI	STRATION SUPPORT & WORKFORCE DATA	
			6010 WORKFORCE SERVICES	32
			6415 MAIL SERVICES	33
			6420 COPY SERVICES	34
		6200 TALEN	Γ DEVELOPMENT	
			6220 TALENT DEVELOPMENT/NEXTGEN	35
	9299 INFORMATI	ON TECHNOLO	OGY SERVICES	
		9200 INFORM	MATION TECHNOLOGY SERVICES	
			3198 INFORMATION SECURITY	36
			9220 OPERATIONS AND SERVICE DELIVERY	36
			3961 TRANSIT OPERATION SYSTEMS	37
			9210 INFORMATION MANAGEMENT	37
			9230 SYSTEMS ARCHITECTURE AND TECHNOLOGY INTEGRATION	38
			9240 ITS PROJECT OFFICE & ADMINISTRATION	39
			9250 DIGITAL STRATEGY AND INNOVATION GROUP	39
CHIEF SAFETY	OFFICE			41

Cabinet	Executive Office	Department	Cost Center	Page #
	3109 SYSTEM SE	CURITY AND I	AW ENFORCEMENT	
		3009 SYSTE	M SECURITY AND LAW ENFORCEMENT	
			2610 SYSTEM SECURITY & LAW ENFORCEMENT	43
			2611 EMERGENCY MANAGEMENT	44
			2612 TRANSIT SECURITY	45
			2613 PHYSICAL SECURITY	46
	9925 RISK/SAFET	TY AND ASSET	MANAGEMENT	
		5300 RISK M	IANAGEMENT	
			5310 RISK MANAGEMENT	47
		6800 SAFET	Y	
			6810 CORPORATE SAFETY	48
		6820 ENTER	PRISE TRANSIT ASSET MANAGEMENT (ETAM)	
			6821 ASSET MANAGEMENT (AM)	49
CUSTOMER	EXPERIENCE OFFICE			51
	7000 COMMUNIC			
		6600 MARKE		
			7140 MARKETING	53
		7007 ART &	COMMUNITY ENRICHMENT	
			7119 ART ASSET MANAGEMENT & CULTURAL PROGRAMMING	54
			7120 ARTS AND DESIGN PROJECT DELIVERY	54
			7121 SIGNAGE AND ENVIRONMENTAL GRAPHIC DESIGN	54
			7122 COMMUNITY EDUCATION AND MOBILITY PROGRAMS	54
		7100 PUBLIC	RELATIONS	
			7110 PUBLIC RELATIONS	55
		7161 COMM	UNITY RELATIONS	
			7160 COMMUNITY RELATIONS	56
	7020 CUSTOMER			
		7003 CUSTO	OMER RELATIONS	
			7170 CUSTOMER RELATIONS	57
		7006 CUSTO	OMER PROGRAMS & SERVICES	
			5420 CUSTOMER PROGRAMS & SERVICES	58
	7030 CUSTOMER			
		7025 CUSTO	OMER EXPERIENCE	
			2012 CUSTOMER EXPERIENCE	59
			7010 EXECUTIVE OFFICE, COMMUNICATIONS	59
			7015 EXECUTIVE OFFICE CUSTOMER EXPERIENCE	59

Cabinet Executive Office Department Cost Center	Page #
OFFICE OF STRATEGIC INNOVATION	61
2035 OFFICE OF EXTRAORDINARY INNOVATION	
2030 OFFICE OF EXTRAORDINARY INNOVATION	0.4
2031 OFFICE OF EXTRAORDINARY INNOVATION	61
OPERATIONS OF THE PROPERTY.	64
SHARED MOBILITY	
2003 CONGESTION REDUCTION DEMONSTRATION PROJECT	20
2220 EXPRESSLANES	68
4540 TDM POLICY & REGIONAL SHARED MOBILITY	69
4740 INTELLIGENT TRANSPORTATION SYSTEMS	70
3014 MICROTRANSIT OPERATIONS	
3595 MICROTRANSIT	71
3355 MOTORIST SERVICES	
3351 SAFE	72
3352 FREEWAY SERVICE PATROL / MIR	73
INFRASTRUCTURE MAINTENANCE AND ENGINEERING	
3045 EXECUTIVE DIRECTOR, MAINTENANCE AND ENGINEERING	
3910 MAINTENANCE AND ENGINEERING ADMINISTRATION	76
3929 OPERATIONS ENGINEERING	77
3300 FACILITIES	
3367 FACILITIES/PROPERTY MAINTENANCE	79
3630 STOPS & ZONES	80
3924 RAIL TRANSIT FACILITIES MAINTENANCE	81
3925 RAIL TRANSIT CUSTODIAL SERVICES	82
6430 BUILDING SERVICES	83
3333 FACILITIES CONTRACTED MAINTENANCE SERVICES	
8370 FACILITIES CONTRACTED MAINTENANCE SERVICES	84
3902 RAIL MAINTENANCE OF WAY & MOW ENGINEERING	
3920 RAIL MOW ADMINISTRATION	86
3922 COMMUNICATIONS SYSTEMS	87
3926 RAIL MOW SIGNAL SYSTEMS	88
3927 RAIL MOW TRACK SYSTEMS	89
3928 RAIL MOW TRACTION POWER SYSTEMS	90
3962 SCADA SYSTEMS ENGINEERING & MAINTENANCE	91
VEHICLE MAINTENANCE AND ENGINEERING	∂ 1
3041 VEHICLE ENGINEERING & ACQUISITION	
JUST VEHICLE LINGHNEENING & ACQUISITION	

Cabinet Executive Office D	epartment Cost Center	Page #
	3042 VEHICLE ENGINEERING & ACQUISITION	94
	3043 RAIL VEHICLE ACQUISITION	95
	3044 RAIL VEHICLE WARRANTY	96
	3047 TRANSIT VEHICLE ENGINEERING	97
	3048 ZEB INFRASTRUCTURE	98
	3320 BUS ACQUISITION	99
	3321 BUS WARRANTY	100
3	364 EXECUTIVE DIRECTOR, MAINTENANCE	
	3250 MAINTENANCE INSTRUCTION	102
	3306 EXECUTIVE DIRECTOR, MAINTENANCE	103
3	365 DIVISION MAINTENANCE	
	3503 MAINTENANCE DIVISION 3	105
	3508 MAINTENANCE DIVISION 8	106
	3513 MAINTENANCE DIVISION 13	107
	3515 MAINTENANCE DIVISION 15	108
	3601 MAINTENANCE DIVISION 1	109
	3609 MAINTENANCE DIVISION 9	110
	3707 MAINTENANCE DIVISION 7	111
	3802 MAINTENANCE DIVISION 2	112
	3805 MAINTENANCE DIVISION 5	113
	3818 MAINTENANCE DIVISION 18	114
3	500 CENTRAL MAINTENANCE	
	3110 FLEET MGMT & SUPPORT SVCS	116
	3120 QUALITY ASSURANCE	117
	3366 CMS	118
	3790 MAINTENANCE ADMINISTRATION	119
	5430 CENTRAL ELECTRONIC MAINTENANCE SHOPS	120
3	903 RAIL FLEET SERVICES MAINTENANCE	
	3941 RAIL FLEET SERVICES MAINTENANCE BLUE LINE	122
	3942 RAIL FLEET SERVICES MAINTENANCE RED LINE	123
	3943 RAIL FLEET SERVICES MAINTENANCE GREEN LINE	124
	3944 RAIL FLEET SERVICES MAINTENANCE GOLD LINE	125
	3947 RAIL FLEET SERVICES MAINTENANCE EXPO LINE	126
	3948 RAIL FLEET SERVICES MONROVIA	127
	3949 RAIL FLEET SERVICES CRENSHAW	128
3	938 EXECUTIVE DIRECTOR, RAIL MAINTENANCE	

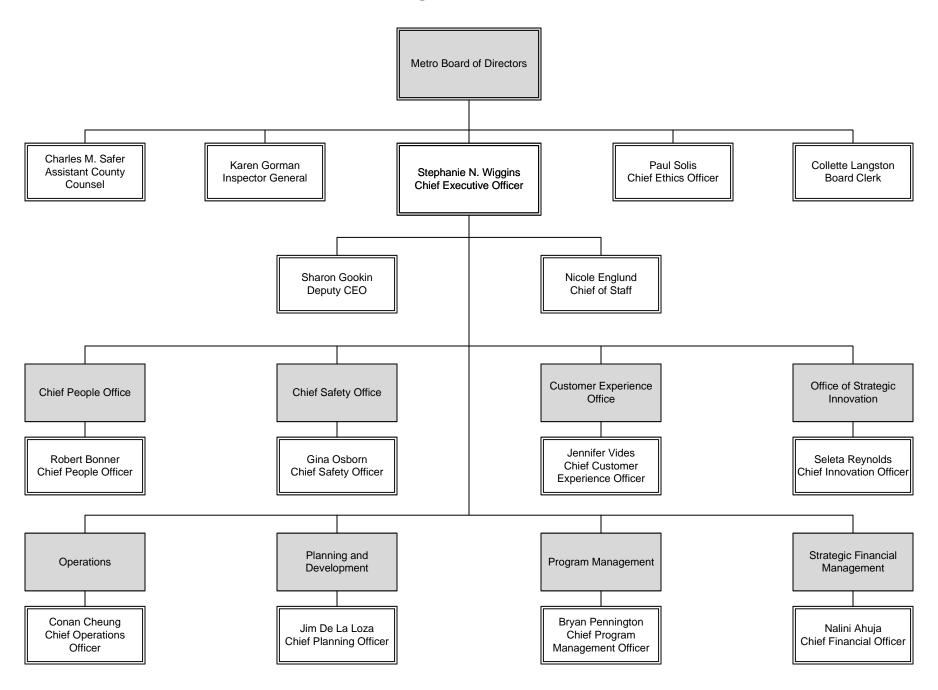
Cabinet	Executive Office Department Cost Center	Page #
	3940 EXECUTIVE DIRECTOR, RAIL MAINTENANCE	129
	3945 RAIL FLEET SERVICES INSTRUCTION	130
	TRANSIT SERVICE DELIVERY	
	3905 RAIL TRANSIT OPS OPERATIONS	
	3952 RAIL TRANSIT OPS BLUE LINE	133
	3953 RAIL TRANSIT OPS GREEN LINE	134
	3954 RAIL TRANSIT OPS RED LINE	135
	3955 RAIL TRANSIT OPS GOLD DIVISION 21	136
	3958 RAIL TRANSIT OPS GOLD LINE DIVISION 24	136
	3959 RAIL TRANSIT OPS EXPO LINE DIVISION 14	137
	3970 RAIL TRANSIT OPS CRENSHAW LINE	138
	3906 EXECUTIVE DIRECTOR, RAIL TRANSPORTATION	
	3950 EXECUTIVE DIRECTOR, RAIL TRANSPORTATION	140
	3932 RAIL OPERATIONS CONTROL	141
	3936 RAIL TRANSIT OPS INSTRUCTION	142
	3231 EXECUTIVE DIRECTOR, TRANSPORTATION	
	3230 BUS OPERATIONS CONTROL	144
	3232 EXECUTIVE DIRECTOR, TRANSPORTATION	145
	3234 VEHICLE OPERATIONS	146
	3240 OPERATIONS CENTRAL INSTRUCTION	147
	3233 DIVISION TRANSPORTATION	
	3201 TRANSPORTATION DIVISION 1	149
	3202 TRANSPORTATION DIVISION 2	150
	3203 TRANSPORTATION DIVISION 3	151
	3205 TRANSPORTATION DIVISION 5	152
	3207 TRANSPORTATION DIVISION 7	153
	3208 TRANSPORTATION DIVISION 8	154
	3209 TRANSPORTATION DIVISION 9	155
	3213 TRANSPORTATION DIVISION 13	156
	3215 TRANSPORTATION DIVISION 15	157
	3218 TRANSPORTATION DIVISION 18	158
	ADMINISTRATION AND DEVELOPMENT	
	3001 EXECUTIVE OFFICE, TRANSIT OPERATIONS	
	3010 EXECUTIVE OFFICE, TRANSIT OPERATIONS	161
	3196 CENTRAL OVERSIGHT AND ANALYSIS	162
	3011 CONTRACT SERVICES	

Cabinet	Executive Office Department	Cost Center	Page #
		3590 CONTRACT SERVICES	163
	3101 WORK	FORCE MANAGEMENT	
		3160 WORKFORCE STAFFING	164
		3161 RETURN TO WORK	165
	3100 SERVI	CE DEVELOPMENT & SCHEDULING	
		3151 SERVICE PLANNING & SCHEDULING	167
		3402 TRANSIT MANAGEMENT SYSTEMS	168
	3103 OPERA	ATIONS LIAISON	
		3140 OPERATIONS LIAISON AND PLANNING	169
PLANNING	AND DEVELOPMENT		171
	4000 OFFICE OF CHIEF PLANN	ING OFFICER	
	4001 EXECU	JTIVE OFFICE COUNTYWIDE PLANNING & DEVELOPMENT	
		4010 EXECUTIVE OFFICE COUNTYWIDE PLANNING & DEVELOPMENT	173
	4002 REAL ESTATE & TRANSIT	ORIENTED COMMUNITIES	
	4800 REAL I	ESTATE	
		4520 UNION STATION OPERATING AND MANAGEMENT	174
		6510 RIGHT-OF-WAY	174
		6520 REAL PROPERTY AND ASSET MANAGEMENT	174
	4801 TRANS	SIT ORIENTED COMMUNITIES	
		2210 JOINT DEVELOPMENT	175
		4510 EXECUTIVE OFFICE REAL ESTATE, TRANSIT ORIENTED COM	175
		4530 TRANSIT ORIENTED COMMUNITIES	175
	4003 MOBILITY CORRIDORS &	TECHNICAL SERVICES	
	4200 LONG	RANGE TRANSPORTATION PLAN	
		4210 LONG RANGE PLANNING ADMINISTRATION	176
		4230 TECHNICAL SERVICES TEAM 1	176
	4300 CONN	ECTIVITY PROGRAMS	
		4240 MOBILITY CORRIDORS TEAM 4	177
		4330 SYSTEMWIDE DESIGN	177
		4340 FIRST/LAST MILE PLANNING	177
		4360 MOBILITY CORRIDORS TEAM 3	177
	4301 MOBIL	ITY CORRIDORS	
		4310 MOBILITY CORRIDORS TEAM 1	177
		4315 EXEC OFFICE, LONG RANGE AND MOBILITY CORRIDORS	177
		4350 SPECIAL PROJECTS	177
		4370 MOBILITY CORRIDORS TEAM 2	177

Cabinet	Executive Office Department Cost Center	Page #
	4004 FINANCIAL PLANNING, PROGRAMMING, & GRANTS	
	4400 GRANTS MANAGEMENT & OVERSIGHT	
	4440 GRANTS MANAGEMENT & OVERSIGHT	178
	4401 FEDERAL/STATE POLICY AND PROGRAMMING	
	4420 FEDERAL/STATE POLICY AND PROGRAMMING	179
	4402 STRATEGIC FINANCIAL PLANNING	
	4410 STRATEGIC FINANCIAL PLANNING	180
	4006 MULTIMODAL INTEGRATED PLANNING	
	4500 TRANSPORTATION DEMAND MANAGEMENT	
	3046 PARKING MANAGEMENT	181
	4320 TDM POLICY & INITIATIVES	181
	4600 MIP - LRTP, GOODS MOVEMENT, REGIONAL RAIL	
	4220 LONG RANGE TRANSPORTATION PLAN TEAM 1	182
	4611 MULTIMODAL INTEGRATED PLANNING	182
	4701 COMPLETE STREETS & HIGHWAYS	
	4710 HIGHWAY CAPITAL	183
	4720 HIGHWAY PROGRAMS A	183
	4730 HIGHWAY PROGRAMS B	183
PROGRAM	1 MANAGEMENT	185
	8000 QUALITY MANAGEMENT	
	8100 QUALITY MANAGEMENT	
	8110 QUALITY ASSURANCE/COMPLIANCE	187
	8020 THIRD PARTY	
	8025 THIRD PARTY	
	8430 THIRD PARTY ADMINISTRATION	188
	8030 ENGINEERING	
	8300 ENGINEERING	
	8320 MAJOR CAPITAL PROJECT ENGINEERING	189
	8330 SYSTEMS ENGINEERING	190
	8050 ENVIRONMENT COMPLIANCE	
	8400 ENVIRONMENT	
	8420 ENVIRONMENT COMPLIANCE	191
	8801 PROGRAM ADMINISTRATION	
	8800 EXECUTIVE OFFICE & FINANCE/ADMINISTRATION	
	8810 EXECUTIVE OFFICE FINANCE/ADMINISTRATION	192
	8040 PROJECT MANAGEMENT	

Cabinet	Executive Office	Department Cost Center	Page #
		8080 CONSTRUCTION MANAGEMENT	
		8010 PROGRAM MANAGEMENT, CONSTRUCTION/ENG	193
		8410 ALTERNATIVE DELIVERY/ CONSTRUCTION MGMT	194
		2402 REGIONAL RAIL	
		2415 REGIONAL RAIL	195
	8601 PROGRAM (CONTROL	
		8600 PROGRAM CONTROL	
		8610 PROGRAM CONTROL	196
STRATEGI	C FINANCIAL MANAGEN	MENT	198
	5602 FINANCE AN	ND BUDGET	
		2004 TAP OPERATIONS	
		3020 TAP	200
		5440 REVENUE COLLECTION	200
		5100 ACCOUNTING	
		5110 ACCOUNTING	201
		5200 TREASURY	
		5210 TREASURY	202
		5600 OFFICE OF MANAGEMENT & BUDGET	
		5610 OFFICE OF MANAGEMENT & BUDGET	203
		4430 LOCAL PROGRAMMING	204
	6900 PROCUREM	MENT & SUPPLY CHAIN MANAGEMENT	
		6300 SUPPLY CHAIN MANAGEMENT	
		6320 ACQUISITION MANAGEMENT SERVICES	205
		6330 INVENTORY MANAGEMENT	206
		6350 LOGISTICS	207
		6715 PROCUREMENT	
		6940 CONTRACT ADMINISTRATION	208
		6906 ADMINISTRATIVE SERVICES	
		6915 EXECUTIVE ADMINISTRATION	209
		6905 EXECUTIVE OFC., PROCUREMENT	
		6925 ADMINISTRATION AND POLICY	210
		6950 CONTRACT SUPPORT/CLIENT SERVICES	
		2514 CONTRACTOR PRE-QUALIFICATION OFFICE	210
		6951 ADMINISTRATIVE BUSINESS SERVICES	210
		6955 DIVERSITY & ECONOMIC OPPORTUNITY	
		2130 DIVERSITY & ECONOMIC OPPORTUNITY	211

Metro Organization Chart



FY23 Metro Board Authorized FTE's

FTEs by Union	Non Contract	ATU	TCU	AFSCME	TEAMS	SMART	Grand Total
Board Of Directors							
County Counsel	3	-	-	-	-	-	3
Ethics Office	7	-	-	ı	-	-	7
Inspector General	23	-	-	ı	-	-	23
Office of Board Administration	23	-	3	-	-	1	26
Board of Directors Total	56	-	3	ı	-	1	59
Chief Executive Office & Chief of Staff	76	-	1	ı	1	ı	76
Chief People Office	188	29	35	4			256
Chief Safety Office	127	-	2	22	191	•	342
Customer Experience Office	164	-	183	12	•	•	359
Office of Strategic Innovation	16	-	•	•	-	•	16
Operations	376	2,492	504	806	-	4,259	8,437
Planning and Development	192	-	•	•	-	-	192
Program Management	283	-	•	•	-	-	283
Strategic Financial Management	340	3	215	18	-	-	576
Grand Total	1,818	2,524	942	862	191	4,259	10,596

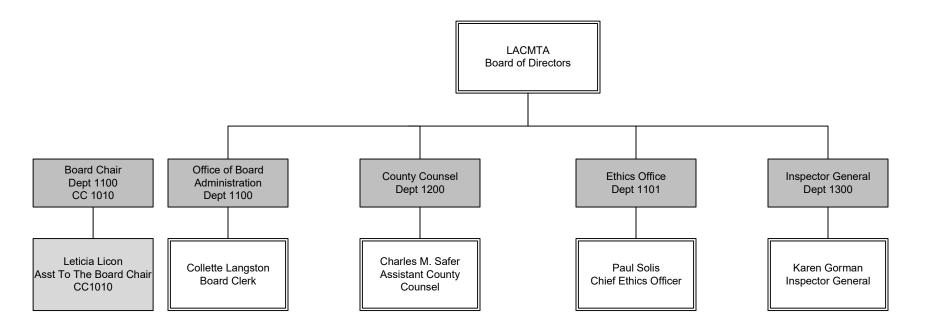
^{*} This table reflects the FY23 Adopted Budget FTEs as Adopted by the Board in June 2022. The total FTEs reflected in this book for each Cabinet may not add up due to recent organizational realignment.

Unions:

- 1. Amalgamated Transit Union (ATU): Represents Metro's specialized technicians, mechanics, service attendants and other similar positions
- 2. Transportation Communications Union (TCU): Represents Metro's clerical and custodial staff
- 3. American Federation of State, County and Municipal Employees (AFSCME): Represents Metro's contract position supervisors
- 4. Teamsters: Represents Metro's Transit Security Officers
- 5. Sheet Metal/Air/Rail/Transportation (SMART): Represents Metro's Bus and Rail operators and schedule makers/checkers

Board of Directors

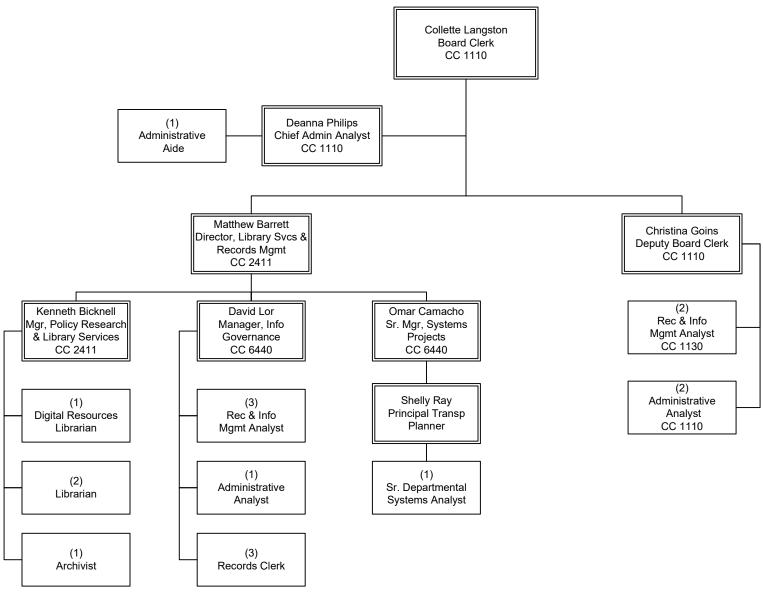
Overview



Board of Directors FTE's						
FTEs by Union	COUNTY COUNSEL	ETHICS OFFICE	INSPECTOR GENERAL	OFFICE OF BOARD ADMINISTRATION	Union Total	
Non-Contract	3	7	23	23	56	
TCU				3	3	
Department Total	3	7	23	26	59	

Office of Board Administration

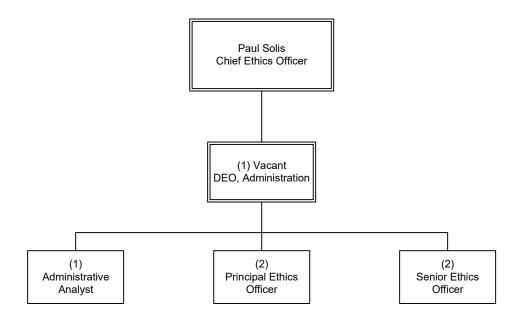
Department 1100 - Cost Centers 1010, 1110, 1130, 2411, 6440



BOARD OF DIRECTORS
Office of Board Administration

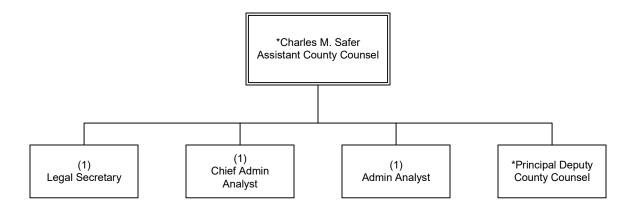
Ethics

Department 1101 - Cost Center 1120



County Counsel

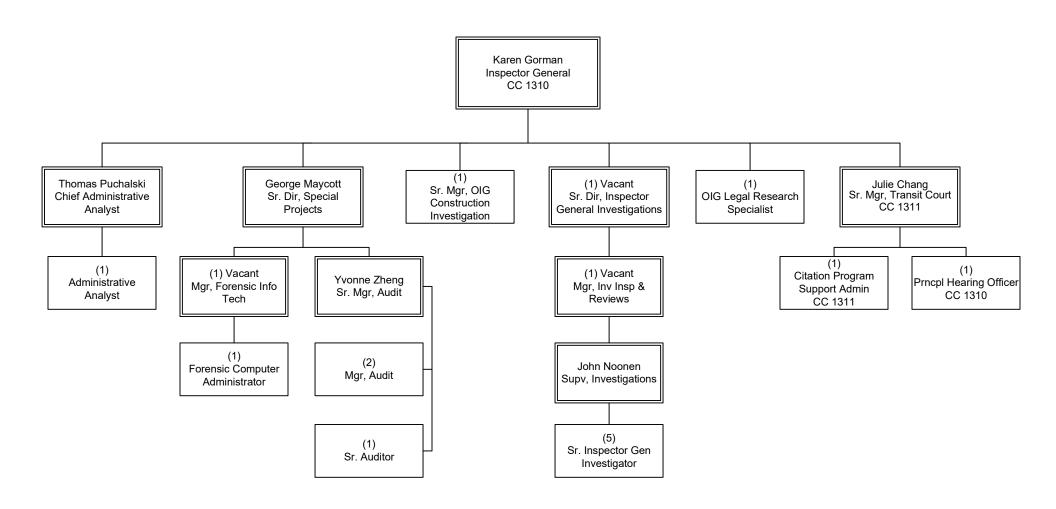
Department 1200 - Cost Center 1210



^{*} Legal staff are contracted LA County employees, not included in FY23 Budgeted FTEs

Inspector General

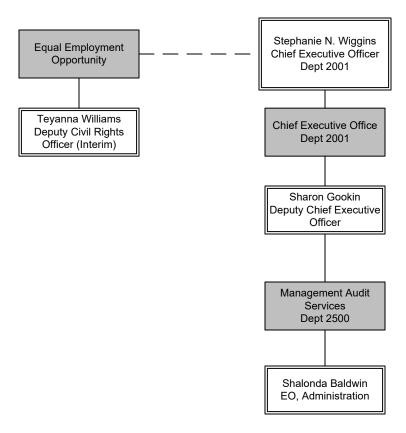
Department 1300 - Cost Centers 1310, 1311



BOARD OF DIRECTORS
Inspector General

Chief Executive Office

Overview

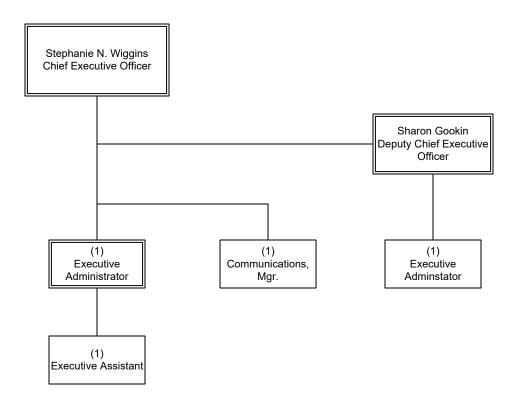


Chief Executive Office FTE's						
FTEs by Union	CHIEF EXECUTIVE OFFICE	MANAGEMENT AUDIT SERVICES	Union Total			
Non-Contract	10	24		34		

^{*} This organization chart reflects an overstatement of three (3) FTEs from the FY23 Adopted Book due to recent organizational realignment.

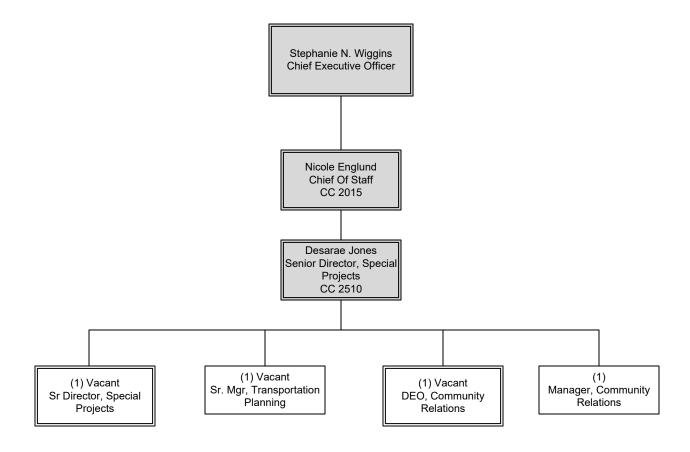
Chief Executive Office

Department 2001 - Cost Center 2010



Homeless Outreach and Strategic Planning

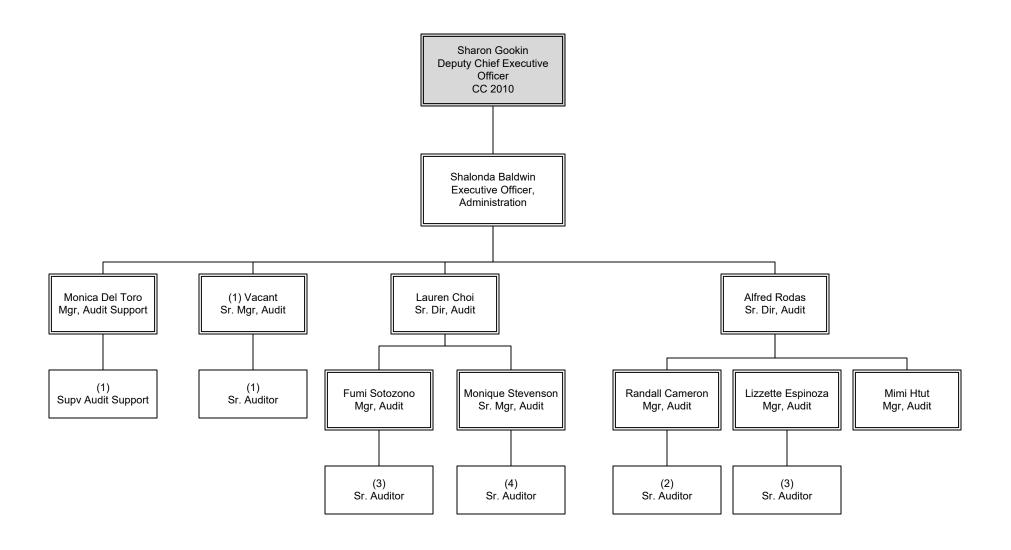
Department 2001 - Cost Center 2614



CHIEF EXECUTIVE OFFICE
Homeless Outreach and Strategic Planning

Management Audit Services

Department 2500 - Cost Center 2510

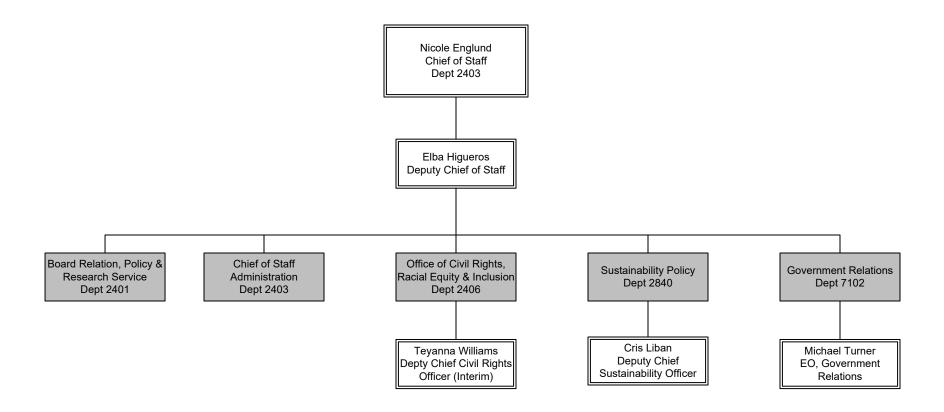


CHIEF EXECUTIVE OFFICE Management Audit Services

CHIEF OF STAFF

Chief of Staff

Overview




Chief of Staff FTE's						
FTEs by Union	s by Union Policy & Research		GOVERNMENT RELATIONS	,		Union Total
Non-Contract	1	10	8	22	5	46

^{*} This organization chart reflects an overstatement of one (1) FTE from the FY23 Adopted Book due to recent organizational realignment.

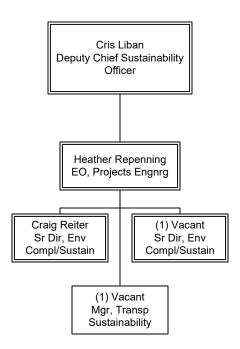
Board Relations

Department 2401 - Cost Center 2410



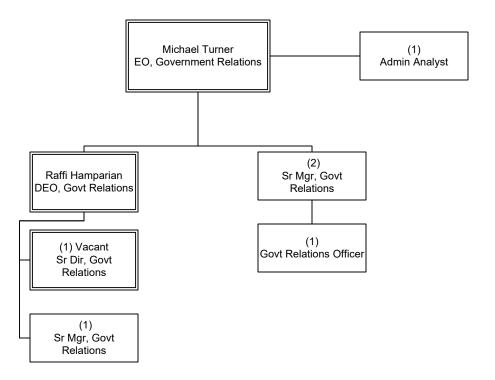
Sustainability Policy

Department 2840 - Cost Center 2150



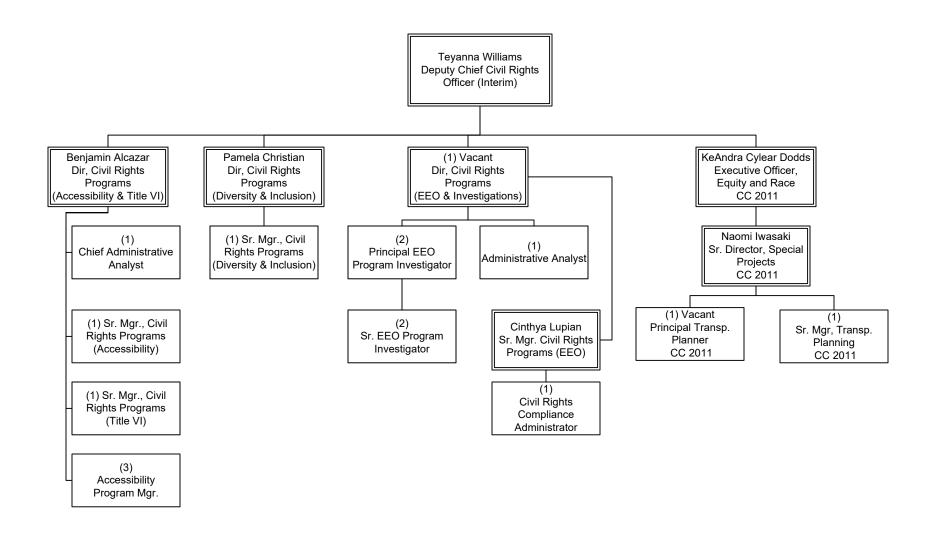
Government Relations

Department 7102 - Cost Center 7130



Office of Civil Rights, Racial Equity & Inclusion

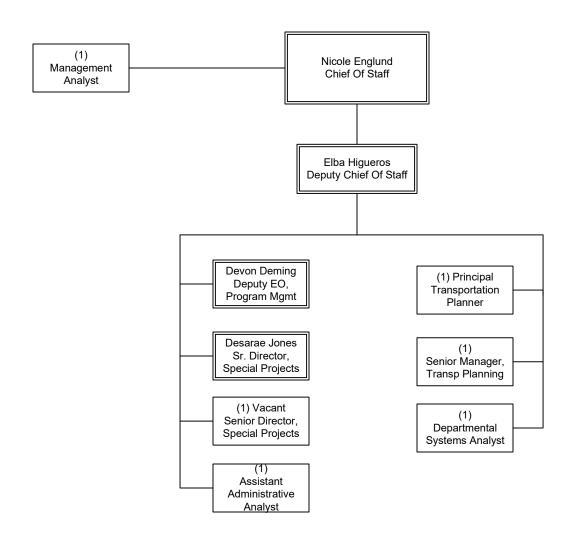
Department 2406 - Cost Centers 2413, 2011



CHIEF OF STAFF
Office of Civil Rights, Racial Equity & Inclusion

Chief of Staff

Department 2403 - Cost Center 2015

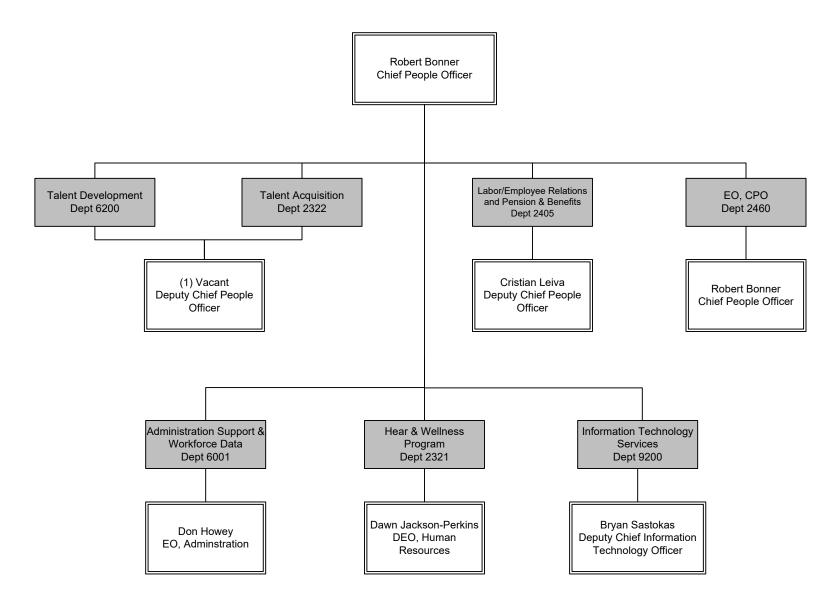


CHIEF OF STAFF
Chief of Staff Administrative

CHIEF PEOPLE OFFICE 24

Chief People Office

Overview

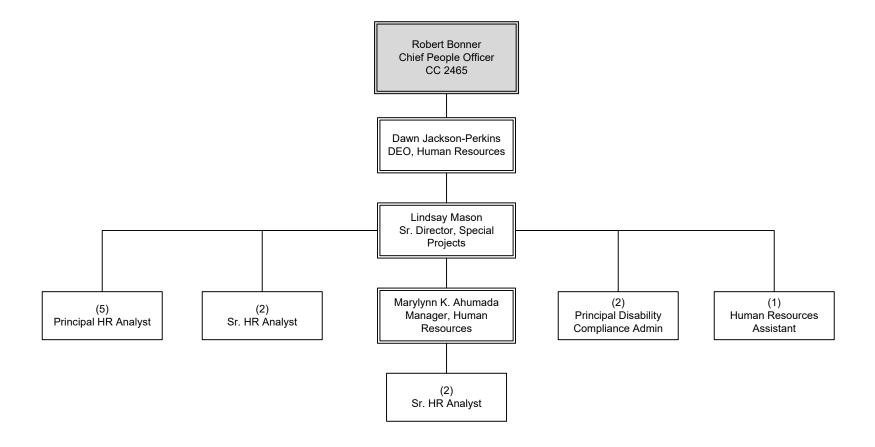


CHIEF PEOPLE OFFICE Overview

Chief People Office FTE's									
FTEs by Union	ADMINISTRATION SUPPORT & WORKFORCE DATA	EO, CPO	HEAR & WELLNESS PROGRAM	INFORMATION TECHNOLOGY SERVICES	LABOR/EMPLOYEE RELATIONS AND PENSION & BENEFITS	TALENT ACQUISITION	TALENT DEVELOPMENT	Union Total	
Non-Contract	19	2	15	78	26	35	13	188	
AFSCME	2	-	-	2	-	-	-	4	
ATU	-	-	-	29	-	-	-	29	
TCU	15	-	-	8	1	11	-	35	
Department Total	36	2	15	117	27	46	13	256	

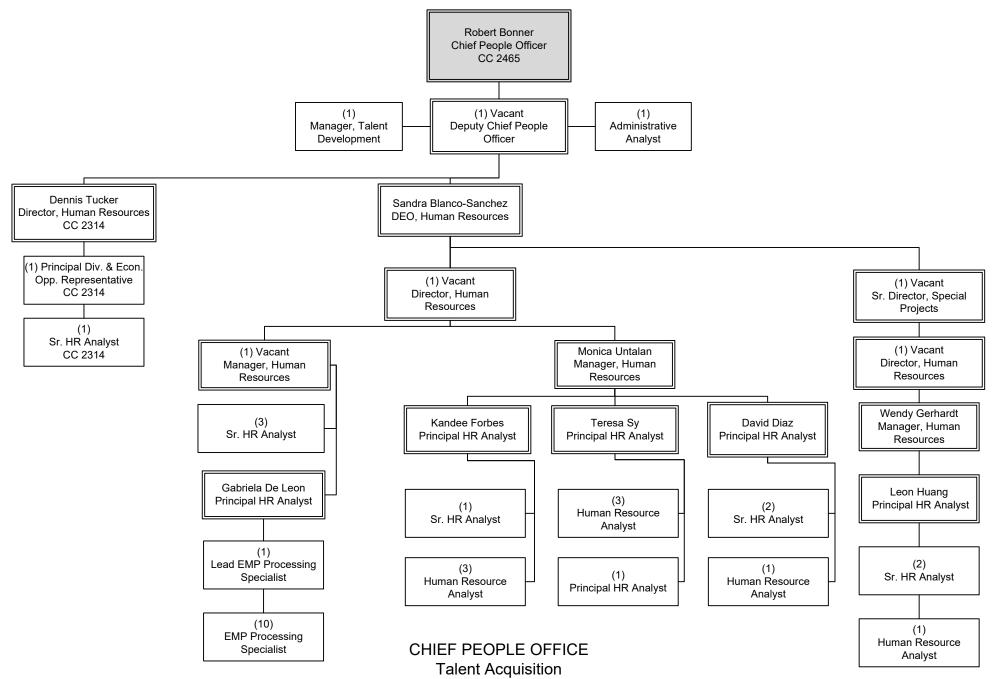
HEAR and Wellness Program

Department 2321 - Cost Center 2311



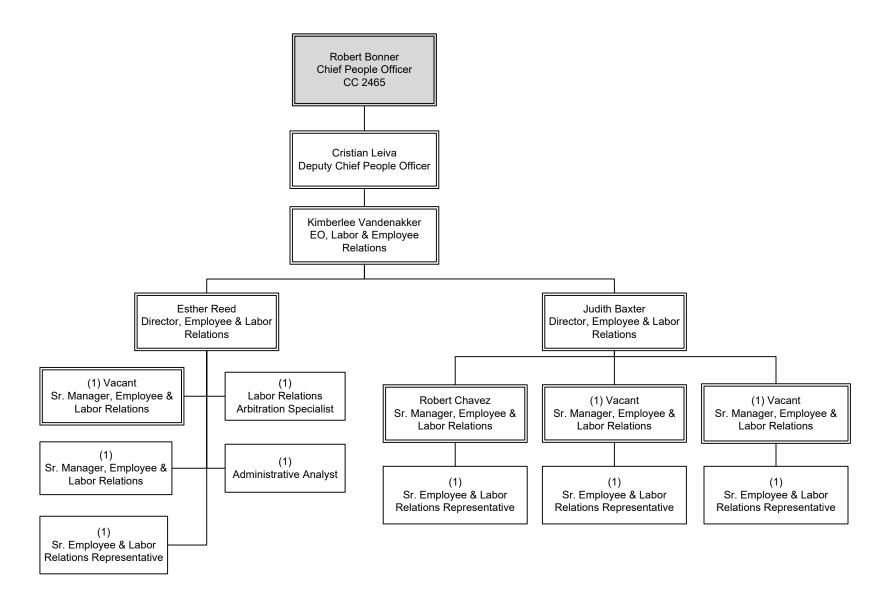
Talent Acquisition

Department 2322 - Cost Centers 2314, 6240



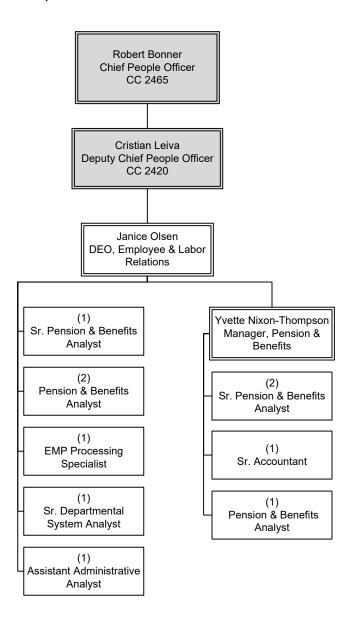
Employee & Labor Relations

Department 2405 - Cost Center 2420



Pension & Benefits

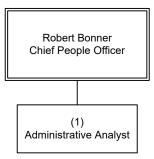
Department 2405 - Cost Center 5211



CHIEF PEOPLE OFFICE Labor/Employee Relations and Pension & Benefits

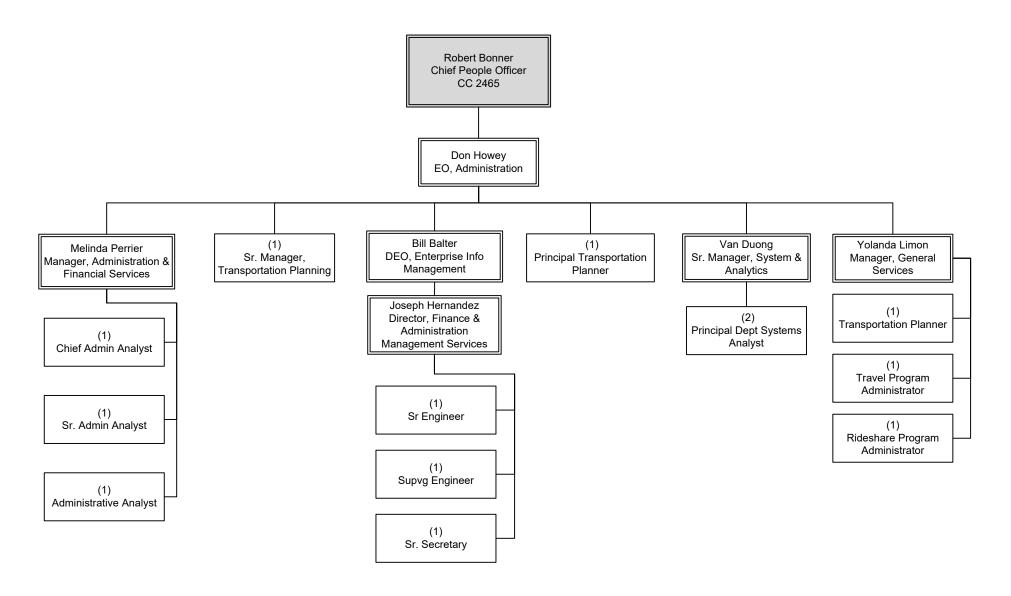
EO, CPO

Department 2460 - Cost Center 2465



Workforce Services

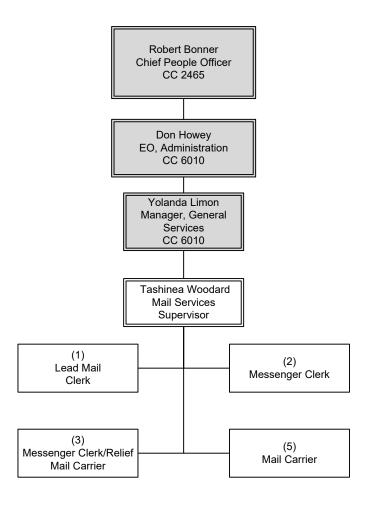
Department 6001 - Cost Center 6010



CHIEF PEOPLE OFFICE Administration Support & Workforce Data


Mail Services

Department 6001 - Cost Center 6415

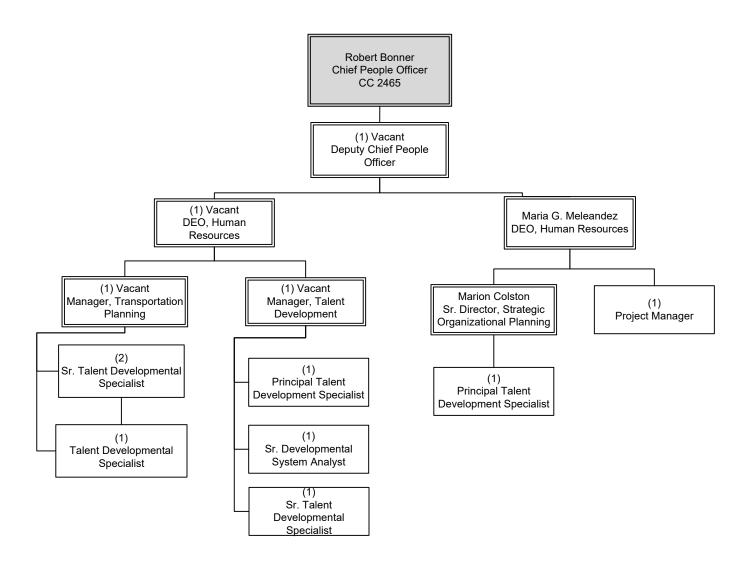


CHIEF PEOPLE OFFICE Administration Support & Workforce Data

Copy Services

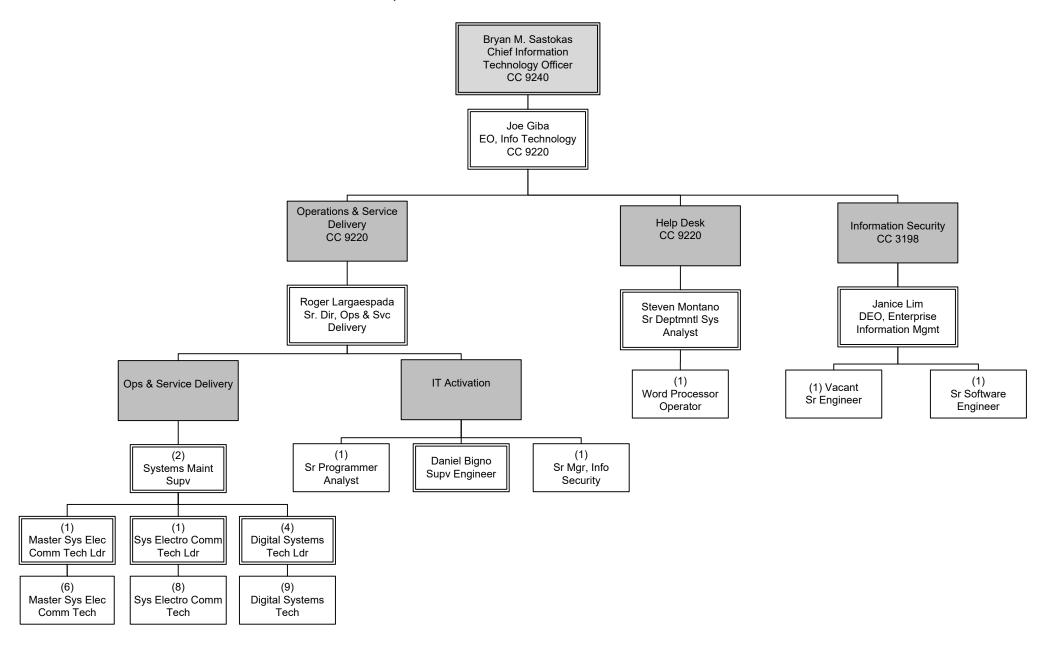


Talent Development/NextGen



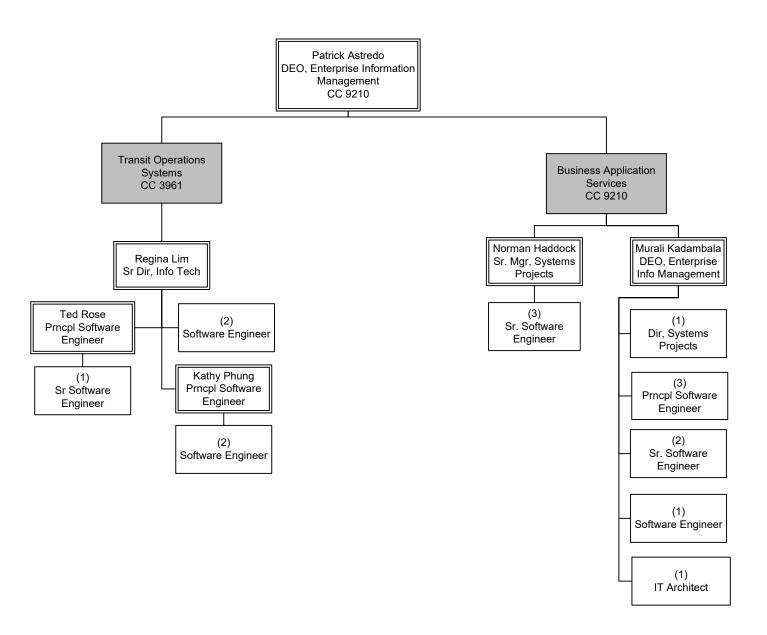
Operations and Service Delivery & Information Security

Department 9200 - Cost Center 3198, 9220



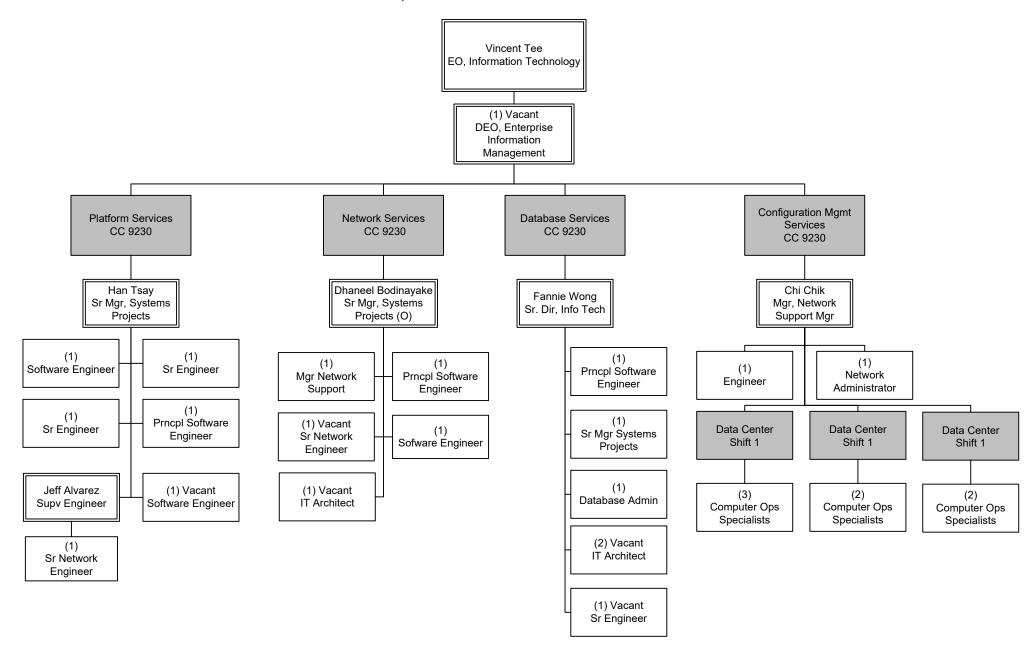
Information Management

Department 9200 - Cost Centers 9210, 3961



Systems Architecture and Technology Integration

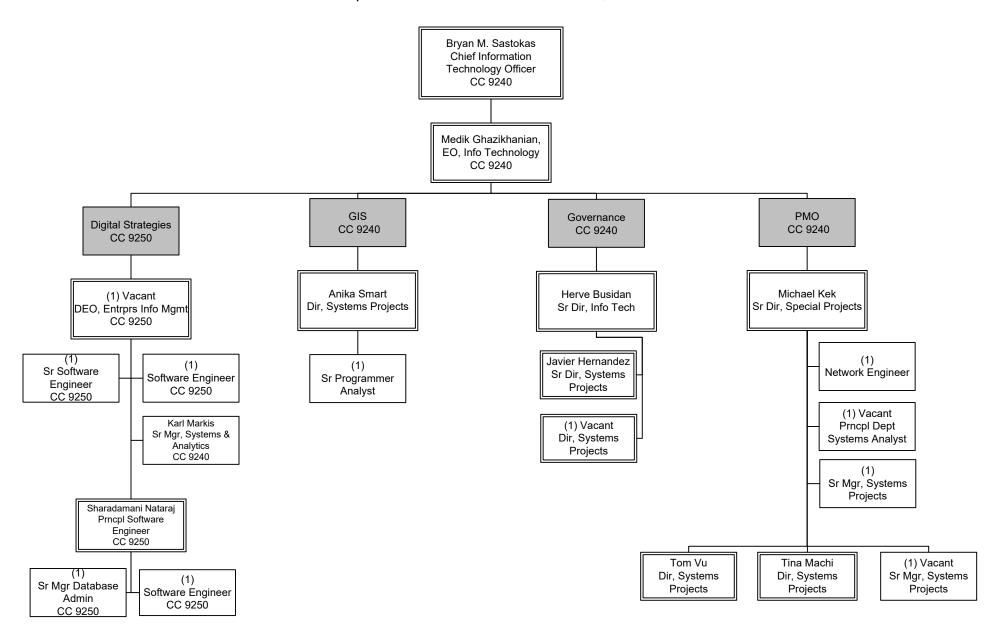
Department 9200 - Cost Center 9230



CHIEF PEOPLE OFFICE Information Technology Services

Center of Excellence

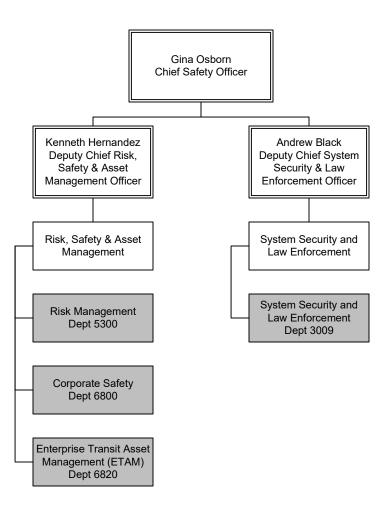
Department 9200 - Cost Center 9240, 9250



CHIEF SAFETY OFFICE

Chief Safety Office

Overview

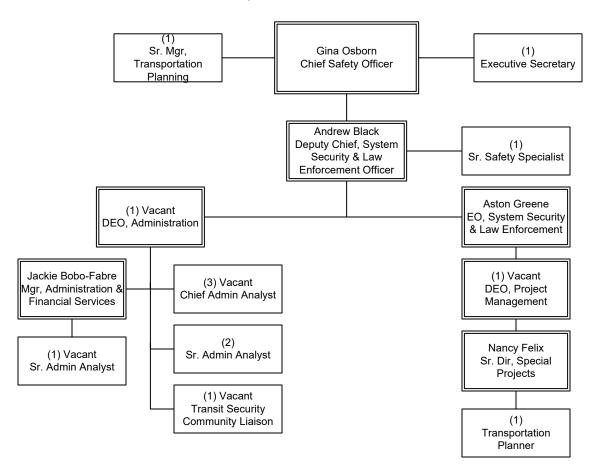


CHIEF SAFETY OFFICE Overview

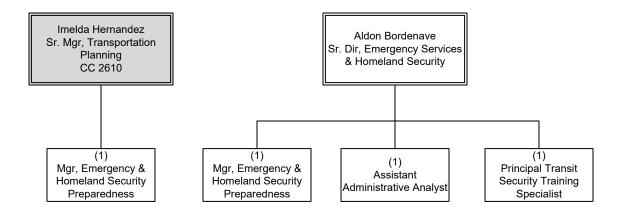
Chief Safety Office FTE's								
FTEs by Union	ENTERPRISE TRANSIT ASSET MANAGEMENT (ETAM)	TRANSIT ASSET RISK MANAGEMENT		SYSTEM SECURITY AND LAW ENFORCEMENT	Union Total			
Non-Contract	11	49	36	30	126			
AFSCME	-	-	-	22	22			
TCU	-	2	-	-	2			
TEAMS	-	-	-	191	191			
Department Total	11	51	36	243	341			

^{*} This organization chart reflects an understatement of one (1) FTE from the FY23 Adopted Book due to recent organizational realignment.

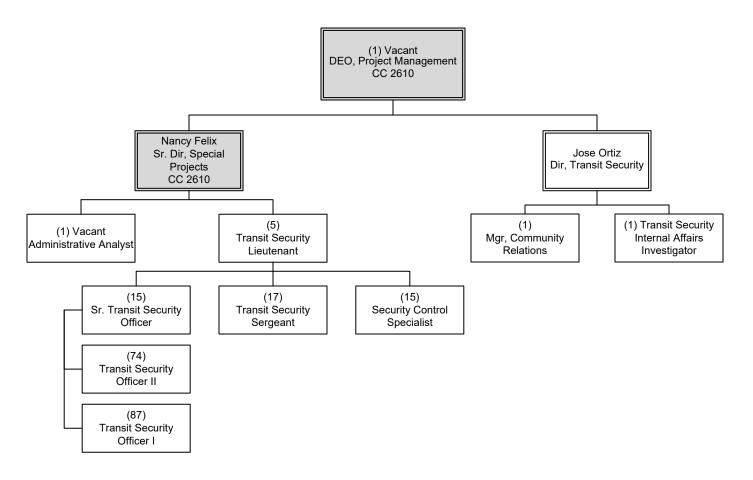
System Security & Law Enforcement



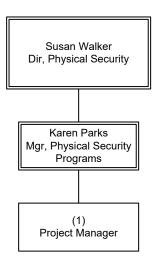
Emergency Management



Transit Security

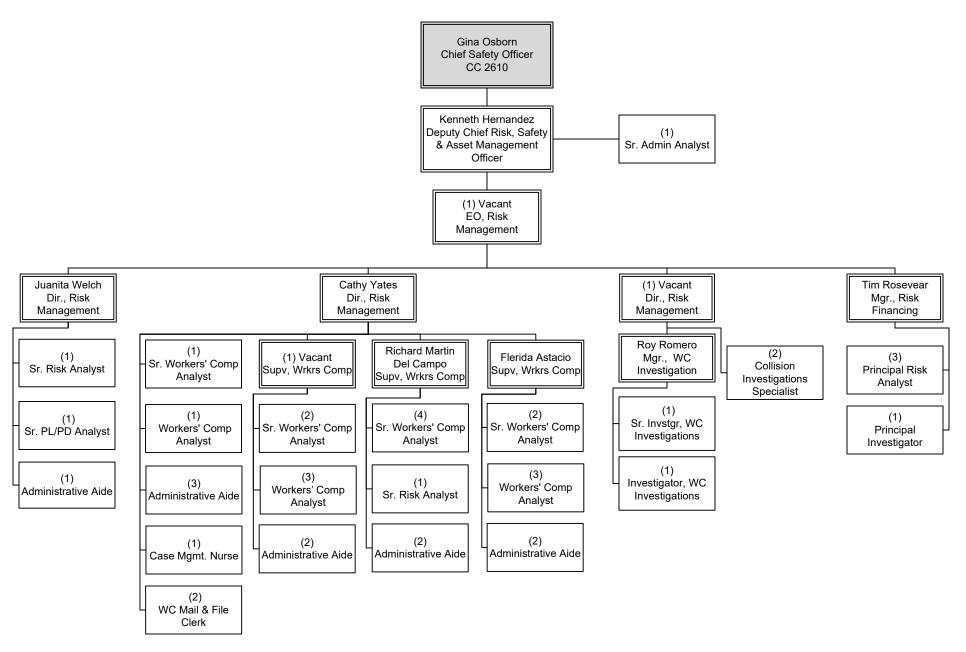


Physical Security



Risk Management

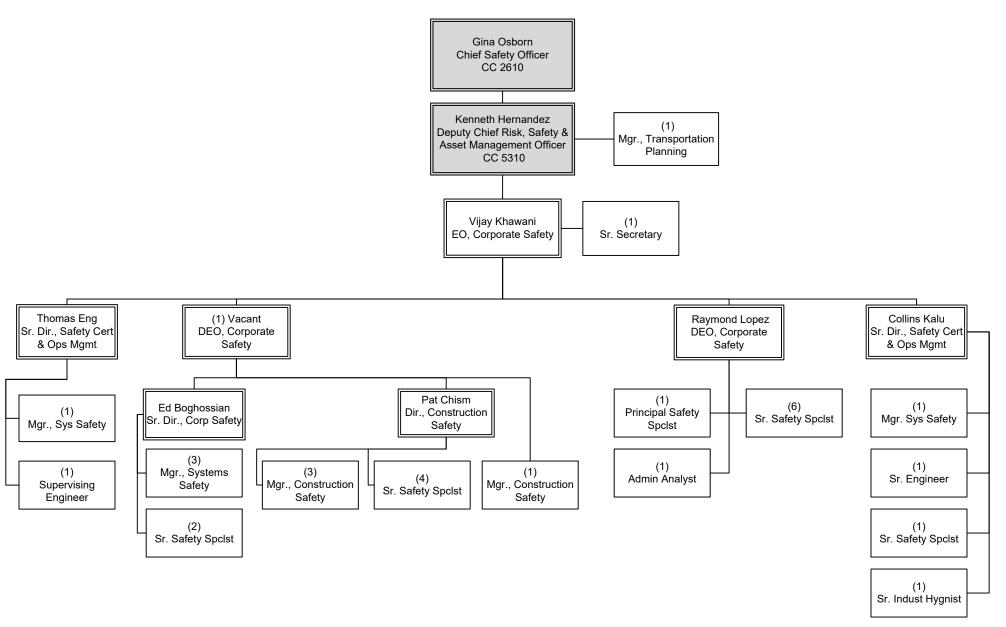
Department 5300 - Cost Center 5310



CHIEF SAFETY OFFICE Risk Management

Corporate Safety

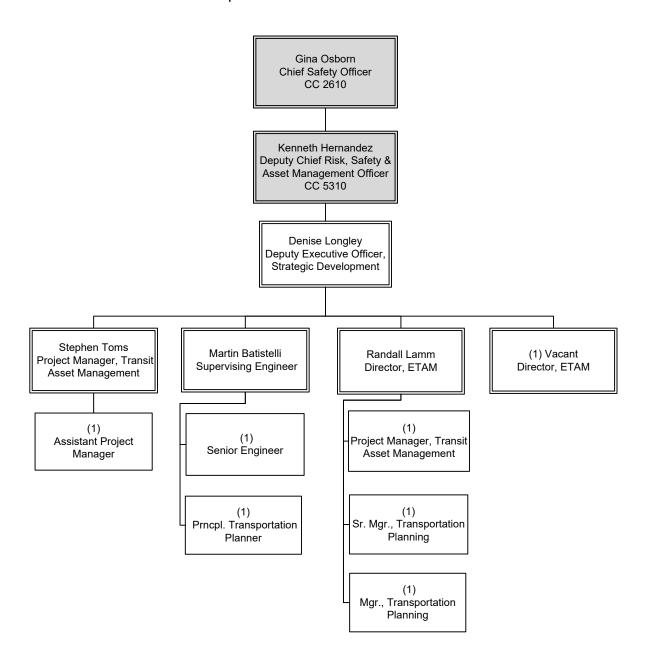
Department 6800 - Cost Center 6810



CHIEF SAFETY OFFICE Corporate Safety

Enterprise Transit Asset Management

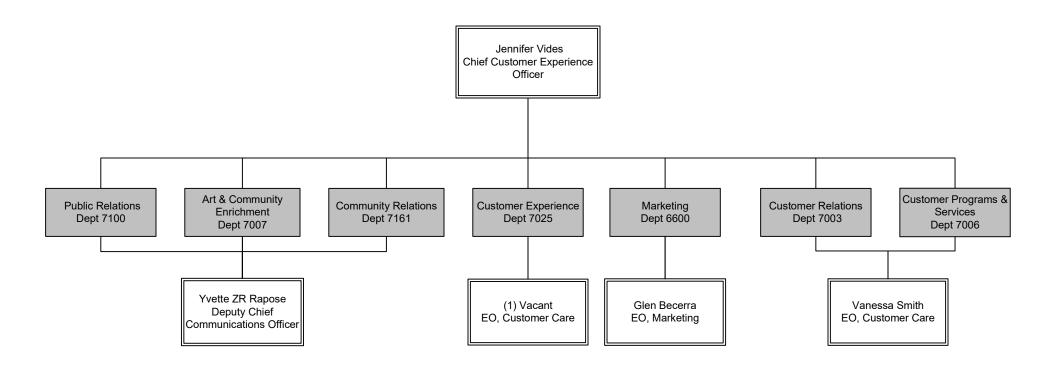
Department 6820 - Cost Center 6821



CHIEF SAFETY OFFICE Enterprise Transit Asset Management

Customer Experience Office

Overview

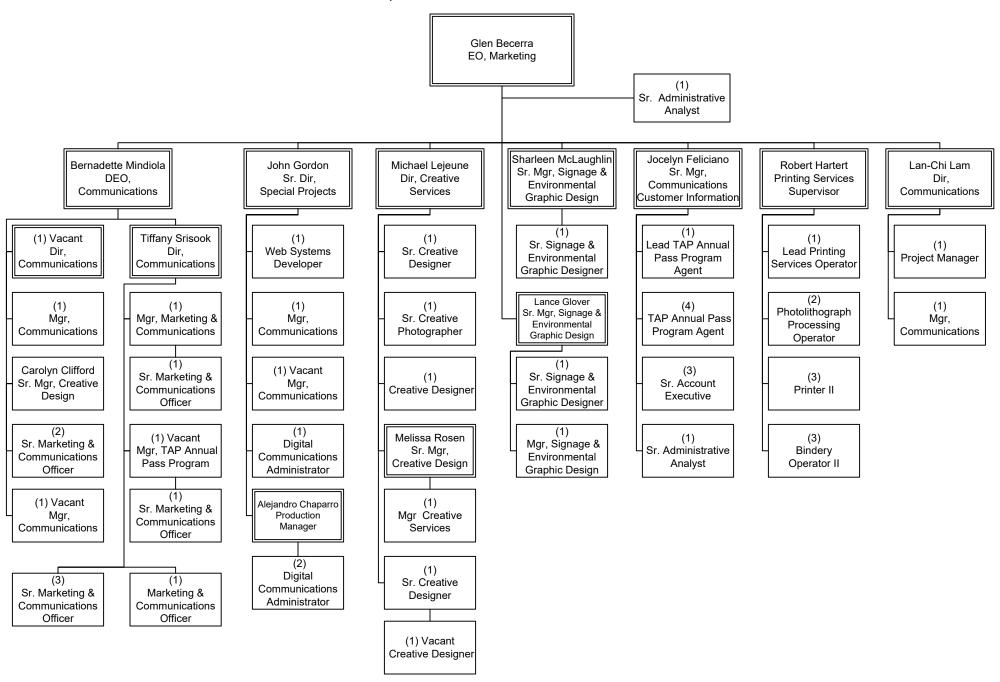


Customer Experience Office FTE's									
FTEs by Union	ART & COMMUNITY ENRICHMENT	COMMUNITY RELATIONS	CUSTOMER PROGRAMS & SERVICES	CUSTOMER RELATIONS	CUSTOMER EXPERIENCE	MARKETING	PUBLIC RELATIONS	Union Total	
Non-Contract	29	35	6	8	12	47	18	155	
AFSCME	-	-	-	11	-	1	-	12	
TCU	-	-	58	111	•	14	-	183	
Department Total	29	35	64	130	12	62	18	350	

^{*} This organization chart reflects an understatement of nine (9) FTEs from the FY23 Adopted Book due to recent organizational realignment.

Marketing

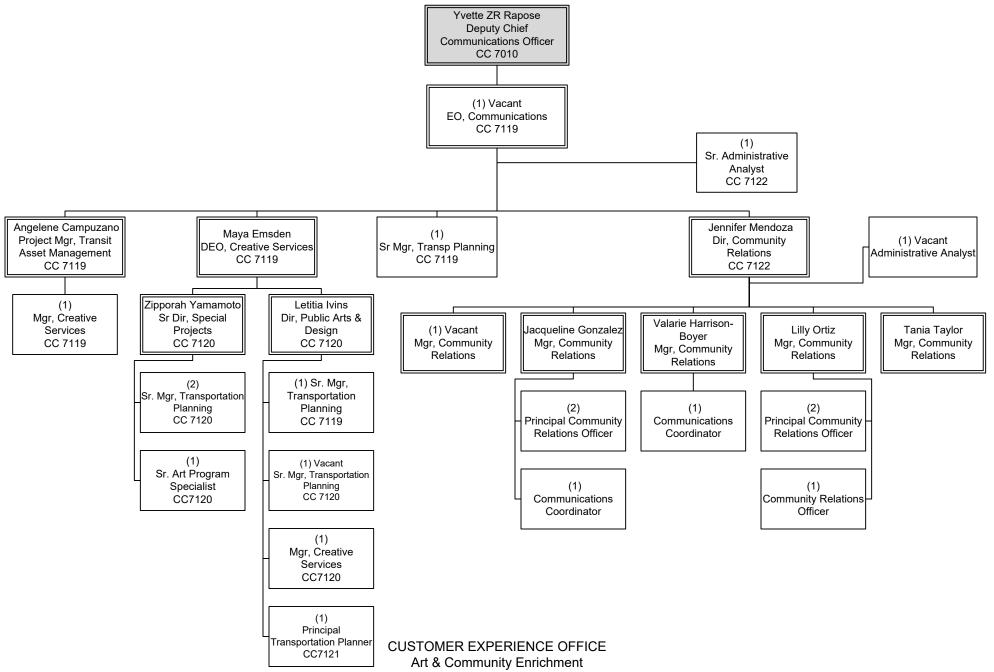
Department 6600 - Cost Center 7140



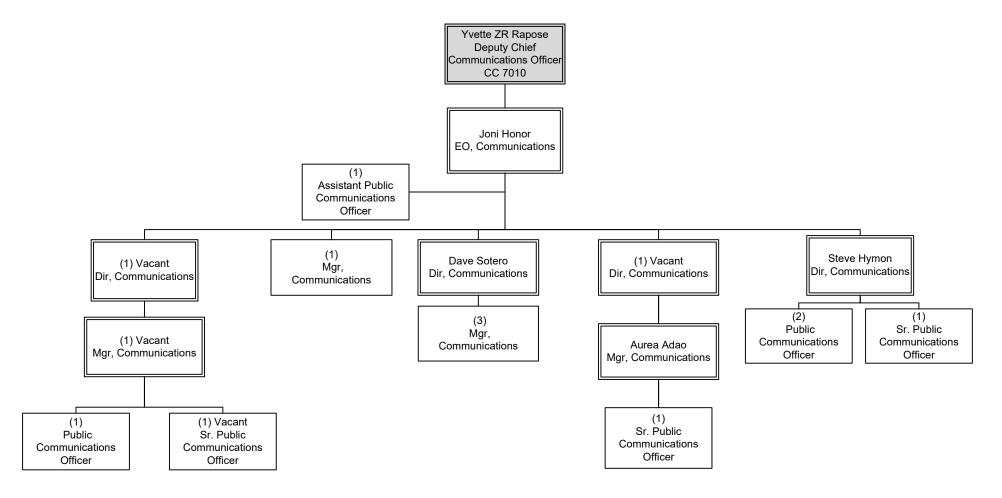
CUSTOMER EXPERIENCE OFFICE
Marketing

Art & Community Enrichment

Department 7007 - Cost Centers 7119, 7120, 7121, 7122

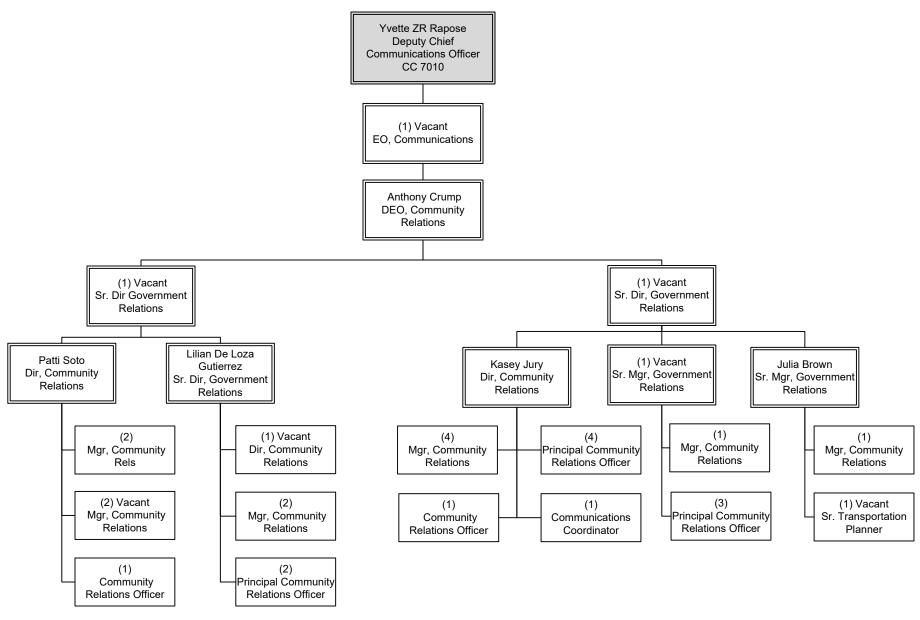


Public Relations



Community Relations

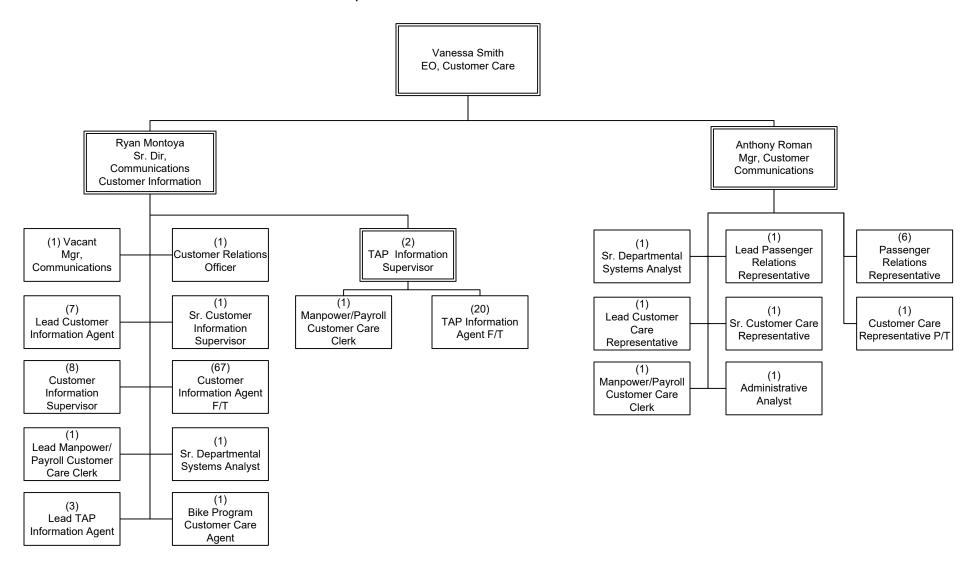
Department 7161 - Cost Center 7160



CUSTOMER EXPERIENCE OFFICE Community Relations

Customer Relations

Department 7003 - Cost Center 7170

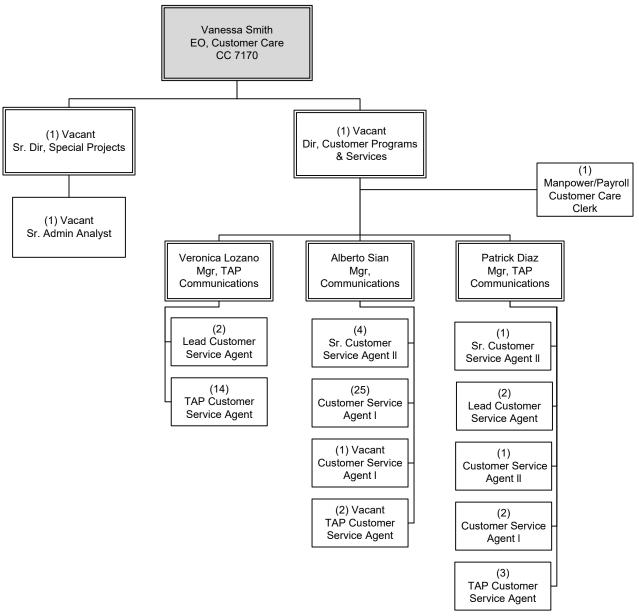


CUSTOMER EXPERIENCE OFFICE

Customer Relations

Customer Programs & Services

Department 7006 - Cost Center 5420

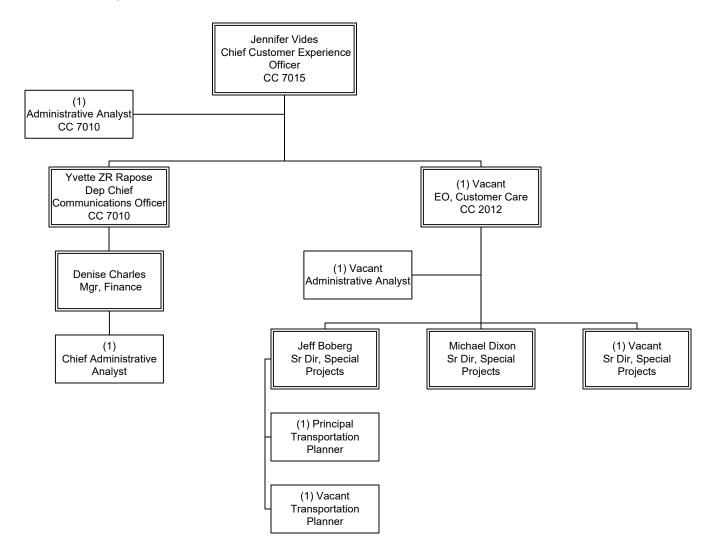


CUSTOMER EXPERIENCE OFFICE

Customer Programs & Services

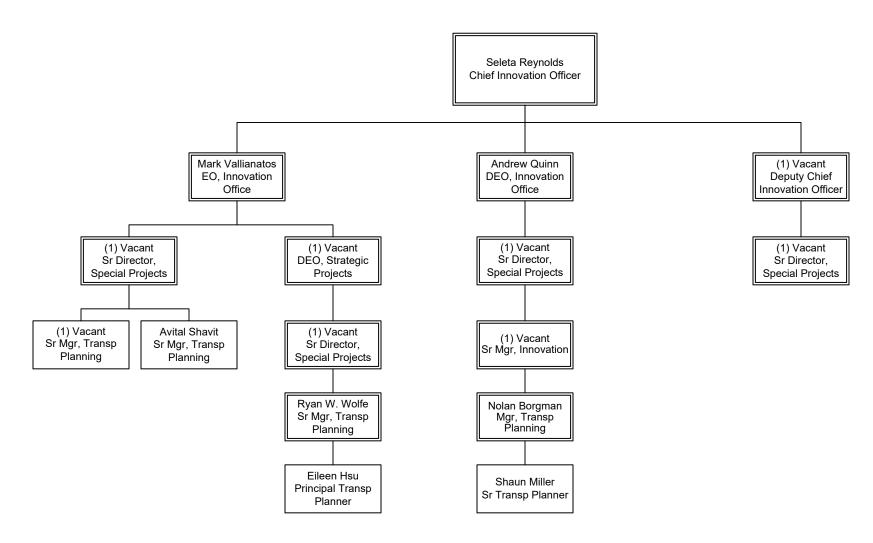
Customer Experience Office

Department 7025 - Cost Centers 2012, 7010 & 7015



Office of Extraordinary Innovation

Department 2030 - Cost Center 2031



OFFICE OF INNOVATION
Office of Extraordinary Innovation

Office of Innovation FTE's

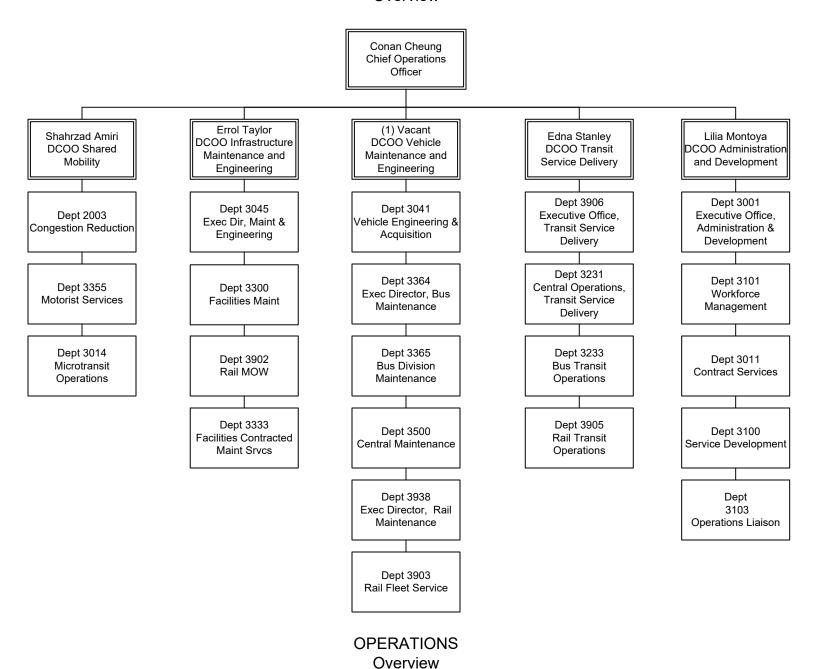
OFFICE OF
FTEs by Union EXTRAORDINARY
INNOVATION

Non-Contract 16

OPERATIONS 63

Operations

Overview



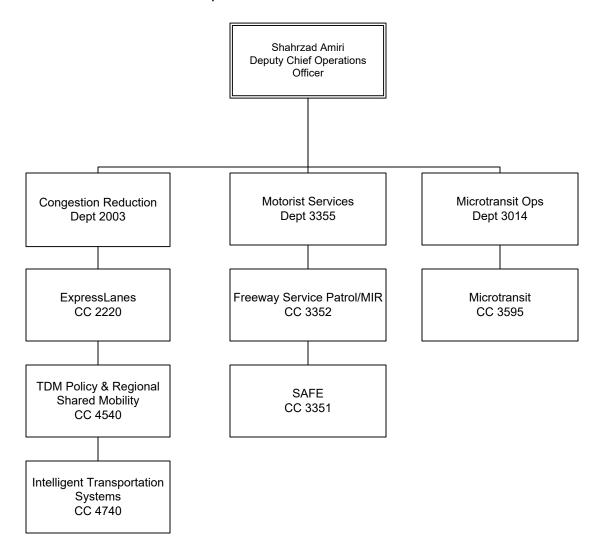
Operations FTE's						
FTEs by Union	SHARED MOBILITY	INFRASTRUCTURE MAINTENANCE AND ENGINEERING	VEHICLE MAINTENANCE AND ENGINEERING	TRANSIT SERVICE DELIVERY	ADMINISTRATION AND DEVELOPMENT	Union Total
Non-Contract	51	64	101	84	79	379
AFSCME	16	111	165	501	13	806
TCU	-	335	84	65	20	504
ATU	-	564	1,928			2,492
SMART	174	-		4,038	47	4,259
EO Total	241	1,074	2,278	4,688	159	8,440

^{*} This organization chart reflects an overstatement of three (3) FTEs from the FY23 Adopted Book due to recent organizational realignment.

SHARED MOBILITY 66

Shared Mobility

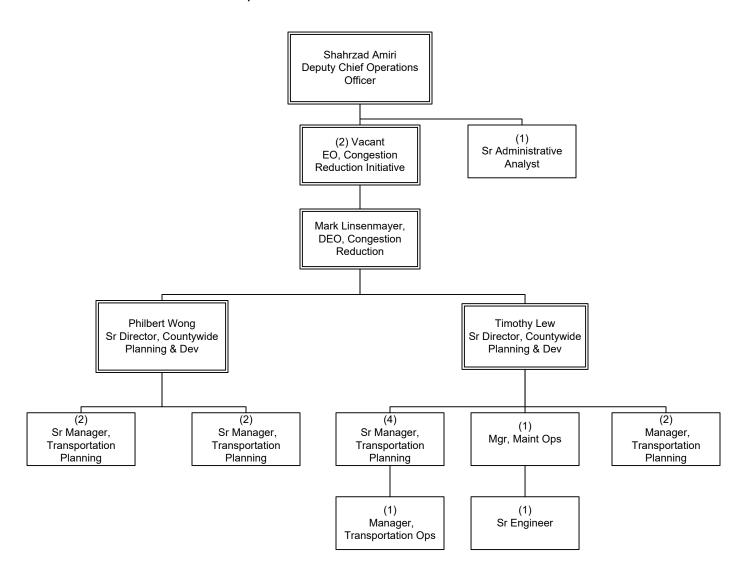
Department EO Overview 2103



OPERATIONS
EO Department Overview

ExpressLanes

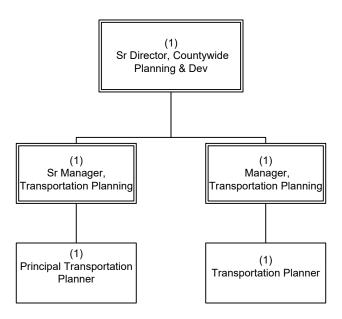
Department 2003 - Cost Center 2220



OPERATIONS
Congestion Reduction

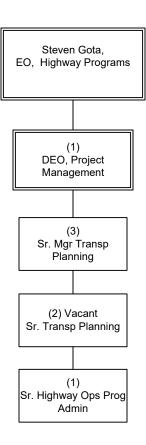
TDM Policy & Regional Shared Mobility

Department 2003 - Cost Center 4540



Intelligent Transportation Systems

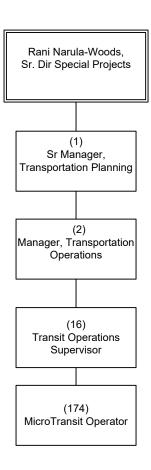
Department 2003 - Cost Center 4740



OPERATIONS Congestion Reduction

MicroTransit

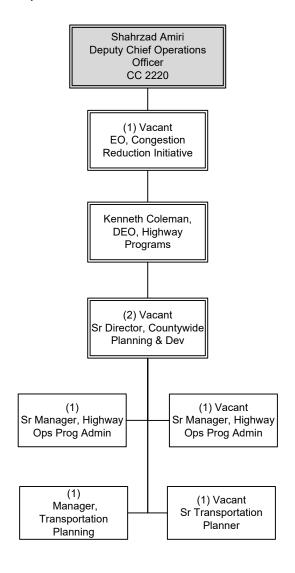
Department 3014 - Cost Center 3595



OPERATIONS
MicroTransit Operations

SAFE

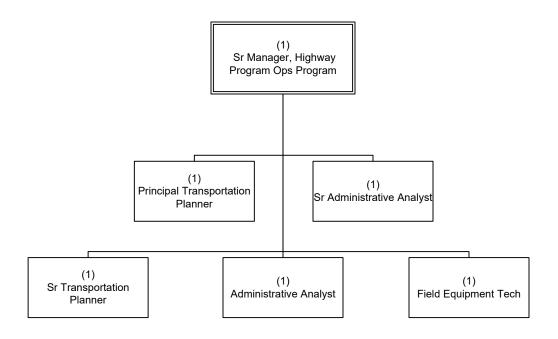
Department 3355 - Cost Center 3351



OPERATIONS Motorist Services

Freeway Service Patrol

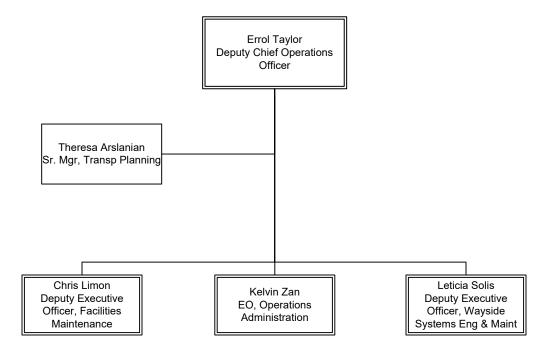
Department 3355 - Cost Center 3352



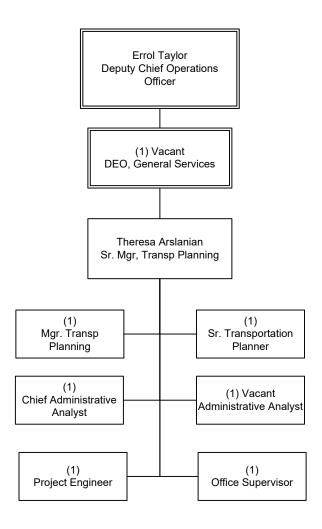
OPERATIONS Motorist Services

Maintenance & Engineering

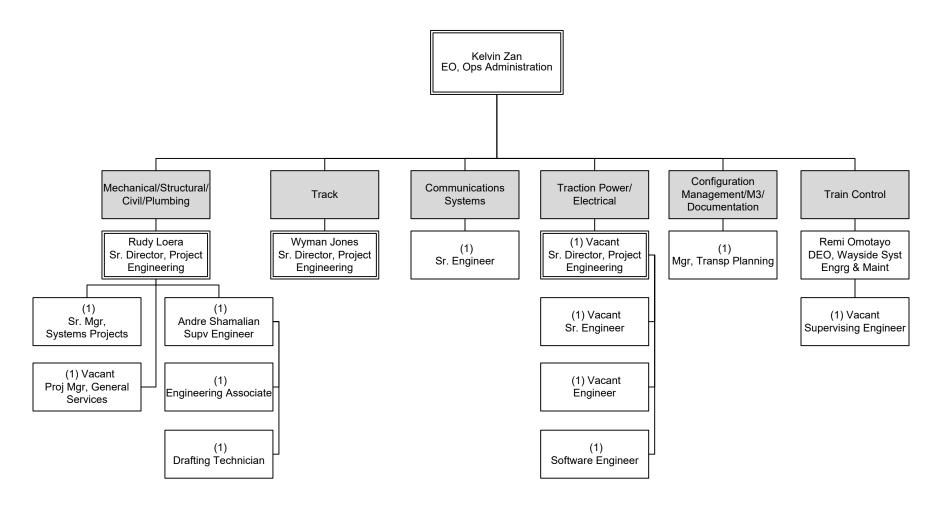
EO 3900 Overview



Maintenance and Engineering Administration

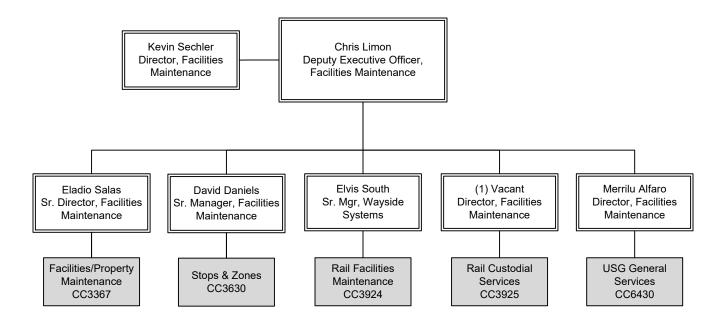


Operations Engineering



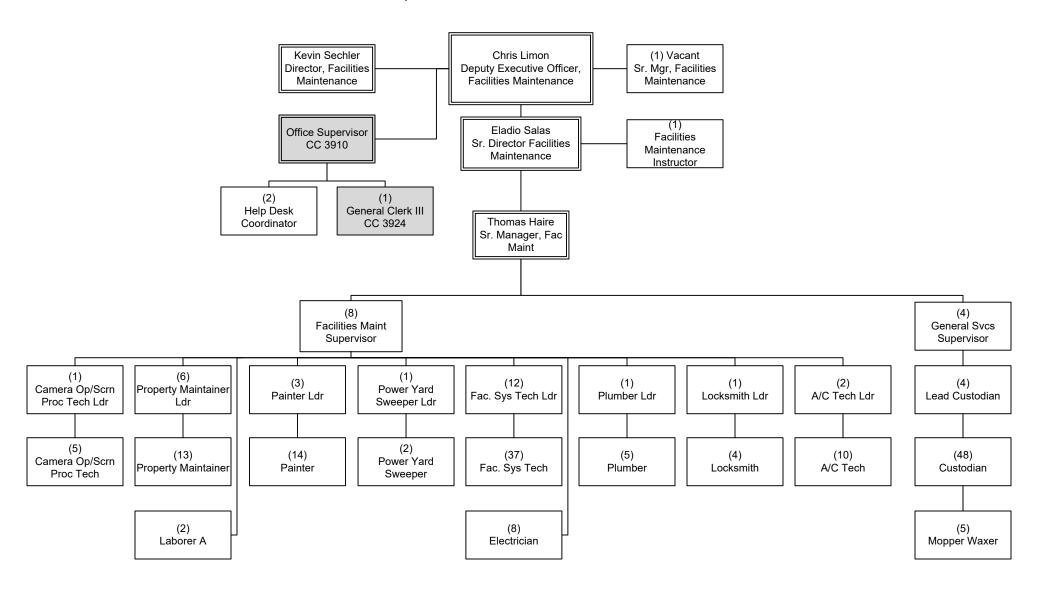
Facilities

Department 3300 Overview



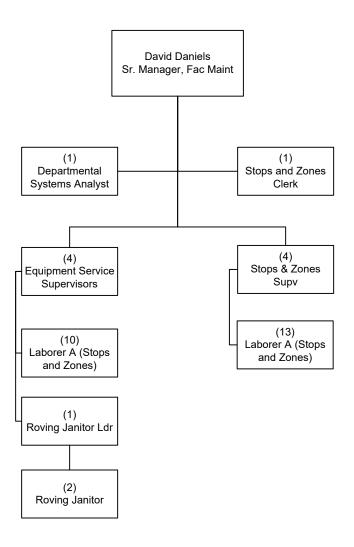
Facilities/Property Maintenance

Department 3300 - Cost Centers 3367

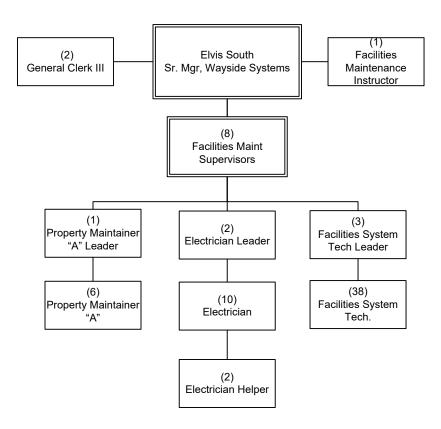


OPERATIONS Facilities

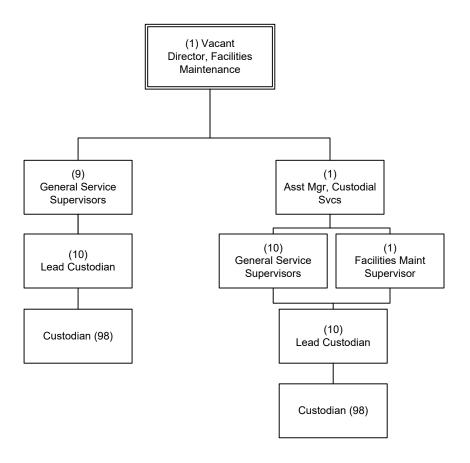
Stops & Zones



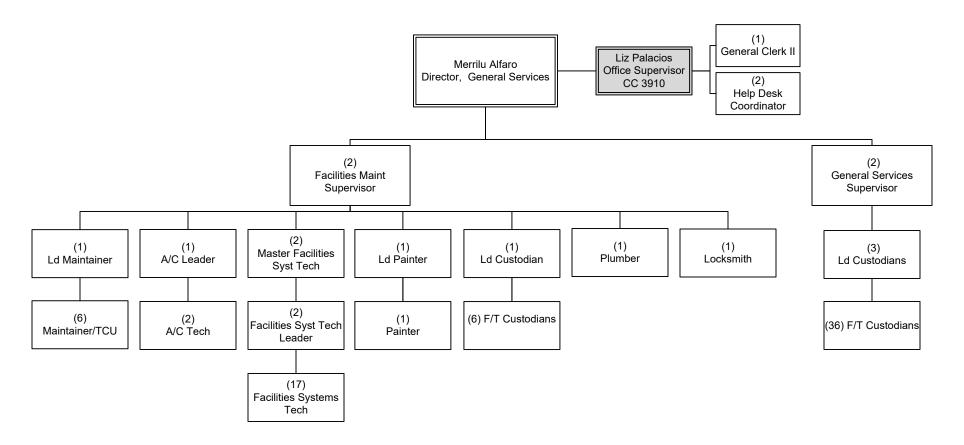
Rail Transit Facilities Maintenance



Rail Transit Custodial Services

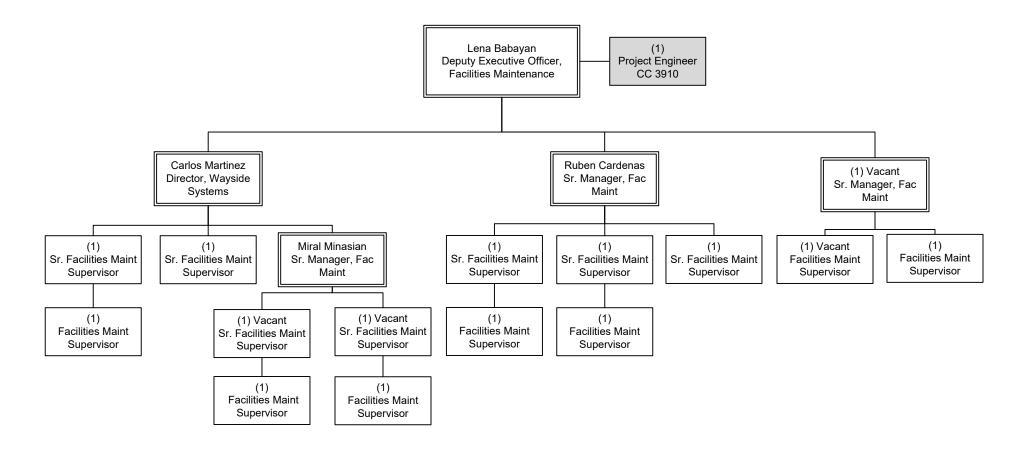


USG Building Services



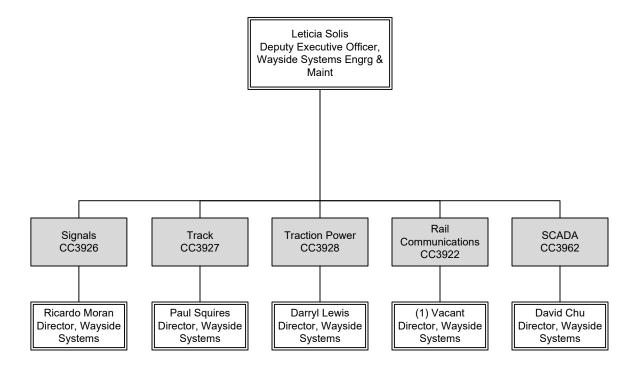
Facilities Contracted Maintenance Services

Department 3333 - Cost Center 8370

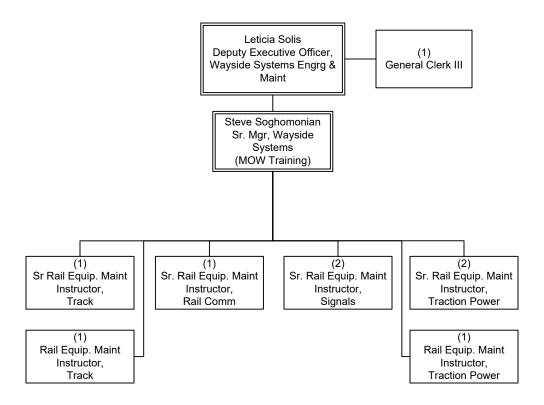


Rail Maintenance of Way

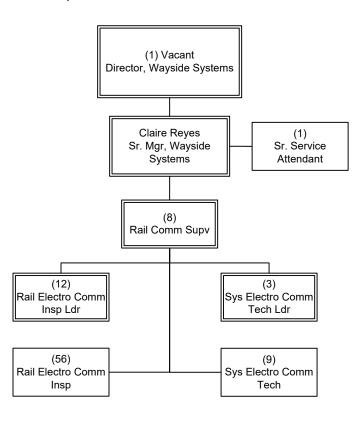
Dept 3902 Overview



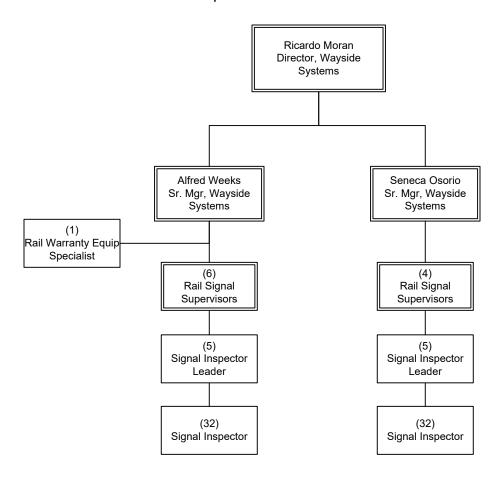
Rail MOW Administration



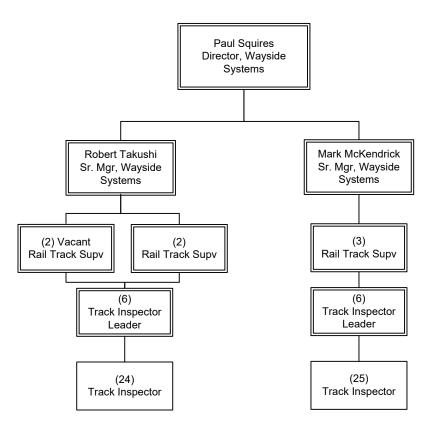
Rail Communications Systems



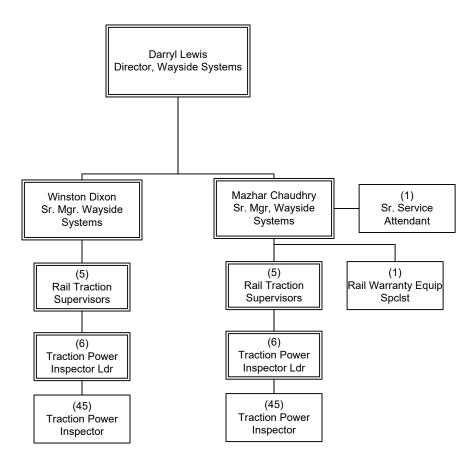
Rail MOW Signal Systems



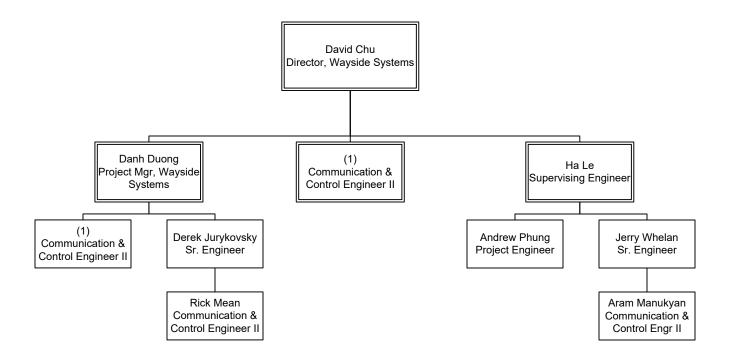
Rail MOW Track Systems



Rail MOW Traction Power Systems

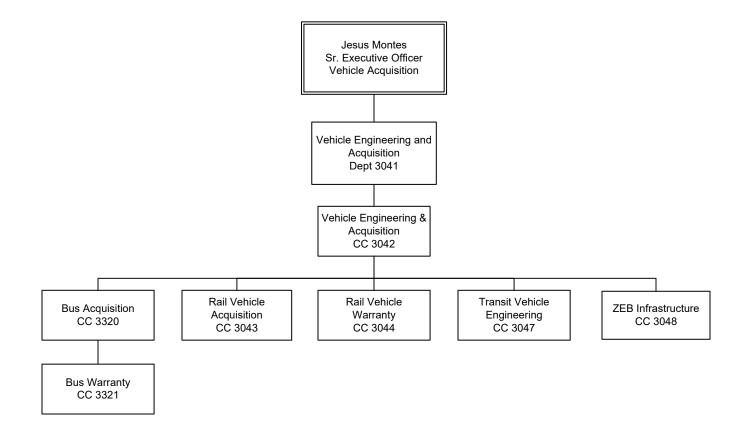


SCADA Systems Engineering & Maintenance

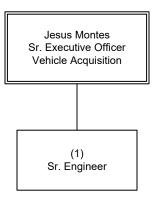


Vehicle Engineering & Acquisition

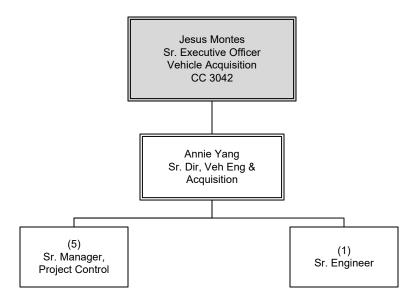
EO 3040 Overview



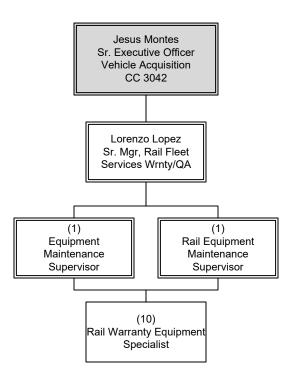
Vehicle Engineering & Acquisition



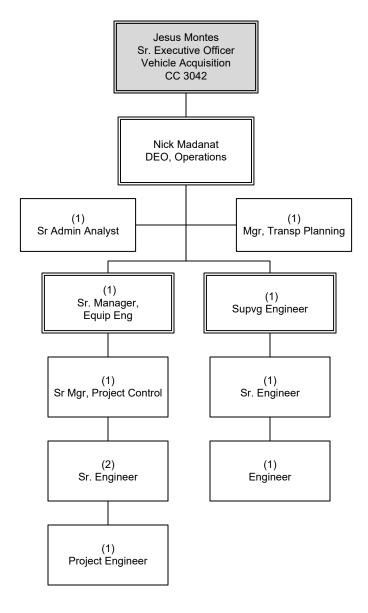
Rail Vehicle Acquisition



Rail Vehicle Warranty

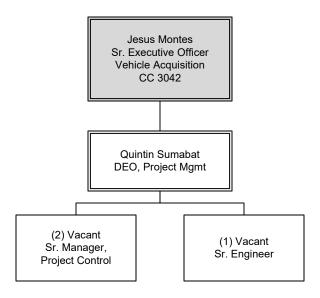


Rail Vehicle Engineering

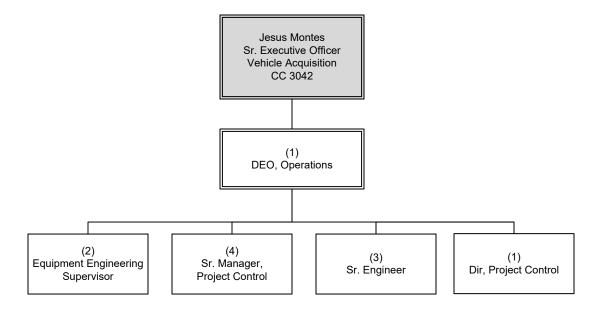


OPERATIONS
Vehicle Engineering & Acquisition

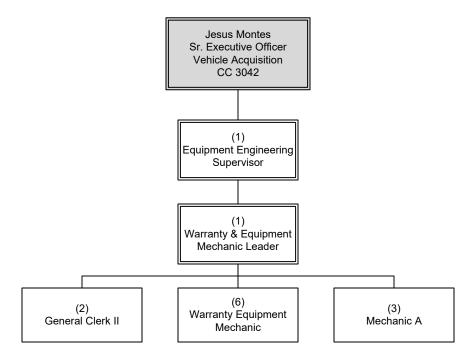
ZEB Infrastructure



Bus Acquisition & Engineering

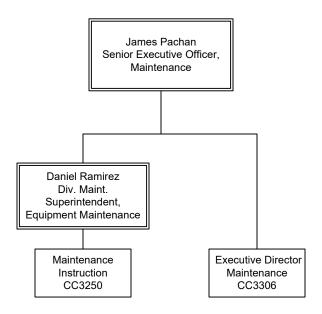


Bus Warranty



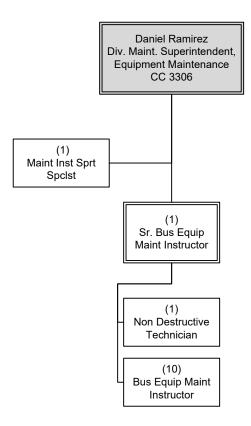
Executive Director, Maintenance

Department 3364 - Overview

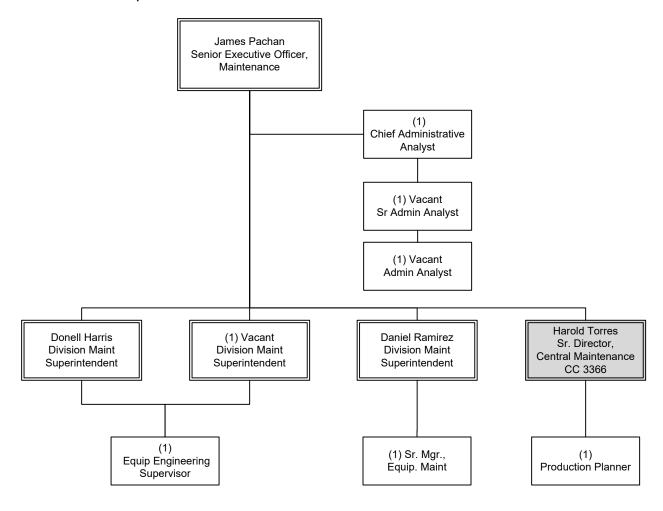


Maintenance Instruction

Department 3364 - Cost Center 3250

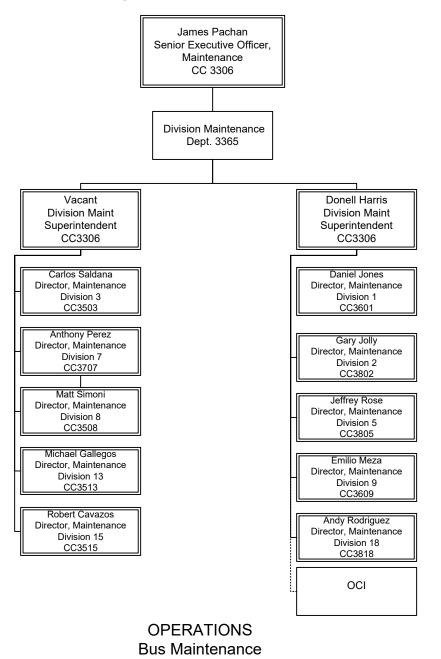


Executive Director, Bus Maintenance

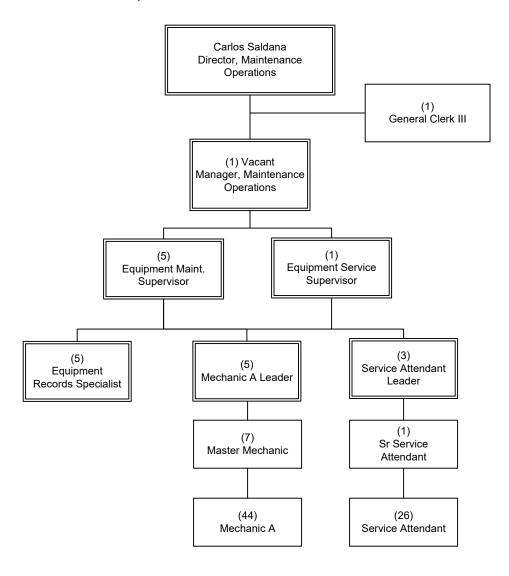


Division Maintenance

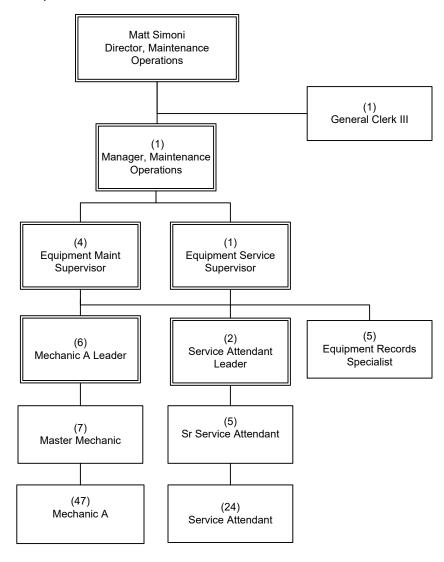
Department 3365 Overview



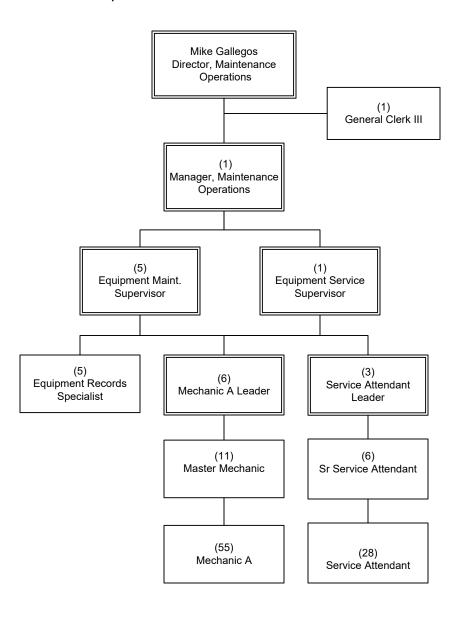
Department 3365 - Cost Center 3503



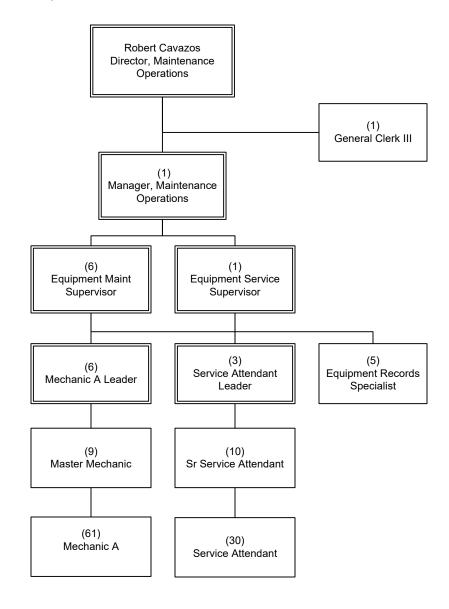
Department 3365 - Cost Center 3508



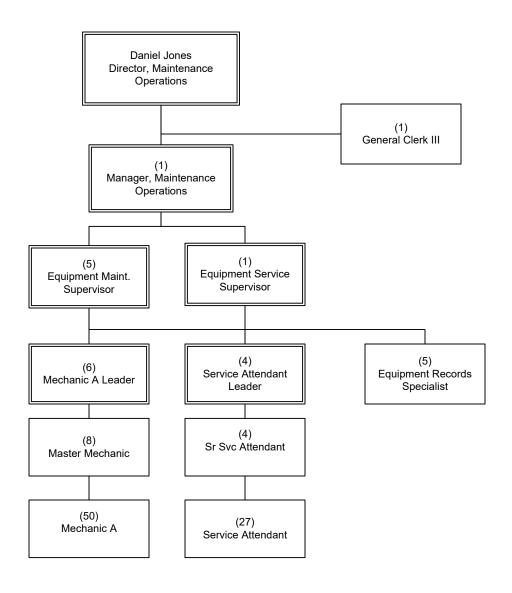
Department 3365 - Cost Center 3513



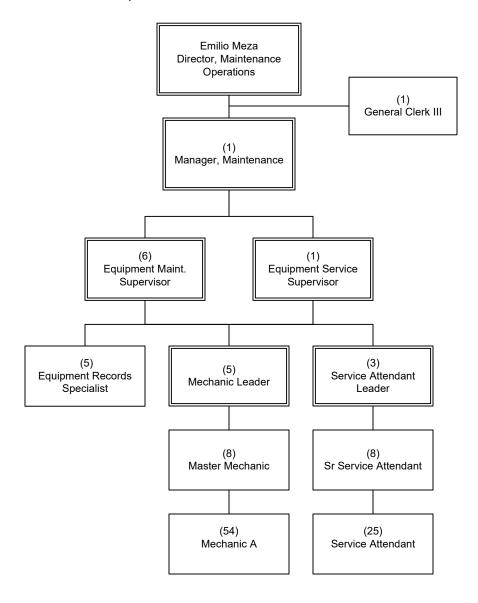
Department 3365 - Cost Center 3515



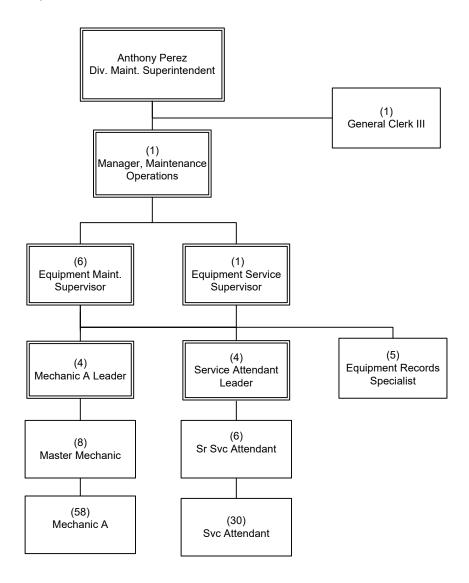
Department 3365 - Cost Center 3601



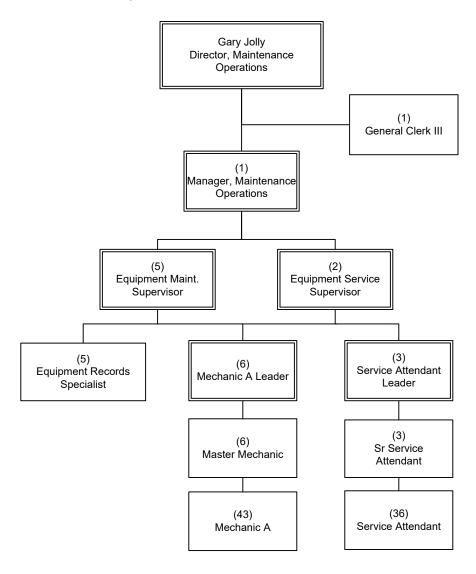
Department 3365 - Cost Center 3609



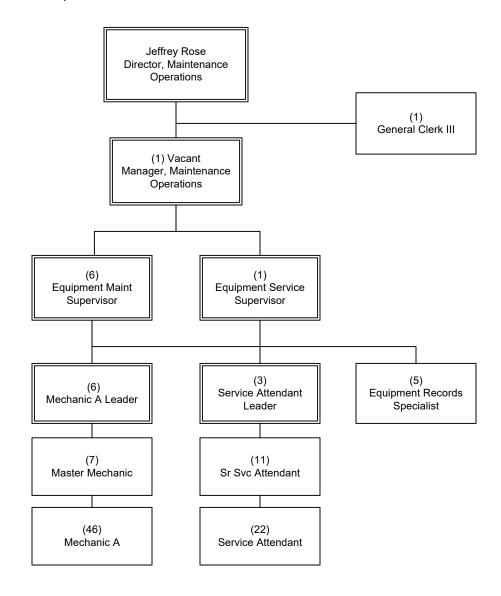
Department 3365 - Cost Center 3707



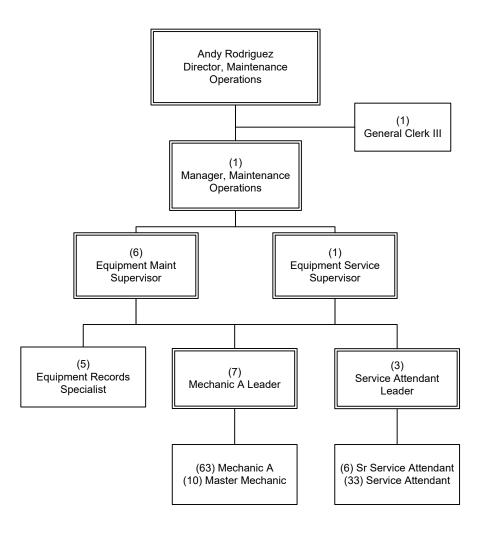
Department 3365 - Cost Center 3802



Department 3365 - Cost Center 3805

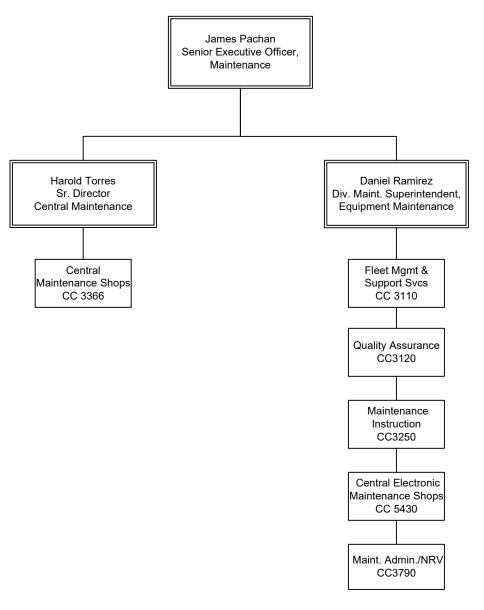


Department 3365 - Cost Center 3818

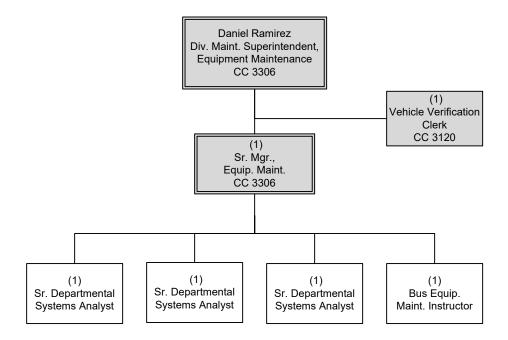


Central Maintenance

Department 3500 Overview

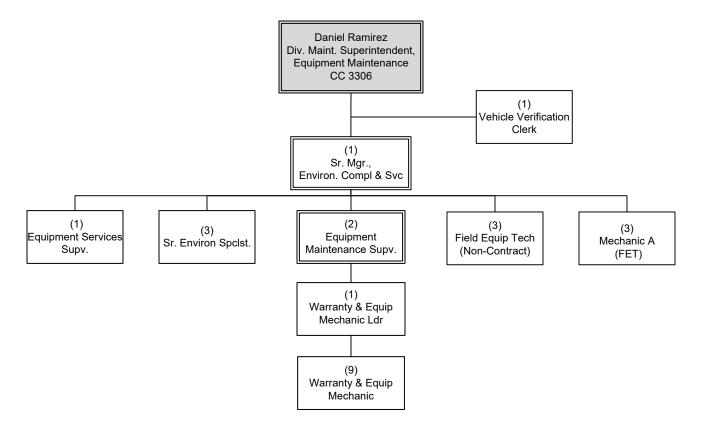


Fleet Management and Support Services

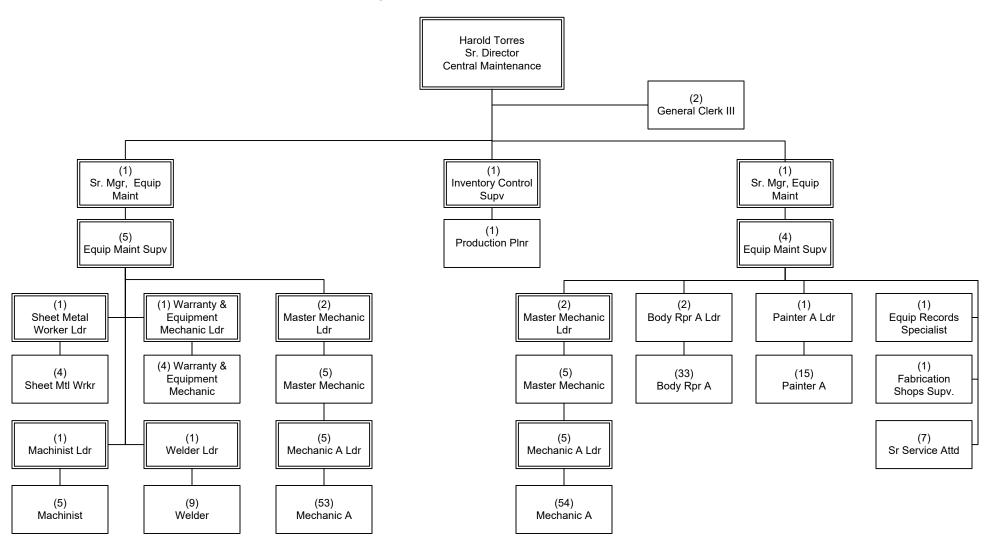


Quality Assurance

Department 3500 - Cost Center 3120

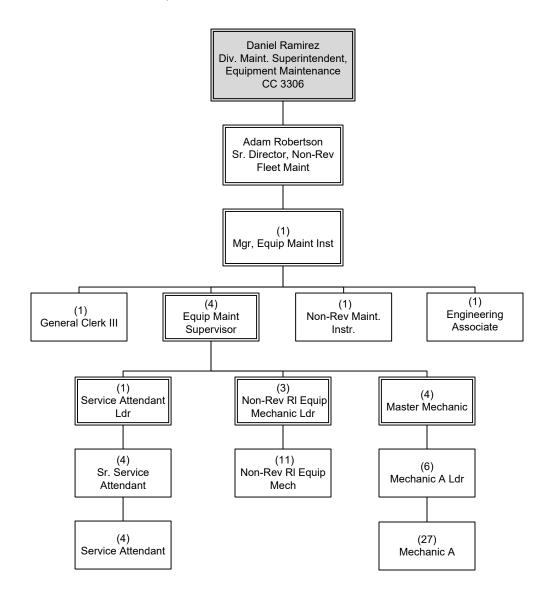


Central Maintenance Shops



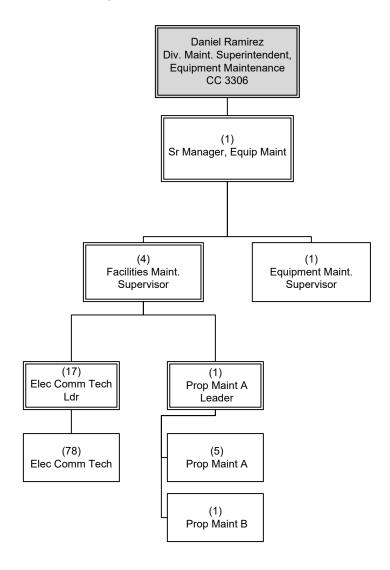
Maintenance Administration/Non-Revenue

Department 3500 - Cost Center 3790



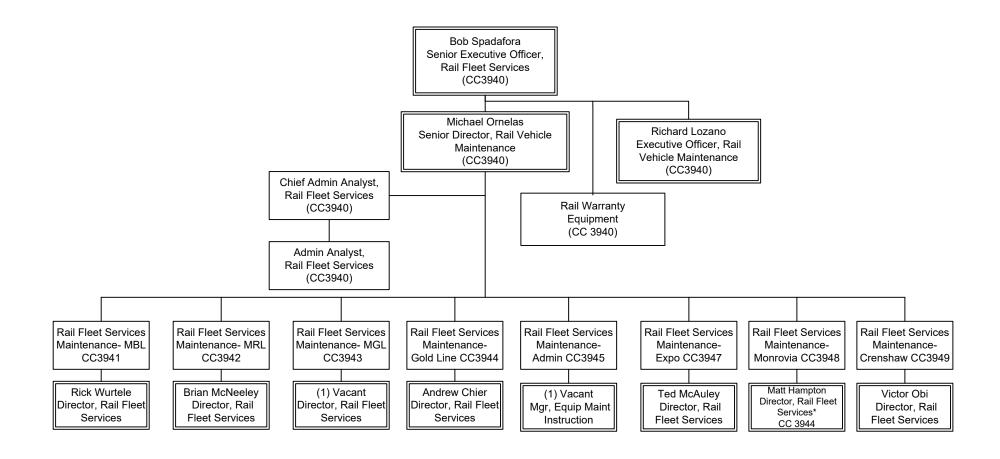
Central Electronics Maintenance Shops

Department 3500 - Cost Center 5430



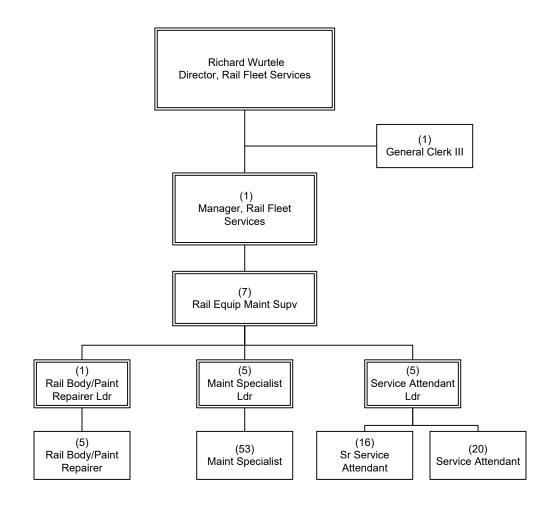
Rail Fleet Services

Department 3903 & 3938 Overview



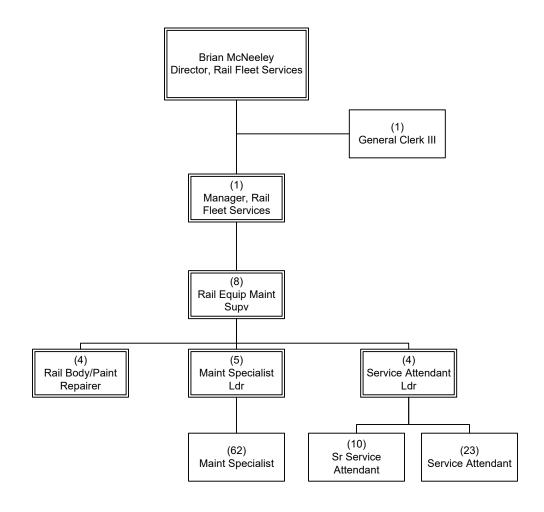
Rail Fleet Services Maintenance Blue Line

Department 3903 - Cost Center 3941



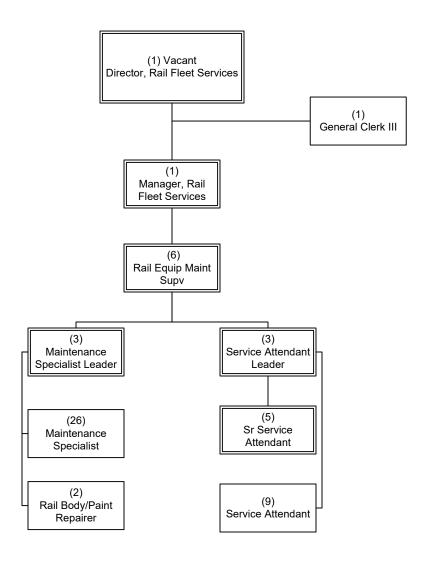
Rail Fleet Services Maintenance Red Line

Department 3903 - Cost Center 3942

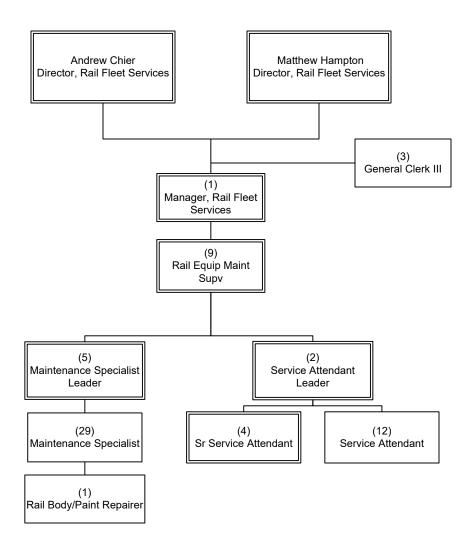


Rail Fleet Services Maintenance Green Line

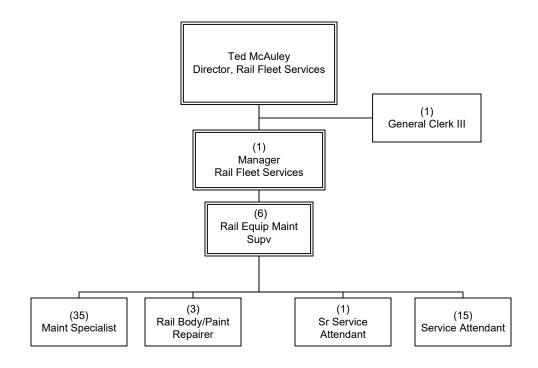
Department 3903 - Cost Center 3943



Rail Fleet Services Maintenance Gold Line

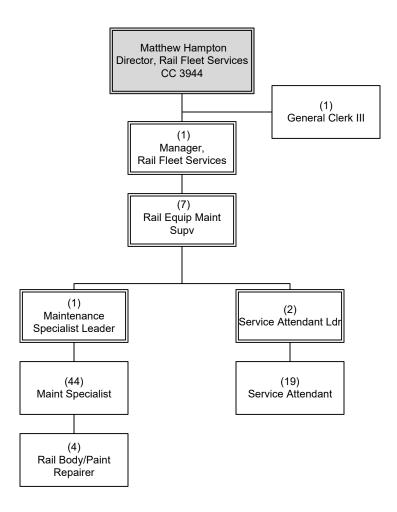


Rail Fleet Services Maintenance Expo Line



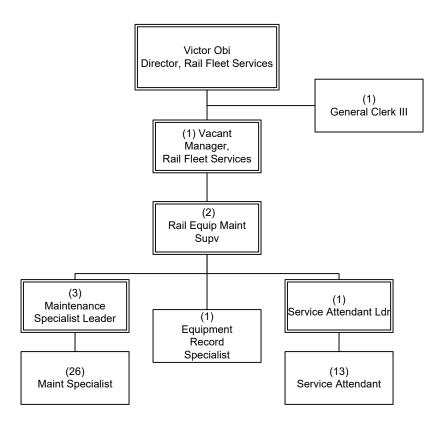
Rail Fleet Services Monrovia

Department 3903 - Cost Center 3948



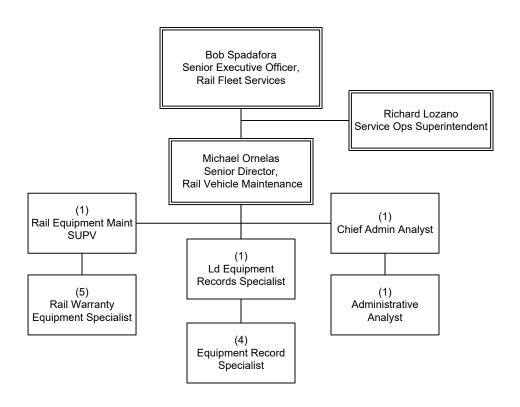
Rail Fleet Services Crenshaw

Department 3903 - Cost Center 3949



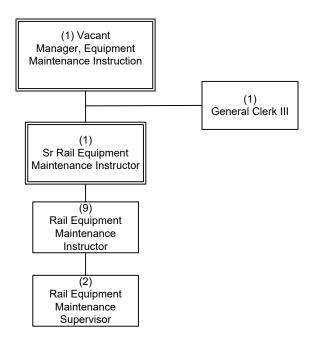
Executive Director, Rail Maintenance

Department 3938 - Cost Center 3940



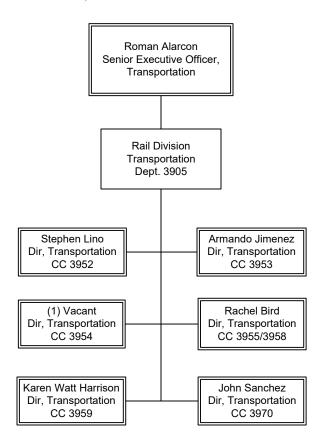
Rail Fleet Services Instruction

Department 3938 - Cost Center 3945



Rail Division Transportation

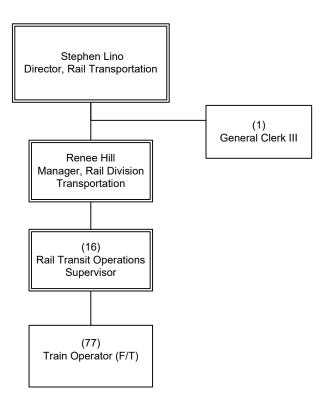
Department 3905 Overview



OPERATIONS
Department 3905 Overview

Rail Transit Operations Blue Line

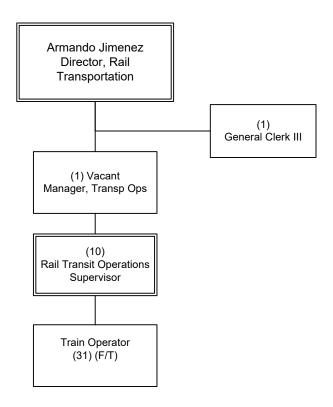
Department 3905 - Cost Center 3952



OPERATIONS
Rail Transit Ops Operations

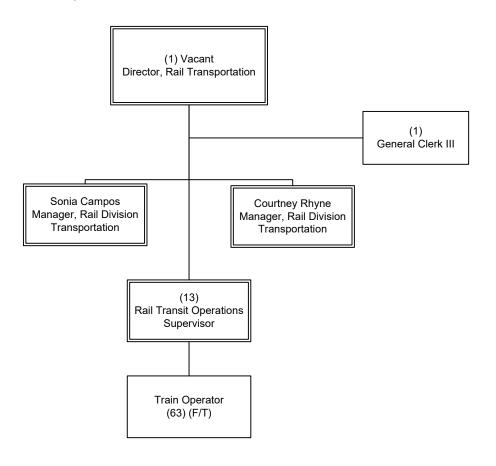
Rail Transit Operations Green Line

Department 3905 - Cost Center 3953



Rail Transit Operations Red Line

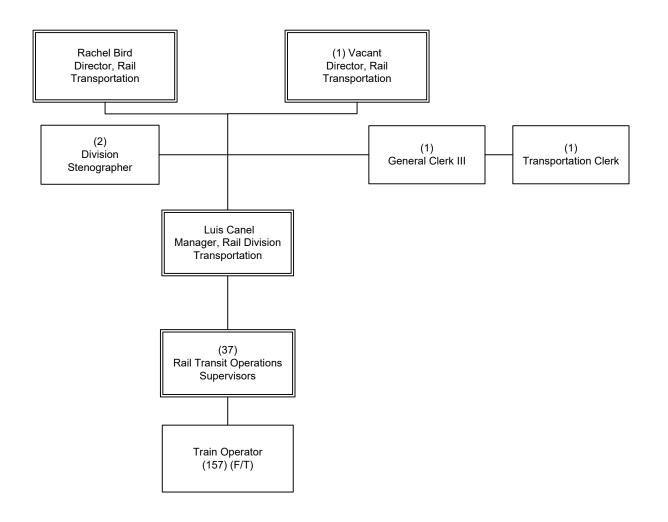
Department 3905 - Cost Center 3954



OPERATIONS
Rail Transit Ops Operations

Rail Transit Operations Gold Line

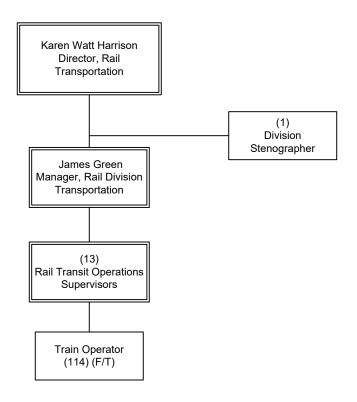
Department 3905 - Cost Center 3955 and 3958



OPERATIONS
Rail Transit Ops Operations

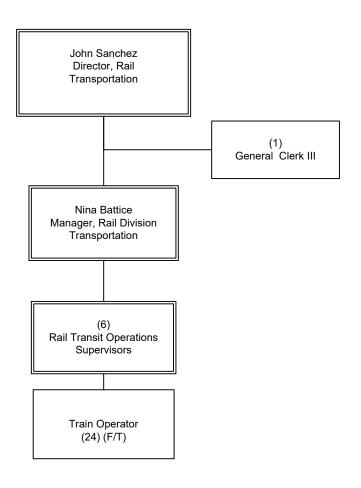
Rail Transit Operations Expo Line

Department 3905 - Cost Center 3959



Rail Transit Operations Crenshaw

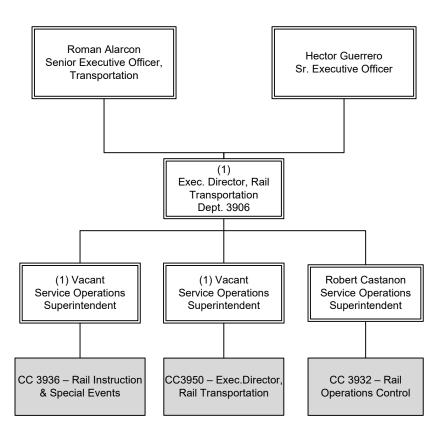
Department 3905 - Cost Center 3970



OPERATIONS
Rail Transit Ops Operations

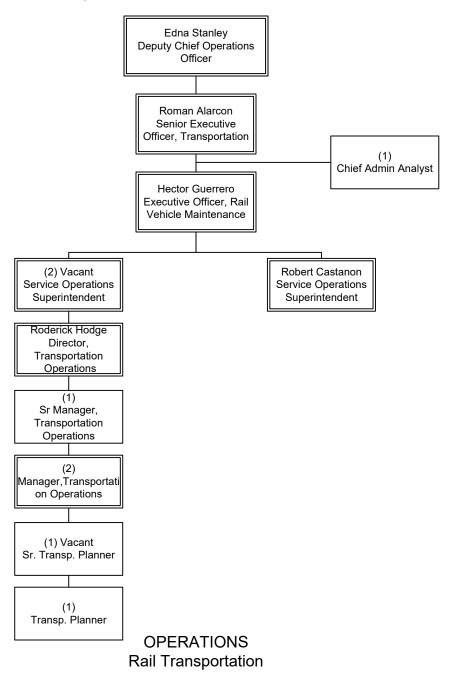
Executive Director, Rail Transportation

Department 3906 Overview



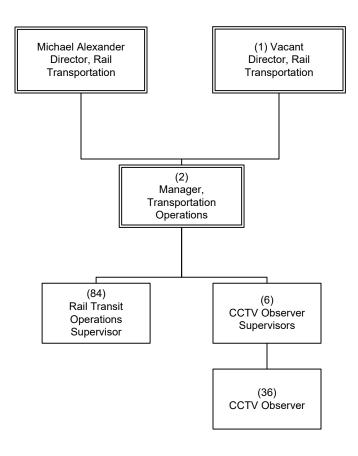
Executive Department, Transit Service Delivery

Department 3906 - Cost Center 3950



Rail Operations Control

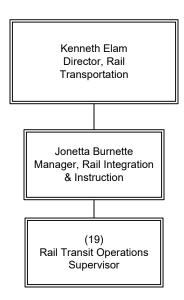
Department 3906 - Cost Center 3932



OPERATIONS
Rail Transportation

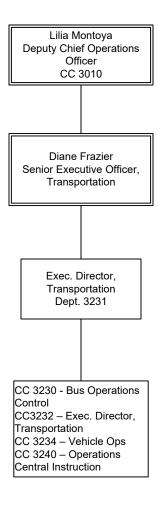
Rail Transit Operations Instruction

Department 3906 - Cost Center 3936



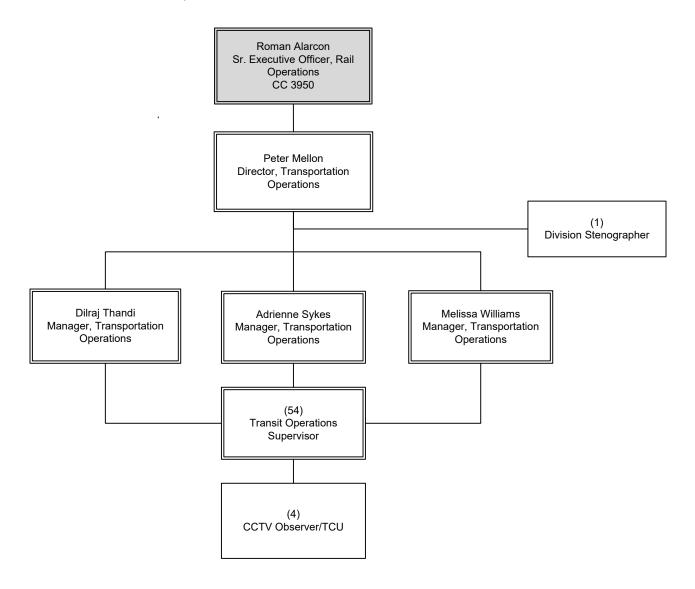
Executive Director, Transportation

Department 3231 Overview



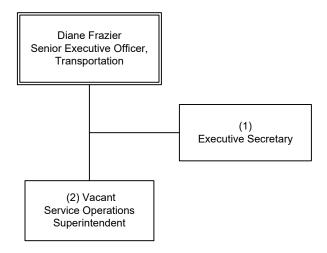
Bus Operations Control

Department 3231 - Cost Center 3230



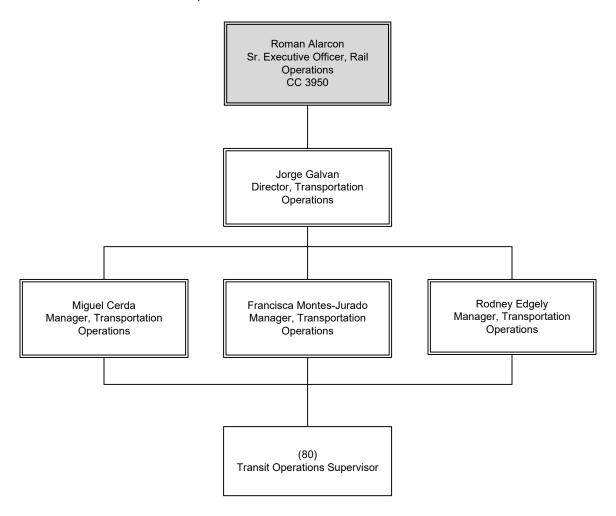
Executive Director, Transportation

Department 3231 - Cost Center 3232



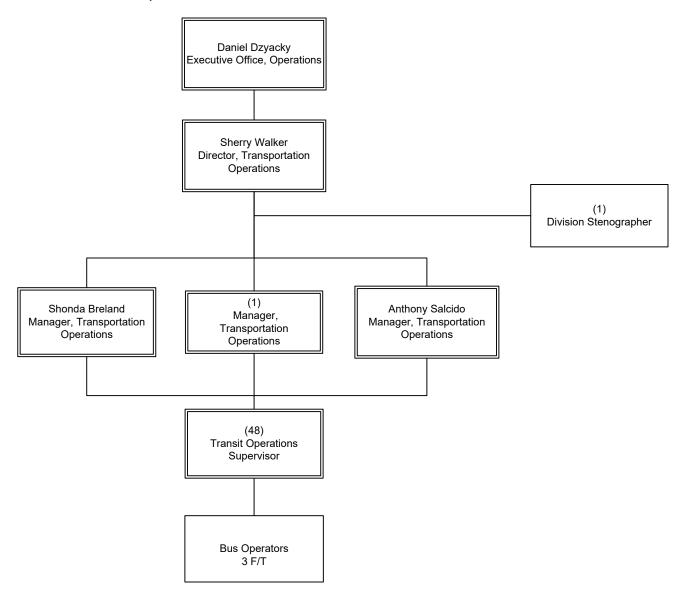
Vehicle Operations

Department 3231 - Cost Center 3234



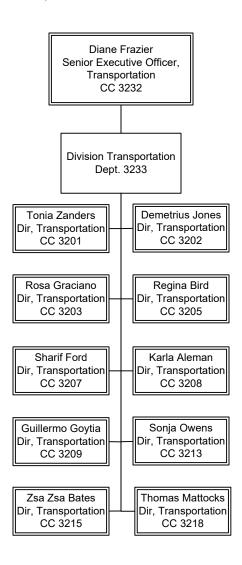
Operations Central Instruction

Department 3231 - Cost Center 3240

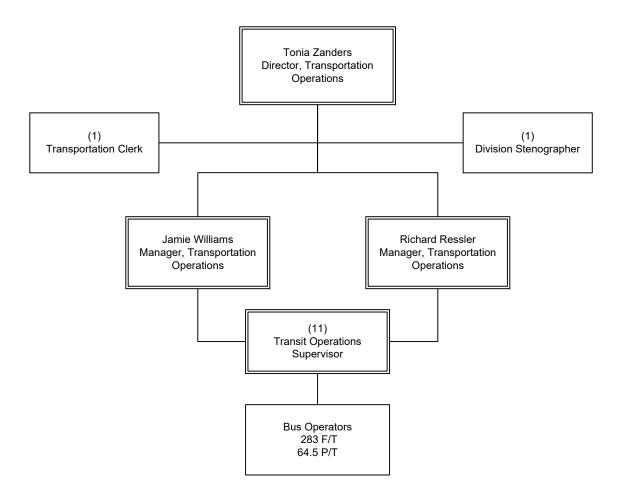


Division Transportation

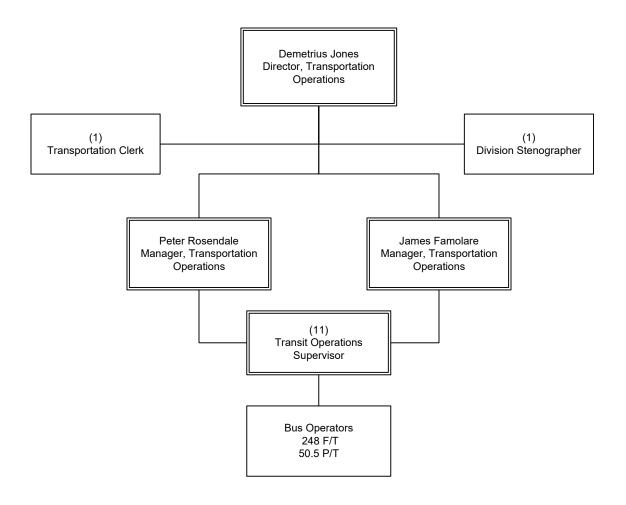
Department 3233 Overview



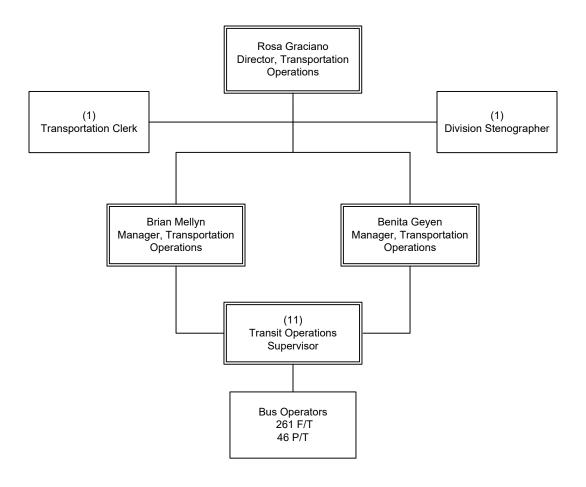
Department 3233 - Cost Center 3201



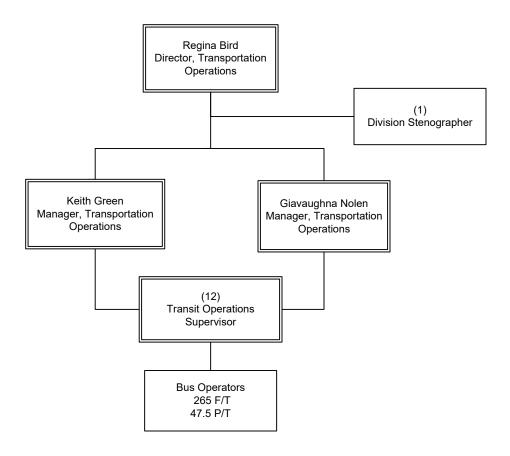
Transportation Division 2 Department 3233 – Cost Center 3202



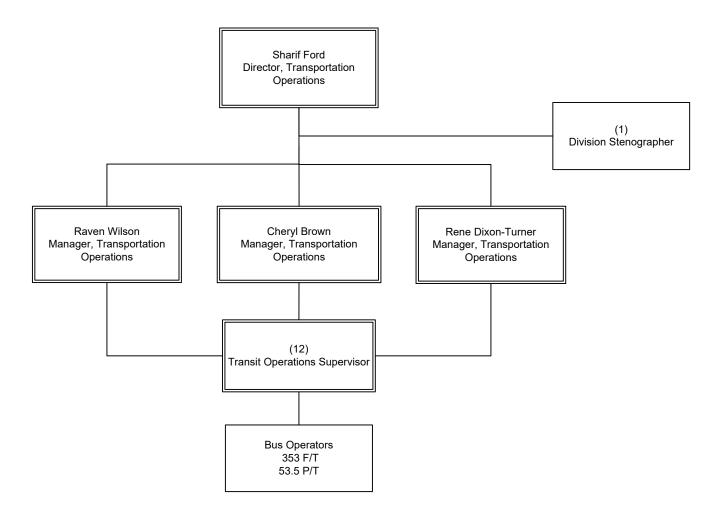
Department 3233 - Cost Center 3203



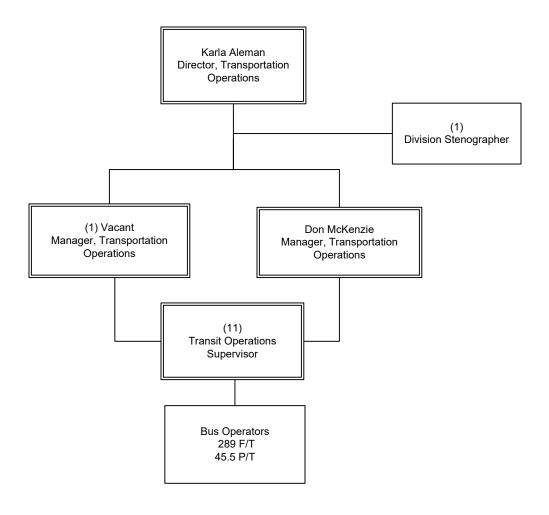
Department 3233 - Cost Center 3205



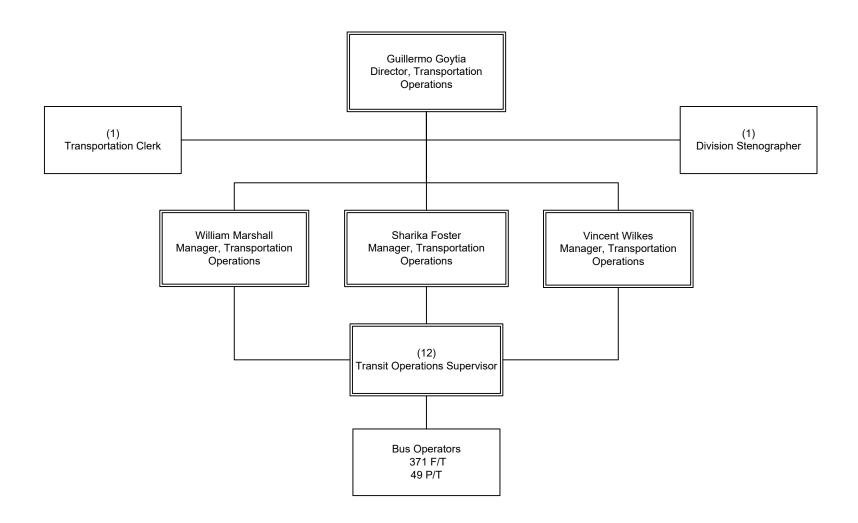
Department 3233 - Cost Center 3207



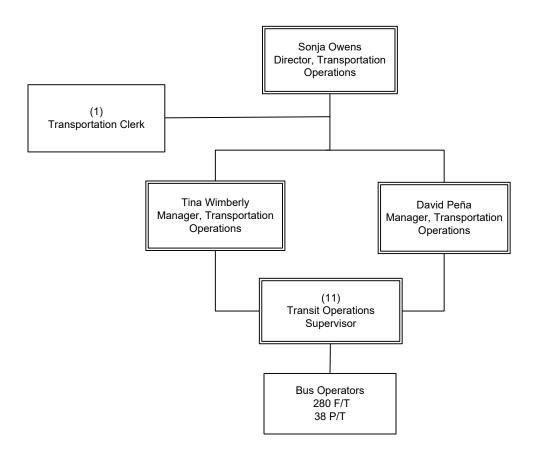
Department 3233 - Cost Center 3208



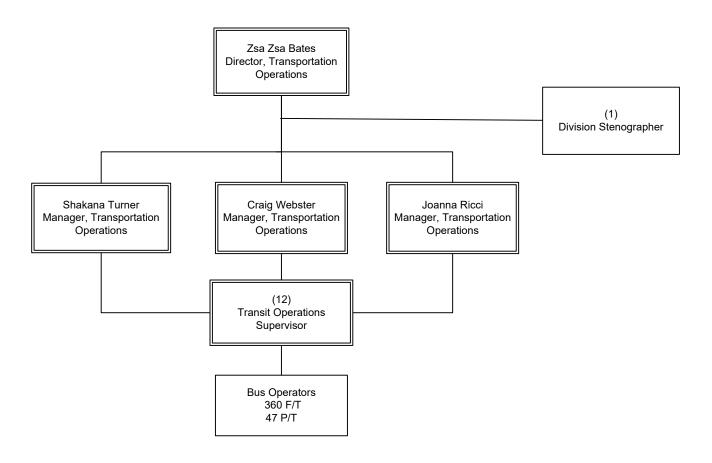
Transportation Division 9 Department 3233 – Cost Center 3209



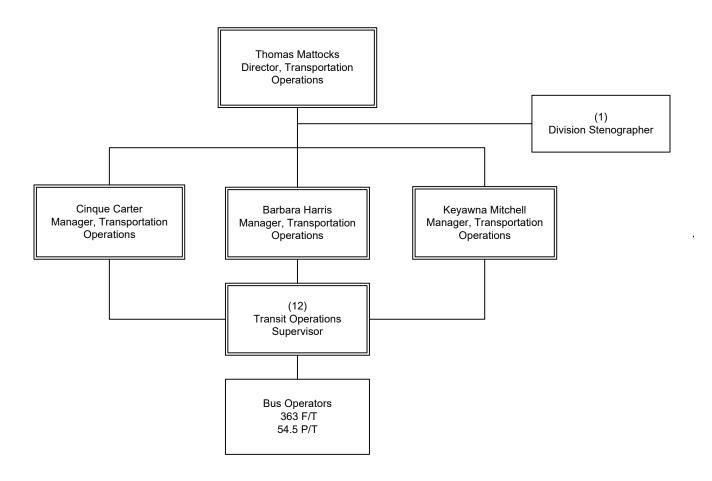
Transportation Division 13 Department 3233 – Cost Center 3213



Transportation Division 15 Department 3233 – Cost Center 3215

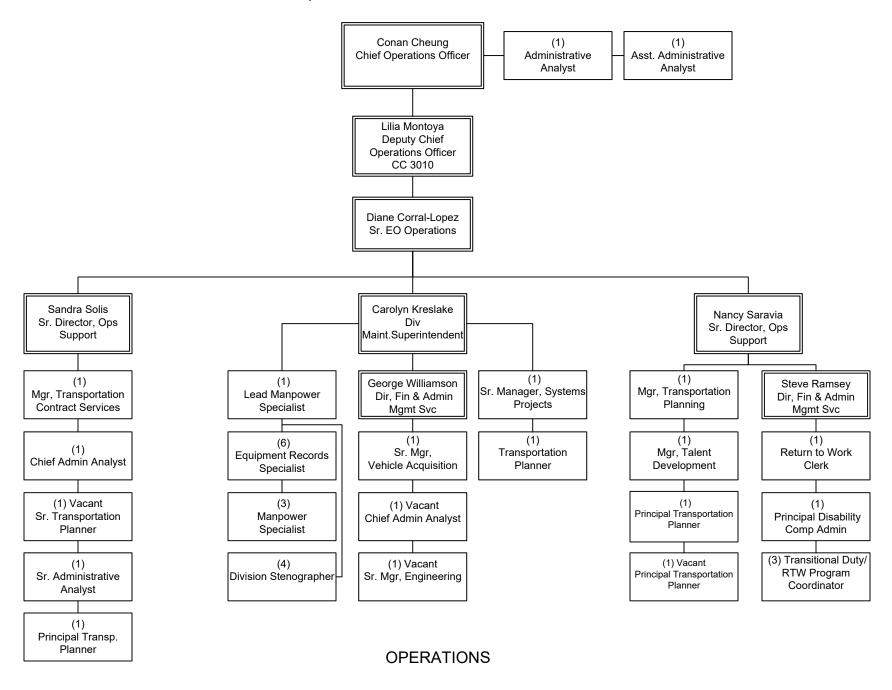


Department 3233 - Cost Center 3218



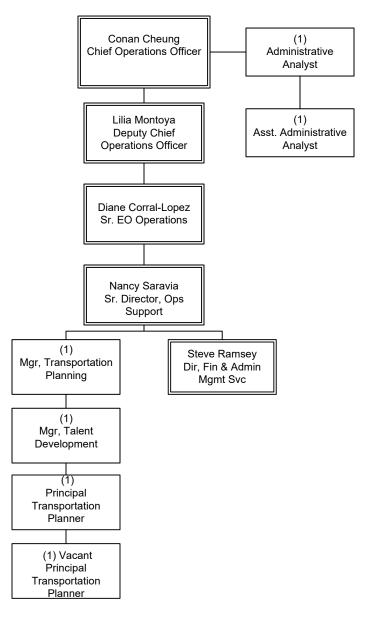
Executive Office – Transit Operations

Departments 3001 / 3011 / 3101 Overview



Executive Office, Transit Operations

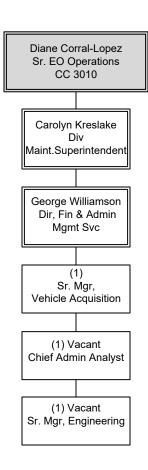
Department 3001 - Cost Center 3010



OPERATIONS
Executive Office, Transit Operations

Central Oversight and Analysis

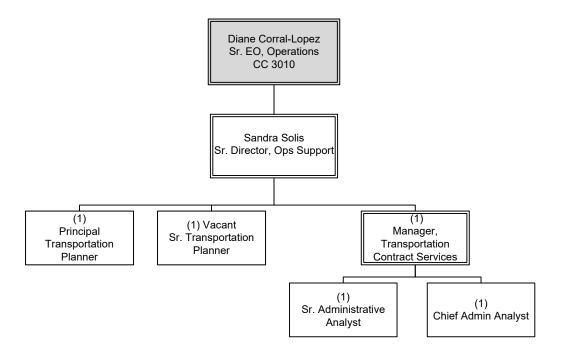
Department 3001 - Cost Center 3196



OPERATIONS
Executive Office, Transit Operations

Contract Services

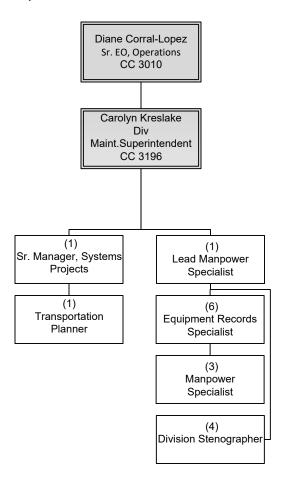
Department 3011- Cost Center 3590



OPERATIONS
Contract Services

Workforce Staffing

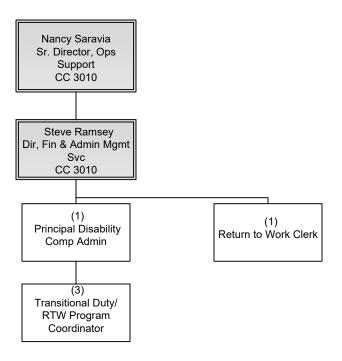
Department 3101 - Cost Center 3160



OPERATIONS
Workforce Management

Return to Work

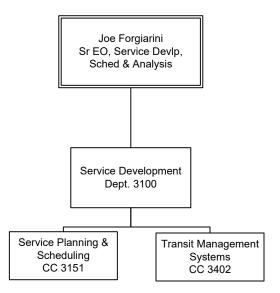
Department 3101 – Cost Center 3161



OPERATIONS
Workforce Management

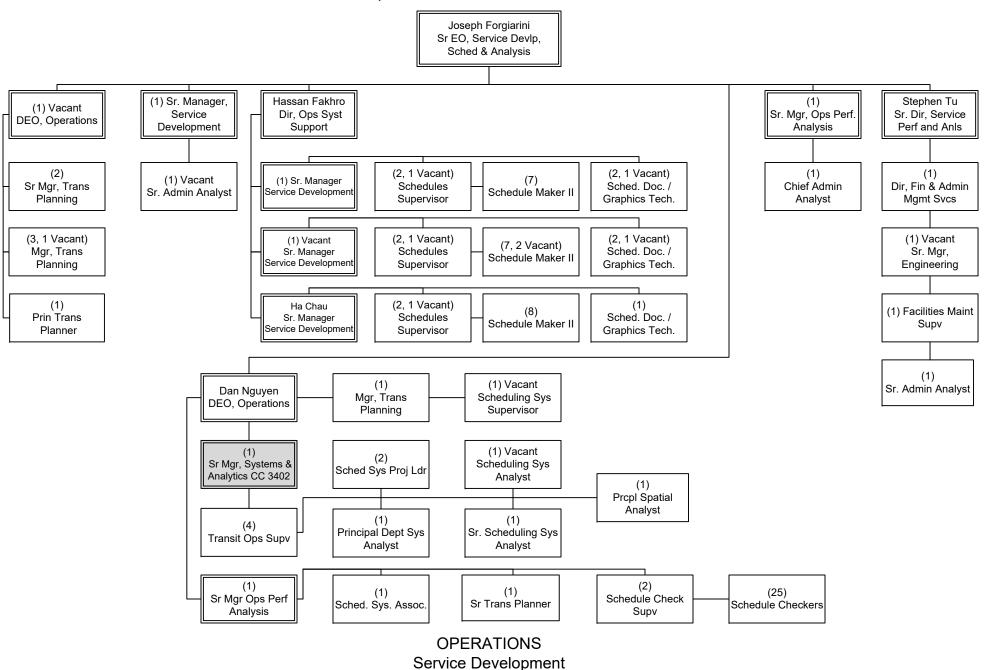
Service Development (Bus & Rail)

Dept 3100 Overview



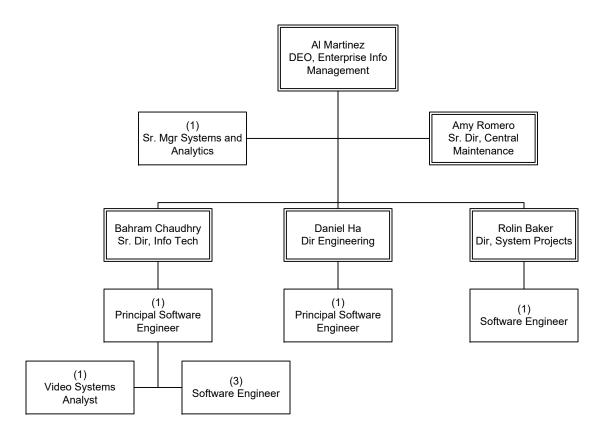
Service Planning & Scheduling

Department 3100 - Cost Center 3151



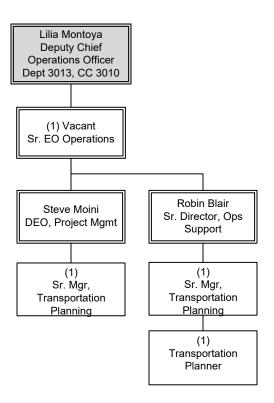
Transit Management Systems

Department 3100 - Cost Center 3402



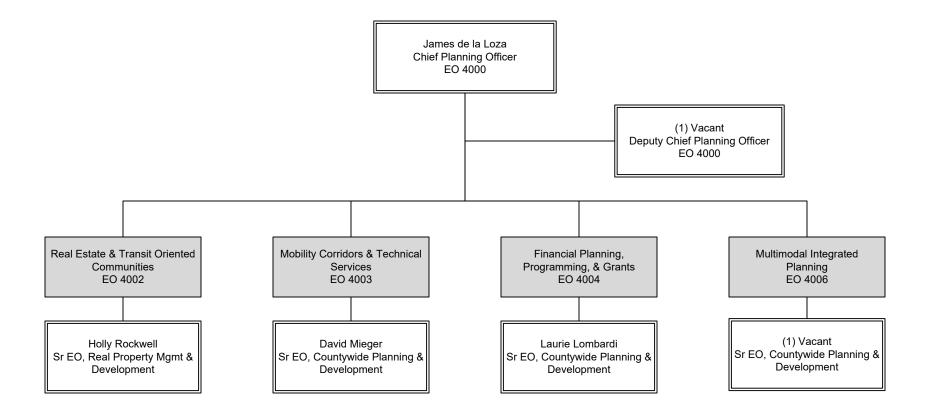
Operations Liaison and Planning

Department 3103 - Cost Center 3140



Countywide Planning & Development

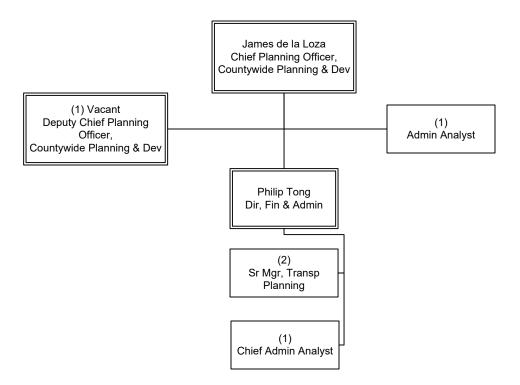
Overview



Planning & Development FTE's								
FTEs by Union	OFFICE OF CHIEF PLANNING OFFICER	REAL ESTATE & TRANSIT ORIENTED COMMUNITIES	MOBILITY CORRIDORS & TECHNICAL SERVICES	FINANCIAL PLANNING, PROGRAMMING, & GRANTS	MULTIMODAL INTEGRATED PLANNING	Union Total		
Non-Contract	7	40	52	48	45	192		

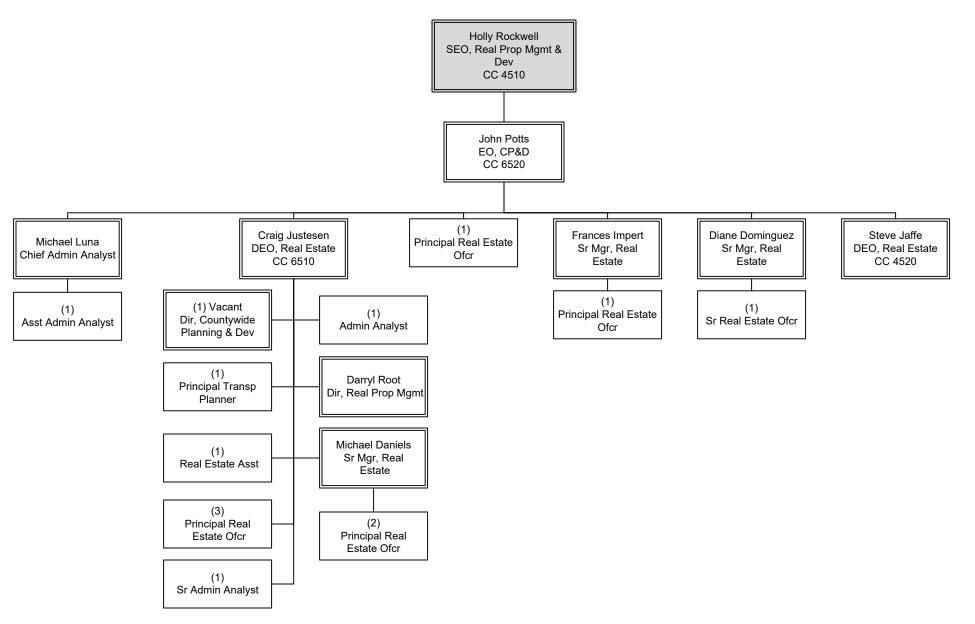
Planning and Development

Department 4001 - Cost Center 4010



Real Estate, Asset Mgmt, Union Station

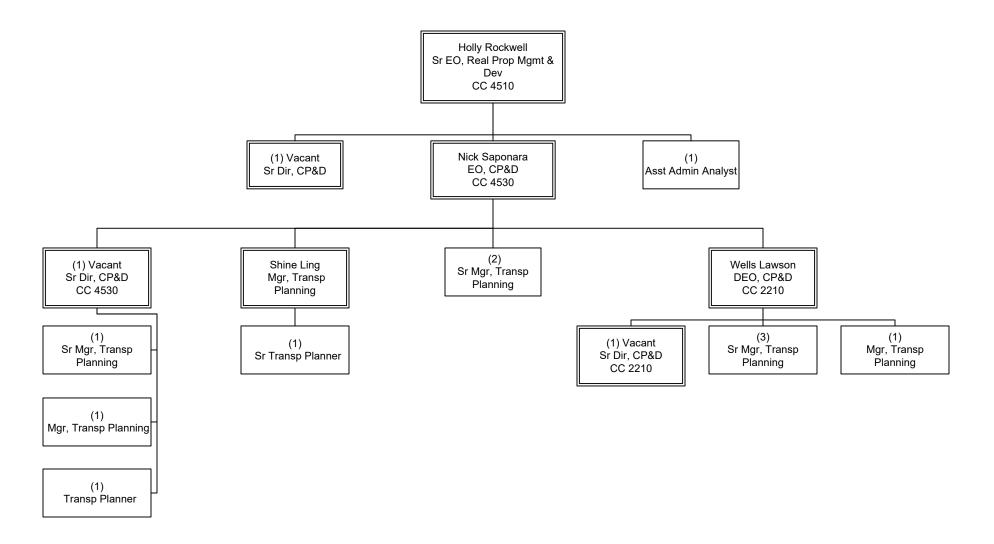
Department 4800 - Cost Centers 4520, 6510, 6520



COUNTYWIDE PLANNING & DEVELOPMENT Real Estate and TOC

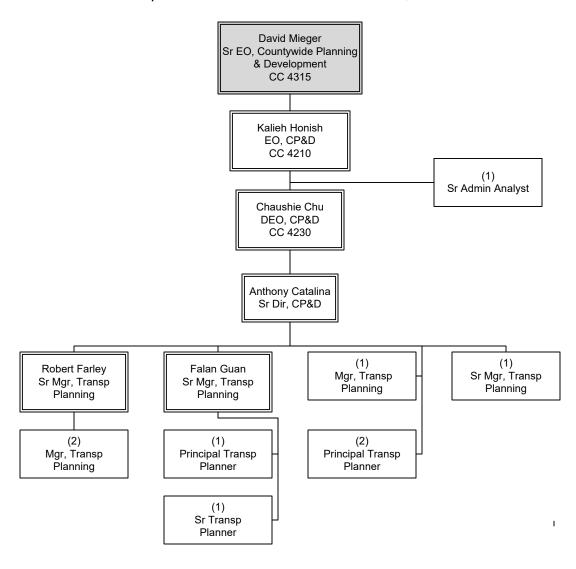
Exec Admin, Transit Oriented Communities

Department 4801 - Cost Centers 2210, 4510, 4530



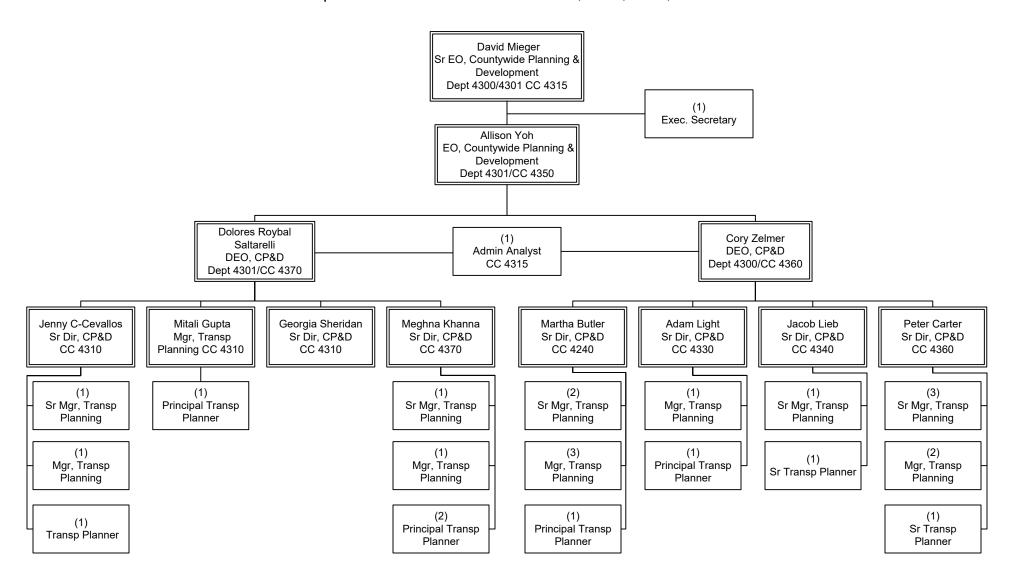
Technical Services

Department 4200 - Cost Centers 4210, 4230



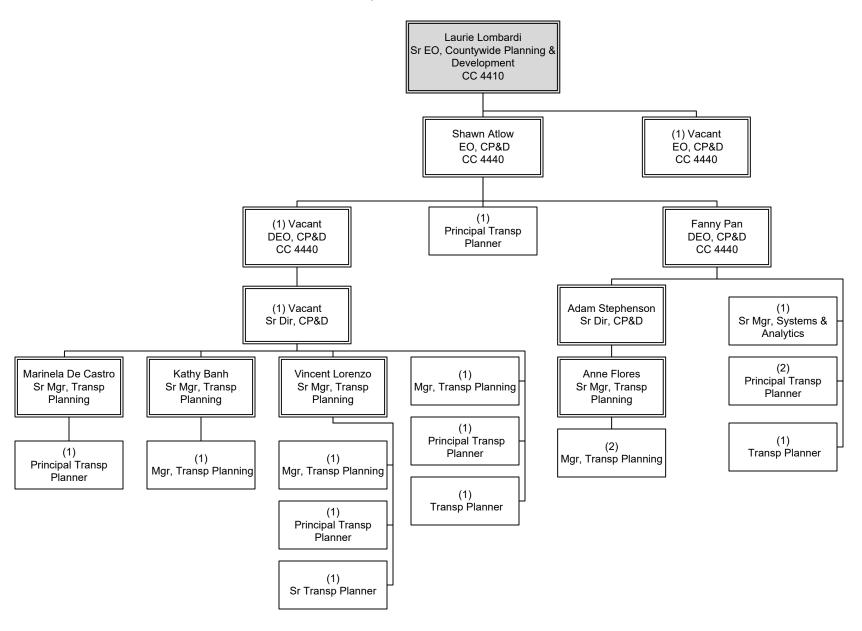
Mobility Corridors

Department 4300 – Cost Centers 4240, 4330, 4340, 4360 Department 4301 – Cost Centers 4310, 4315, 4350, 4370



Grants Management & Oversight

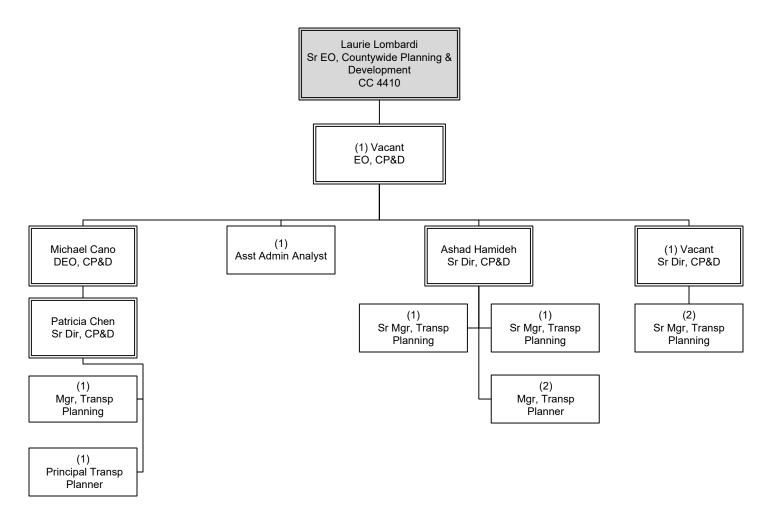
Department 4400 - Cost Center 4440



COUNTYWIDE PLANNING & DEVELOPMENT Financial Planning, Programming & Grants

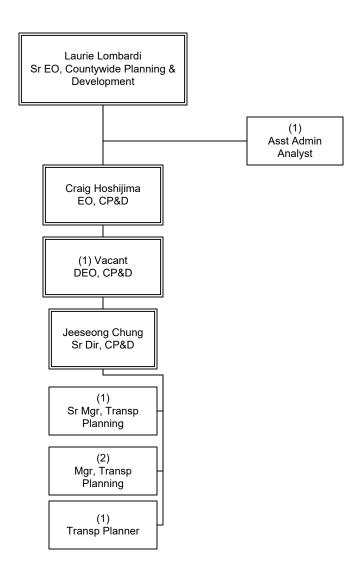
Federal/State Policy & Programming

Department 4401 - Cost Center 4420



Strategic Financial Planning

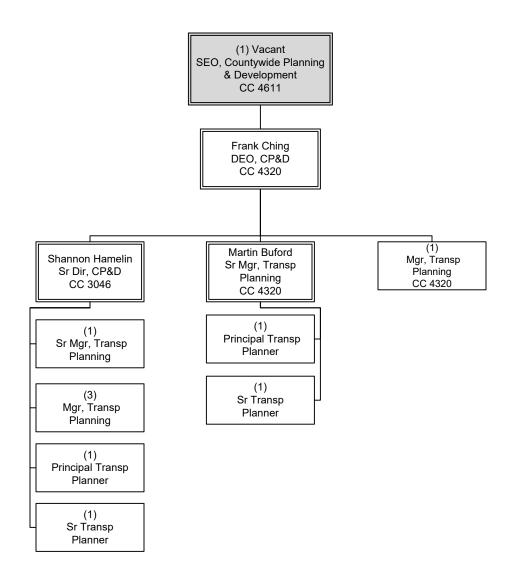
Department 4402 - Cost Center 4410



COUNTYWIDE PLANNING & DEVELOPMENT Financial Planning, Programming & Grants

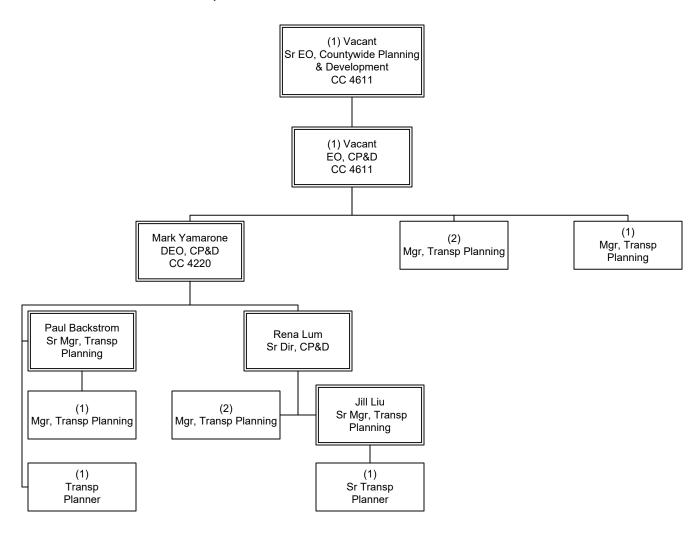
MIP -Transp. Demand Management

Department 4500 - Cost Centers 3046, 4320



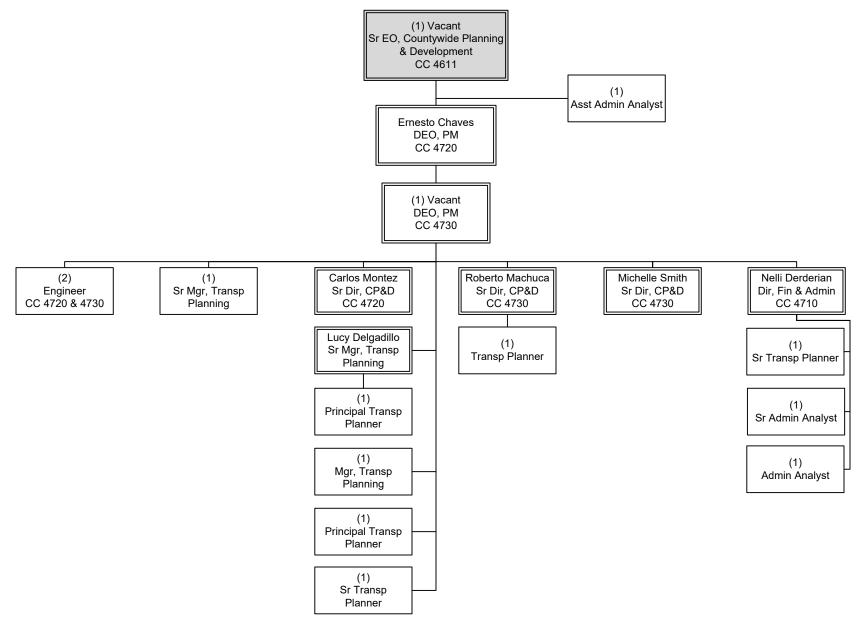
MIP - LRTP, Goods Movement, Regional Rail

Department 4600 - Cost Centers 4220, 4611



MIP – Complete Streets & Highways

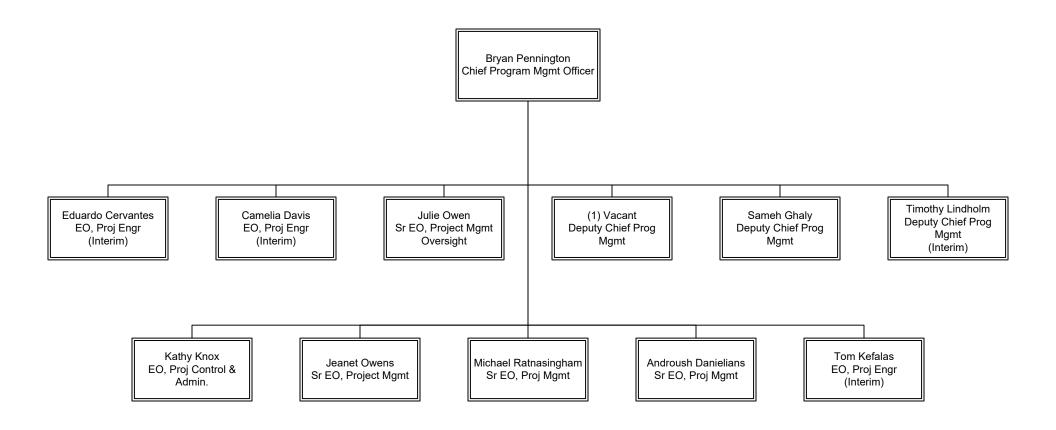
Department 4701 - Cost Centers 4710, 4720, 4730



COUNTYWIDE PLANNING & DEVELOPMENT Multimodal Integrated Planning

PROGRAM MANAGEMENT

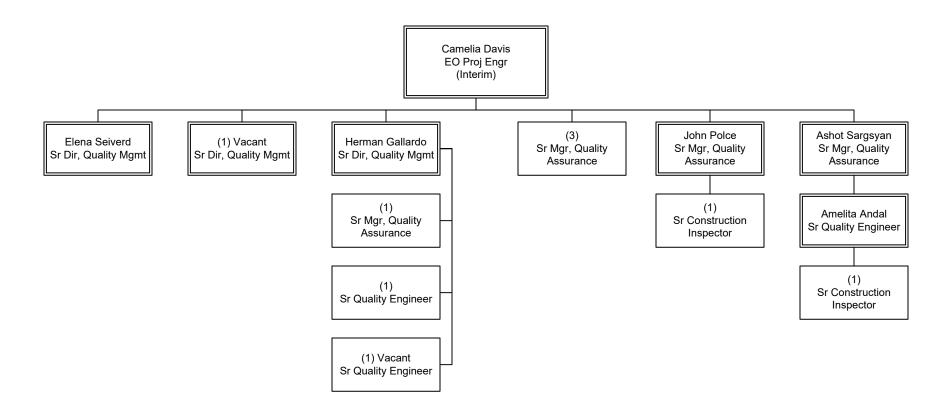
Program Management Overview



Program Management FTE's								
FTEs by Union	PROGRAM MANAGEMENT, TRANSIT	PROJECT CONTROL	REGIONAL RAIL	Union Total				
Non-Contract	208	65	10	283				

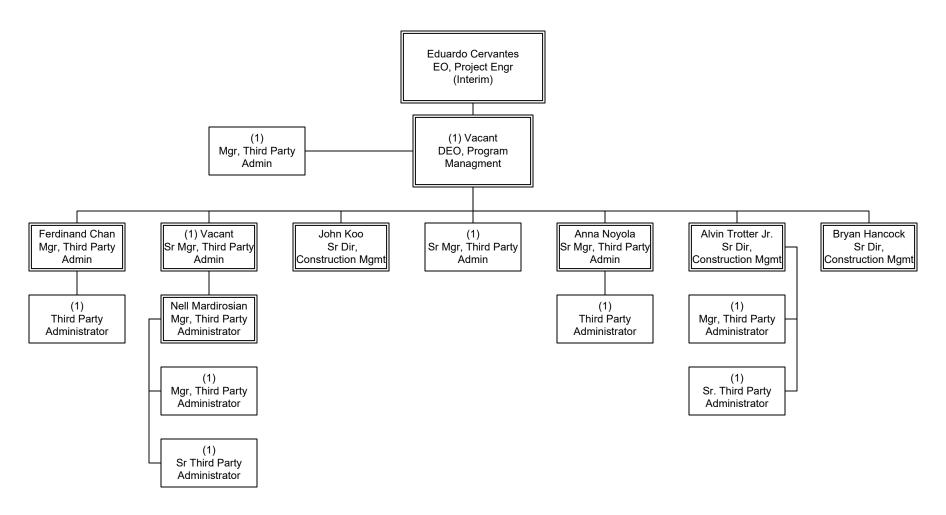
Quality Assurance/ Compliance

Department 8100 - Cost Center 8110



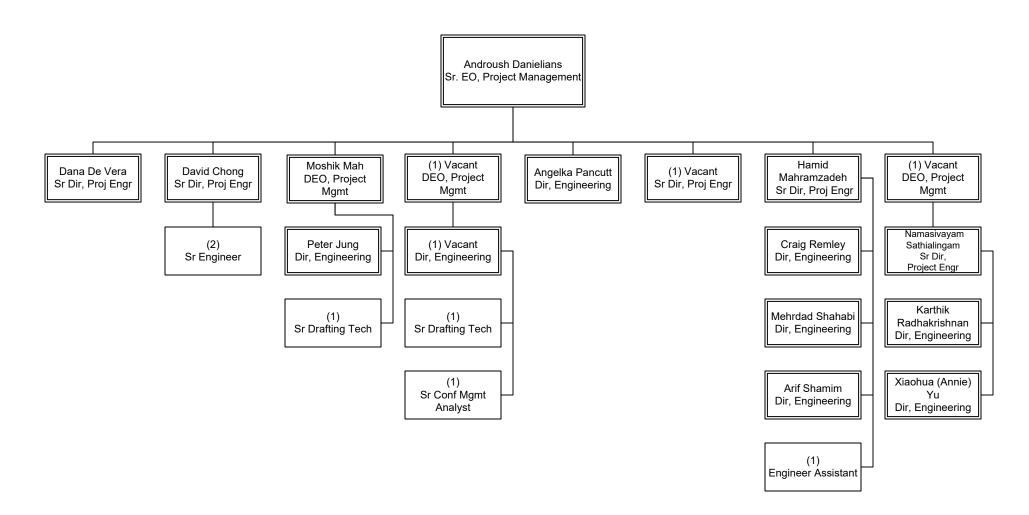
Third Party Administration

Department 8025 - Cost Center 8430



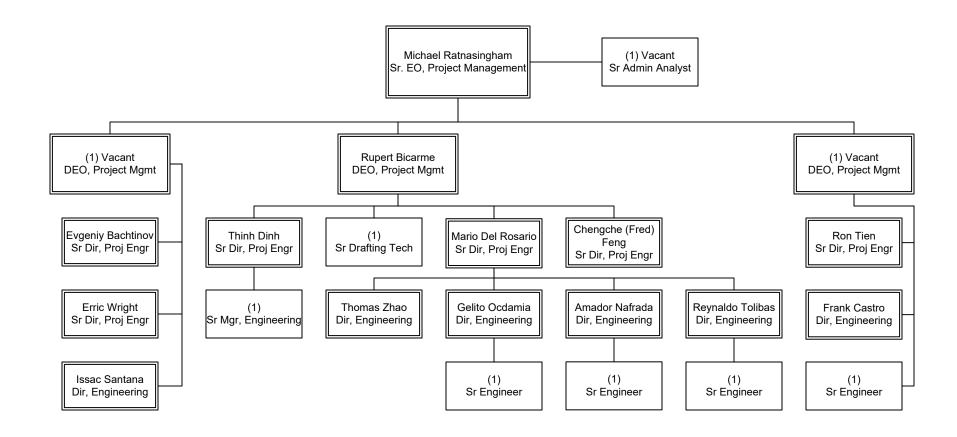
Major Capital Project Engineering

Department 8300 - Cost Center 8320



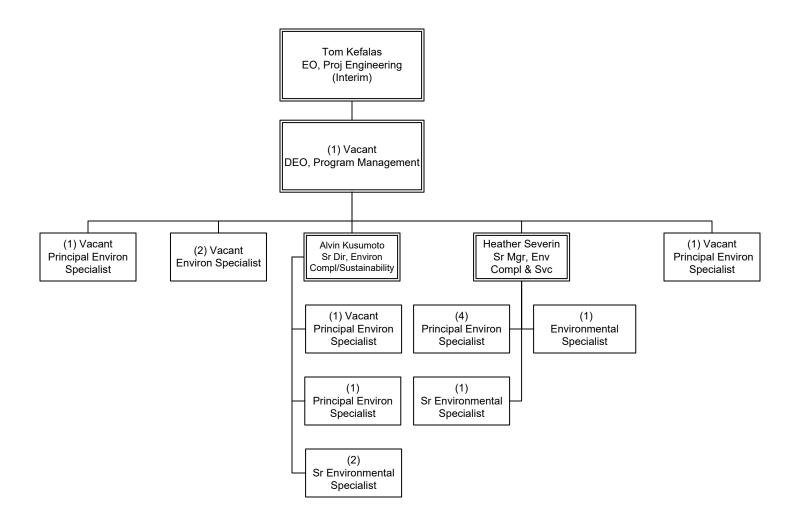
Systems Engineering

Department 8300 - Cost Center 8330



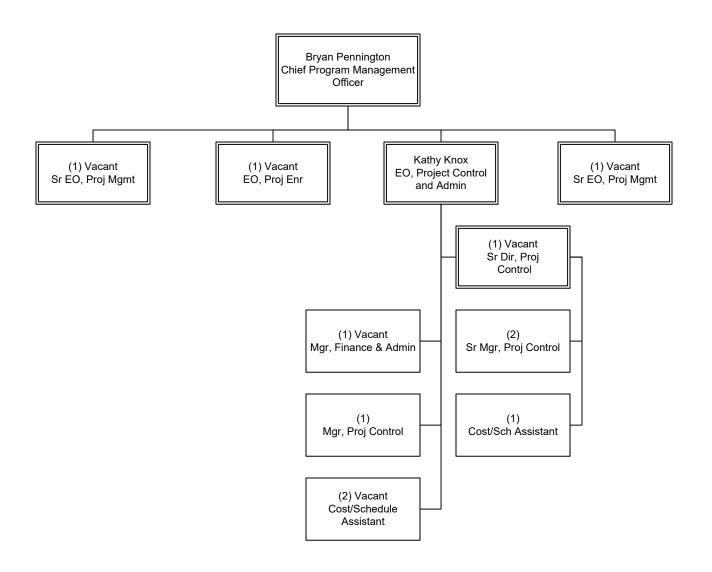
Environment Compliance

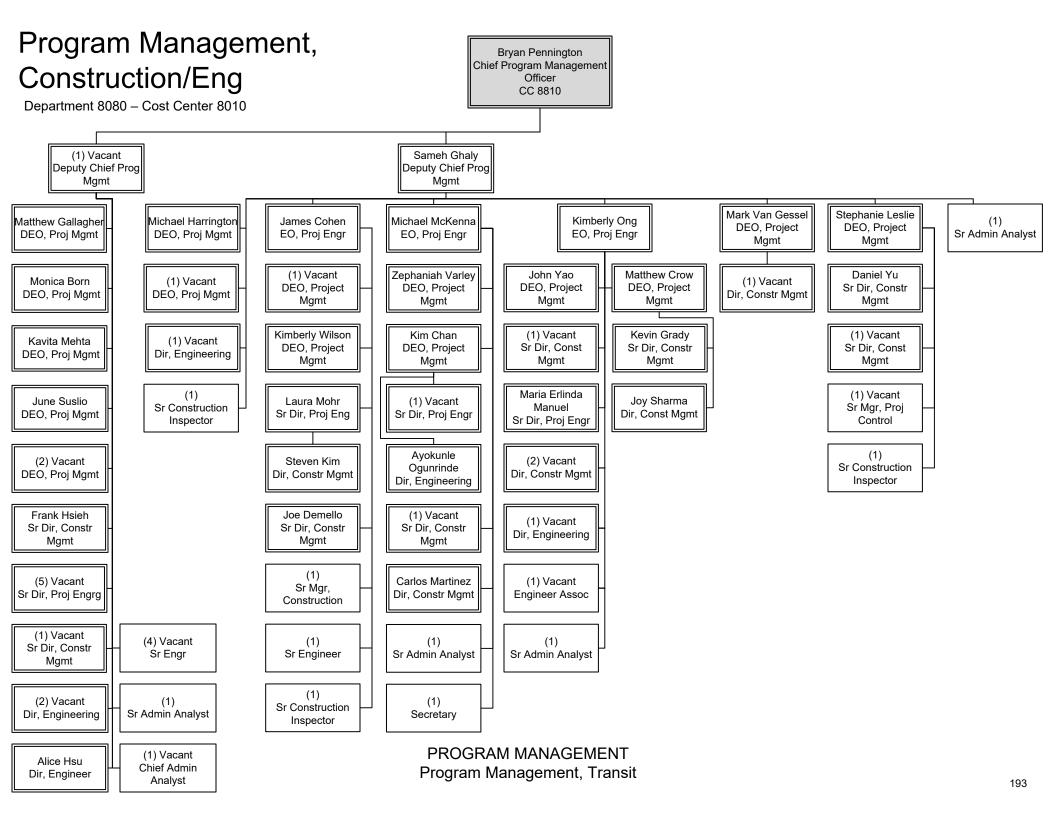
Department 8400 - Cost Center 8420



Executive Office, Finance/Administration

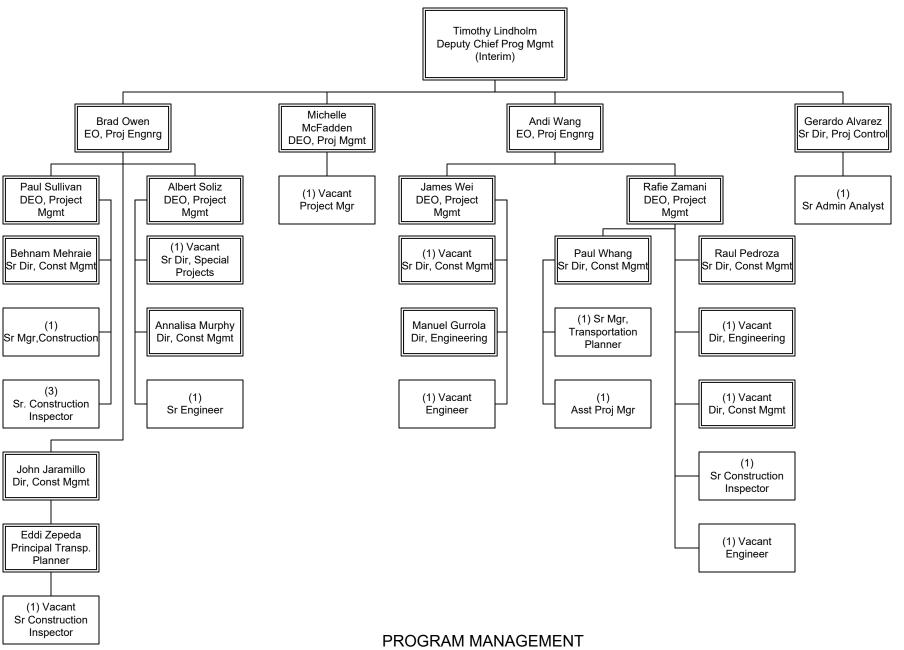
Department 8800 - Cost Center 8810





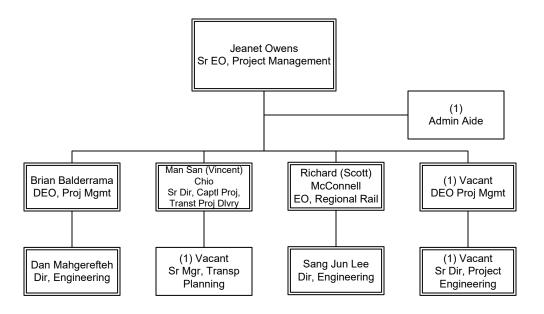
Alternative Delivery/ Construction Mgmt

Department 8080 - Cost Center 8410



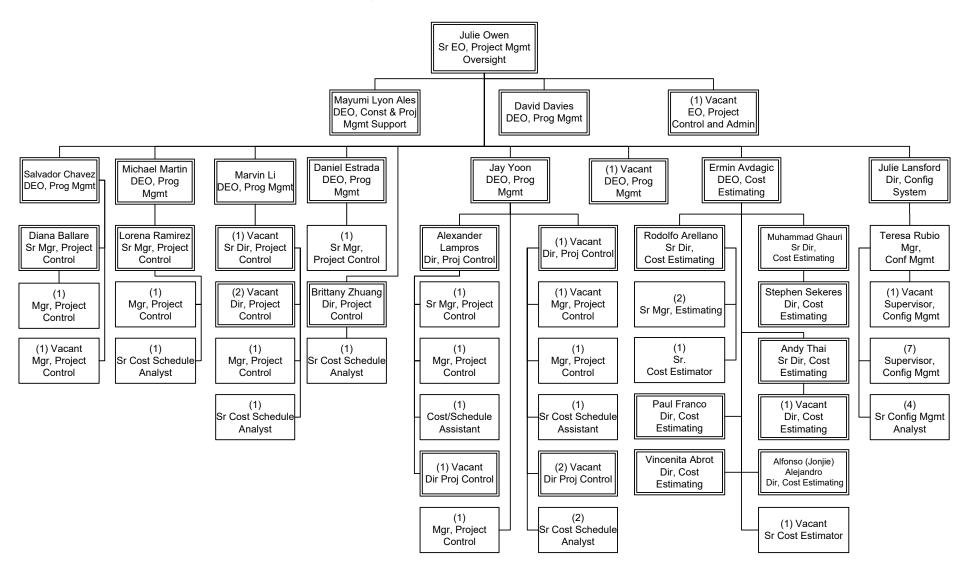
Regional Rail

Department 2402 - Cost Center 2415

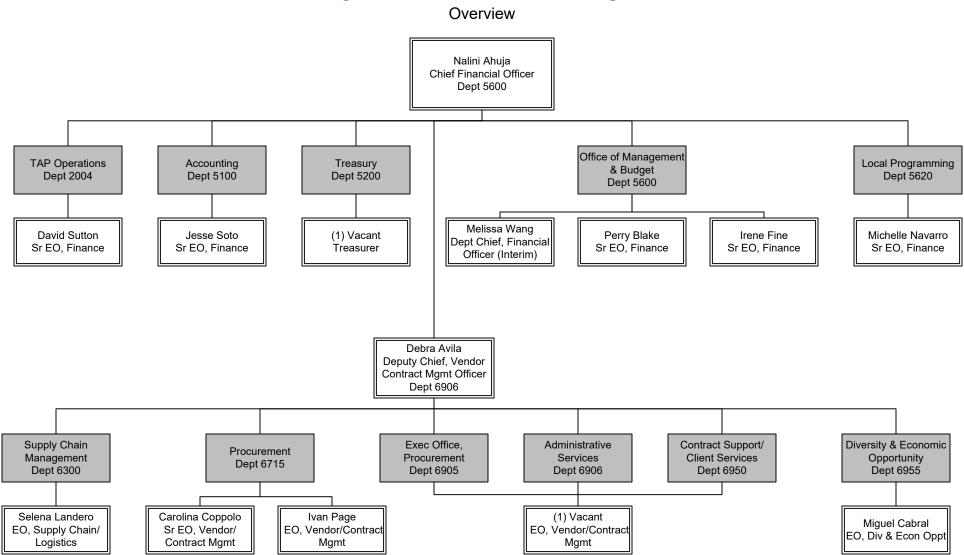


Program Control

Department 8600 - Cost Center 8610



Strategic Financial Management



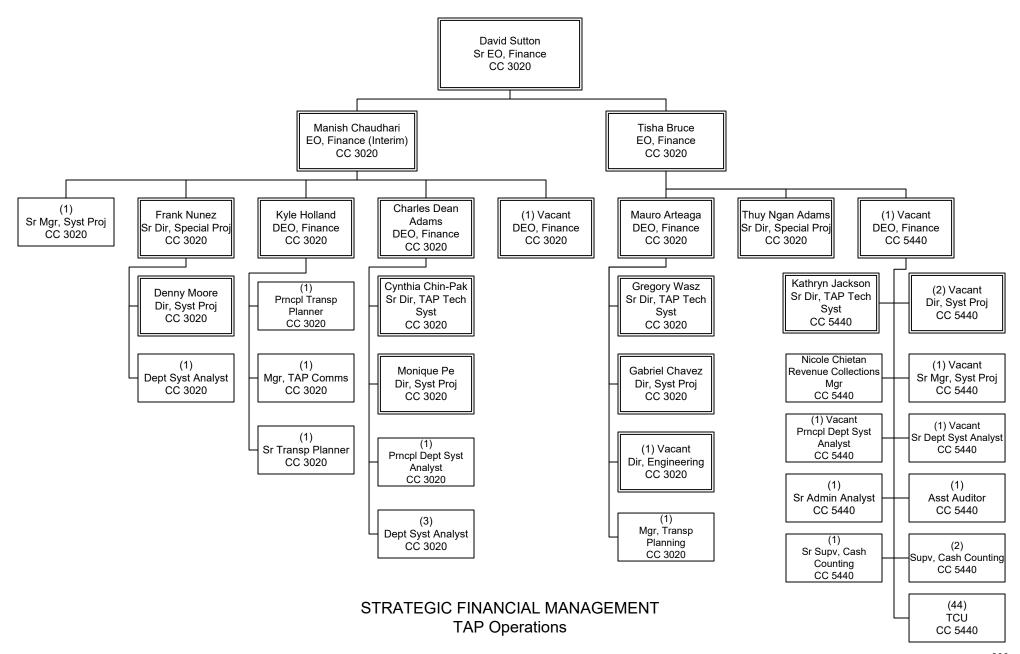
Strategic Financial Management FTE's

									Office of Management & Budget				
FTEs by Union	ADMINISTRATIVE SERVICES	CONTRACT SUPPORT/CLIENT SERVICES	DIVERSITY & ECONOMIC OPPORTUNITY	EXECUTIVE OFC., PROCUREMENT	PROCUREMENT	SUPPLY CHAIN MANAGEMENT	ACCOUNTING	TREASURY	TAP OPERATIONS & FARE MANAGEMENT	LOCAL PROGRAM & OMB	Union Total		
Non-Contract	3	12	31	11	66	53	48	10	40	67	341		
AFSCME	-	-	-	-	-	15	-	-	3	-	18		
TCU	-	5	•	-	-	143	23	ı	44	-	215		
ATU	-	-		-	-	3	-	-	-		3		
Department Total	3	17	31	11	66	214	71	10	87	67	577		

^{*} This organization chart reflects an overstatement of one (1) FTE from the FY23 Adopted Book due to recent organizational realignment.

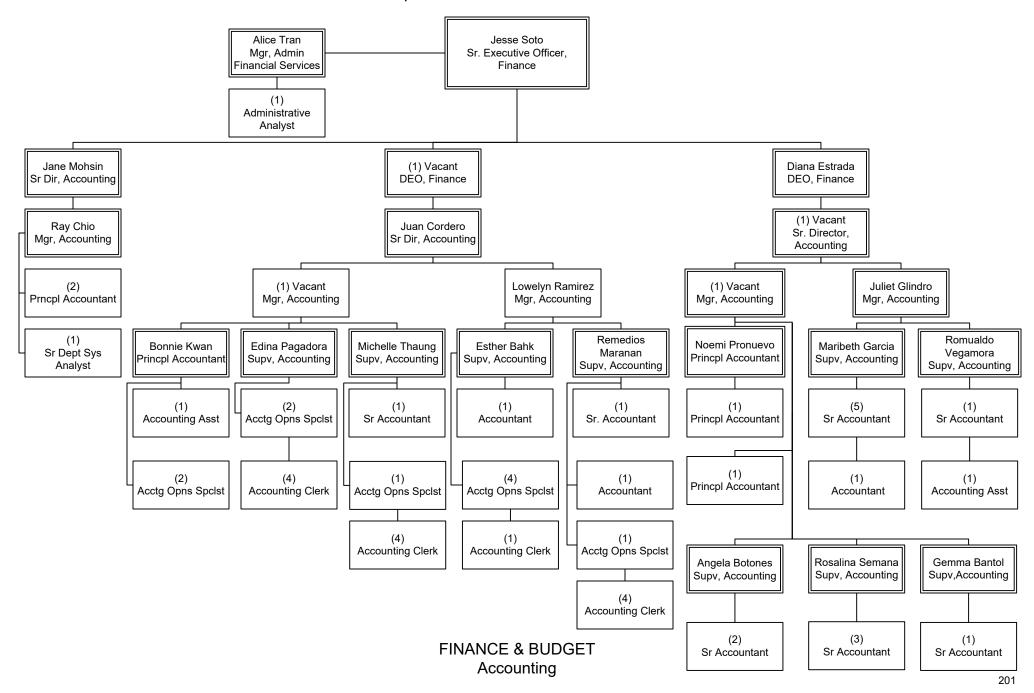
TAP Operations

Department 2004 - Cost Centers 3020 & 5440



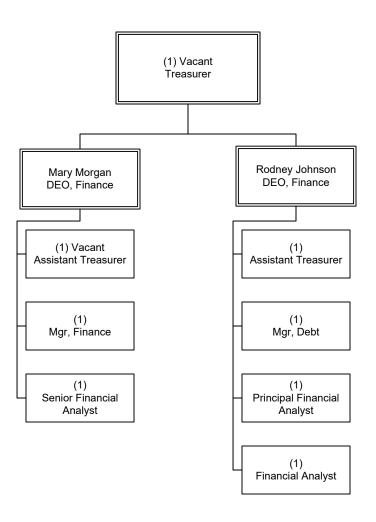
Accounting

Department 5100 - Cost Center 5110



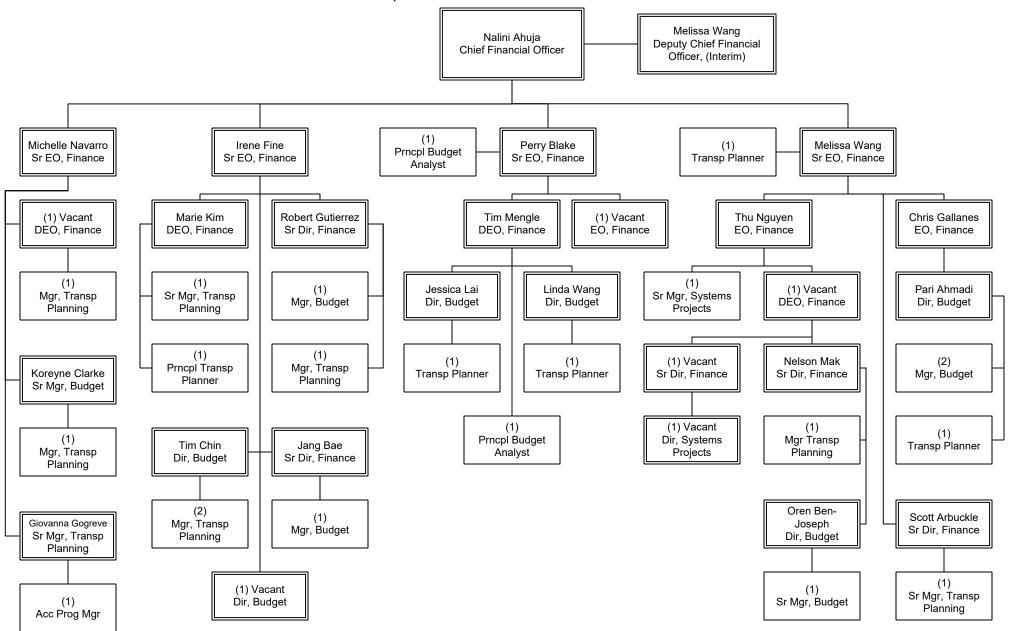
Treasury

Department 5200 - Cost Center 5210



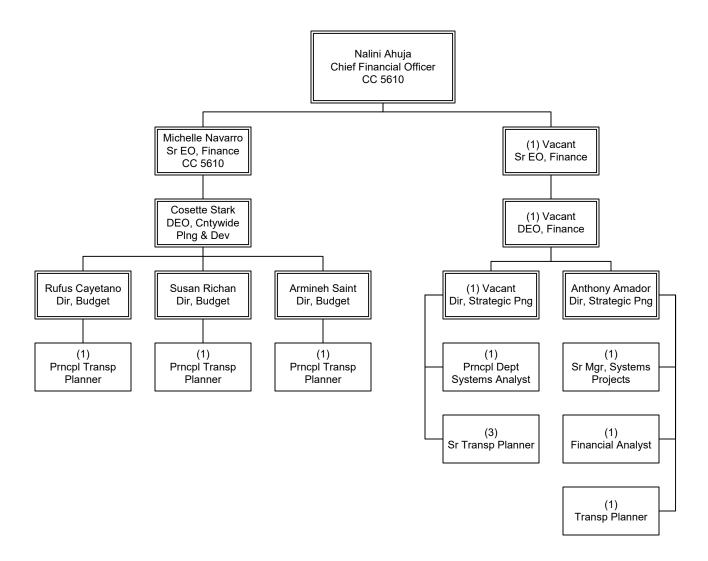
Office of Management & Budget

Department 5600 - Cost Center 5610



Local Programming

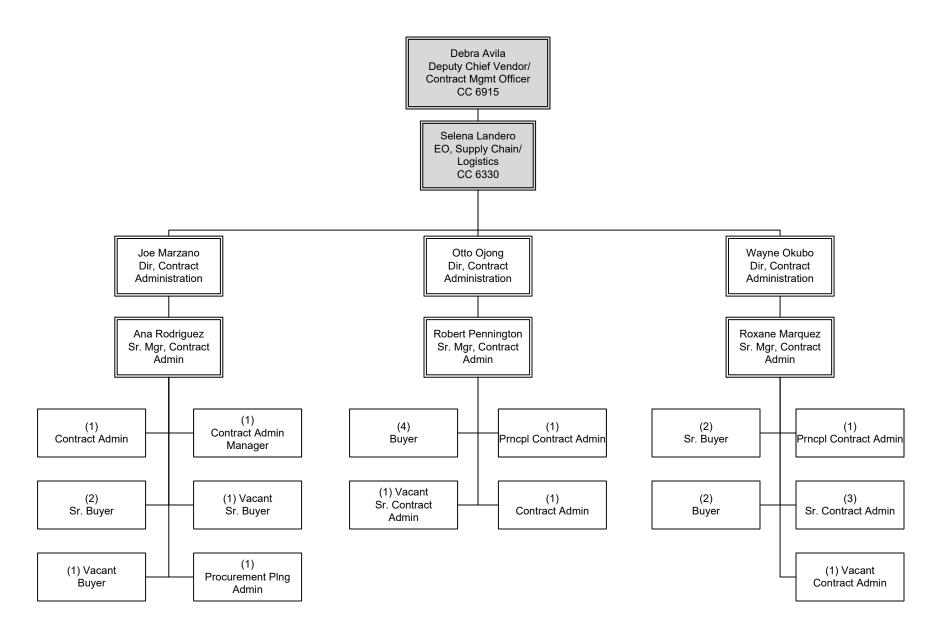
Department 5600 - Cost Center 4430



FINANCE & BUDGET
Office of Management & Budget

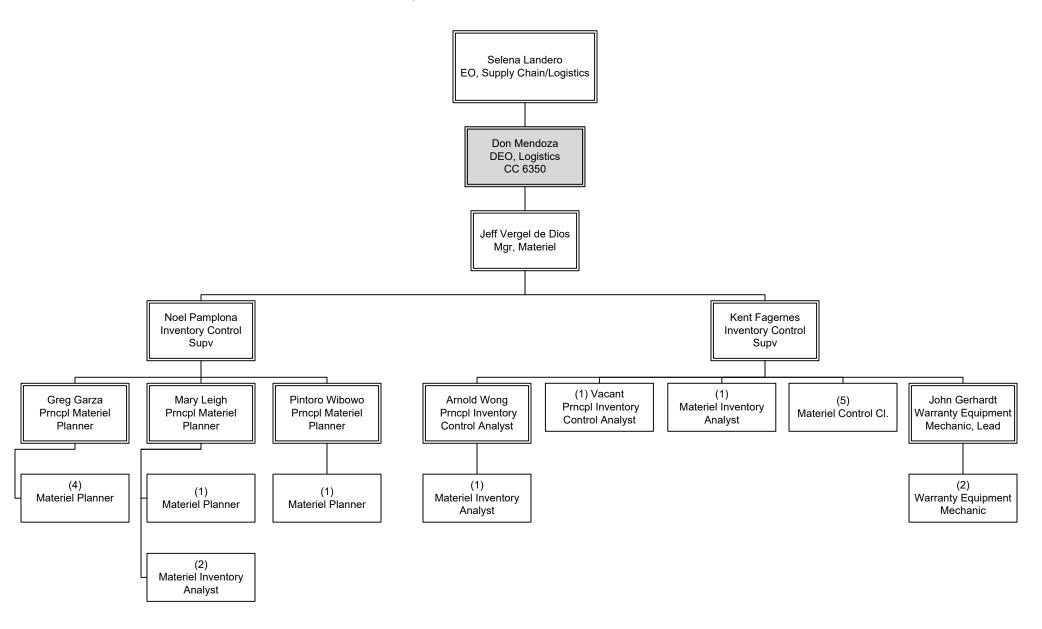
Acquisition Management Services

Department 6300 - Cost Center 6320



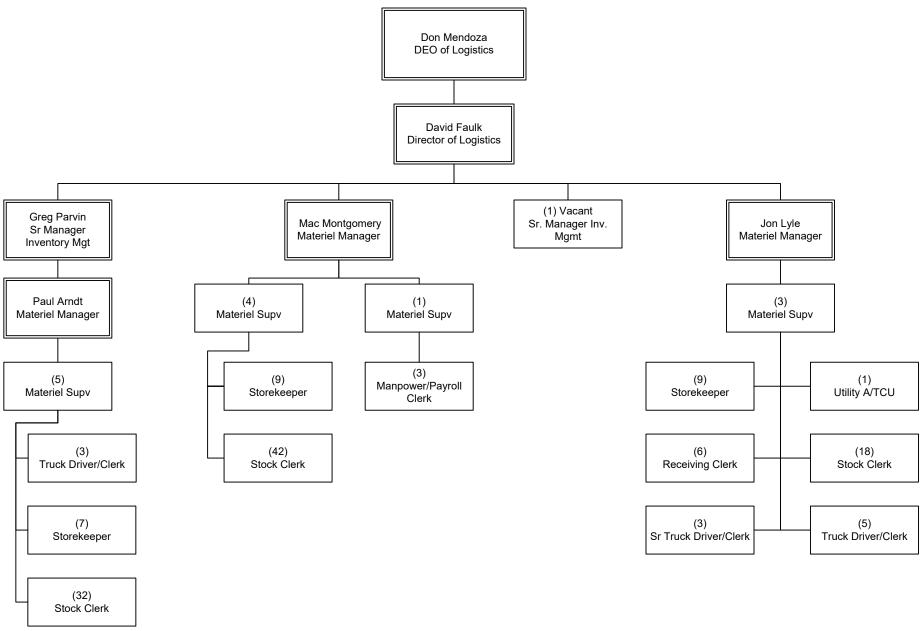
Inventory Management

Department 6300 - Cost Center 6330



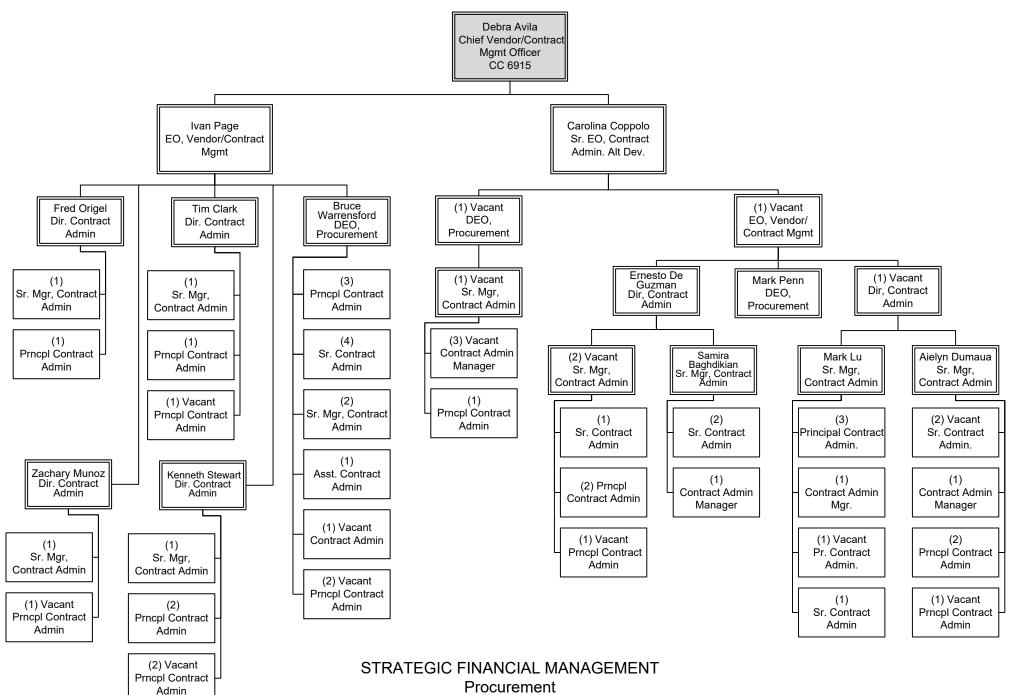
Logistics

Department 6300 - Cost Center 6350



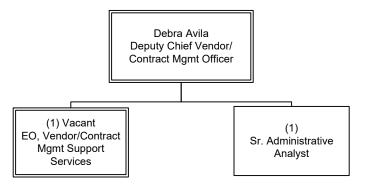
Procurement

Department 6715 - Cost Center 6940



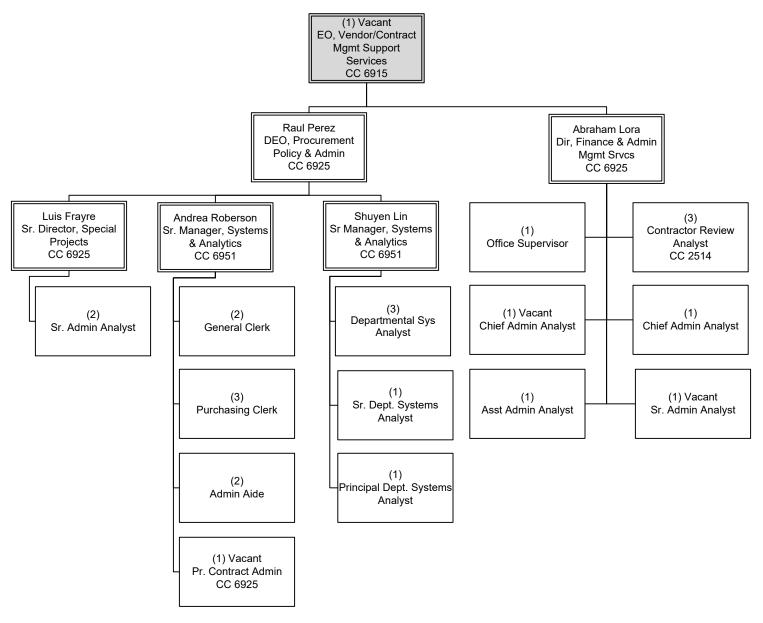
Administrative Services

Department 6906 - Cost Center 6915



Contract Support/Client Services/Admin & Policy

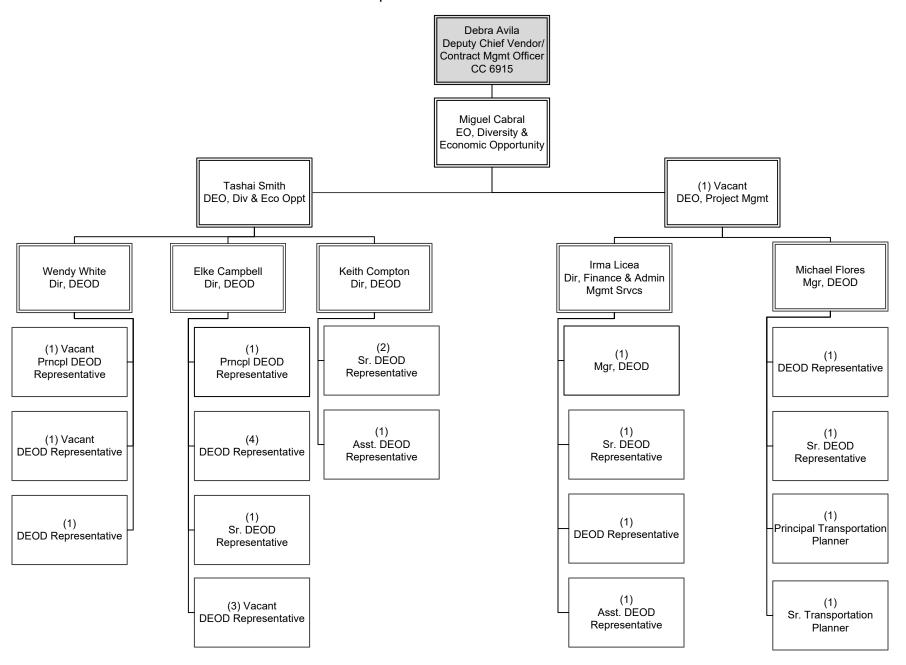
Department 6905 – Cost Center 6925 Department 6950 – Cost Centers 2514, 6951



STRATEGIC FINANCIAL MANAGEMENT Executive Ofc, Procurement; Contract Support/Client Services

Diversity & Economic Opportunity

Department 6955 - Cost Center 2130



STRATEGIC FINANCIAL MANAGEMENT Diversity & Economic Opportunity

Los Angeles County
Metropolitan Transportation Authority
One Gateway Plaza
Los Angeles, CA 90012-2952

213.922.6000

metro.ne

9 @metrolosangeles

f losangelesmetro

