WHERE ARE THE FUTURE TRANSIT MAINTENANCE TECHNICIANS COMING FROM?

Table of Contents

LIST OF TABLES	3
LIST OF FIGURES	4
INTRODUCTION	5
RESEARCH METHODS	
Telephone Interviews	
National Transit Maintenance Technician Recruitment and Retention Survey	6
Objective	6
Methodology & Procedure	6
Survey Results	7
CHARACTERISTICS OF THE WORKFORCE	9
An Aging Workforce	9
Types of Technicians	12
Demographic Changes	14
ISSUES AFFECTING EMPLOYMENT	14
Poor Working Environment	15
Working Hours	15
Compensation	15
The Economy	20
Constant Changes in Technology	20
INNOVATIVE STRATEGIES	24
Continuing Education and Professional Development	24
Recruiting Strategies	27
Retention	31
CONCLUSION	36
APPENDIX A	37
APPENDIX A (Continued)	39
APPENDIX B	40
RESOURCES	42

LIST OF TABLES

Table 1-1	Response Rate By Question	8
Table 1-2	U.S. Population Aged 25 and Older By Age, 2000, 2010	10
Table 1-3	Occupations With the Greatest Percentage of Workers Aged 45 and Older Permanently Leaving the Occupation, 1998-2000	12
Table 1-4	Hourly Pay Rate	17
Table 1.5	Training and Professional Development Opportunities	23
Table 1-6	Recruitment Techniques.	30
Table 1-7	Opportunities for Overtime.	34
Table 1-8	Techniques For Retaining Technicians	35

LIST OF FIGURES

Figure 1-1	Age of Technicians	11
Figure 1-2	Number of Diesel and Automotive Mechanics	13
Figure 1-3	Technicians Pay Per Hour.	17
Figure 1-4	Technician Belonging to Unions.	18
Figure 1.5	Percentage of HS Graduates Enrolling In College 1993-1998	21
Figure 1-6	Length of Employment.	31

INTRODUCTION

Under contract with the Florida Department of Transportation (FDOT), the Center for Urban Transportation Research (CUTR) was asked to research and assess the future of the transit maintenance technician workforce. The main scope of this project focuses on this question: "Where are the future transit maintenance technicians coming from?" Will transit agencies be able to attract and retain the number of technicians necessary to maintain their vehicles in the coming years? Unfortunately, these questions do not have a simple answer. There are many factors that contribute to the ongoing dilemma of recruiting and keeping transit maintenance technicians.

RESEARCH METHODS

This report identifies and addresses many of the key factors that affect the transit maintenance technicians of today and the issues that affect their employment. Researchers assigned to this project used information and research from census data and the Bureau of Labor Statistics (BLS). Additionally, telephone interviews were performed throughout the scope of this project to obtain additional information from public transit maintenance managers. Lastly, a survey instrument was created, distributed and analyzed by CUTR staff to obtain additional demographic information.

Telephone Interviews

Several transit agencies were selected at random and contacted via telephone for interviews. Additional phone interviewees were selected based on research discovered.

National Transit Maintenance Technician Recruitment and Retention Survey

Objective

The National Transit Maintenance Technician Recruitment and Retention Survey was undertaken in order to achieve a number of specific objectives. The main objectives of the survey were to:

- collect data nationally that would be useful in determining the size of the current transit maintenance technician population;
- identify demographic characteristics of transit maintenance technicians;
- understand issues that affect transit maintenance technicians; and
- gather relevant information necessary to understand and analyze the health of the industry

Methodology & Procedure

A questionnaire, developed by the Center for Urban Transportation Research (CUTR) asked 13 questions that would allow for the collection of descriptive information regarding demographic characteristics of transit agencies. Additionally, specific questions were asked about the retention and recruitment procedures and programs offered by transit agencies nationwide.

CUTR used a graduate assistant to receive, cumulate, and enter the data received from the returned surveys. The 2001 American Public Transportation Associate (APTA) directory was used to locate addresses for transit agencies. None of the agencies received advance notice that they would be surveyed. Agencies were sent a survey with a self-addressed

stamped envelope via U.S. Mail. Included with the survey were two return options. Respondents were offered a mail-back option with a self-addressed, stamped, envelope or it could be returned via facsimile. The survey was also posted on the Florida Department of Transportation/CUTR's Maintenance Forum Listserv. Surveys were printed in English only.

Survey Results

The results of the survey are analyzed throughout this report. The majority of questions on the survey were open-ended in nature, requiring respondents to write in their response. Attachment A is a copy of the survey that was distributed to Human Resource Managers, Maintenance Managers, Directors, and General Managers. The overall response rate was 21.3%, which is average for this type of survey. The responses to each question are summarized and analyzed below.

Table 1-1 presents response rates by question. Questions 1 and 10 received the largest response rate of 100%. The overall response rate was good with the exception of Questions 5 (79%) and 8 (82%).

Table 1-1
Response Rate By Question

Question #	Question	Response Rate
Question 1	What is the name and address of your agency?	100%
Question 2	How many technicians do you employ?	98%
Question 3	How many technicians fall into the following age ranges: 18-24, 25-34, 35-44, 45-64, 65 or older?	95%
Question 4	How many of those will be retiring from their positions within the next: five years/ten years?	92%
Question 5	Please list any opportunities for supplemental pay through overtime work.	79%
Question 6	How many of your technicians are ASE certified?	89%
Question 7	How many of your technicians have completed formal trade school training?	82%
Question 8	What is the average length of employment for a technician at your agency?	92%
Question 9	How much do your technicians get paid per hour?	90%
Question 10	What additional training and professional	100%
	development opportunities does your agency offer?	
Question 11	How do you recruit technicians?	98%
Question 12	How do you retain your technicians? Pay well, incentive programs, etc.	93%
Question 13	How many of your technicians belong to a union?	96%

CHARACTERISTICS OF THE WORKFORCE

It is critical to look at the nation as a whole, in order to determine the status of today's workforce. Once we examine the general workforce, we can then begin to identify key issues and concerns that will affect public transit technicians. This section will identify demographic and technological shifts in the maintenance technician field. There are many characteristics of the workforce that affect the ability to retain and replace employees. Agencies need to understand the changing characteristics of the overall workforce in order to identify those changes that may directly impact the public transit maintenance fields.

An Aging Workforce

We are starting to see, and will continue to see, an increase in the number of people retiring due to baby boomers entering the age of retirement and a thriving economy which allows them the flexibility of early retirement. The era of the baby boomers began in 1946 and continued through 1964. During those years, nearly 76 million people were born. As the oldest of the baby boomers enter into the age of retirement in the next several years, their departure from the workforce will cause a sudden and definite impact. The movement of baby boomers into retirement will affect many professions, including that of the public and private sector maintenance technician. There will be a larger number of jobs available than people to fill the positions. It is critical for transit agencies to understand and prepare for this phenomenon.

Table 1-2, allows us to understand the overall US population by age demographic. Table 1-2, U.S. Population Aged 25 and Older By Age, 2000 and 2010, shows the population distribution by age. The 55 to 64 age cohort shows a significant increase of more than 47 percent between 2000 and 2010. In addition, while the number of people aged 25-64 is

expected to increase by about 12.8 million over a ten year period, almost 90 percent of this increase is projected to occur among persons aged 55 to 64.

Based on the data represented in Table 1-2, there will be a significantly higher number of individuals entering into retirement age in the near future. The true results of this change in age demographic and how it will affect the employment of our population is unknown.

Table 1-2
U.S. Population Aged 25 and Older By Age, 2000 & 2010
[Numbers in thousand]

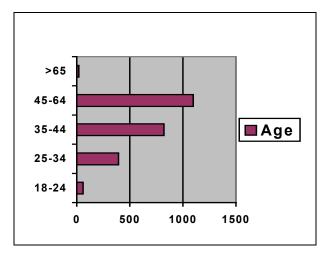
Age & Sex	2000	2010	Level Change	% Change
25 to 34 years	37,234	38,291	1,057	2.8
35 to 44 years	44,659	38,520	-6,139	-13.7
45 to 54 years	37,030	43,565	6,535	17.6
55 to 64 years	23,962	35,284	11,322	47.2
65 years >	34,709	39,407	4,698	13.5

Source: Jennifer Cheeseman Day, Population Projections of the United States by Age, Sex, Race and Hispanic Origin: 1995 to 2050, Current Population Reports, Series P-25-1130 (Bureau of the Census, 1996)

To narrow down the age demographic to just transit maintenance technicians, CUTR included an age distribution question in their national survey. According to survey results analyzed by CUTR the majority (51%) of today's technicians are age 45 and older. This indicates that a large percentage of people within this industry will be entering into the age of retirement within the next 10-15 years.

Figure 1-1 graphically distributes technicians by age according to the survey results. These results correlate with the research that the Department of Labor has completed. Those technicians born at the beginning half of the baby booming years are 55 and younger and represent 51 % of the respondents. Those born in the later half of the baby booming years are 37 (35-44) and younger, representing 38%. Only 18% fall into the 25-34 age range category and only 3% are in the 18-24 category.

Figure 1-1 Age of Technicians



Source: National Transit Maintenance Technician Recruitment and Retention Survey, 2001, Center for Urban Transportation Research, University of South Florida.

Because actual retirement age can vary from person to person, it was important to ask agencies, how many of their technicians would retire within the next 5-10 years. Approximately, 12% percent of the technicians will be retiring in 5 years and almost 27% in 10 years. In total, 39% of the technicians represented in this survey will be retiring within the next 10 years.

In a report prepared by Arlene Dohm entitled, "Gauging the Labor Force Effects of Retiring Baby Boomers", occupations were identified that will have the most need for employee replacement due to persons retiring. The job of the mechanic/repairer/supervisor was among the top seven. Table 1-3, Occupations With the Greatest Percentage of Workers Aged 45 and Older Permanently Leaving the Occupation, 1998-2008 represents the findings of the study. These jobs were chosen due to the combination of both a larger percentage of persons over the age of 45 and the occupations having employees that are generally older than average. It is this combination which make these occupations stand out. The table shows that 68.3 percent of supervisors, mechanics & repairers aged 45 and older will permanently leave their

occupation between 1998-2008. This percentage is significantly higher than the total of all employees permanently leaving their occupations during the same time period (53.8 percent).

Table 1-3
Occupations With the Greatest Percentage of Workers Aged 45 and Older
Permanently Leaving the Occupation, 1998-2008

Occupation	Workers permanently leaving the occupation (%)
Total, all employees	53.8
Fishers, hunters and trappers	80.5
Water Trans. Occupations	76.7
Operations &system researchers	74.2
Supervisors, police, detectives	70.9
Telephone Installers & Repairs	69.6
Insurance underwriters	68.6
Supervisors, mechanics & repairers	68.3

Source: Dohm, Arlene. "Gauging the Labor Force Effects of Retiring Baby Boomers."

Types of Technicians

There are many different types of mechanics and technicians. It is important to identify the number of individuals in each category in order to properly identify their issues and outside influences.

Diesel mechanics and service technicians held approximately 255,000 jobs in 1998 (Figure 1-2). About 20 percent of them worked to maintain the buses and trucks for bus lines, public transit companies, and school systems, and federal, state and local governments. Approximately 25 percent serviced trucks and other diesel-powered

equipment for vendors, dealers, leasing companies and independent automotive repair shops.

Automotive mechanics and service technicians held about 790,000 jobs in 1998, which is significantly more than the jobs held by diesel mechanics (Figure 1-2). The majority of automotive technicians worked for retail and wholesale auto dealers, independent automotive repair shops, or gasoline service stations. A small number maintained fleets for taxicab and automobile leasing companies, federal, state and local governments, and other organizations.¹

800,000 700,000 600,000 400,000 300,000 100,000 Diesel Automotive Mechanics Mechanics

Figure 1-2
Number of Diesel and Automotive Mechanics

Source: Department of Labor Occupational Outlook Handbook, US Department of Labor, Bureau of Labor Statistics, 2000.

While the industry overall can expect a large age demographic shift in the next several years, the Department of Labor estimates that employment of diesel mechanics and service technicians will increase parallel (linearly) with the average occupation through 2008. However, after 1998 we can expect to see the number of retiring technicians

¹ Occupational Outlook Handbook, US Department of Labor, Bureau of Labor Statistics. 2000.

increasing significantly. With the onset of the baby boomers retiring, we will see a large number of employers fiercely recruiting for potential job candidates. Transit agencies will have to have incentives in place or be prepared to pay higher salaries in order to recruit new technicians.

Demographic Changes

In addition to a significantly low unemployment rate, the overall employment demographic picture is rapidly changing. In the near future, we will see an increased growth rate in the number of youths entering the workforce with new skills and education. In addition to the age disparity in the new workforce, the American workforce will have a new racial demographic profile. The percentage distribution by race has shifted and will continue to change. By 2050, minorities are projected to rise from one in every four Americans to almost one in every two. ²

Demographic profiles are very important. Maintenance employers need to know who their potential employers may be and offer them jobs with benefits that suit their needs and lifestyles. This is a critical concept when employers want to create retention and recruitment programs.

ISSUES AFFECTING EMPLOYMENT

There are many issues which affect the employment of a maintenance technician. Both public and private sector maintenance technicians identify with similar key issues that affect their employment. Generally, there are several variables which adversely affect the maintenance technician industry. These variables range concerns with the working environment to compensation issues.

-

² Jennifer Cheeseman Day, Population Projections of the United States by Age, Sex, Race and Hispanic Origin: 1995 to 2050, Current Population Reports (Bureau of the Census, 1996)

Poor Working Environment

Throughout the United States transit maintenance facilities are large open structures with bays and high ceilings. Because of their size, they are typically not equipped or poorly equipped with central air conditioning and heating units. This makes it very difficult for technicians to work comfortably in their work environment because temperatures may be extreme. Adding to the effect of no or poorly working heating and cooling systems, some shops have garage bay doors which do not close. Consequently, maintenance technicians are exposed to natural elements including rain, sleet, hale, and snow as well as extreme heat and cold.

Working Hours

Since the transit maintenance technician job is a service industry position, work hours tend to be longer than that of the non-service sector. Many agencies operate seven days a week, 24 hours a day. Technicians are typically faced with extended workdays as well as extended workweeks. In some cases the workload exceeds the available workforce.

Compensation

Compensation is an ongoing issue. Some public and private sector agencies try to compensate for non-competitive wages, by offering "good" benefit packages including attractive retirement plans. It is critical for transit agencies to identify their technician's needs before offering compensation options which may not meet their employees lifestyle priorities.

Question 9 of the National Transit Maintenance Technicians Recruitment and Retention Survey asked respondents how much their technicians are paid per hour. This question is of particular interest because it is such an ongoing source of contention. Figure 1-3

graphically illustrates the span and median pay by state. Table 1-4 specifies the average pay by state. The five states which have the highest paying rates per hour are California, Arizona, Hawaii, Wisconsin, and Washington. The five states whose rates per hour are the lowest include North Carolina, Pennsylvania, Montana, Florida, and Texas.

While compensation is typically relative to geographic location, most agencies pay technicians according to the local average costs of living. However, it is important to show the dramatic pay scale ranges from state to state. It is clear that states who have unionized technicians typically pay higher wages than those states whose technicians do not belong to unions (Figure 1-4).

Figure 1-3
Technician Pay Per Hour

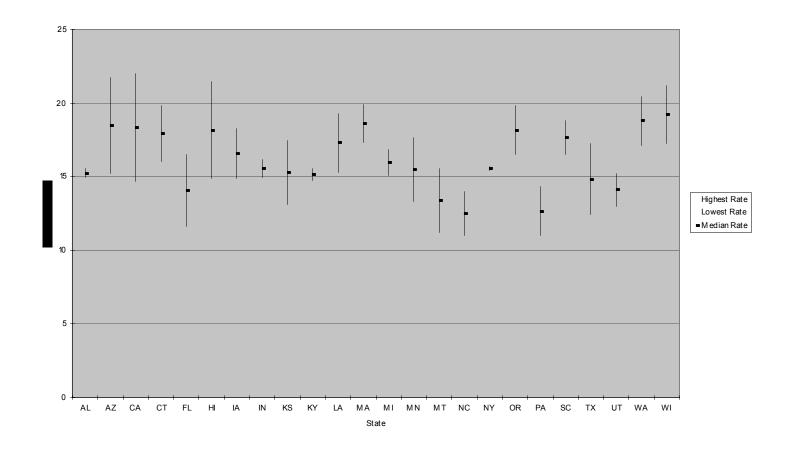


Figure 1-4
Technicians in Unions

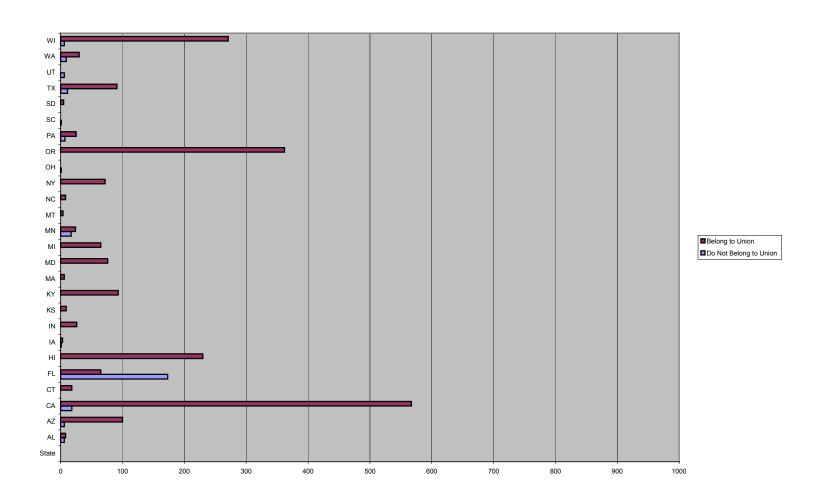


Table 1-4 Hourly Pay Rate

State	Average Salary (Per/Hr)
AL	\$15.23
AZ	\$18.45
CA	\$18.36
CT	\$17.95
FL	\$14.04
HI	\$18.17
IA	\$16.60
IN	\$15.55
KS	\$15.31
KY	\$15.14
LA	\$17.29
MA	\$18.62
MI	\$15.97
MN	\$15.47
MT	\$13.39
NC	\$12.50
NY	\$15.55
OR	\$18.14
PA	\$12.65
SC	\$17.65
TX	\$14.84
UT	\$14.10
WA	\$18.80
WI	\$19.23

Source: National Transit Maintenance Technicians Recruitment and Retention Survey, 2001. Center for Urban Transportation Research, University of South Florida, Tampa, Florida

The Economy

One factor that directly affects the recruitment and retention of transit maintenance technicians is the economy. The economy of the United States and other foreign countries is one of the most significant outside influences to the job market. The state of the economy contributes to almost every factor of our lives. As the economy shifts, so does our way of life. If the economy is doing well we see a decrease in unemployment and an increase in retirement. The U.S. economy has shown an upward trend for the last several years. Employment experienced unprecedented growth during the late 1990s. As a result of this growth, the unemployment rate during this time fell to as low as 4.2 percent, the lowest in 29 years. This strong growth rate will continue into the next decade, according to the projections by the Department of Labor's Bureau of Labor Statistics (BLS). This employment growth will affect every industry.

The upward movement of the economy has made it difficult for public and private maintenance departments to fill jobs and keep them filled. Today's employment market is flooded with new job opportunities. The increase in job availability has now given employees more leverage over their employers. Employers are fighting to hold on to their existing employees and fiercely negotiating to hire new employees. This trend is evident in the public transit technician field. Technicians are being lured away by private organizations with the promise of better salaries, signing bonuses, more comprehensive benefits and potentially more flexible work hours.

Constant Changes in Technology

The technology revolution has changed the way the world, as a whole, does business. Technological advancement in equipment and communication are perhaps the greatest precipitating factor affecting the workforce. Technology has found its way into every job. Even jobs once considered non-technical have not been left out of the revolution. According to the BLS, "old school" mechanics will have tremendous difficulty finding

employment if they lack the skills to use computer-based diagnostic equipment, which is now a standard in the industry.

Traditionally, those workers who repair, inspect, maintain and repair automobiles and light trucks with gasoline engines were called "mechanics." However, with the increasing sophistication of automotive technology, workers are now required to use computerized shop equipment and work with electronic components, while still maintaining their skills with traditional hand-held tools. Workers who possess these new skills are increasingly called "service technicians." ³

Technology is changing rapidly and technicians need the proper tools to do their job correctly. Every year there are new models of cars, trucks and buses being manufactured. Some manufactures have simple changes from year to year, while others completely change a model and all of its mechanical components. Technicians are expected to keep up-to-date with changing models, and the even more rapidly changing technologies.

What are the technological advances that transit technicians face? Multiplex instead of analog wiring systems; electronically controlled engines and sub-systems instead of mechanically controlled engines and sub-systems; electronically controlled A/C systems; anti-lock brakes; on- board electronics; complex revenue collection devices; talking buses with Global Positioning Systems (GPS) / Advanced Vehicle Location (AVL) interfaces; on board displays capable of sending and receiving messages; manifests delivered in real time; and digital camera systems that record on a hard drive capable of transmitting with a cellular signal when needed.

These technologies have forced technicians to be skilled in many facets. Although Maintenance Management from one industry to the other is a transferable skill, technical competency on automotive equipment is not as homogenized. The logistics of putting the right train, plane, automobile or bus into service at the right time, place and at the right quantity and cost is essentially the same. But the technical skill required to analyze and

³ Occupational Outlook Handbook, US Department of Labor, Bureau of Labor Statistics. 2000.

diagnose advanced systems on transit specific equipment needs to be taught.

Additionally, these transit specific skills become perishable through technology and non-use.

With the introduction of Multiplex instead of analog wiring systems, the "old school" troubleshooting techniques on hundreds of yards of electrical wiring are slowly becoming extinct. Digital signals that lend themselves to electronically controlled engines and subsystems are becoming the norm. Air conditioning principals of operation change little, but it is the electronically controlled brains of the system that will require technicians to seek out new training. Anti-lock brakes have now made their way into transit, as well as complex revenue collection devices and on-board terminals capable of sending and receiving manifests and messages in real time. Digital camera systems that record data on a hard drive, capable of transmitting with a cellular signal, have also come of age. Concurrently, over the last four years, the use of computer-based vehicle tracking systems has increased exponentially. Their popularity in the U.S. has increased more than 200 percent. The information this technology transmits is undeniably valuable and is a major contributing factor to the ever-increasing positive image of transit as a whole. But who is going to maintain it? Where are these technicians going to come from?

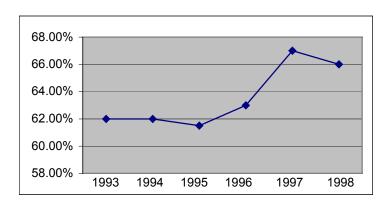
Although the public transit industry has been slow to adopt the latest technological advances, as opposed to the private sector, the gap seems to be closing. In 1995, the American Public Transportation Association (APTA) assembled some of the industry's top leaders to work on a task force entitled Mobility for the 21st Century (M21). Strategic goals and actions were developed based on what would be a sustainable future in transportation and related systems. One of the goals of the preferred future, as defined by the task force, was to invest in innovative technologies. This included speeding up the development of everything from alternative propulsion systems to smart card technology. This level of commitment, working to ensure that Intelligent Transportation Systems (ITS) remain at the forefront of research and development, virtually mandates that tomorrow's technician will have to be more than just a "mechanic." Certain task force

initiatives have hastened the implementation of technology that is currently being seen in the garage.

Education

Today's workforce is very competitive. Education can serve to acquire better jobs, more money and more complete benefits. According to the BLS, nearly 83 percent of all adults ages 25 and over have completed high school, and 24 percent have obtained a bachelors degree or higher. This is in sharp contrast to 30 years ago, when less than 54 percent of adults completed high school, and less than 10 percent finished college. Not only are there a large number of Americans graduating from high school, but there is a large increase in the number attending college. In 1996, 66 percent of high school graduates entered colleges and universities (Figure 1-5).

Figure 1-5
Percentage of High School Graduates Enrolling In College 1993-1998



Source: BLS, Current Population Survey

Since education is increasing among technicians, we asked transit agencies to identify how many of their technicians were ASE certified. According to the results from the recruitment and retention survey, only 16 % (336) of the technicians employed by the agencies surveyed hold an ASE certification while 51% (1,102) of the technicians in

those agencies do not. The response rate for this question was 89%, which may have contributed to considerably smaller numbers. The National Institute for Automotive Service Excellence (ASE) has 438,000 registered technicians with certifications. While there are 18 different types of ASE certifications, the areas that could apply to the transit maintenance technicians are significantly low.

INNOVATIVE STRATEGIES

Public transit agencies are faced with many employment issues, specifically related to maintenance technicians. As we have seen in the previous sections, there are many conditions that are affecting transit agencies' ability to retain and recruit maintenance technicians, including low unemployment, a demographic shift, an aging workforce, social and educational changes, and an ongoing technological revolution. Faced with these circumstances, public transit agencies will have to counter these by employing innovative mechanisms to retain and recruit new technicians. In this section, we will identify recruiting and retention strategies that have been implemented in a number of the nation's transit agencies.

Continuing Education and Professional Development

As previously discussed, keeping technicians up-to-date on their education will benefit technicians and employers. Many agencies have already discovered the importance of continuing education and professional development because it can help in the retention and recruitment of technicians. Technicians will enjoy challenging their minds and improving their skill sets, while the transit agency will enjoy will decreased repair times and mistakes.

Historically, mechanics were trained on the job or by a mentor. Today, however most employers recommend the attainment of a formal engine-training program in addition to a high school degree. Completion of such programs can produce certifications and even

associate degrees.⁴ In addition, transit agencies are actively working to keep their existing workforce educated and challenged. Transit employers are sending experienced technicians to special training classes, conducted by manufacturers and vendors, where they learn the latest technology and repair techniques. Programs that train, satisfy, mentor and facilitate advancement will have to become the standard if the industry is to develop the necessary talent to remain competitive in this highly competitive field.

Table 1-5 shows some of the additional training and professional development opportunities offered by transit agencies. The most common answers were "on-site training" and "vendor training." Tuition reimbursement and off-site training were two answers that were also common.

Several agencies indicated that they utilized outside source training from organizations such as ASE. Since ASE is a nationally recognized certification program, technicians can use what they have learned internally as well as externally.

Professional development training is another important type of training. This type of training allows individuals to apply what they have learned both within their place of business as well as throughout their life. Opportunities like supervisory, management, career and leadership training are offered to transit maintenance technicians throughout the United States by various transit organizations. (Table 1-5)

While it is important to offer educational and professional development opportunities to employees, it is also critical for transit agencies to create and develop additional programs that will help in the recruitment and retention of the new generation of service technicians.

⁴ Occupational Outlook Handbook, US Department of Labor, Bureau of Labor Statistics. 2000.

Table 1-5

Training and Professional Development Opportunities

Response	# of
On-Site Training	Responses 23
Vendor Training	23
Tuition Reimbursement	12
Off-Site Training	11
OEM Training	6
Certifications/College Courses	4
Paid ASE Training	4
Career & Leadership Dev. Training	3
Maintenance Training	3
Promotion Upon Completion of	2
Courses/Training	_
CUTR Training	2
FTA Training	2
Training Upon Procurement of New Buses	2
Forty Hours of Training Per Year	2
Engine & Transmission Training	2
Supervisory/Management Training	2
First Aid/CPR	2
FDOT Classes	1
Training Video Cassettes	1
Driving Training	1
Manufacturer's Technical Support	1
OSHA & EPA Training	1
Library for Self-Motivated Study	1
Computer Training	1
Free Tuition For Degree	1
Service Schools 2-3 Per Month	1
Still in Development	1
Associate of Arts Degree from Local	1
Community College Nashville Auto Diesel	1
Universal Technical Institute	1
	1
Equipment Safety Training	_
Apprenticeship Program	1

Source: National Transit Maintenance Technicians Recruitment and Retention Survey, 2001. Center for Urban Transportation Research, University of South Florida, Tampa, Florida

Recruiting Strategies

Although the future promises to be filled with challenges in regards to bringing new hires into the transit industry, the opportunity exists now to focus programs in the direction they need to be oriented. Maintenance managers today, in concert with their personnel departments, need to grasp this opportunity and lend their time, energy and knowledge to develop programs specifically designed to train, inform and satisfy. Several transit agencies nationally have already recognized the need for "directional intervention," with positive results.

CUTR staff performed both telephone, written surveys as well as utilized the Internet to gather data relating to strategies used by agencies that affect employee satisfaction and turnover. In one such survey it was noted that, after successful negotiations with their union, San Diego Transit developed a training program that ties promotions to competency instead of seniority⁵. The benefits of a performance based training program impact both current and prospective employees. Current employees see an avenue for advancement that is directly related to their ability and desire to do better. In the technical trades, seniority based advancement has always been a point of contention. This program paves an avenue towards eliminating the animosity sometimes kindled by the seniority based progression module. Additionally, the hiring manager now has the ability to offer a projected path of promotion to prospective employees, rather than the stark truth of advancement when a senior employee "leaves or dies".

Generally, an agency's inability to recruit and retain experienced technicians drives them to become innovative. In recognizing these difficulties, Metra Rail in Chicago has developed an apprenticeship program that utilizes an On-The-Job Training (OJT) approach. They created their program from the ground up, utilizing the latest methods in training and computer assisted record keeping. A detailed task analysis and objectives

-

⁵ National Transit Institute, http://www.ntionline.com

list is then created that encompasses all areas of a particular job. The agency then uses mentors, comprised of existing journeyman employees, to help train and track an apprentice's progress. These mentors have been trained in adult learning principals and eagerly create a "training culture." This involvement by existing personnel in the training cycle discourages the practice of using apprentices to do the "grunt labor" that abounds in most shops. Completed tasks must be annotated as such by a mentor, which increases communication and commitment by everyone involved in the process. This program allows Metra Rail to attract quality recruits with the promise of a structured training environment culminating in a work ready employee. This approach also trains existing staff on new technologies, enabling them to keep current while maximizing vehicle availability. Enrollment has more than doubled in a two-year period, leading to significant increases in productivity and quality.⁶

Understanding the human element has become essential to attracting new technicians into the transit workplace. VIA Metropolitan Transit of San Antonio, Texas has embarked on a mission to introduce the belief that employees are an agency's most valuable resource. Taking a holistic approach, VIA's Human Resource Department not only deals with employment and training, it also oversees the company's child development center. Providing services that reflect the realities of the workplace demonstrates concern for their employees in addition to reducing worker anxiety. Additionally, the department has opened management development and customer service training modules to all employees on a space available basis. Creating a training center that allows all employees to be trained on topics not related to their current job has been an attractive tool that maintains an environment worthy of an employee's commitment. The practice of bringing an employee into the "fold", and creating programs for both the employee and the employee's family, certainly contributes to an employee's decision to stay or leave the company. Promulgating the philosophy that your organization puts a premium on workplace values demonstrates a deep commitment to job satisfaction. To an employee, possessing the skills, knowledge and abilities (SKAs) without the potential for

_

⁶ National Transit Institute, http://www.ntionline.com

⁷ National Transit Institute, http://www.ntionline.com

advancement fosters frustration and contempt. Programs such as these promise to help alleviate these concerns.

Table 1-6 lists some of the most common ways that transit agencies are recruiting technicians. They range from proactive recruitment techniques, like advertising in local newspapers, to more reactive recruiting such as taking walk in applicants. The most common method for recruiting technicians was through newspaper advertisements. The second most common way to recruit technicians was by word of mouth.

Some transit agencies are using more creative media to advertise job positions like the Internet and radio. These modes reach a large regional area and are typically inexpensive. Additionally, several agencies are attending career fairs and coordinating with technical schools. These recruitment techniques engage relationships with young future technicians and foster communications with potential employees.

One recruitment method that many private sector agencies use to help recruit technicians is to establish a degree program with local technical institutes and colleges. Many private sector businesses foster the creation of comprehensive degree programs with local community colleges. These programs offer students/technicians an opportunity to earn a degree as well as learn on-the job training for college credit. These types of programs, like the Ford Asset Program, have offered many Ford dealerships a good candidate pool of knowledgeable technicians.

Table 1-6
Recruitment Techniques

Responses	Number of Responses
Newspaper Advertisements	48
Word of Mouth	22
Interviews/Advertisements at Technical Schools	15
Internet	8
Internal Job Postings	7
Career Fairs	5
Trade Publication Advertisements	4
City/County/State Job Announcements	4
Employee Referrals	4
No Response to Question 11	3
Agency Reputation	2
Internal Promotions	2
Community Outreach	2
Job Service	2
Applications	2
Union Referrals	1
In-House Training	1
Car Shows	1
Radio Advertisements	1
MESA Postings	1
Walk-In Applicants	1
Mailing List Announcements	1
Interviews	1
One to two types of tests	1
Employment Agencies	1
Don't Need To	1

Source: National Transit Maintenance Technicians Recruitment and Retention Survey, 2001. Center for Urban Transportation Research, University of South Florida, Tampa, Florida

Retention

Transit organizations are starting to realize that if they are to obtain and retain quality technicians, with the organic ability to acquire the skills necessary for future technologies. The actual length of employment varies from agency to agency, however Figure 1-6 graphically shows the average length of employment of a technician by level. According to the submitted data, Level 1 technicians, who receive the highest pay, are employed for an average of 12.66 years (93% response rate), level 2 for an average of 9.5 years (73% response rate), level 3 for an average of 5.43 years (48% response rate), and finally level 4 for an average of 3.72 years (25% response rate).

Figure 1-6
Length of Employment

Source: National Transit Maintenance Technicians Recruitment and Retention Survey, 2001. Center for Urban Transportation Research, University of South Florida, Tampa, Florida

With such low averages in the length of employment, agencies must offer more than the usual compensation packages. There are some pioneering ways to increase take-home pay that transit systems have been able to implement. One such example promotes the use of current Department of Treasury regulations. Profit Systems, Inc. (PSI) has developed a plan that allows technicians to get monthly tool reimbursement checks, as

opposed to an annual one-time payment. This allows a portion of the employee's monthly gross income to be tax free, resulting in a higher take home pay while depreciating the expense of tool purchases. The technician receives two checks per pay cycle, with one of them being tax-exempt. Technicians typically own over \$10,000 worth of tools and with the constant increase in technology this figure will only become larger. The tool reimbursement plan promises to be both far-reaching and long lasting for those transit agencies willing to explore new horizons.

Another incentive that seems to be prevalent nationwide is the certification bonus. Several agencies that were surveyed offer a cash incentive for those technicians who become ASE certified. In most cases, the technician may receive up to \$150.00 for each ASE certification held. Tuition reimbursements are also being offered. The benefits for both the technician and the agency are obvious. Less obvious, however, is the everwidening chasm between new technology and the transit industry's ability to train and test on it. Although ASE does a good job of administering automotive and technical tests, a true examination that represents transit specific technology is currently non-existent. Traditionally, agencies have relied on in-house training supplemented by vendor instruction for most of their training needs. Increasingly, organizations are starting to recognize the need for specific training and are take positive steps to create new methodologies and practices.

In Tampa, Florida, the Hillsborough Area Regional Transit system (HARTline) is in the process of developing a Maintenance Training Center. In conjunction with the Florida Department of Transportation (FDOT) and the Florida Maintenance Training Program (FMTP), located at the Center for Urban Transportation Research at the University of South Florida, the center will house training simulators, computer-based training, and hands-on courses. Currently, HARTline has developed an intra-net system, where bus and component manuals are available in electronic form to all technicians on the maintenance shop floor. Technicians simply go to one of 8 computer terminals on the shop floor, choose the right manual, and then "flip" through it right on the screen.

Some agencies are using overtime opportunities as a method of retaining employees. Voluntary overtime allows employees the flexibility to earn additional income. Table 1-7 lists some of the overtime opportunities offered throughout the US. Many of the responses illustrate a strong willingness on the part of the employer to increase overtime opportunities and employees to accept those opportunities. Most respondents offered overtime opportunities as "coverage for vacationing or sick" colleagues. The second most common answer was "not offering any overtime opportunities." The third most common response was that overtime opportunities were directly proportional to workload.

Table 1-7
Opportunities for overtime

Responses	Number of Responses
No response	14
Only for emergency service	1
Coverage for vacations/illness	10
Holidays and off-days worked	2
Over 40 hours in one week or 8 hours in one day	2
11/2 time – work first day off/ double time	1
Overtime pay is available	1
Overtime is worked on regular basis	1
No opportunities for Overtime	6
As needed, 2-3 hours per tech per week	3
Special projects	3
Man power shortages	2
Repair/PM of buses	1
Overtime voluntary when the workload is out	1
Special events requiring maintenance support	1
Scheduled overtime – Saturday shifts	2
As required overtime – unscheduled	1
Personnel shortage	1
Work load	5
Overtime is restricted monthly	2
Overtime available throughout the year	1
Time and a half or comp @ 1 and a half pay	1
Overtime pay by seniority or specialty	2
Training	1
Workers compensation	1
Overtime as needed	1
Snowstorm/special events	1
Fleet Campaign	2
Overtime is available on an irregular basis	1
Unlimited overtime	2
6 th day overtime	1
7 th day double time	1
Additional hours in shop	1
Weekend driving	1
Snowplowing	2
Overtime	1
Sporadic opportunity depending upon budget	1
Snow and ice emergencies	1
On call responses	2
Shift differential	1
Overtime through regular duties	1
Limited overtime available	1
Unscheduled overtime	1

Source: National Transit Maintenance Technicians Recruitment and Retention Survey, 2001. Center for Urban Transportation Research, University of South Florida, Tampa, Florida

Table 1-8 shows some of the most common ways in which transit agencies retain their maintenance technicians. Benefits and Pay were the two most common answers to this question followed by a good working environment.

It was clear from the responses that while some agencies were not able to compensate their technicians through benefit or pay, they temper this by offering job security, paid training and opportunities for advancement.

Table 1-8
Techniques For Retaining Technicians

Responses	# of Responses
Benefits	34
Pay	34
Work Environment/ Conditions	18
Job Security	9
Paid Training	7
Opportunity for advancement	7
No response	5
ASE Bonus	5
Flexible Work Hours	3
Respect	3
Awards	2
Tool Allowance	2
Celebrate Occasions	1
Overtime Opportunity	1
Company Reputation	1
Compressed Work Week	1

Source: National Transit Maintenance Technicians Recruitment and Retention Survey, 2001. Center for Urban Transportation Research, University of South Florida, Tampa, Florida

CONCLUSION

As mentioned in the beginning, answering the question, "Where are the future transit maintenance technicians coming from?" is not easy. There are many variables that affect this occupation. It is clear that transit agencies will have some major issues to contend with over the next several years. From a strong economy, to low unemployment rates, a technological revolution, and large portions of our employee retiring, the ability of transit agencies to recruit and retain technicians will become increasingly more difficult.

Our society as a whole is changing at a rapid pace. As the way of the world changes, we must alter our thinking and redirect our efforts to address new issues. The world in which transit maintenance technicians live today is very different than in years past. Transit agencies need to identify what is important to today's technicians and offer programs and incentives to match these needs. If transit agencies continue to recruit and retain technicians in the same manner they have in the past, they could experience a continual decrease in their employment numbers.

As discussed previously, many transit agencies are trying to counter future employment issues by investing in creative recruitment and retention programs today. By understanding the transit maintenance technician marketplace as a whole, they can prepare for the future.



APPENDIX A

Names and Address of Respondents

First Transit City of Scottsdale Scottsdale Scottsdale Arizona Phoenix Transit Phoenix Transit Phoenix Transit Colden Gate Transit San Rafael California Golden Gate Transit San Rafael California Fresno Area Express Fresno California Riverside Transit Agency San Mateo County Transportation Authority Fresno Area Express Riverside Transit Agency San Mateo County Transit District San Carlos California Comitrans California Comitrans California County Transit District San Bernardino California County Transit District Long Beach California Long Beach Transit Long Beach California Long Beach Transit Long Beach California California California California California California California County Transit Authority Bridgeport Connecticut University of Connecticut Motorpool Stors Connecticut Contral Florida Regional Transportation Authority University of Connecticut Motorpool Stors Connecticut Contral Florida Regional Transportation Authority Hillsborough Area Regional Transit Tampa Florida Broward County — Division of Mass Transit Pompano Beach Florida Broward County — Division of Mass Transit Fl. Myers Florida City of Tallahassee Florida Manatee County, Transit/Fleet Sarasota County, Transit/Fleet Sarasota County, Transit/Fleet Sarasota County, Florida Manatee County Fleet Services Bradenton Florida Athens Georgia Department of Transportation Services Honolulu Beyardment of Transportation Services Honolulu Beyardment of Transportation Services Honolulu Beyardment of Transportation Corp. South Bend University System Athens Georgia Department of Transportation Corp. South Bend Indiana Indiana Does Moines Metro Transit Authority Des Moines LaFayette Indiana Dowa City Transit Fransit System Athens Georgia Des Moines Metro Transit System Muncie Indiana Transit Muncie Indiana Transit Fleating Massachusetts Monroe Michigan Lake Fier Transit Massachusetts Michigan Lake Fier Transit Monroe Michigan	Agency Name	City	State
Phoenix Transit Golden Gate Transit Orange California Fresno Area Express Fresno Galifornia Riverside Transit Agency Riverside San Mateo County Transit District San Carlos California Gomitrans Goulver City Municipal Bus Lines Culver City Municipal Bus Lines Culver City Municipal Bus Lines Culver City California Long Beach Transit Long Beach California Alameda-Contra Costa Transit District California Calif	First Transit	Blum	Alabama
Phoenix Transit Golden Gate Transit Orange Galifornia Fresno Area Express Fresno Galifornia San Mateo County Transit District San Carlos Galifornia Guiver City Municipal Bus Lines Culver City Municipal Bus Lines Culver City Municipal Bus Lines Culver City Galifornia Long Beach Transit Long Beach California Alameda-Contra Costa Transit District Gakland Galifornia Greater Bridgeport Transit Authority Bridgeport Connecticut University of Connecticut Motorpool Storrs Connecticut University of Tanaba Florida Broward County - Division of Mass Transit Pompano Beach Florida Sarasota County, Transit/Fleet Sarasota Florida Sarasota County, Transit/Fleet Sarasota Florida Sarasota County, Transit/Fleet Sarasota Florida Halahassee Florida Athens Georgia Department of Transportation Services Bradenton Florida Hawaii C& C of Honolulu Des Moines Monnes Honolulu Hawaii C& C of Honolulu Des Moines Monnes Honolulu Hawaii C& C of Honolulu Des Moines Honolulu Hawaii C& C of Honolulu Des Moines Honolulu Hawaii C& C of Honolulu Des Moines Honolulu Hawaii C& C of Honolulu Hawaii C& C of Honolulu Des Moines Hawaii Coward Hawaii Cow	City of Scottsdale	Scottsdale	Arizona
Orange County Transportation Authority Presno Area Express Fresno California Fresno Area Express Fresno California Riverside Transit Agency Riverside California San Mateo County Transit District San Carlos California Omnitrans San Bernardino California Culver City Municipal Bus Lines Culver City California Culver City California Long Beach Transit Long Beach California California Alameda-Contra Costa Transit District Oakland California Alameda-Contra Costa Transit District Oakland California Greater Bridgeport Transit Authority Bridgeport Connecticut University of Connecticut Motorpool Stors Connecticut University of Connecticut Motorpool Stors Connecticut Motorpool Stors Connecticut Motorpool Florida Regional Transportation Authority Orlando Florida Broward County – Division of Mass Transit Tampa Florida Broward County – Division of Mass Transit Pompano Beach Florida Lee County Transit Florida Tallahassee Florida Sarasota County, Transit/Fleet Sarasota Florida Alhens Transit System Alhens Transit System Alhens Georgia Department of Transportation Services Bradenton Florida Alhens Transit System Alhens Georgia Honolulu Hawaii C& C& C of Honolulu Des Moines Metro Transit Authority Des Moines Iowa City Iowa South Bend Public Transportation Corp. South Bend Indiana Muncie Indiana Transit System Muncie Indiana Transit System Muncie Indiana Transit Authority Iopeka Kansas Transit Authority of River City Louisville Kentucky Lex Tran Lexington Kentucky Louisville Kentucky Lex Transit Authority of River City Louisville Kentucky Lex Transit Authority of River City Louisville Maryland Mass Transit Partnership Grand Rapids Michigan Interurban Transit Partnership Grand Rapids Michigan Interurban Transit Partnership Grand Rapids Michigan Michigan Capital Area Transit Authority Lansing Michigan Minnesota Capital Area Transit Authority Lansing Michigan Minnesota Capital Area Transit Authority Duluth Transit Authority Duluth Transit Authority		Phoenix	Arizona
Fresno Area Express Fresno California Riverside Transit Agency Riverside California San Mateo County Transit District San Carlos California Culver City Municipal Bus Lines Culver City California Culver City Municipal Bus Lines Culver City California Culver City Municipal Bus Lines Culver City California Culver City California Culver City California Culver City California Culver City California	Golden Gate Transit	San Rafael	California
Fresno Area Express Riverside Transit Agency Riverside California Randate County Transit District San Barnardino California Culver City Municipal Bus Lines Long Beach Transit Long Beach California Alameda-Contra Costa Transit District California Riverside Ridgeport Transit Authority Ridgeport Connecticut University of Connecticut Motorpool Stors Connecticut University of California U	Orange County Transportation Authority	Orange	California
Riverside Transit Agency San Mateo County Transit District San Carlos California Culver City Municipal Bus Lines Culver City Municipal Bus Lines Culver City California Long Beach Transit Long Beach Transit Long Beach Transit Connecticut Connecticut Connecticut University of Connecticut Motorpool Central Florida Regional Transportation Authority Central Florida Regional Transit Central Florida Regional Transit Florida Broward County - Division of Mass Transit Cee County Transit City of Tallahassee - TALTRAN Tallahassee Florida Sarasota County, Transit/Fleet Manatee County Fleet Services Bradenton Athens Transit System Athens Department of Transportation Services C & C of Honolulu Des Moines Metro Transit Authority Des Moines Metro Transit Authority Des Moines Metro Transit System Muncie Indiana Muncie Indiana Transit System Muncie City Bus Transit Transit Topeka Transit Topeka Transit Topeka Transit Topeka Transit Massachusetts Division of Fleet Management Services Rokille Roward Transit Metairie Louisiana Michigan Blue Water Area Transit Monnesota Capital Authority Lansing Michigan Michigan Lafaguat Minnesota Minnesota Minnesota Duluth Minnesota Minnesota Duluth Transit Authority Duluth Minnesota			California
San Mateo County Transit District Omnitrans Culver City Municipal Bus Lines Cuver City California Long Beach Transit Long Beach Transit Long Beach California California Long Beach Transit Long Beach California Alameda-Contra Costa Transit District Caster Bridgeport Transit Authority Bridgeport University of Connecticut Motorpool Storrs Connecticut University of Connecticut University of Connecticut Motorpool Storrs Connecticut University of University of Connecticut University of Connecticut University of Connecticut University of University One Un		Riverside	California
Culver City Municipal Bus Lines Long Beach Transit Long Beach Transit Alameda-Contra Costa Transit District Geater Bridgeport Transit Authority Bridgeport Connecticut University of Connecticut Motorpool Storrs Connecticut University of C	San Mateo County Transit District	San Carlos	California
Long Beach Transit Alameda-Contra Costa Transit District Oakland California Oakland California Greater Bridgeport Transit Authority Bridgeport Connecticut University of Connecticut Motorpool Storrs Connecticut Central Florida Regional Transportation Authority Orlando Florida Hillsborough Area Regional Transit Florida Florida Broward County - Division of Mass Transit Lee County Transit Ft. Myers Florida Lee County Transit Ft. Myers Florida City of Tallahassee - TALTRAN Tallahassee Florida Manatee County Fleet Services Bradenton Florida Manatee County Fleet Services Bradenton Florida Manatee Transit System Athens Georgia Department of Transportation Services C & C of Honolulu Des Moines Metro Transit Authority Des Moines Metro Transit Authority Des Moines Iowa Iowa City Transit Iowa City Iowa South Bend Public Transportation Corp. South Bend Muncie Indiana Muncie Indiana Transit System LaFayette Indiana Topeka Transit Topeka Transit Authority of River City Lexington Lexington Lexington Kentucky Lexiran Lexington Kentucky Lexiran Lexington Metairie Louisiana UMASS Transit Services Rockville Maryland Lake Erie Transit Monroe Michigan Indiana Michigan Blue Water Area Transit Ralamazoo Michigan M	Omnitrans	San Bernardino	California
Alameda-Contra Costa Transit District Greater Bridgeport Transit Authority University of Connecticut Motorpool Storrs Connecticut Central Florida Regional Transportation Authority Orlando Florida Hillsborough Area Regional Transit Broward County – Division of Mass Transit Lee County Transit Ft. Myers Florida Lee County Transit Ft. Myers Florida Lee County Transit Lee County Transit Ft. Myers Florida Lee County Transit Lee County Transit Ft. Myers Florida Lee County Transit Lee County Transit Lee County Transit Fleet Sarasota Florida Sarasota County, Transit/Fleet Sarasota Florida Sarasota County, Transit/Fleet Sarasota Florida Manatee County Fleet Services Bradenton Florida Athens Transit System Athens Georgia Department of Transportation Services C & C of Honolulu Des Moines Metro Transit Authority Des Moines Lowa City Lowa City Transit Lowa City Lowa South Bend Public Transportation Corp. South Bend Public Transportation Corp. South Bend Public Transportation Corp. Muncie Indiana Muncie Indiana Muncie Indiana Topeka Transit Topeka Kansas Transit Uthority of River City Lexington Lexington Kentucky LexTran Lexington Kentucky LexTran Lexington Kentucky Le	Culver City Municipal Bus Lines	Culver City	California
Greater Bridgeport Transit Authority University of Connecticut Motorpool Storrs Connecticut University of Connecticut Motorpool Storrs Connecticut Contral Florida Regional Transportation Authority Hillsborough Area Regional Transit Broward County – Division of Mass Transit Lee County Transit Ft. Myers Florida Lee County Transit Ft. Myers Florida Lee County Transit Ft. Myers Florida City of Tallahassee – TALTRAN Tallahassee Florida Sarasota County, Transit/Fleet Sarasota Florida Manatee County Fleet Services Bradenton Florida Athens Transit System Athens Georgia Department of Transportation Services Honolulu Des Moines Metro Transit Authority Des Moines Metro Transit Authority Des Moines Metro Transit Authority Des Moines Metro Transit System Muncie Indiana Muncie Indiana Transit System Muncie Indiana Topeka Transit Topeka Kansas Transit Authority of River City Louisville LexTran Lexington Kentucky LexTran Lexington Mass Transit Service Amherst Massachusetts Division of Fleet Management Services Rockville Maryland Lake Erie Transit Monroe Michigan Interurban Transit Partnership Grand Rapids Michigan Blue Water Area Transit Kalamazoo Michigan Ralamazoo Metro Transit Authority Lansing Minnesota Minnesota Minnesota Duluth Transit Authority Duluth Minnesota	Long Beach Transit	Long Beach	California
Greater Bridgeport Transit Authority University of Connecticut Motorpool Storrs Connecticut University of Connecticut Motorpool Storrs Connecticut Contral Florida Regional Transportation Authority Hillsborough Area Regional Transit Broward County – Division of Mass Transit Lee County Transit Ft. Myers Florida Lee County Transit Ft. Myers Florida Lee County Transit Ft. Myers Florida City of Tallahassee – TALTRAN Tallahassee Florida Sarasota County, Transit/Fleet Sarasota Florida Manatee County Fleet Services Bradenton Florida Athens Transit System Athens Georgia Department of Transportation Services Honolulu Des Moines Metro Transit Authority Des Moines Metro Transit Authority Des Moines Metro Transit Authority Des Moines Metro Transit System Muncie Indiana Muncie Indiana Transit System Muncie Indiana Topeka Transit Topeka Kansas Transit Authority of River City Louisville LexTran Lexington Kentucky LexTran Lexington Mass Transit Service Amherst Massachusetts Division of Fleet Management Services Rockville Maryland Lake Erie Transit Monroe Michigan Interurban Transit Partnership Grand Rapids Michigan Blue Water Area Transit Kalamazoo Michigan Ralamazoo Metro Transit Authority Lansing Minnesota Minnesota Minnesota Duluth Transit Authority Duluth Minnesota	Alameda-Contra Costa Transit District	Oakland	California
University of Connecticut Motorpool Storrs Connecticut Central Florida Regional Transportation Authority Orlando Florida Hillsborough Area Regional Transit Tampa Florida Broward County – Division of Mass Transit Pompano Beach Florida Lee County Transit Ft. Myers Florida City of Tallahassee – TALTRAN Tallahassee Florida Sarasota County, Transit/Fleet Sarasota Florida Manatee County Fleet Services Bradenton Florida Athens Transit System Athens Georgia Department of Transportation Services Honolulu Hawaii C & C of Honolulu Hawaii Hawaii Des Moines Metro Transit Authority Des Moines Iowa Iowa City Transit Iowa Iowa South Bend Public Transportation Corp. South Bend Indiana Muncie Indiana Transit System Muncie Indiana Indiana City Bus LaFayette Indiana Topeka Transit Topeka Kansas Transit Authority of River City <t< td=""><td></td><td>Bridgeport</td><td>Connecticut</td></t<>		Bridgeport	Connecticut
Hillsborough Area Regional Transit Broward County – Division of Mass Transit Pompano Beach Florida Lee County Transit Ft. Myers Florida City of Tallahassee – TALTRAN Tallahassee Florida Sarasota County, Transit/Fleet Sarasota Florida Manatee County Fleet Services Bradenton Athens Transit System Athens Georgia Department of Transportation Services C & C of Honolulu Des Moines Metro Transit Authority Des Moines Metro Transit Authority Des Moines Metro Transit System Muncie Indiana Muncie Indiana Transit System Muncie Indiana Muncie Indiana Topeka Transit Topeka Transit Authority of River City LexTran Lexington Lexington Kentucky LexTran Lexington Metairie Louisiana UMASS Transit Service Amherst Monroe Michigan Interurban Transit Partnership Grand Rapids Michigan Blue Water Area Transit Florida Flo	University of Connecticut Motorpool		Connecticut
Broward County – Division of Mass Transit Lee County Transit Lee County Transit Ft. Myers Florida City of Tallahassee – TALTRAN Tallahassee Florida Sarasota County, Transit/Fleet Sarasota Florida Manatee County Fleet Services Bradenton Florida Athens Transit System Athens Georgia Department of Transportation Services C & C of Honolulu Des Moines Metro Transit Authority Des Moines Metro Transit Authority Des Moines Metro Transit System Muncie Indiana Muncie Indiana Transit System Muncie LaFayette Indiana Topeka Transit Topeka Transit Topeka Transit Topeka Transit Topeka Transit Topeka Transit Topeka Kentucky LexTran Lexington Metairie Louisiana UMASS Transit Service Amherst Massachusetts Division of Fleet Management Services Rockville Maryland Lake Erie Transit Monroe Michigan Interurban Transit Partnership Grand Rapids Michigan Michigan Laidlaw Transit Services Inc Minnesota	Central Florida Regional Transportation Authority	Orlando	Florida
Broward County – Division of Mass Transit Lee County Transit City of Tallahassee — TALTRAN Tallahassee — Florida Sarasota County, Transit/Fleet Manatee County Fleet Services Bradenton — Florida Athens Transit System — Athens — Georgia Department of Transportation Services C & C of Honolulu Des Moines Metro Transit Authority — Des Moines — Iowa Iowa City Transit Des Moines Metro Transit Authority — Des Moines — Iowa Iowa City Transit South Bend Public Transportation Corp. — South Bend — Indiana Muncie Indiana Transit System — Muncie — Indiana City Bus — LaFayette — Indiana Topeka Transit — Topeka — Kansas Transit Authority of River City — Louisville — Kentucky LexTran — Lexington — Kentucky LexTran — Lexington — Kentucky Louisiana Transit — Metairie — Louisiana UMASS Transit Service — Amherst — Massachusetts Division of Fleet Management Services — Rockville — Maryland Lake Erie Transit — Port Huron — Michigan Interurban Transit Service — Indiana — Rockville — Maryland Lake Erie Transit — Rockville — Maryland Lake Alamazoo Metro Transit — Kalamazoo — Michigan Interurban Transit Services Inc Minnesota Valley — Burnsville — Minnesota Duluth Transit Son Buses Minnesota Valley Transit Duluth Transit Authority — Duluth — Minnesota		Tampa	Florida
Lee County Transit City of Tallahassee — TALTRAN Sarasota County, Transit/Fleet Sarasota Sarasota — Florida Sarasota County, Transit/Fleet Manatee County Fleet Services Bradenton Athens Transit System Athens — Georgia Department of Transportation Services C & C of Honolulu Des Moines Metro Transit Authority Des Moines Metro Transit Authority Des Moines Metro Transit Authority Des Moines Metro Transit Nestem South Bend Public Transportation Corp. South Bend Muncie Indiana Muncie Indiana Transit System Muncie Indiana City Bus LaFayette Indiana Topeka Transit Topeka Transit Topeka Kansas Transit Authority of River City Louisville Kentucky LexTran Lexington Metairie Louisiana UMASS Transit Service Amherst Massachusetts Division of Fleet Management Services Blue Water Area Transit Port Huron Michigan Blue Water Area Transit Kalamazoo Metro Transit Authority Schmitty & Duluth Minnesota Minnesota Minnesota Minnesota Minnesota Minnesota Minnesota		Pompano Beach	Florida
Sarasota County, Transit/Fleet Manatee County Fleet Services Bradenton Athens Transit System Athens C & C of Honolulu Des Moines Metro Transit Authority Des Moines Metro Transportation Corp. South Bend Public Transportation Corp. Windiana Topeka Transit Topeka Transit Transit Topeka Transit Transit Transit Topeka Transit Topeka Transit Transit Topeka Transit Transit Topeka Transit Transit Topeka Transit	Lee County Transit		Florida
Sarasota County, Transit/FleetSarasotaFloridaManatee County Fleet ServicesBradentonFloridaAthens Transit SystemAthensGeorgiaDepartment of Transportation ServicesHonoluluHawaiiC & C of HonoluluC & C of HonoluluHawaiiDes Moines Metro Transit AuthorityDes MoinesIowaIowa City TransitIowa CityIowaSouth Bend Public Transportation Corp.South Bend IndianaIndianaMuncie Indiana Transit SystemMuncieIndianaCity BusLaFayetteIndianaTopeka TransitTopekaKansasTransit Authority of River CityLouisvilleKentuckyLexiranLexingtonKentuckyLexiranMetairieLouisianaUMASS Transit ServiceAmherstMassachusettsDivision of Fleet Management ServicesRockvilleMarylandLake Erie TransitMonroeMichiganInterurban Transit PartnershipGrand RapidsMichiganBlue Water Area TransitPort HuronMichiganKalamazoo Metro TransitKalamazooMichiganCapital Area Transit AuthorityLansingMichiganLaidlaw Transit Services Inc Minnesota ValleyBurnsvilleMinnesotaTransit AuthorityDuluth Transit AuthorityMinnesota	City of Tallahassee – TALTRAN	Tallahassee	Florida
Manatee County Fleet ServicesBradentonFloridaAthens Transit SystemAthensGeorgiaDepartment of Transportation ServicesHonoluluHawaiiC & C of HonoluluEdwardDes Moines Metro Transit AuthorityDes MoinesIowaIowa City TransitIowa CityIowaSouth Bend Public Transportation Corp.South BendIndianaMuncie Indiana Transit SystemMuncieIndianaCity BusLaFayetteIndianaTopeka TransitTopekaKansasTransit Authority of River CityLouisvilleKentuckyLexTranLexingtonKentuckyLouisiana TransitMetairieLouisianaUMASS Transit ServiceAmherstMassachusettsDivision of Fleet Management ServicesRockvilleMarylandLake Erie TransitMonroeMichiganInterurban Transit PartnershipGrand RapidsMichiganBlue Water Area TransitPort HuronMichiganKalamazoo Metro TransitKalamazooMichiganKalamazoo Metro Transit Services Inc Minnesota ValleyBurnsvilleMinnesotaTransit AuthorityLansingMinnesotaDuluth Transit AuthorityDuluthMinnesota		Sarasota	Florida
Athens Transit System Department of Transportation Services C & C of Honolulu Des Moines Metro Transit Authority Des Moines Iowa Iowa Iowa Des Moines Iowa Iowa Iowa Iowa Des Moines Iowa Iowa Iowa Iowa Iowa Des Moines Iowa Iowa Iowa Iowa Iowa Iowa Iowa Iowa		Bradenton	Florida
Department of Transportation Services C & C of Honolulu Des Moines Metro Transit Authority Des Moines Iowa City Transit Iowa City Transit Iowa City Indiana Muncie Indiana Transit System Muncie Indiana Transit System Muncie Indiana Topeka Transit Topeka Kansas Transit Authority of River City LexTran Lexington Lexington Lexington Lake Erie Transit Massachusetts Division of Fleet Management Services Rockville Lake Erie Transit Port Huron Michigan Ralamazoo Metro Transit Authority Lake Transit Authority Lansing Michigan Ralamazoo Metro Transit Michigan Laidlaw Transit Services Inc Minnesota Valley Minnesota Duluth Transit Authority Duluth Transit Authority Duluth Minnesota Honolulu Hawaii Honolulu Hawaii Howa Iowa Iowa Iowa Iowa Iowa Iowa Iowa I		Athens	
Des Moines Metro Transit AuthorityDes MoinesIowaIowa City TransitIowa CityIowaSouth Bend Public Transportation Corp.South BendIndianaMuncie Indiana Transit SystemMuncieIndianaCity BusLaFayetteIndianaTopeka TransitTopekaKansasTransit Authority of River CityLouisvilleKentuckyLexTranLexingtonKentuckyLouisiana TransitMetairieLouisianaUMASS Transit ServiceAmherstMassachusettsDivision of Fleet Management ServicesRockvilleMarylandLake Erie TransitMonroeMichiganInterurban Transit PartnershipGrand RapidsMichiganBlue Water Area TransitPort HuronMichiganKalamazoo Metro Transit AuthorityLansingMichiganLaidlaw Transit Services Inc Minnesota ValleyBurnsvilleMinnesotaTransit AuthorityBurnsvilleMinnesotaSchmitty & Son Buses Minnesota Valley TransitZakevilleMinnesotaDuluth Transit AuthorityDuluthMinnesota		Honolulu	
Iowa City TransitIowa CityIowaSouth Bend Public Transportation Corp.South BendIndianaMuncie Indiana Transit SystemMuncieIndianaCity BusLaFayetteIndianaTopeka TransitTopekaKansasTransit Authority of River CityLouisvilleKentuckyLexTranLexingtonKentuckyLouisiana TransitMetairieLouisianaUMASS Transit ServiceAmherstMassachusettsDivision of Fleet Management ServicesRockvilleMarylandLake Erie TransitMonroeMichiganInterurban Transit PartnershipGrand RapidsMichiganBlue Water Area TransitPort HuronMichiganKalamazoo Metro TransitKalamazooMichiganKalamazoo Metro Transit Services Inc Minnesota ValleyBurnsvilleMinnesotaTransit AuthorityBurnsvilleMinnesotaSchmitty & Son Buses Minnesota Valley TransitZakevilleMinnesotaDuluth Transit AuthorityDuluthMinnesota			
Iowa City TransitIowa CityIowaSouth Bend Public Transportation Corp.South BendIndianaMuncie Indiana Transit SystemMuncieIndianaCity BusLaFayetteIndianaTopeka TransitTopekaKansasTransit Authority of River CityLouisvilleKentuckyLexTranLexingtonKentuckyLouisiana TransitMetairieLouisianaUMASS Transit ServiceAmherstMassachusettsDivision of Fleet Management ServicesRockvilleMarylandLake Erie TransitMonroeMichiganInterurban Transit PartnershipGrand RapidsMichiganBlue Water Area TransitPort HuronMichiganKalamazoo Metro TransitKalamazooMichiganKalamazoo Metro Transit Services Inc Minnesota ValleyBurnsvilleMinnesotaTransit AuthorityBurnsvilleMinnesotaSchmitty & Son Buses Minnesota Valley TransitZakevilleMinnesotaDuluth Transit AuthorityDuluthMinnesota	Des Moines Metro Transit Authority	Des Moines	Iowa
Muncie Indiana Transit SystemMuncieIndianaCity BusLaFayetteIndianaTopeka TransitTopekaKansasTransit Authority of River CityLouisvilleKentuckyLexTranLexingtonKentuckyLouisiana TransitMetairieLouisianaUMASS Transit ServiceAmherstMassachusettsDivision of Fleet Management ServicesRockvilleMarylandLake Erie TransitMonroeMichiganInterurban Transit PartnershipGrand RapidsMichiganBlue Water Area TransitPort HuronMichiganKalamazoo Metro TransitKalamazooMichiganCapital Area Transit AuthorityLansingMichiganLaidlaw Transit Services Inc Minnesota Valley Transit AuthorityBurnsvilleMinnesotaSchmitty & Son Buses Minnesota Valley Transit AuthorityZakevilleMinnesotaDuluth Transit AuthorityDuluthMinnesota		Iowa City	Iowa
City BusLaFayetteIndianaTopeka TransitTopekaKansasTransit Authority of River CityLouisvilleKentuckyLexTranLexingtonKentuckyLouisiana TransitMetairieLouisianaUMASS Transit ServiceAmherstMassachusettsDivision of Fleet Management ServicesRockvilleMarylandLake Erie TransitMonroeMichiganInterurban Transit PartnershipGrand RapidsMichiganBlue Water Area TransitPort HuronMichiganKalamazoo Metro TransitKalamazooMichiganCapital Area Transit AuthorityLansingMichiganLaidlaw Transit Services Inc Minnesota ValleyBurnsvilleMinnesotaTransit AuthorityBurnsvilleMinnesotaSchmitty & Son Buses Minnesota Valley TransitZakevilleMinnesotaDuluth Transit AuthorityDuluthMinnesota	South Bend Public Transportation Corp.	South Bend	Indiana
Topeka Transit Topeka Kansas Transit Authority of River City Louisville Kentucky LexTran Lexington Kentucky Louisiana Transit Metairie Louisiana UMASS Transit Service Amherst Massachusetts Division of Fleet Management Services Rockville Maryland Lake Erie Transit Monroe Michigan Interurban Transit Partnership Grand Rapids Michigan Blue Water Area Transit Port Huron Michigan Kalamazoo Metro Transit Kalamazoo Michigan Capital Area Transit Authority Lansing Michigan Laidlaw Transit Services Inc Minnesota Valley Transit Authority Schmitty & Son Buses Minnesota Valley Transit Authority Duluth Transit Authority Duluth Minnesota Minnesota	Muncie Indiana Transit System	Muncie	Indiana
Transit Authority of River CityLouisvilleKentuckyLexTranLexingtonKentuckyLouisiana TransitMetairieLouisianaUMASS Transit ServiceAmherstMassachusettsDivision of Fleet Management ServicesRockvilleMarylandLake Erie TransitMonroeMichiganInterurban Transit PartnershipGrand RapidsMichiganBlue Water Area TransitPort HuronMichiganKalamazoo Metro TransitKalamazooMichiganCapital Area Transit AuthorityLansingMichiganLaidlaw Transit Services Inc Minnesota Valley Transit AuthorityBurnsvilleMinnesotaSchmitty & Son Buses Minnesota Valley Transit AuthorityZakevilleMinnesotaDuluth Transit AuthorityDuluthMinnesota		LaFayette	Indiana
LexTranLexingtonKentuckyLouisiana TransitMetairieLouisianaUMASS Transit ServiceAmherstMassachusettsDivision of Fleet Management ServicesRockvilleMarylandLake Erie TransitMonroeMichiganInterurban Transit PartnershipGrand RapidsMichiganBlue Water Area TransitPort HuronMichiganKalamazoo Metro TransitKalamazooMichiganCapital Area Transit AuthorityLansingMichiganLaidlaw Transit Services Inc Minnesota ValleyBurnsvilleMinnesotaTransit AuthoritySon Buses Minnesota Valley TransitZakevilleMinnesotaAuthorityDuluthMinnesota	Topeka Transit	Topeka	Kansas
Louisiana Transit UMASS Transit Service Division of Fleet Management Services Rockville Lake Erie Transit Interurban Transit Partnership Blue Water Area Transit Kalamazoo Metro Transit Capital Area Transit Authority Laidlaw Transit Services Inc Minnesota Valley Transit Authority Schmitty & Son Buses Minnesota Valley Transit Authority Duluth Transit Authority Duluth Massachusetts Massachusetts Massachusetts Massachusetts Massachusetts Massachusetts Massachusetts Maryland Maryland Michigan Michigan Michigan Michigan Michigan Minnesota Minnesota	Transit Authority of River City	Louisville	Kentucky
UMASS Transit ServiceAmherstMassachusettsDivision of Fleet Management ServicesRockvilleMarylandLake Erie TransitMonroeMichiganInterurban Transit PartnershipGrand RapidsMichiganBlue Water Area TransitPort HuronMichiganKalamazoo Metro TransitKalamazooMichiganCapital Area Transit AuthorityLansingMichiganLaidlaw Transit Services Inc Minnesota ValleyBurnsvilleMinnesotaTransit AuthorityZakevilleMinnesotaDuluth Transit AuthorityDuluthMinnesota		Lexington	Kentucky
Division of Fleet Management Services Rockville Maryland Monroe Michigan Interurban Transit Partnership Blue Water Area Transit Kalamazoo Metro Transit Capital Area Transit Authority Lansing Laidlaw Transit Services Inc Minnesota Valley Transit Authority Schmitty & Son Buses Minnesota Valley Transit Authority Duluth Transit Authority Duluth Minnesota Michigan Michigan Michigan Michigan Minnesota Minnesota Minnesota Minnesota	Louisiana Transit	Metairie	Louisiana
Lake Erie TransitMonroeMichiganInterurban Transit PartnershipGrand RapidsMichiganBlue Water Area TransitPort HuronMichiganKalamazoo Metro TransitKalamazooMichiganCapital Area Transit AuthorityLansingMichiganLaidlaw Transit Services Inc Minnesota ValleyBurnsvilleMinnesotaTransit AuthoritySchmitty & Son Buses Minnesota Valley TransitZakevilleMinnesotaDuluth Transit AuthorityDuluthMinnesota	UMASS Transit Service	Amherst	Massachusetts
Interurban Transit Partnership Grand Rapids Michigan Blue Water Area Transit Port Huron Michigan Kalamazoo Metro Transit Kalamazoo Michigan Capital Area Transit Authority Lansing Michigan Laidlaw Transit Services Inc Minnesota Valley Burnsville Minnesota Transit Authority Schmitty & Son Buses Minnesota Valley Transit Zakeville Minnesota Authority Duluth Transit Authority Duluth Minnesota		Rockville	
Blue Water Area Transit Port Huron Michigan Kalamazoo Metro Transit Kalamazoo Michigan Capital Area Transit Authority Lansing Michigan Laidlaw Transit Services Inc Minnesota Valley Transit Authority Burnsville Minnesota Transit Authority Zakeville Minnesota Authority Duluth Transit Authority Duluth Minnesota		Monroe	Michigan
Kalamazoo Metro TransitKalamazooMichiganCapital Area Transit AuthorityLansingMichiganLaidlaw Transit Services Inc Minnesota Valley Transit AuthorityBurnsvilleMinnesotaSchmitty & Son Buses Minnesota Valley Transit AuthorityZakevilleMinnesotaDuluth Transit AuthorityDuluthMinnesota		Grand Rapids	Michigan
Capital Area Transit Authority Lansing Michigan Laidlaw Transit Services Inc Minnesota Valley Burnsville Minnesota Transit Authority Schmitty & Son Buses Minnesota Valley Transit Zakeville Minnesota Authority Duluth Transit Authority Duluth Minnesota	Blue Water Area Transit	Port Huron	Michigan
Laidlaw Transit Services Inc Minnesota Valley Transit Authority Schmitty & Son Buses Minnesota Valley Transit Authority Duluth Transit Authority Burnsville Minnesota Minnesota Minnesota	Kalamazoo Metro Transit	Kalamazoo	Michigan
Transit Authority Schmitty & Son Buses Minnesota Valley Transit Authority Duluth Transit Authority Duluth Minnesota			Michigan
Schmitty & Son Buses Minnesota Valley Transit Authority Duluth Transit Authority Duluth Minnesota		Burnsville	Minnesota
Duluth Transit Authority Duluth Minnesota	Schmitty & Son Buses Minnesota Valley Transit	Zakeville	Minnesota
		Duluth	Minnesota

APPENDIX A (Continued)

Names and Address of Respondents

Agency Name	City	State
GTA	Greensboro	North Carolina
Capital District Transportation Authority	Albany	New York
Community Action Committee of Pike County	Piketon	Ohio
Lane Transit District	Eugene	Oregon
TRI-MET (Tri-County Metropolitan Transportation District of Oregon	Portland	Oregon
Area Transportation Authority	Johnsonburg	Pennsylvania
Cambria County Transit Authority	Johnstown	Pennsylvania
Rabbit Transit	York	Pennsylvania
Transit Management of Spartanburg, Inc.	Spartanburg	South Carolina
Sioux Falls Transit	Sioux Falls	South Dakota
Capital Metropolitan Transportation Authority	Austin	Texas
Citibus	Lubbock	Texas
Waco Transit System	Waco	Texas
Park City Municipal Corporation	Park City	Utah
Link Transit	Wenatcher	Washington
Clallam Transit System	Port Angeles	Washington
Skagit Transit	Burlington	Washington
C-TRAN	Vancouver	Washington
Intercity Transit	Olympia	Washington
Waukesha Metro Transit	Waukesha	Wisconsin
Milwaukee Transport Services, Inc.	Milwaukee	Wisconsin
La Crosse Municipal Transit Utility	La Crosse	Wisconsin



RESOURCES

Bureau of Labor Statistics, Occupational Outlook Handbook, US Department of Labor, 2000.

Department of Labor, Futurework-Trends and Challenges for Work of to 21st Century. www.dol.gov/dol/asp/public/futurework/report.htm

Jennifer Cheeseman Day, Population Projections of the United States by Age, Sex, Race and Hispanic Origin: 1995 to 2050, Current Population Reports, Series P-25-1130 (Bureau of the Census, 1996)

Arlene Dohm, Gauging the Labor Force Effects of Retiring Baby- Boomers, Monthly Labor Review, July 2000

Patrick J. Purcell, Older Workers; Employment and Retirement Trends, Monthly Labor Review, October 2000.

National Institute for Automotive Service Excellence, 13505 Dulles Technology Drive, Suite 2 · Herndon, Virginia 20171-3421

National Transit Institute, Rutgers, The State University of New Jersey, New Brunswick, New Jersey. 08901-2163. http://www.ntionline.com

Occupations with the greatest percentage of workers aged 45 and older permanently leaving the occupation, 1998-2008 Bureau of Labor Statistics, Arlene Dohm, Monthly Labor Review, July 2000. "Gauging the labor force effect of retiring baby boomers."

U.S. Population aged 25 and older by age and sex, 2000, 2010: Jennifer Cheeseman Day, Population Projections of the United States by Age, Sex, Race and Hispanic Origin: 1995 to 2050, Current Population Reports, Series P-25-1130 (Bureau of the Census, 1996)

D.J. Periana, Service Director, Reeves Import Motorcars, Tampa, Fl.
Robert Russell, Automotive Instructor, Brewster Technical College, Tampa, Fl.
Art Shor, Automotive Instructor, First Coast Technical Institute, St. Augustine, Fl.
Robert Westbrook, Florida Department of Transportation, Tallahassee, Fl.

National Institute for Automotive Service Excellence 2001, National Institute for Automotive Service Excellence, Herndon, Virginia

Bureau of Labor Statistics, 2000. Number of Diesel and Automotive Mechanics, Department of Labor Occupational Outlook Handbook, US Department of Labor.