S.C.R.T.D.

FLEET

FACT

BOOK

NCE COPY

SCRTD 1985 .S2 c.1

Prepared and Issued By:

Equipment Engineering Department Southern California Rapid Transit District 425 South Main Street Los Angeles, California 90013

Date of Issue:

January 2, 108

TABLE OF CONTENTS

	•	Pare
Preface		. 01
Definition	•••••••••••••••••••••••••••••••••••••••	02
1000	••••••	. 03
2400		04
2600	•••••••••••••••••••••••••••••••••••••••	. 05
3000	•••••••••••••••••••••••••••••••••••••••	. 06
3100	••••••	. 07
3300		. 08
4000	•••••••••••••••••••••••••••••••••••••••	. 09
4100	••••••	. 10
4200	•••••	. 11
4300	•••••••••••••••••••••••••••••••••••••••	. 12
4400	•••••••••••••••••••••••••••••••••••••••	. 13
5000	• • • • • • • • • • • • • • • • • • • •	. 14
5200	• • • • • • • • • • • • • • • • • • • •	. 15
52 25	••••••••••••	. 16
5300	• • • • • • • • • • • • • • • • • • • •	. 17
5375	•••••	. 18
5400	••••••	. 19
5700		. 20
5735	* * * * * * * * * * * * * * * * * * * *	. 21
5800	******************	. 22
5900		. 23

TABLE OF CONTENTS

6100			24
7000	•••••		25
7100	•••••		26
7200			27
7300	••••••		28
7400	••••••	• • • • •	29
75 00	• • • • • • • • • • • • • • • • • • • •		30
8000	•••••••••••		31
			32
9200			33
9250			34
9900			35

PREFACE

The SCRTD Fleet Fact Book has been developed for use as a general reference guide to the SCRTD coach fleet. As the SCRTD coach fleet is quite diverse, the SCRTD Fleet Fact Book contains those details which are most generally used.

It is intended that the SCRTD Fleet Fact Book be updated on an "as needed" basis as coach equipment is purchased or retired, or when significant modifications are made to coaches in the existing fleet.

Questions and/or comments regarding the SCRTD Fleet Fact Book should be directed to Mr. Michael Leahy of the Equipment Engineering Department, extension 6612.

For detail such as specific division and schedule assignments, the reader is referred to the following SCRTD report documents:

Title	Designation	İssued
Coaches Owned by SCRTD	Report NB-1001	Monthly
Equipment Deployment Report	Report #4-12	Periodically
Scheduled Service Operating Cost Factors	Report #4-24	Periodically 1-2-85

Acknowledgement of Primary Contributors:

Michael Leahy Equipment Engineering Department;

Project Manager

Allan Styffe Operations General Department;

Photography

Dwight Duperon: Equipment Engineering Department;

Data Compilation/Layout

Neil Bjornsen: Maintenance Department;

Editorial/Technical Review

Prepared and Issued By:

Equipment Engineering Department

Southern California Rapid Transit District

Date of Issue:

January 2, 1985

DEFINITION OF TERMS USED IN THE SCRTD FLEET FACT BOOK

Weight: Coach weight when fueled but without passengers

or driver.

Width: Body width excluding fenders or mirrors.

Height: Highest point on coach body excluding radio

antenna.

Wheel Base: Distance from center point of front axle to

center point of rear axle.

Length: Body length excluding bumpers or tow eyes.

Date Issued: 1-2-1985

MANUFACTURER: GMC MODEL: T8H-5307A STATUS: Active

SCRTD DATA

DELIVERY YEAR: 1973

NUMBER OWNED: 97 (12-31-84)

SEATING CAPACITY: 47

MODIFICATIONS: Eight coaches were retrofitted with Thermo King A/C Compressors. Coaches 1090-1099 are equipped with public address systems.

NOTES & COMMENTARY: First GMC 40-foot coaches equipped with A/C push type exit doors with air assist, and DD-3 type parking/emergency brakes. DD-3 brakes were removed in 1974 after fire on coach 1088. First coach equipment assigned to Los Angeles - El Monte Busway in 1973.

MANUFACTURER'S DATA

LENGTH: 40' WIDTH: 102"

HEIGHT: 119" WEIGHT: 22,300 lbs.

WHEEL BASE: 23' 9" FUEL CAPACITY: 95 U.S. Gallons

EXIT DOOR TYPE: Push Type KNEELING: No

(Air Assist)

WHEELCHAIR LIFT: No AIR CONDITIONING: Yes

POWER STEERING: No

ENGINE: DDA (GMC), 8V71N, 260 HP (C-55 injectors): 280 HP (C-60

injectors)

Oil Capacity: 34 U.S. quarts

TRANSMISSION: DDA, VS2-8



2400

Date Issued: 1-2-1985

(2400 - 2404)

MANUFACTURER: GMC MODEL: TDH-4517

STATUS: Pending Disposal

SCRTD DATA

DELIVERY YEAR: 1960 (To Pasadena City Lines)

NUMBER OWNED: 5 (12-31-84)

SEATING CAPACITY: 45

MODIFICATIONS: None

NOTES & COMMENTARY: Buses acquired from Pasadena City Lines in 1968 when that property was acquired by the District.

MANUFACTURER'S DATA

LENGTH: 35 1 WIDTH: 96"

118" HE IGHT: WEIGHT: 18,960 lbs. 80 U.S. Gallons

19' WHEEL BASE: FUEL CAPACITY:

EXIT DOOR TYPE: 4-Leaf/Folding KNEELING: No

Non-Treadle


WHEELCHAIR LIFT: No AIR CONDITIONING: No

POWER STEERING: No

ENGINE: GMC, 6V71, 195 HP

Oil Capacity: 24-26 U.S. quarts

TRANSMISSION: GMC, VH



MANUFACTURER: GMC MODEL: TDH-4519

STATUS: Pending Disposal

SCRTD DATA

DELIVERY YEAR: 1967 (To Pasadena City Lines)

NUMBER OWNED: 5 (12-31-84)

SEATING CAPACITY: 45

MODIFICATIONS: None

NOTES & COMMENTARY: These coaches were acquired from Pasadena City

Lines when that property was acquired by the District in 1968.

MANUFACTURER'S DATA

LENGTH: 35' WIDTH: 96"

HEIGHT: 118" WEIGHT: 18,960 lbs.

WHEEL BASE: 19' 7" FUEL CAPACITY: 80 U.S. Gallons

EXIT DOOR TYPE: 4-Leaf Folding KNEELING: No WHEELCHAIR LIFT: No POWER STEERING: No

AIR CONDITIONING: 2 have A/C (2603 and 2604)

ENGINE: GMC, 6V71, 195 HP

Oil Capacity: 24-26 U.S. quarts

TRANSMISSION: GMC, VH



3000

Date Issued: 1-2-1985

(3000 - 3014)

MANUFACTURER: GMC MODEL: 581A-5303A STATUS: Active

SCRTD DATA

DELIVERY YEAR: 1968

NUMBER OWNED: 15 (12-31-84)

SEATING CAPACITY: 49

MODIFICATIONS: Transmission changed from manual to automatic shift in 1982.

NOTES & COMMENTARY: Single door, suburban style coaches with reclining seats, underfloor compartments and parcel racks above the seats. 14 of 15 - 3000 series coaches retrofitted with VS2-8 automatic transmissions in 1981/32. No. 3013 retained manual transmission for training use until mid-1984 when automatic transmission was installed. All 15 - 3000 series coaches received major rehabilitation work in 1984.

DDA VS2-8 (Installed 1981/82). Fluid Capacity: 28-32 U.S. quarts.

MANUFACTURER'S DATA

LENGTH: 40' WIDTH: 96"

HEIGHT: 119" WEIGHT: 22,600 lbs.

WHEEL BASE: 23' 9" FUEL CAPACITY: 125 U.S. Gallons

EXIT DOOR TYPE: None KNEELING: No WHEELCHAIR LIFT: No AIR CONDITIONING: Yes

POWER STEERING: No

ENGINE: DDA (GMC), 8V71N, 260-280 HP

Oil Capacity: 34-36 U.S. quarts

TRANSMISSION: Dana-Spicer, 7145VH (As Delivered) Fluid Capacity: 11 1/2 - 12 1/2 U.S. quarts.



(3100 - 3299)

MAUFACTURER: GMC MODEL: T8H-5307A STATUS: Active

SCRTD DATA

DELIVERY YEAR: 1974

NUMBER OWNED: 193 (12-31-84)

SEATING CAPACITY: 51

MODIFICATIONS: None

NOTES & COMMENTARY: First GMC coaches with sealed, single piece, side windows. First buses with roof mounted escape hatch. #3100-3249 equipped with AVM device.

MANUFACTURER'S DATA

LENGTH: 40' WIDTH: 102"

HEIGHT: 121" WEIGHT: 22,600 lbs.

WHEEL BASE: 23' 8" FUEL CAPACITY: 125 U.S. Gallons

EXIT DOOR TYPE: Push Type KNEELING: No

(Air Assist)

WHEELCHAIR LIFT: No AIR CONDITIONING: Yes

POWER STEERING: No

ENGINE: DDA (GMC), 8V71, 280 HP Oil Capacity: 28-34 U.S. quarts

TRANSMISSION: DDA, 8VS2



MANUFACTURER: Neoplan USA

MODEL: AN-440-A STATUS: Active

SCRTD DATA

DELIVERY YEAR: 1984

NUMBER OWNED: 415 (12-31-84)

SEATING CAPACITY: 43

MODIFICATIONS: The first order of coaches to have A.T.E.C. (Allison Transmission Electronic Control) units. No's. 3690-3714 (25 buses) are equipped with first hydraulic output retarder units purchased by District.

NOTES & COMMENTARY: First order of buses purchased from Neoplan USA.

MANUFACTURER'S DATA

40' 102" LENGTH: WIDTH:

120" HEIGHT:

WEIGHT: 28,240 lbs.
FUEL CAPACITY: 195 U.S. Gallons 22' 8" WHEEL BASE:

EXIT DOOR TYPE: Push Type KNEELING: Yes

(Air Assist)


WHEELCHAIR LIFT: EEC AIR CONDITIONING: Yes

POWER STEERING: Yes

ENGINE: DDA (GMC), 6V-92TA, 294 HP

Oil Capacity: 38 U.S. quarts

TRANSMISSION: DDA, HT 747 (3300-3689); HTB 748 (3690-3714)



(4000-4054) (4055-4058)

MANUFACTURER: Flxible MODEL: 411-GD-C2 STATUS: Active

SCRTD DATA

DELIVERY YEAR: 1966

NUMBER OWNED: 59 (12-31-84)

SEATING CAPACITY: 35

MODIFICATIONS: Transmission changed from Dana-Spicer to Detroit

Allison in 1981/82.

NOTES & COMMENTARY: Coaches are painted as minibuses. Four coaches with A/C (#4055-4058) were acquired from Pomona Valley Municipal Transit System in 1968. Seating Capacity reduced to 31 in four coaches due to interior baggage rack unit across from rear door, for use on LAX Airport Shuttle Route 1976-1984.

MANUFACTURER'S DATA

LENGTH: 30' 6" WIDTH: 96"

HEIGHT: (116" no A/C) WEIGHT: 16,300 lbs.

(124" with A/C) FUEL CAPACITY: 80 U.S. Gallons

EXIT DOOR TYPE: 4-Leaf Folding KNEELING: No

w/Treadle Step

WHEELCHAIR LIFT: No AIR CONDITIONING: 4 have A/C

POWER STEERING: No

ENGINE: Cummins, V185, 160 HP Oil Capacity: 24-28 U.S. quarts.

TRANSMISSION: Dana-Spicer, 316 (As Delivered)

Fluid Capacity: 26 U.S. quarts.

DDA # AT-54 (Installed 1981/82) Fluid Capacity: 28 U.S. quarts



4100

Date Issued: 1-2-1985

(4100-4131) TC-83020-32 (4132-4161) TC-84025-30

MANUFACTURER: Carpenter Body Works MODEL: CBW-300

STATUS: Active

SCRTD DATA

DELIVERY YEAR: 1984

NUMBER OWNED: 62 (12-31-84)

SEATING CAPACITY: 27

MODIFICATIONS: None.

NOTES & COMMENTARY: These are the only coaches in the District's fleet with the DDA 6V53T engine. 4100-4131 have EEC lift in rear door. 4132-4161 have Lift-U lift in front door.

Prime contractor was Lawson National Distributing Company.

MANUFACTURER'S DATA

LENGTH: 30' WIDTH: 94 1/2"

HEIGHT: 114" WEIGHT: 22,900 lbs.
WHEEL BASE: 13'9" FUEL CAPACITY: 126 U.S. Gallons

EXIT DOOR TYPE: Air Assist KNEELING: Yes

(Push Type)

WHEELCHAIR LIFT: EEC 4100 to 4131 AIR CONDITIONING: Yes

Lift-U 4132 to 4162

POWER STEERING: Yes

ENGINE: DDA (GMC), 6V53T, 225 HP Oil Capacity: 14 U.S. quarts

TRANSMISSION: DDA, MT 643



4200

Date Issued: 1-2-1985

(4200-4228)

MANUFACTURER: Flxible MODEL: 111-DD-D51 STATUS: Active

SCRTD DATA

DELIVERY YEAR: 1968

NUMBER OWNED: 28 (12/31/84)

SEATING CAPACITY: 45

MODIFICATIONS: None

NOTES & COMMENTARY: First series of 35' coaches purchased from Flxible. Four buses (4225-4228) acquired with Pomona Valley Transit.

MANUFACTURER'S DATA

LENGTH: 35' WIDTH: 96"

HEIGHT: 122" WEIGHT: 21,600 lbs.

WHEEL BASE: 18'9" FUEL CAPACITY: 95 U.S. Gallons

EXIT DOOR TYPE: Push Type KNEELING: No

(Air Assist)

WHEELCHAIR LIFT: No AIR CONDITIONING: Yes

POWER STEERING: No

ENGINE: DDA (GMC), 6V71, 195-210 HP

Oil Capacity: 28-30 U.S. quarts

TRANSMISSION: DDA, VS2-6



(4300 - 4341)

MODEL: 111-DD-D061 MANUFACTURER: Flxible

STATUS: Active

SCRTD DATA

DELIVERY YEAR: 1973

NUMBER OWNED: 41 (12-1-84)

SEATING CAPACITY: 45

MODIFICATIONS: None

NOTES & COMMENTARY: Second series of 35' coaches purchased from

Flxible.

MANUFACTURER'S DATA

LENGTH: 35' WIDTH: 96"

124" 21,600 lbs. HE IGHT: WE IGHT:

18' 9" FUEL CAPACITY: 95 U.S. Gallons WHEEL BASE:


No EXIT DOOR TYPE: Push Type KNEELING:

(Air Assist)

WHEELCHAIR LIFT: No POWER STEERING: No

ENGINE: DDA (GMC), 8V71, 260 HP Oil Capacity: 33-36 U.S. quarts

TRANSMISSION: DDA, VS2-8



(4400 - 4434)

MANUFACTURER: GMC MODEL: T70-604 (RTS II-04)

STATUS: Active

SCRTD DATA

DELIVERY YEAR: 1982

NUMBER OWNED: 35 (12-1-84)

SEATING CAPACITY: 34

MODIFICATIONS: RTD and GMC modified exit door so door would close on

roadway with high crowns. Steel fuel tank replaced plastic tanks.

NOTES & COMMENTARY: First of the 35' coaches of the RTS II design.

MANUFACTURER'S DATA

LENGTH: 35' WIDTH: 96"

HEIGHT: 119" WEIGHT: 24,360 lbs.

WHEEL BASE: 19' 10" FUEL CAPACITY: 125 U.S. Gallons

EXIT DOOR TYPE: Push Type KNEELING: Yes

(Air Assist)

WHEELCHAIR LIFT: GMC at rear door AIR CONTITIONING: Yes

POWER STEERING: Yes

ENGINE: DDA (GMC), 6V92TA (Silver), 310-320 HP

Oil Capacity: 25 U.S. quarts

TRANSMISSION: DDA, V-730D

Fluid Capacity: 34-36 U.S. quarts.



MANUFACTURER: GMC MODEL: TDH-5303

STATUS: Pending Disposal

AIR CONDITIONING: No

SCRTD DATA

DELIVERY YEAR: 1963

NUMBER OWNED: 15 (12-31-84)

SEATING CAPACITY: 51

MODIFICATIONS: Two coaches of this series were modified into Maintenance Department mobile classrooms in 1984 - (coach #'s 5053 and 5090). One coach of this series was modified into mobile classroom in 1980 - (#5000), for radio instruction use.

NOTES & COMMENTARY: "New Look" GMC coaches purchased by RTD predecessor agency MTA to replace last of streetcars and trolley coaches in March, 1963. Approximately 10-15 coaches of this series to be retained for Instruction Department use.

MANUFACTURER'S DATA

LENGTH: 40' WIDTH: 102"

HEIGHT: 118" WEIGHT: 19,890 lbs.
WHEEL BASE: 23'8" FUEL CAPACITY: 95 U.S. Gallons

EXIT DOOR TYPE: 4-Leaf Folding KNEELING: No


w/Treadle Step

WHEELCHAIR LIFT: No

POWER STEERING: No

ENGINE: DDA (GMC), 6V71, 210 HP Oil Capacity: 24-26 U.S. quarts.

TRANSMISSION: GMC, VH



(5200 - 5224)

Date Issued: 1-2-1985

MANUFACTURER: GMC MODEL: TDH-5301

STATUS: Pending Disposal

SCRTD DATA

DELIVERY YEAR: 1960

NUMBER OWNED: 4 (12-31-84)

SEATING CAPACITY: 46

MODIFICATIONS: None

NOTES & COMMENTARY: Equipped with suburban seating and parcel rack at

front of coach.

MANUFACTURER'S DATA

LENGTH: 40' WIDTH: 102"

HEIGHT: 118" WEIGHT: 20,000 lbs.

WHEEL BASE: 23' 8" FUEL CAPACITY: 80 U.S. Gallons

EXIT DOOR TYPE: 4-Leaf Folding KNEELING: No


w/Treadle Step AIR CONDITIONING: No

WHEELCHAIR LIFT: No POWER STEERING: No

ENGINE: GMC, 6V71, 210 HP

Oil Capacity: 24-26 U.S. quarts.

TRANSMISSION: GMC, VH



(5225-5254)

MANUFACTURER: GMC MODEL: TDH-5301

STATUS: Pending Disposal

SCRTD DATA

DELIVERY YEAR: 1961

NUMBER OWNED: 29 (12-31-84)

SEATING CAPACITY: 51

MODIFICATIONS: None

NOTES & COMMENTARY: Equipped with high-back suburban type seats on elevated platform floor. Only "New Look" transit coaches produced by GMC in this configuration.

MÁNUFACTURER'S DATA

LENGTH: 40' WIDTH: 102"

HEIGHT: 118" - WEIGHT: 19,890 lbs.

WHEEL BASE: 23' 8" FUEL CAPACITY: 95 U.S. Gallons

EXIT DOOR TYPE: 4-Leaf Folding KNEELING: No

w/Treadle Step

WHEELCHAIR LIFT: No AIR CONDITIONING: No

POWER STEERING: No

ENGINE: GMC, 6V71, 210 HP

Oil Capacity: 24-26 U.S. quarts.

TRANSMISSION: GMC. VH



MODEL: TDH-5301 MANUFACTURER: GMC

STATUS: Pending Disposal NAME: Dreamliner

SCRTD DATA

DELIVERY YEAR: 1959/60

NUMBER OWNED: 58 (12-31-84)

SEATING CAPACITY: 51

MODIFICATIONS: None

NOTES & COMMENTARY: First G.M. "New Look" buses in Los Angeles.

MANUFACTURER'S DATA

102" 40 1 LENGTH: WIDTH:

HE IGHT: 118"

WEIGHT: 19,890 lbs.
FUEL CAPACITY: 80 U.S. Gallons 23 ' 8 " WHEEL BASE:

No

EXIT DOOR TYPE: 4-Leaf Folding KNEELING: w/Treadle Step


AIR CONDITIONING: No WHEELCHAIR LIFT: No

POWER STEERING: No

ENGINE: GMC, 6V71, 210 HP

Oil Capacity: 26-28 U.S. quarts.

TRANSMISSION: GMC, VH



(5375 - 5397)

MANUFACTURER: GMC MODEL: TDH-5301

STATUS: Pending Disposal

SCRTD DATA

DELIVERY YEAR: 1961 (To Memphis Transit Authority)

NUMBER OWNED: 15 (12-31-84)

SEATING CAPACITY: 53

MODIFICATIONS: None.

NOTES & COMMENTARY: Acquired as used buses from Memphis Transit Authority, Tennessee in 1975. One coach (#5375) was formerly a GMC demonstrator.

MANUFACTURER'S DATA

LENGTH: 40' WIDTH: 102"

HEIGHT: 118" WEIGHT: 19,890 lbs.

WHEEL BASE: 23' 8" FUEL CAPACITY: 80 U.S. Gallors

EXIT DOOR TYPE: Push Type Door/ KNEELING: No

Spring Return


WHEELCHAIR LIFT: No AIR CONDITIONING: Yes

POWER STEERING: No

ENGINE: GMC, 6V71, 210 HP

Oil Capacity: 26-28 U.S. quarts.

TRANSMISSION: GMC, VH



MANUFACTURER: GMC MODEL: TDH-5301

STATUS: Pending Disposal

AIR CONDITIONING: No

SCRTD DATA

DELIVERY YEAR: 1961

NUMBER OWNED: 54 (12-31-84)

SEATING CAPACITY: 51

MODIFICATIONS: None

NOTES & COMMENTARY: None

MANUFACTURER'S DATA

WIDTH: 39' 10" LENGTH: 102"

HE IGHT: 124" WE IGHT: 19,850 lbs.

23' 8" FUEL CAPACITY: 95 U.S. Gallons WHEEL BASE:

EXIT DOOR TYPE: 4-Leaf Folding KNEELING: No

w/Treadle Step

WHEELCHAIR LIFT: No

POWER STEERING: No

ENGINE: GMC. 6V71, 210 HP

Oil Capacity: 24-26 U.S. quarts

TRANSMISSION: GMC, VH



MANUFACTURER: Flxible MODEL: F2D6V-401-1

STATUS: Pending Disposal

SCRTD DATA

DELIVERY YEAR: 1961

NUMBER OWNED: 16 (12-31-84)

SEATING CAPACITY: 50

MODIFICATIONS: Coaches 5700-5704 were equipped with two speed axles for freeway operation (1962-1965), which were removed because of high

maintenance costs.

NOTES & COMMENTARY: These were the first coaches purchased from Flxible Corporation.

MANUFACTURER'S DATA

40' 102" LENGTH: WIDTH:

116" HEIGHT: 23,660 lbs. WE IGHT: 23' 8"

FUEL CAPACITY: 95 U.S. Gallons WHEEL BASE:

EXIT DOOR TYPE: 4-Leaf Folding KNEELING: No

w/Treadle Step

AIR CONDITIONING: No WHEELCHAIR LIFT: No

POWER STEERING: No

ENGINE: GMC, 6V71, 190 HP

Oil Capacity: 26-28 U.S. quarts.

TRANSMISSION: Dana-Spicer, 184 Fluid Capacity: 28 U.S. quarts.



(5735-5749)

Date Issued: 1-2-1985

MANUFACTURER: Flxible MODEL: F2D6V-401-1

STATUS: Pending Disposal

SCRTD DATA

DELIVERY YEAR: 1964 (To Memphis Transit Authority)

NUMBER OWNED: 7 (12-31-84)

SEATING CAPACITY: 53

MODIFICATIONS: None. One coach (#5735) was formerly a Flxible

demonstrator for CTA.

NOTES & COMMENTARY: These coaches were acquired as used buses from Memphis Transit Authority, Tennessee in 1975.

MANUFACTURER'S DATA

LENGTH: 40' WIDTH: 102"

HEIGHT: 122" WEIGHT: 22,000 lbs.

WHEEL BASE: 23' 8" FUEL CAPACITY: 95 U.S. Gallons

EXIT DOOR TYPE: Push Type/ KNEELING: No

Spring Return AIR CONDITIONING: Yes (Independent)

WHEELCHAIR LIFT: No POWER STEERING: No

ENGINE: GMC, 6V71, 195 HP

Oil Capacity: 26-28 U.S. quarts.

TRANSMISSION: Dana-Spicer, 184 Fluid Capacity: 28 U.S. quarts.



MANUAFACTURER: Flxible/Twin Coach MODEL: F2D6V-401-1

STATUS: Pending Disposal

SCRTD DATA

DELIVERY YEAR: 1962/63

NUMBER OWNED: 65 (12-31-84)

SEATING CAPACITY: 50

MODIFICATIONS: None

NOTES & COMMENTARY: Purchased by RTD predecessor agency MTA to replace

streetcars and trolley coaches in March, 1963.

MANUFACTURER'S DATA

LENGTH: 40' WIDTH: 102"

HEIGHT: 116" WEIGHT: 22,000 lbs.
WHEEL BASE: 23'9" FUEL CAPACITY: 95 U.S. Gallons

EXIT DOOR TYPE: 4-Leaf Folding KNEELING:

w/Treadle Step


WHEELCHAIR LIFT: No AIR CONDITIONING: No

POWER STEERING: No

ENGINE: GMC, 6V71, 195 HP

Oil Capacity: 26-28 U.S. quarts.

TRANSMISSION: Dana-Spicer, 184 Fluid Capacity: 28 U. S. quarts.



MANUFACTURER: Flxible MODEL: F2D6V-401-1

STATUS: Pending Disposal

SCRTD DATA

DELIVERY YEAR: 1963

NUMBER OWNED: 65 (12-31-84)

SEATING CAPACITY: 50

MODIFICATIONS: None. One Coach (#5999) used for test of Cummins #265-B V-8 diesel engine prior to being specified for #6000 series coaches in 1965.

NOTES & COMMENTARY: Purchased by RTD predecessor agency MTA to replace streetcars and trolley coaches in March, 1963.

MANUFACTURER'S DATA

LENGTH: 40' WIDTH: 102"

HEIGHT: 116" WEIGHT: 23,660 lbs.


WHEEL BASE: 23' 9" FUEL CAPACITY: 95 U.S. Gallons

EXIT DOOR TYPE: Treadle Step KNEELING: No WHEELCHAIR LIFT: No AIR CONDITIONING: No

POWER STEERING: No

ENGINE: DDA (GMC), 6V71, 195 HP Oil Capacity: 26-28 U.S. quarts.

TRANSMISSION: Dana-Spicer, 184 Fluid Capacity: 28 U.S. quarts.



MANUFACTURER: Flxible MODEL: 111-CC-D51 STATUS: Active

SCRTD DATA

DELIVERY YEAR: 1968

NUMBER OWNED: 173 (12-1-84)

SEATING CAPACITY: 51

MODIFICATIONS: None

NOTES & COMMENTARY: First 40-foot Flxible coach with A/C and touch bar type exit door. These coaches will be used for Reserve fleet only, but some will be sold.

MANUFACTURER'S DATA

LENGTH: 40' WIDTH: 102"

HEIGHT: 122" WEIGHT: 21,600 lbs.
WHEEL BASE: 23' 9" FUEL CAPACITY: 95 U.S. Gallons

EXIT DOOR TYPE: Push Type, KNEELING: No

Air Assist

WHEELCHAIR LIFT: No AIR CONDITIONING: Yes

POWER STEERING: No

ENGINE: DDA (GMC), 6V71, 195 HP Oil Capacity: 28 U.S. quarts.

TRANSMISSION: DDA, VS2-6



MODEL: 111-CC-D61 MANUFACTURER: Flxible STATUS: Active

SCRTD DATA

DELIVERY YEAR: 1970/71

NUMBER OWNED: 98 (12-1-84)

SEATING CAPACITY: 51

MODIFICATIONS: None

NOTES & COMMENTARY: None

MANUFACTURER'S DATA

40 1 LENGTH: WIDTH: 102"

WE IGHT: 124" HE IGHT:

WEIGHT: 23,000 lbs.
FUEL CAPACITY: 95 U.S. Gallons 23 1 9 11 WHEEL BASE:

KNEELING: EXIT DOOR TYPE: Push Type No WHEELCHAIR LIFT: No AIR CONDITIONING: Yes

POWER STEERING: No

ENGINE: DDA (GMC), 8V71, 280 HP Oil Capacity: 34-36 U.S. quarts.

TRANSMISSION: DDA, VS2-8



(7100-7199)

MODEL: 111-CC-C31

STATUS: Pending Disposal

SCRTD DATA

DELIVERY YEAR: 1971

MANUFACTURER: Flxible

NUMBER OWNED: 98 (12-31-84)

SEATING CAPACITY: 51

MODIFICATIONS: The Perkins engine controls were modified for better A/C system operation. Several coaches in series retrofitted with Allison MT-644 automatic transmissions.

NOTES & COMMENTARY: District's first coaches equipped with Cummins V-8-903 engine and 24-volt electrical system.

MANUFACTURER'S DATA

LENGTH: 40' WIDTH: 102" -

HEIGHT: 122" WEIGHT: 22,600 lbs.

WHEEL BASE: 23' 9" FUEL CAPACITY: 95 U.S. Gallons

EXIT DOOR TYPE: Touch Bar, KNEELING: No

Push Type

WHEELCHAIR LIFT: No AIR CONDITIONING: Yes


(Independent)

POWER STEERING: No

ENGINE: Cummins, V-8-903, 280-320 HP & 2600 RPM

Oil Capacity: 34-36 U.S. quarts.

TRANSMISSION: Dana-Spicer, 184-1-13



MODEL: 111-CC-D061 MANUFACTURER: Flxible

STATUS: Active

SCRTD DATA

DELIVERY YEAR: 1973

NUMBER OWNED: 75 (12-1-84)

SEATING CAPACITY: 51

MODIFICATIONS: None

NOTES & COMMENTARY: None

MANUFACTURER'S DATA

40' 102" WIDTH: LENGTH:

WE IGHT: 22,000 lbs. 122" HE IGHT:

23' 9" 95 U.S. Gallons FUEL CAPACITY: WHEEL BASE:

EXIT DOOR TYPE: Push Type, KNEELING: No


Air Assist

AIR CONDITIONING: Yes WHEELCHAIR LIFT: No

POWER STEERING: No

ENGINE: DDA (GMC), 8V71, 280 HP Oil Capacity: 32-33 U.S. quarts.

TRANSMISSION: DDA, VS2-8



MANUFACTURER: Flxible MODEL: 111-CC-D061

STATUS: Active

SCRTD DATA

DELIVERY YEAR: 1973

NUMBER OWNED: 75 (12-1-84)

SEATING CAPACITY: 51

MODIFICATIONS: None

NOTES & COMMENTARY: None

MANUFACTURER'S DATA

LENGTH: 40' WIDTH: 102"

HEIGHT: 122" WEIGHT: 22,000 lbs.

WHEEL BASE: 23' 9" FUEL CAPACITY: 95 U.S. Gallons

EXIT DOOR TYPE: Push Type, KNEELING: No

Air Assist
WHEELCHAIR LIFT: No AIR CONDITIONING: Yes

POWER STEERING: No

ENGINE: DDA (GMC), 8V71, 280 HP Oil Capacity: 32-33 U.S. quarts.

TRANSMISSION: DDA, VS2-8



(7300 - 7399)

MANUFACTURER: Flxible MODEL: 53102-8-1 STATUS: Active

SCRTD DATA

DELIVERY YEAR: 1975

NUMBER OWNED: 98 (12-1-84)

SEATING CAPACITY: 47

MODIFICATIONS: Eight coaches retrofitted with Thermo King 426 A/C

compressor.

NOTES & COMMENTARY: First Flxible coaches without slide open passenger windows. Equipped with a more spacious seating configuration for

suburban service.

MANUFACTURER'S DATA

LENGTH: 40' WIDTH: 102"

HEIGHT: 124" WEIGHT: 22,500 lbs.

WHEEL BASE: 23'9" FUEL CAPACITY: 125 U.S. Gallons

EXIT DOOR TYPE: Push Type, KNEELING: No


Air Assist

WHEELCHAIR LIFT: No AIR CONDITIONING: Yes

POWER STEERING: No

ENGINE: DDA (GMC), 8V71, 280 HP Oil Capacity: 34-36 U.S. quarts

TRANSMISSION: DDA, VS2-8



MANUFACTURER: Flxible (Rohr/Flxible)

MODEL: 53102-8-1

STATUS: Active

SCRTD DATA

DELIVERY YEAR: 1975

NUMBER OWNED: 99 (12-31-84)

SEATING CAPACITY: 51

MODIFICATIONS: #7485-7499 retrofitted with DDA V-730 transmission in

1982.

NOTES & COMMENTARY: None

MANUFACTURER'S DATA

124" WIDTH: 102" LENGTH:

HEIGHT:

WEIGHT: 23,000 lbs.
FUEL CAPACITY: 125 U.S. Gallons
KNEELING: 23' 9" WHEEL BASE:

EXIT DOOR TYPE: Push Type,

Air Assist

WHEELCHAIR LIFT: No AIR CONDITIONING: Yes

POWER STEERING: No

ENGINE: DDA (GMC), 8V71, 260 HP Oil Capacity: 34-36 U.S. quarts.

TRANSMISSION: DDA, VS2-8

Fluid Capacity: 28-32 U.S. quarts.

#7485-7499: DDA V-730D

Fluid Capacity: 34-36 U.S. quarts.



(7500 - 7729)

Date Issued: 1-2-1985

MANUFACTURER: Grumman Flxible

MODEL: 53102-8V-1

NAME: 870

STATUS: Active

SCRTD DATA

DELIVERY YEAR: 1980

NUMBER OWNED: 230 (12-31-84)

SEATING CAPACITY: 46

MODIFICATIONS: Engine change in 1983-84 from 8V71 TAC to 6V92 TAC to eliminate engine gear train difficulty. Thermo King #426X compressors were installed to replace original equipment. Stock radiator replaced with larger capacity unit as part of engine change campaign.

NOTES & COMMENTARY: First Advance Design Buses (ADB) for RTD. First buses in fleet equipped with electronic destination signs (Luminator).

MANUFACTURER'S DATA

LENGTH: 40' WIDTH: 102"

HEIGHT: 118" WEIGHT: 25,860 lbs.

WHEEL BASE: 23' 9" FUEL CAPACITY: 135 U.S. Gallons

EXIT DOOR TYPE: Push Type, KNEELING: Yes

Air Assist


WHEELCHAIR LIFT: EEC in front AIR CONDITIONING: Yes

door

POWER STEERING: Yes

ENGINE: DDA, 6V92 TAC, 270 HP Oil Capacity: 25-27 U.S. quarts.

TRANSMISSION: DDA, V-730D



MANUFACTURER: AM General MODEL: 10240B-8 NAME: Metropolitan STATUS: Active

SCRTD DATA

DELIVERY YEAR: 1977

NUMBER OWNED: 200 (12-31-84)

SEATING CAPACITY: 47

MODIFICATIONS: Air assist power steering installed 1979-80. Air conditioning condensors moved from radiator area to rear window area. A/C compressors changed from Trane Model "G" to Thermo King #426X.

NOTES & COMMENTARY: First District coaches to have wheelchair lift and kneeling ability. First coaches equipped with DDA V730D transmission.

#8111 & #8113 tested Cummins type V-903 diesel engine.

#8112 tested DDA type 6V-92 diesel engine.

#8195-8199 equipped with "Telma" electric retarder units. Since removed.

#8000-8032 equipped with AVM device. Special line assignment.

MANUFACTURER'S DATA

LENGTH: 40' WIDTH: 102"

HEIGHT: 124" • WEIGHT: 27,500 lbs.

WHEEL BASE: 23' 9" FUEL CAPACITY: 125 U.S. Gallons

EXIT DOOR TYPE: Push Type, KNEELING: Yes

Air Assist

WHEELCHAIR LIFT: TD&T in Front AIR CONDITIONING: Yes


Door

POWER STEERING: Air Power Assist

ENGINE: DDA (GMC), 8V-71, 280-310 HP

Oil Capacity: 34-36 U.S. quarts.

TRANSMISSION: DDA, V-730D



(8200 - 9139)

MODEL: T80-204 MANUFACTURER: GMC NAME: RTS II-04 STATUS: Active

SCRTD DATA

DELIVERY YEAR: 1981

NUMBER OWNED: 939 (12-1-84)

SEATING CAPACITY: 43

MODIFICATIONS: Removed time delay from exit door because doors were too slow in closing. Steel fuel tanks being installed in place of plastic tanks.

NOTES & COMMENTARY: District's first RTS II buses with rear door wheelchair lift system. 5 coaches were used for testing U.E.C. (Universal Electronic Control) transmission units (Coaches 8860, 8862, 8864, 8866, 8868).

MANUFACTURER'S DATA

102" 40' LENGTH: WIDTH:

119" HEIGHT: WEIGHT: 26,600 lbs.

24' 10" FUEL CAPACITY: 125 U.S. Gallons* WHEEL BASE:

EXIT DOOR TYPE: Push Type, KNEELING: Yes

Air Assist

Pantograph

WHEELCHAIR LIFT: GMC at Rear AIR CONDITIONING: Yes

Door

POWER STEERING: Yes *165 U.S. Gallon Steel Tank

ENGINE: DDA (GMC), 6V92-TAC, 270 HP

Oil Capacity: 25 U.S. quarts.

TRANSMISSION: DDA, V-730D

Fluid Capacity: 34-36 U.S. quarts.



(9200-9229)

MANUFACTURER: AMG/M.A.N. MODEL: SG220-18-3A

NAME: Articulated STATUS: Active

SCRTD DATA

DELIVERY YEAR: 1978

NUMBER OWNED: 30 (12-1-84)

SEATING CAPACITY: 65

MODIFICATIONS: A/C wiring system simplified so unit is operable only

when engine is running. #9200-9217 equipped with AVM device.

NOTES & COMMENTARY: First articulated buses purchased by RTD as part of California Articulated Bus Consortium.

MANUFACTURER'S DATA

LENGTH: 60' WIDTH: 101"

HEIGHT: 117" WEIGHT: 38,330 lbs.

WHEEL BASE: Tractor 18' 6" FUEL CAPACITY: 125 U.S. Gallons

Trailer 17' 8"

EXIT DOOR TYPE Push Type, KNEELING: No


Air Assist

WHEELCHAIR LIFT: No AIR CONDITIONING: Yes

POWER STEERING: Yes

ENGINE: M.A.N., D2566 MTUM, 276 HP Oil Capacity: 24-26 U.S. quarts.

TRANSMISSION: RENK, Doromat 874A Fluid Capacity: 21 U.S. quarts.



(9250 - 9259)

MANUFACTURER: AMG/M.A.N.

MODEL: SG220-18-2A

NAME: Articulated STATUS: Active

SCRTD DATA

DELIVERY YEAR: 1978 (To Golden Gate Transit)

NUMBER OWNED: 10 (12-1-84)

SEATING CAPACITY: 67

MODIFICATIONS: A/C wiring system simplified so unit is operable only

when engine is running.

NOTES & COMMENTARY: Ten used buses (9250 to 9259) purchased from Golden Gate Transit in 1983. Equipped with rear door EEC wheelchair lift system. Placed in District service: January, 1984. Purchased as part of California Articulated Bus Consortium.

MANUFACTURER'S DATA

LENGTH: 60' WIDTH: 101"

HEIGHT: 38,830 lbs.

WHEEL BASE: Tractor 18' 6" FUEL CAPACITY: 125 U.S. Gallons

Trailer 17' 8"

EXIT DOOR TYPE: Push Type, KNEELING: No

Air Assist


WHEELCHAIR LIFT: Yes (EEC in AIR CONDITIONING: Yes

Rear Door)

POWER STEERING: Yes

ENGINE: M.A.N., D2566 MTUM, 276 HP Oil Capacity: 24-26 U.S. quarts.

TRANSMISSION: RENK, Doromat 874A Fluid Capacity: 21 U.S. quarts.



(9900-9901) (9902-9921)

MANUFACTURER: Neoplan (Germany) MODEL: N-122/3 NAME: Double Deck STATUS: Active

SCRTD DATA

DELIVERY YEAR: 1974 (9900-9901); 1981 (9902-9921)

NUMBER OWNED: 22 (12-31-84)

SEATING CAPACITY: 80 (No. 9900-9901)

82 (No. 9902-9921)

MODIFICATIONS: None

NOTES & COMMENTARY: Exit door is controlled by driver only. Coach height required District to acquire waiver to California Vehicle Code.

MANUFACTURER'S DATA

LENGTH: 40' WIDTH: 102"

HEIGHT: 14' 2" WEIGHT: 9900 & 9901 35,580 lbs.

9920 - 9921 36,280 lbs.

Date Issued: 1-2-1985

WHEEL BASE: 20' 5" FUEL CAPACITY: 125 U.S. Gallons

EXIT DOOR TYPE: Swing Plug KNEELING: No

Type, Spindle Drive, Air Assist

WHEELCHAIR LIFT: No AIR CONDITIONING: Yes

POWER STEERING: Yes

ENGINE: Cummins, VTB903 V-8, 300 HP Oil Capacity: 34-36 U.S. quarts.

TRANSMISSION: DDA, HT 740

