
Los Angeles County Metropolitan Transportation Authority

## ExpressLanes MONTHLY PROJECT STATUS REPORT

AUGUST 2012



## METRO LA CRD (ExpressLanes) PROGRAM

## MONTHLY PROJECT STATUS REPORT

THE PREPARATION OF THIS DOCUMENT HAS BEEN FINANCED IN PART THROUGH A GRANT FROM THE U. S. DEPARTMENT OF TRANSPORTATION, FEDERAL TRANSIT ADMINISTRATION (FTA).

**AUGUST 2012** 

Ĩ

1

## TABLE OF CONTENTS

#### Page No.

Program Overview & Status	1-9
Management Issues	10-13
Program Status	
Program Scope	14-17
Schedule	
<ul> <li>Key Milestones Six-Month Lookahead</li> </ul>	18
<ul> <li>Program Summary Schedule</li> </ul>	19
<ul> <li>Critical Path Narrative</li> </ul>	20-25
	26-31
Staffing	32
Real Estate	33
Environmental	34
Community/Media Relations	35
Quality Assurance	36
Safety	36
Third Party	37-42
Contract Status/Construction Photographs	43-51
Chromology of Events	52-54
"Go Live" Deployment Schedule	55
LA CRD Pre-Deployment Data Collection	56-80
Appendices	81-84

## **PROGRAM OVERVIEW & STATUS**

Metro, Caltrans, and other mobility partners are working together to develop a package of solutions that will increase traffic flow and provide better travel options on I-10 and I-110 in Los Angeles County. ExpressLanes is a one-year demonstration program that will test innovations to improve existing transportation systems in three sub-regions: the San Gabriel Valley, Central Los Angeles and the South Bay Cities. These three sub-regions represent nearly 50 percent of both population and employment in LA County.

The Program Goal is to improve mobility and provide congestion relief on I-10 and I-110 corridors through the introduction of congestion pricing by converting High Occupancy Vehicle (HOV) lanes to High Occupancy Toll (HOT) lanes, improvement of transit service and other alternatives to driving, improvements to transit facilities, and the implementation of an intelligent parking management system in downtown Los Angeles.

This program offers improved transportation options and a choice for drivers of single occupant vehicles (SOV) to pay to travel in a high occupancy lane. The minimum toll per mile is \$0.25 and the maximum toll per mile is \$1.40. The general purpose lanes will not be tolled. An additional aim of the program is to foster incentives for sustainable change that creates travel time savings, increased trip reliability, cost savings, improves air quality and effectively manages our current roadway network.

The federal grant name for this Program is the Los Angeles County Congestion Reduction Demonstration (LA CRD). It is estimated that more than 2,400 construction-related jobs will be generated by this program.

#### PROGRAM MANAGEMENT

Staff continues to work with Caltrans to address potential issues of conflict which may arise as a result of work they are currently performing related to the I-10 Rehab Project and other contractors working for Caltrans on the I-110 and I-10 Freeways. Staff is reviewing existing contracts and their status in order to manage any risk to our ExpressLanes program. **Based upon percent expended, the Program is 69.5% complete**.

#### TOLL INFRASTRUCTURE AND FREEWAY/ROADWAY IMPROVEMENTS

This element has completed the Environmental and Preliminary Design phases. Caltrans is the lead agency for the NEPA and CEQA Environmental Documents. On April 28, 2010, the Final EIR/FONSI for the I-10 and I-110 HOT Lanes was approved. On May 14, 2010 the Environmental Assessment was approved. Upon concurrence from FHWA, the Design-Build-Operate-Maintain (DBOM) RFP was released on June 7, 2010. Five addenda were issued to the RFP. Three proposals were received on August 31, 2010. The DBOM Contract was awarded to Atkinson Contractors, LP on December 16, 2010. The Notice to Proceed (NTP) was given to the contractor on January 11, 2011. During June 2011 the DBOM contractor submitted the Final Design Documents for the I-110 ExpressLanes. The groundbreaking ceremony for the start of construction of the ExpressLanes was held July 6, 2011 at the Harbor Gateway Transit Center. Construction for the sign foundations started in early August on the I-110 freeway and started in late September on the I-10 freeway.

## **PROGRAM OVERVIEW & STATUS (Contd)**

Staff worked with FTA/FHWA partners regarding the need for a schedule extension to ensure all roadway and tolling installations are completed prior to opening the HOT Lanes. Due to the high risk posed by the ongoing work being performed by the Caltrans I-10 Rehab Contractor on the I-10 corridor, Metro discussed with FHWA the need to have the I-110 tolling operation open before the I-10 tolling operation. A joint letter of concurrence from FHWA and FTA for the schedule extension was received February 2012.

The projected start of revenue operations on the I-110 HOT Lanes is **November 2012** and the projected date for the start of revenue operations on the I-10 HOT Lanes is February 2013.

Caltrans has issued a Change Order (CCO) to the I-10 Rehab Contractor for striping of the general purpose lanes and the I-10 Rehab Contractor performed the final striping work. This work was critical to allow ExpressLanes Project Contractor to progress its electrical and communication work on the outside shoulder required for DMS and toll signs. Caltrans has provided the I-10 Rehab Contractor survey controls so the final striping of GP lanes was able to move forward. Metro continues to meet with these other contract REs in an effort to eliminate as many potential impacts as possible. Metro has diligently worked to take the lead role in advising other projects as to where and when our projects will be working at the various locations.

Access to the I-10 Freeway fiber optic cable installed by the I-10 Rehab Contractor has been granted to the DBOM Contractor by Caltrans for use on the ExpressLanes. This delay has created a schedule impact to the ExpressLanes Project.

Construction of the pedestrian bridge overcrossing on the I-110 Freeway at Adams Blvd. continued through *August*. Construction work *also* continued on the *widening of the* vehicular bridge at Adams. *The deck pour has been completed*. *The work in and around the POC was accelerated during the month of August in order to support the I-110 ExpressLanes Revenue Operations*. *Delays in the approval of final design of Adams Bridge widening work and the POC have created schedule delays in having the construction of the bridge work completed*. *Metro continues with analyzing these delays as to the totality of impact on the I-110 portion of the ExpressLanes as well as the overall completion schedule*.

The DBOM Contractor continues to change the Variable Message Signs in concert with Metro's needs. Example one is: EXPRESSLANES COMING CALL 511 FOR INFO. Metro will coordinate the messages on the DMS signs with the actual opening date of the 110 Freeway ExpressLanes. It is Metro's intent to use these DMS signs to promote sales of the transponders.

Testing of the various systems **on the I-110 and I-105 Freeways** began in April and is continuing through **August**. In July, Construction of the various signs was completed along I-105 Freeway. Work is also continuing on I-10 Freeway on various toll signs, **DMS** signs,

## PROGRAM OVERVIEW & STATUS (Contd)

drainage, median barrier reconstruction, etc; Installation of the DBOM Contractor's server at Norwalk Caltrans hub is completed and in the San Gabriel hub is ongoing with close coordination with Caltrans. Power drop installation for 47 locations along the I-10 and I-110 is progressing with DBOM Contractor, DWP and SCE. All of the power drops along the I-110 Freeway have been completed.

Design for the earthcam cameras has been completed and the installation of the additional earth cam cameras has started. The earthcam cameras will allow real time traffic monitoring when the ExpressLanes go into operation. This is an important aspect of project implementation and was issued to the DBOM Contractor as change order work. Metro will be using a portion of the schedule contingency and some acceleration to implement this work into the project.

The DBOM Contractor has been impacted in August by Caltrans Contractor Flatiron/Lincoln Pacific working on the north end of the 110 Freeway. This contractor should have completed the fiber optic cable installation in the I-10/110 node in May 2012. This fiber optic cable installation by Flatiron has not been completed to date. This delay is preventing the DBOM Contractor in being able to complete the redundant loop between I-10 and I-110 Freeways as it is a critical component of the fiber optic loop. Metro is analyzing this delay and will accelerate sections of the communication network to meet the project milestones.

On I-10 Freeway the existing shoulder between Fremont and the I-605 Freeway will be restriped to create an additional Express Lane in each direction. A recent investigation of the existing shoulder condition revealed 6 areas that require pavement repairs before the shoulder is restriped to become the additional ExpressLane. This work needs to be completed prior to opening the I-10 ExpressLane to the traveling public in order to ensure it does not create a safety hazard. This work is being added to the scope of work to DBOM Contract and project schedule contingency will be used with selective acceleration to avoid impacts to the projected revenue operations date.

A temporary CSC Office trailer has been installed at El Monte to support the ExpressLanes Project. This temporary location *is serving* as an additional site for customer sign up and distribution of the transponders. Tenant improvements were completed for the Customer Service Center in Gardena and hiring and training of customer service staff continues. Since the first shipment of transponders were delivered in April to the CSC, inventory control measures have been implemented. The official ribbon-cutting ceremony was held July 25, 2012 at the CSC in Gardena announcing to the public that the transponders are now available.

Metro has nearly **completed** the analysis of the various schedule delays that have been experienced on the ExpressLanes Project and has issued a Contract Extension Change Notice to the DBOM Contractor using a portion of the Project Schedule Contingency. Based

## **PROGRAM OVERVIEW & STATUS (Contd)**

on this analysis, there will not be any impact to the Revenue Operations Dates for the I-110 Freeway being *November 2012* and for the I-10 Freeway being February 2013.

Project Study Report (PSR): Adams Blvd. Figueroa St. HOV/HOT Lane Flyover – Metro and Caltrans executed a funding agreement on April 27, 2011 for Caltrans to perform a PSR and complete the environmental work for an extension of the I-110 HOV/HOT lanes from their current terminus at Adams Blvd. Caltrans held a kickoff meeting June 7<sup>th</sup> where the PSR was scheduled to be completed in April 2012 and the environmental work was to be completed in September 2013. However, in July Caltrans was informed by the Governor's office that it cannot perform any reimbursable work until November. Work started again in October and is back on schedule for a PSR/PID completion date of June 2012. To maintain the original schedule, the Scope of Work was revised to move some of the PSR/PID work to the PAED Phase. The final PSR/PD was approved in June. In July Caltrans started work on the PAED Phase of the project.

#### TRANSIT SERVICE IMPROVEMENTS

59 new clean-fuel buses will be operated to support the demonstration program. Metro continues to operate its new Silver Line service connecting passengers to the El Monte and Artesia Transit Centers. Phase I of the enhanced Silver Line service (increased frequencies for AM peak) began on the Harbor Transitway portion of the Silver Line June 26, 2011. For the month of August the Silver Line Harbor Transitway (Phase I) weekday boardings total was 4,633 which represents a 67.68% increase in ridership since the Phase I service changes in June 2011. For the month of August the Combined Harbor Transitway and El Monte Busway Silver Line weekday boardings total was 11,449 which represents a 72.70% increase in ridership since the Silver Line started service in December 2009. For weekday service in August, the Silver Line had an On-Time performance of 71.8%.

All of our municipal transit partners – Gardena, Foothill and Torrance have placed the order for their buses. Gardena has received its 2 buses and has completed the Post Delivery inspection (PDI) process. In June, all bike racks for the buses were procured and in August all bike racks were installed on the two buses (and all bus fleet) and were in service August 22, 2011. All 12 NABI 42 ft. CNG buses for Foothill Transit have been procured and accepted into their fleet. Torrance Transit met with New Flyer and decided to cancel its order for hybrid buses, due to the propulsion company declaring Chapter 11 bankruptcy. New CNG buses have been ordered and arrived in October 2011. Foothill, Gardena and Torrance are in the process of preparing their grant applications for their operating subsidies. Torrance Transit has submitted their FTA grant for operating funds and it is currently under review. **The FTA grant (CA-95-X203-00) was awarded on August 3, 2012 and executed on August 7, 2012.** Foothill Transit's grant application CA-95-X138 for the Operating subsidy CMAQ \$3,200,000 was approved by the Federal Transit Administration (FTA) on July 9, 2012. The CMAQ funds have been switched over to the FTA and are now available to finance the added cost associated with the CRD project for Foothill Transit.

## PROGRAM OVERVIEW & STATUS (Contd)

Municipal operators will deploy their buses upon opening day of the ExpressLanes. For Gardena and Torrance this will be November 2012 and for Foothill Transit this will be February 2013. LADOT completed the signal design plans of 19 intersections in February 2010. Due to changes in the ARRA project construction scope, the project was redesigned to continue the interconnect link to the ATSAC Center. As a result, all bids were cancelled April 20, 2011. Preliminary conduit path investigation into ATSAC Control Center completed in May 2011, Project re-design was completed November 2011. The bid package was completed December 6, 2011 and bids were received on January 18, 2012. The Board of Public Works awarded the contract in March and issued a Notice to Proceed. Barring any other unforeseen conditions, construction is anticipated to be completed by July 2012. Construction commenced on April 9, 2012. The project is progressing per the schedule even with some delays for special events at LA Live. The contractor is trying to work Saturdays to compensate for any lost work days. Full system integration will be complete by the end of September 2012. During June, the field construction part of the project was completed. Work continues on the integration and database part of the project. Metro to submit the transponder information so that LADOT can activate the TPS system on Figueroa. Staff is working with LADOT to complete the project in September 2012 as it is now on the Critical Path. Part of the TPS project also includes the extension of the existing AM peakperiod northbound bus-only lane on Figueroa St. between 23rd Street and 4th Street to cover the PM peak-period. A Traffic Control Report (TCR) has been approved by the General Manager of LADOT to extend the PM peak-period bus only lane. Signs fabrication work orders have been submitted. Installation of the signs is still scheduled in the first two weeks of October. LADOT obtained funding approval from Metro for the camera installation work at Alameda. Completion is scheduled for December 2012.

#### TRANSIT FACILITY IMPROVEMENTS

*El Monte Transit Center* – Completed construction for Contract C0934R for Demo, Repave and Lighting Installation over the former Old Transportation Bldg. Completed construction at Power Chevrolet; Completed demolition of the Metro Transportation Building and completed paving at the site. Contract C0959 for the temporary terminal was awarded to S.H.E. for \$657K with NTP issued April 20, 2010; construction was completed on September 3<sup>rd</sup> and the transition to the temporary terminal took place in early September. Contract for \$39 million was awarded on June 18, 2010 to KPRS Construction Services, Inc. Notice to Proceed was issued 8/13/2010. A formal groundbreaking ceremony for the new El Monte Transit Center was held on September 22, 2010. Demolition of existing bus facility commenced on October 8, 2010 and was completed in November 2010. In November during initial excavation of the north roadway and former station area, contaminated soil impacted with lead and total petroleum hydrocarbons (TPH) was discovered. Additional soil investigation has identified significant contamination which increased the project budget by more than \$6 million. (The \$6 million overrun was funded by a reallocation of funding from the Patsaouras Plaza Project). Metro issued a change order for a 99 calendar day time extension to KPRS to address the

## **PROGRAM OVERVIEW & STATUS (Contd)**

soils handling delay impacts. North Access Road construction was completed in February 2011 which will allow for the smoother flow of bus operations into the Temporary Terminal.

The excavation and contaminated soils handling is complete with final cost impacts under evaluation. In August 2011, utility stubouts were completed. In October activities continued for station walls, column construction and foundation pours. Station construction completion is projected to be August 2012 with the Temporary Terminal restoration projected to be October 2012. The LOP budget for the EI Monte Station increased to \$60.1 million. During July, KPRS completed the installation of the bus bay canopies on the concourse level, poured most of the curb and gutter around the perimeter of the station, and energized the Station after Southern California Edison pulled their conduit. With electrical power turned on, the site in now in log out-tag out. KPRS began installation of the photovoltaic cells on the concourse level and the ceiling tiles on the lower level of the station, and continued work on the two escalators and the three elevators. The last week in July, the pre-fabricated toilet arrived on site, and KPSR submitted an initial punchlist of items for closeout. KPRS made great strides on both the transit and retail buildings, completing most of the mechanical, electrical, and plumbing (MEP) work, HVAC ducting, interior dry walling, ceiling tile installation, and bathroom tile installation. KPRS also made the initial concrete pours on the plaza in front of the transit retail buildings.

In August we witnessed a continuation of the accelerated pace towards completion of the entire project. Elevators and escalators have been installed and are in the final phases of installation overall. The final concrete was placed on site, landscaping is rapidly being placed and is looking very good. The pavers in and around the Transit Service buildings are in place and the interior of the new terminal is now prepared for wire pulling etc; to the various work stations. Tile has been installed with interior trim work. Panels in the lower station are still being received and installed as they arrive. KPRS has started with removal of items no longer needed from around the site, excess construction supplies etc; Training of Facility Maintenance personnel has started with some groups as well as we have begun making the site available for those folks who have a need to come and survey the progress as well as maintenance folks who will be assuming various responsibilities upon completion and turnover. These visits are all coordinated via the Construction Manager and KPRS safety individual. KPRS will be working with Metro in establishing a schedule with Bus Operations to start performing live training exercises thru this new facility. Buses will be able to enter and exit in a controlled manner in order to facilitate the successful opening of the terminal with drivers who already know where they are to go and how the facility will function. Safety of our passengers remains our highest priority.

Metro will coordinate with all of our various partners, third parties, Supervisors, Board Members, Elected Officials, and upper management the planning for an Official Ribbon Cutting and Opening Ceremony just as quickly as we are able to establish a date whereas the transfer from the temporary terminal to the fully functional new El Monte Terminal can happen. This date will be early October.

## PROGRAM OVERVIEW & STATUS (Contd)

Patsaouras Plaza – Received Caltrans approval of PR/PSR in May. 100% Advanced Conceptual Engineering was completed in September 2010. The Board approved additional funding as well as a new State of Good Repair federal grant to complete the Patsaouras Plaza Project for a Life of Project Budget of \$16.8 million and separated the LOP budget of Patsaouras Plaza from the LOP budget for the El Monte Station project as approved at the October 2011 Metro Board Meeting. In November staff re-engaged all consultant staff including traffic, geotechnical, and design engineers and started the process of revising the preliminary engineering package and preparing the project for advertisement. Staff will work to refine and revise the preliminary engineering package to mitigate risk item such as traffic plans, foundation plans, geotechnical conditions and coordination with the ExpressLanes Project. On July 20<sup>th</sup>, Metro issued a third amendment to the IFB. This third amendment was primarily to give the contractor responsibility of the artwork; and it extended the bid period for an additional two weeks in order to give prospective bidders sufficient time to address the new requirement. Amendment 3 also extended the bids due date from August 7<sup>th</sup> to August 14<sup>th</sup>. Metro received and opened three bids on August 14, 2012. Bids ranged from \$17 million to \$26 million. Low bidder requested permission to rescind, and remaining bids were above the engineer's estimate. The project will be Design-Build. NEPA approval was received February 2012. Construction is scheduled for completion Summer 2014.

*Harbor Transitway* – This project will have at least 5 procurements. The low bid at \$547K was awarded to Minco Construction for the Harbor Gateway Law Enforcement substation & CCTVs with NTP issued March 2010 and construction was completed in October 2010. The low bid at \$443K was awarded to Lime Inc. for the Station lighting & UPS with NTP issued June 2010. Construction was completed in December 2010. Contract of \$912,500 for the sound enclosure was awarded to low bidder, Peterson Chase, on August 18, 2010. NTP was issued in October 2010. Project completion has been delayed because the sound enclosure design was rejected by Caltrans and the Contractor had to re-design the project. Design concepts for mounting sound panels in stairwells has been delayed because the sound enclosure design was rejected by Caltrans and the Contractor had to re-design the project. Design concepts for mounting sound panels in stairwells has been approved by Caltrans. Panels will be ordered as soon as formal approval from Caltrans is received.

In August, the Contractor (Peterson Chase) began post installation and base framing. Contractor schedule shows panels will be delivered by September 3<sup>rd</sup> and installed by September 28<sup>th</sup>. For the bus stop cutouts, the low bid of \$235,000 was awarded to RC Becker in March 2011 and NTP was provided on April 15, 2011. Construction for bus stop cutouts was completed in August 2011. CCTV Contract C0986 price bids have been received and the contract was awarded in February 2012. In August, the contractor (First Fire Systems) continued installation of the conduit and wiring at the five Silver Line Stations. First Fire also installed the first of the Digital Message Signs (DMS) at the

## **PROGRAM OVERVIEW & STATUS (Contd)**

Harbor Gateway Station, and will test it in September; First Fire Systems began the installation of the DMS at the other Silver Line Stations as it completed the necessary conduit and wiring. A modification was issued to First Fire Systems for additional servers (and associated electrical components) required for the DMS boards. To date, project expenditures and encumbrances to date are well within the Project LOP.

**Pomona Metrolink Station** – In May 2010, 143 new parking spaces were opened for use east of the existing parking spaces. Construction of the temporary platform to board passengers on Main Track 2 (MT-2) traveling toward San Bernardino was completed and put into Service on June 20, 2010. In December 2010 the contractor completed widening of the platform and construction of the new east entrance. The platform was accepted for beneficial occupancy and put into service on December 15, 2010, along with the new east entrance with new pedestrian crossings. The MOU milestone of completion (beneficial occupancy) by December 30, 2010 was achieved. The last progress payment has been processed and paid by SCRRA. The closeout book has been completed and submitted to SCRRA's Contracts Dept. The contractor has requested release of the remaining retention. Project close out completed in July 2011.

#### DEMAND-BASED PARKING PRICING (EXPRESSPARK)

On August 31, 2010, Caltrans approved the E-76 for the PE 2 Phase of LA ExpressPark. Two qualified proposals were received on December 17, 2010. Because both proposals received exceeded the project budget, LADOT prepared additional guidance and a revised scope to be sent to the proposers. LADOT's Evaluation Panel completed its work on April 6, 2011, and recommended that ACS State & Local Solutions be selected as the prime contractor for LA ExpressPark. The second proposer filed a protest. The formal protest of the contractor selection process was withdrawn on May 20, 2011.

LADOT Board of Transportation Commissioners approved the LA ExpressPark contractor selection and forwarded their report to the Mayor and the CAO on June 9, 2011. The CAO's report was submitted for review on July 29th to the City Council. On August 12, 2011, the L.A. City Council unanimously approved the CAO report, authorizing LADOT to execute the contract with ACS for the implementation of the LA ExpressPark Intelligent Parking Management Project. Also, the City Council provided LADOT the authority to adjust on-street parking meter rates in the LA ExpressPark project area. On September 29, 2011, the City of Los Angeles executed the contract with ACS State and Local Solutions, Inc. for the implementation of the LA ExpressPark Intelligent Parking Management Program. It should be noted that the project has been separated into three phases. The date for LA ExpressPark to be fully operational (October 2012) will not impact the start of the Demo Evaluation Period. LA ExpressPark will support Phase I of the demand-based pricing no later than May 2012. It will be expanded to support Phase II no later than July 2012 and Phase III no later than November 2012, which is consistent with RFP requirements. Phase I will use the baseline data to refine base hourly rates to influence demand. Phase II will build on the demand balance from Phase I and will identify peak periods and establish hourly rates by the time of day. Phase III will adjust rates per block in select areas in real-time based on current demand. Beginning

## **PROGRAM OVERVIEW & STATUS (Contd)**

Monday, August 6<sup>th</sup>, LADOT implemented the first parking meter rates in L.A. that change throughout the day. In Chinatown and part of the Fashion District, there are now on-street parking meters that have different hourly rates matching the parking demand in the morning, midday, and evening. Public outreach continued through the month and so far the feedback has been positive.

### **MANAGEMENT ISSUES**

#### Concern No. 1: Program Risk Register

**Status/Action** The Risk Register *was updated in June 2012* to reflect changes up to the end of June 2012.

#### Concern No. 2: Tolling Agreement

**Status/Action** Tolling agreement with USDOT has not been finalized. Revised draft language from USDOT was reviewed by Metro and Caltrans. Anticipate execution of the agreement by the end of **September** 2012.

#### Concern No. 3: LADOT – TPS Work Progress

Project assumed completion of ARRA TPS-ATSAC Communications Status/Action System Rehabilitation, which was supposed to provide interconnect capacity for transit signal priority. Due to changes in the ARRA project construction scope, the project must be redesigned to continue the interconnect link to the ATSAC Center. The bids have been cancelled and the project will be redesigned. Project re-design was completed November 2011. The Board of Public Works awarded the contract in March and issued a Notice to Proceed. Construction commenced on April 9, 2012. During June, the field construction part of the project was completed. Work continues on the integration and data base part of the project. Metro to submit the transponder information so that LADOT can activate the TPS system on Figueroa. Staff is working with LADOT to complete the project in September 2012 Part of the TPS project also includes the extension of the existing AM peak-period northbound bus-only lane on Figueroa St. between 23rd Street and 4th Street to cover the PM peak-period. A Traffic Control Report (TCR) has been approved by the General Manager of LADOT to extend the PM peak-period bus only lane. Signs fabrication work orders have been submitted. Installation of the signs is still scheduled in the first two weeks of October. LADOT obtained funding approval from Metro for the camera installation work at Alameda. Completion is scheduled for end of December 2012.

#### Concern No. 4: Caltrans Has Various Construction Contracts on the I-10 and I-110 Freeway That May Impact the ExpressLanes Project

**Status/Action** Caltrans has various contractors working on I-10 and I-110 Freeway that *have potential to* impact construction work and revenue operations for the DBOM Contract. Due to some cancellations of lane closures by Caltrans, some delays to ExpressLanes schedule have been experienced.

## **MANAGEMENT ISSUES (Contd)**

#### Concern No. 5: ExpressLanes Project Work Adjacent to SCRRA on I-10

**Status/Action** Metro and DBOM Contractor are continuing coordination with SCRRA's staff to ensure Metrolink operation and ExpressLanes Project work is not impacted. Meetings and close coordination with SCRRA are taking place to eliminate any potential conflicts that the ExpressLanes Project construction may have on SCRRA's operation along the I-10 Freeway.

#### Concern No. 6: Electrical Power Connections for the Express Toll Lanes Signs Along the I-10 and I-110 Freeways

**Status/Action** Metro and the DBOM Contractor are working closely with DWP and SCE to finalize all power connections for the various Express Lanes Toll Signs and equipment. Good construction progress is being made with DWP and SCE to avoid any impacts to Project. Metro is working closely with DWP to support ExpressLanes Project requirements. Similar effort is being undertaken with SCE's management to support ExpressLanes Project Schedule. As of the end of *August* there are 2 power drops remaining to be completed on I-10. *All power drops along the I-110 Freeway have been completed.* 

#### Concern No. 7: Schedule Slippage by Caltrans I-10 Rehab Contractor is Impacting the ExpressLanes Project Schedule

Status/Action The Caltrans Rehab Contractor on the I-10 is nearly one year behind schedule and this has created Risk to the ExpressLanes Schedule. Metro has elevated the concerns to Caltrans upper Management and is working closely with Caltrans to address the delays caused by the I-10 Rehab Contractor. Metro upper Management met once again in July with Caltrans upper Management to try and obtain a realistic schedule and find out when Caltrans plans on completing this contract. They continue to present a moving target which has claims of several types yet to negotiate to conclusion. They are hopeful of completion in September.

Concern No. 8: Unanticipated Additional BMPs Requested by Caltrans to be Constructed by the ExpressLanes Project will Impact the ExpressLanes Project Schedule and Cost

Status/Action CLOSED: Metro staff worked closely with Caltrans to revise the Storm Water Report. This Storm Water Report was signed off by Caltrans in August. There was one additional location identified at Rosemead on the I-10 Freeway that will require a BMP. This BMP will be installed by the DBOM Contract.

## MANAGEMENT ISSUES (Contd)

#### Concern No. 9: Widening of Adams Blvd. Bridge to Accommodate an Additional Turn Lane For Vehicles Coming Off I-110 Off Ramp

**Status/Action** *CLOSED: Financial impacts remain the only issue to resolve.* Various work that was done on this bridge in the past years including work by Expo Authority impacted this design effort. Certain constraints imposed by Caltrans and LADOT on the proposed bridge widening work has also caused a delay in completing the design. Metro has coordinated closely the design between DBOM Contractor, Caltrans and LADOT to mitigate impacts to the schedule. Delays to the DBOM Contractor's schedule have been incurred. The design of the widening of the Adams Blvd. Bridge was completed in March and construction work is now in progress. Metro is analyzing the schedule impacts and is planning on using project schedule contingency to mitigate impacts to the completion date for the ExpressLanes Project.

# Concern No. 10: Timing and Construction Coordination between ExpressLanes and Patsaouras Plaza

**Status/Action** Metro has engaged traffic consultants and performed a Constructability Study to determine the mitigation measures. The results of these studies were analyzed for project impact by the Management Team responsible for preparing the RFP and advertisement. The construction effort required in order to complete the Patsaouras scope of work once awarded will make it necessary to coordinate completely with the ExpressLanes, even once open to the public. The one year demonstration period has a high potential of being impacted negatively if not recognized by the successful bidder with the performance of the work.

#### Concern No. 11: Patsaouras Plaza Cultural Resource Recovery Plan

**Status/Action** The Cultural Resources Monitoring and Discovery Plan was completed and submitted to FTA on March 9th. We submitted the document to SHPO for their concurrence on March 14th. SHPO concurred with the Cultural Resources Monitoring and Discovery Plan, that it was incorporated into the specifications for the project, and once construction begins, we will have monitoring by Native Americans and Archeologists as per the Plan.

## MANAGEMENT ISSUES (Contd)

Concern No. 12: LA ExpressPark Xerox, has not Completed Contracts with all of its Subcontractors

**Status/Action** LADOT is working with Xerox to expedite this process. The subcontract with Crosstown has not been executed, but Xerox does not anticipate any issues, as the work that they will complete is later in the project schedule.

#### Concern No. 13: Construction Schedule and the Orderly Transition from Construction to Operations at El Monte Station.

Status/Action Schedule has been revised to reflect station construction to be completed at the end of September. Use of Station/Operations will begin in late September or early October. Construction team is scheduling meetings with Metro Ops, Greyhound, and Foothill Transit to ensure stakeholder needs on opening day are met. *Due to situations beyond KPRS control, opening date will be early October. Official date to be announced.* 

#### Concern No. 14: Plan Forward for Patsaouras Plaza

Status/Action Bids cancelled, project team to review value engineering options to reduce project costs. Evaluate between re-bidding the project or moving forward with another course of action such as furthering the design.

#### August 2012

#### Metro LA CRD (ExpressLanes) Program Monthly Project Status Report

# 

## PROGRAM SCOPE

Los Angeles County Metropolitan Transportation Authority and Caltrans have partnered with Foothill Transit, Gardena Municipal Bus Lines, Los Angeles Department of Transportation, Southern California Regional Rail Authority (Metrolink) and Torrance Transit, to develop a package of solutions to increase traffic flow and provide travel options on the I-10 and I-110 freeways in Los Angeles County. These solutions will be incorporated into a one-year demonstration that will test new technologies to improve the existing transportation system called ExpressLanes.

The program goal is to improve mobility and provide congestion relief on the I-10 and I-110 freeways through the introduction of congestion pricing by converting High Occupancy Vehicle (HOV) Lanes to High Occupancy Toll (HOT) Lanes, improvements to the transit service along the freeways, transit facility improvements, increased funding for vanpools and the introduction of an intelligent parking management program, called ExpressPark, in downtown Los Angeles.

This program offers improved transportation options and a choice for drivers of single occupant vehicles (SOV) to pay to travel in a high occupancy lane. The general purpose lanes will not be tolled. The aim of the program is to foster incentives for sustainable change that creates travel time savings, increased trip reliability, cost savings, improved air quality and effectively manages our current roadway network.

## PROGRAM SCOPE (Contd)

The features of the ExpressLanes program include:

#### 1) TOLL INFRASTRUCTURE AND FREEWAY/ROADWAY IMPROVEMENTS

- I-10 HOV Conversion to HOT Lanes (I-605 to Alameda St./Union Station) and I-110 HOV Conversion to HOT Lanes (Harbor Gateway Transit Center to Adams Bivd.) – an electronic toll collection system will be constructed that includes toll infrastructure, changeable message and static signage, transponders, cameras, back-office administration and management, CHP enforcement, and incident management response.
- Add 2<sup>nd</sup> HOT Lane on I-10 (between I-605 and I-1710) a 2<sup>nd</sup> HOT lane will be added on the I-10 between I-605 and I-710 in both the eastbound and westbound directions. This will be accomplished by re-striping the existing enforcement zone buffer and minor roadway widening.
- Widen Adams Blvd. and Lane Modifications to Adams Blvd Off-Ramp modifications at Adams Blvd. include re-configuration to include two dedicated left turn lanes and one dedicated right turn lane. Widening of Adams Blvd. will require the sidewalk to be taken to add an additional dedicated right turn in the westbound direction. To replace the sidewalk, a pedestrian over-crossing will be constructed over the I-110 freeway on the north side of Adams Blvd.
- Project Study Report (PSR): Adams Blvd.-Figueroa St. HOT Lane Flyover funding will be provided to Caltrans to perform a PSR to identify alternatives to connect from the northbound I-110 HOT Lanes to Figueroa St. The PSR will be coordinated with the Harbor Freeway Cap Park Feasibility Study lead by the City of Los Angeles.

#### 2) TRANSIT SERVICE IMPROVEMENTS

 Enhanced Silver Line BRT and Feeder Services – Funding will be provided to Metro for 41 new CNG buses to enhance service on the I-10 and I-110 and create a new dual-hub BRT. In addition, Foothill Transit will deploy 12 new buses, Gardena Transit will deploy 2 new gas-hybrid buses and Torrance Transit will deploy 4 new buses to improve additional commuter bus service on both the I-10 and I-110. During the 1-year Demonstration period, Foothill, Torrance and Gardena will also receive an operating subsidy for their expanded service. Metro enhanced Silver Line service will be implemented in two phases – Phase I in FY12 and Phase II in FY13. All enhanced Metro Silver Line service will be in place prior to the opening of the ExpressLanes. Municipal operators will deploy their buses upon opening day of the ExpressLanes. For Gardena and Torrance this will be October 2012 and for Foothill Transit this will be February 2013.

## **PROGRAM SCOPE (Contd)**

- Transit Signal Priority in Downtown Los Angeles The LADOT will install bus signal priority technology on Figueroa St. between Wilshire Blvd. and Adams Blvd. (15 signals) and Flower St. between Wilshire Blvd. and Olympic Blvd. (5 signals) to enhance transit operations. This project will also extend the existing AM peakperiod northbound bus-only lane on Figueroa St. to cover the PM peak-period.
- Vanpools Activities to support the formation of 100 new vanpools include marketing and vanpool start-up costs such as training community groups to form commuter vanpools and ensure that vanpools are created and retained, ridematching software, driver (or other empty seat subsidies), back-up driver training exams and parking lot leases.

#### 3) TRANSIT FACILITY IMPROVEMENTS

- El Monte Transit Center Improvements a new 30-bay bus terminal will be constructed at the current El Monte Transit Center location to accommodate service improvements and expansion. This will add capacity for Metro's dual-hub BRT service and Foothill's Silver Streak service and will be LEED Gold Certified.
- Patsaouras Plaza Connector to the El Monte Busway the existing passenger boarding/alighting areas located at the corner of Alameda St. and the Busway entrance will be relocated to the south side of Patsouras Plaza to allow direct pedestrian access to the Plaza and Union Station.
- Harbor Transitway Park and Ride Improvements improvements will include enhanced signage, lighting and security at 8 Park and Ride lots. A Sherriff's Substation will be constructed at Harbor Gateway Transit Center. New bike lockers will be installed and bus stops will be re-located for lines 108 and 115 so that they are under the Slauson and Manchester Transitway stations. And at the 37<sup>th</sup> Street Station translucent and architectural sound attenuation panels will be installed to reduce noise levels for waiting customers on the Harbor Transitway. Design of the panels is based on noise testing and analyses conducted by noise experts, the architecture of the station and Caltrans requirements. Before and after noise data will be collected to evaluate whether or not additional sound attenuation projects are implemented in the future at other freeway adjacent stations.
- Pomona Metrolink Station Expansion this project consists of new pedestrian access improvements, 143 new parking spaces and the extension of the platform to accommodate additional rail cars at the Pomona (North) Metrolink Station that serves the San Bernardino Line. Operation of extended trains is projected to begin sometime in early 2011 on the San Bernardino Line.

#### August 2012

#### Metro LA CRD (ExpressLanes) Program Monthly Project Status Report

## PROGRAM SCOPE (Contd)

#### 4) DEMAND-BASED PARKING PRICING

LA ExpressPark – the LADOT will deploy new parking meter technology to 5,500 on-street metered parking spaces in the Central Business District, Chinatown, Civic Center, East Downtown, Little Tokyo and Washington/Broadway. These new meters will charge demand-based parking rates depending on the time of day and length of stay. They will also provide alternative payment options (i.e. credit card, cell phone). In addition to the on-street meters, occupancy reporting systems will also be implemented for the major City-owned off-street parking facilities (approx 7,500). Real-time parking information for 13,000 public on- and off-street parking spaces will be provided through various media including: websites, mobile phones, and on-street dynamic message signs. The project will be implemented in three successive phases of demand-based pricing development. Phase I: Base Hourly Rate - using baseline data, the system will iteratively refine base hourly rate to influence demand. Phase II: Time of Day - Building upon the demand balance achieved in Phase I, the system will identify peak periods and establish hourly rates by time of day. Phase III: Adaptive - In select areas, the system will adjust rates per block in real-time based on current demand.

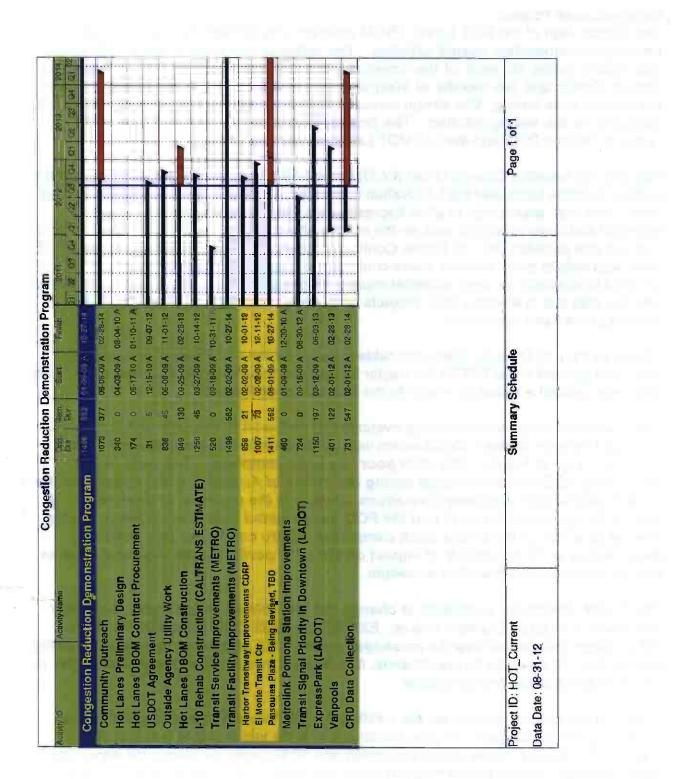
August 2012

	Milestone Date	Aug-12	Sep-12	Oct-12	Nov-12	Dec-12	Jan-13
HOT Lane Project							
-110 NB Electrical/Communication	09/04/12		0				
-110 SB Signs	09/05/12	1.1.2	Ō				
Installation Test	09/09/12		0				
-110 Commisioning Test	09/20/12		0				
Adams Pedestrian Over Crossing	09/28/12		0				
-110 NB Signs	10/02/12			0			
-10 EB Electrical/Communication	10/30/12			0			
-10 WB Electrical/Communication	10/31/12			0			
-10 WB Signs	11/06/12				0		
-10 EB Signs	11/07/12				0		
-10 Commisioning Test	11/24/12		-		0		
General Test Planning & Reporting	11/27/12				0		
I-110 System Acceptance Test	12/01/12	1	1.1	1.00		0	
Transit Facilities Improvement							
Harbor Transit Way Improvement			100				
C0986 CCTV HarborTransitways	09/30/12		$\bigcirc$		-		
El Monte Transit Center			-				-
Install Permanent Stairs	8/7/12A	0					
Build Elevators	09/06/12		0				
MEP Startup	09/12/12		0				
Build Escalators	09/13/12		0				
Transit Building	09/21/12		0				
Substantial Completion Bus Terminal	09/24/12		0				
Parking Lot	11/20/12				0		7 W
Pastouras Plaza							
•			_				_
Metro Miestone	Design/Build Constructor	rs 🛆		rd Parties A			
CT Caltrans Miestone	New Date	FHWA			-	ministration thority Appr	
				Statem.		Vie Marrie	

18

August 2012

## **PROGRAM SUMMARY SCHEDULE**



## **CRITICAL PATH NARRATIVE**

#### ExpressLanes Project

The Critical Path of the HOT Lanes DBOM contract runs through the Toll Implementation design/procurement/test related activities. The schedule assumes a one month end-toend testing period for each of the corridors, following installation of the Toll Operation Service Center and two months of integrated test period for the entire system following the corridor-wide testing. Our design consultants have confirmed that those durations are adequate for the testing activities. The projected date for the opening of the I-110 HOT Lanes is October 2012 and the I-10 HOT Lanes is February 2013.

Caltrans has issued a Change Order (CCO) to the I-10 Rehab Contractor for striping of the general purpose lanes **and** the I-10 Rehab Contractor performed most of the final striping work. This work **was** critical to allow ExpressLanes Project Contractor to progress its electrical and communication work on the outside shoulder required for DMS and toll signs. Caltrans has provided the I-10 Rehab Contractor survey controls so the final striping of GP lanes was able to move forward. Metro continues to meet with these other contract REs in an effort to eliminate as many potential impacts as possible. Metro has diligently worked to take the lead role in advising other projects as to where and when our projects will be working at the various locations.

Access to the I-10 Freeway fiber optic cable installed by the I-10 Rehab Contractor has now been granted to the DBOM Contractor by Caltrans for use on the ExpressLanes. This delay has created a schedule impact to the ExpressLanes Project.

Construction of the pedestrian bridge overcrossing on the I-110 Freeway at Adams Blvd. continued through *August*. Construction work *also* continued on the *widening of the* vehicular bridge at Adams. *The deck pour has been completed*. *The work in and around the POC was accelerated during the month of August in order to support the I-110 ExpressLanes Revenue Operations*. *Delays in the approval of final design of Adams Bridge widening work and the POC have created schedule delays in having the construction of the bridge work completed*. *Metro continues with analyzing these delays as to the totality of impact on the I-110 portion of the ExpressLanes as well as the overall completion schedule*.

The DBOM Contractor continues to change the Variable Message Signs in concert with Metro's needs. Example one is: EXPRESSLANES COMING CALL 511 FOR INFO. Metro will coordinate the messages on the DMS signs with the actual opening date of the 110 Freeway ExpressLanes. It is Metro's intent to use these DMS signs to promote sales of the transponders.

Testing of the various systems on the I-110 and I-105 Freeways began in April and is continuing through August. In July, Construction of the various signs was completed along I-105 Freeway. Work is also continuing on I-10 Freeway on various toll signs, DMS signs, drainage, median barrier reconstruction, etc; Installation of the DBOM Contractor's server at Norwalk Caltrans hub is completed and in the San Gabriel hub is ongoing with

## **CRITICAL PATH NARRATIVE (Contd)**

close coordination with Caltrans. Power drop installation for 47 locations along the I-10 and I-110 is progressing with DBOM Contractor, DWP and SCE. All of the power drops along the I-110 Freeway have been completed.

At Adams in June, Caltrans approved additional full freeway closures to allow for the installation of the falsework beam and forming of the full bridge widening. DBOM Contractor was able to finally pour the widened portion of the Adams Bridge in July.

Design for the earthcam cameras has been completed and the installation of the additional earth cam cameras has started. The earthcam cameras will allow real time traffic monitoring when the ExpressLanes go into operation. This is an important aspect of project implementation and was issued to the DBOM Contractor as change order work. Metro will be using a portion of the schedule contingency and some acceleration to implement this work into the project.

The DBOM Contractor has been impacted in August by Caltrans Contractor Flatiron/Lincoln Pacific working on the north end of the 110 Freeway. This contractor should have completed the fiber optic cable installation in the I-10/110 node in May 2012. This fiber optic cable installation by Flatiron has not been completed to date. This delay is preventing the DBOM Contractor in being able to complete the redundant loop between I-10 and I-110 Freeways as it is a critical component of the fiber optic loop. Metro is analyzing this delay and will accelerate sections of the communication network to meet the project milestones.

On I-10 Freeway the existing shoulder between Fremont and the 605 Freeway will be restriped to create an additional Express Toll Lane in each direction. A recent investigation of the existing shoulder condition revealed 6 areas that require pavement repairs before the shoulder is restriped to become the additional ExpressLane. This work needs to be completed prior to opening the I-10 ExpressLane to the traveling public in order to ensure it does not create a safety hazard. This work is being added to the scope of work to DBOM Contract and project schedule contingency will be used with selective acceleration to avoid impacts to the projected revenue operations date.

A temporary CSC Office trailer has been installed at El Monte to support the ExpressLanes Project. This temporary location *is serving* as an additional site for customer sign up, sales and distribution of the transponders. Tenant improvements were completed for the Customer Service Center in Gardena and hiring and training of customer service staff continues. Since the first shipment of transponders were delivered in April to the CSC, inventory control measures have been implemented. The CSC in Gardena and the El Monte location was opened to the public in July and is fully operational. This was a major successful accomplishment leading to the I-110 Freeway future revenue operations.

## **CRITICAL PATH NARRATIVE (Contd)**

Metro has nearly *completed* in the analysis of the various schedule delays that have been experienced on the ExpressLanes Project and *has issued* a Contract Extension Change Notice to the DBOM Contractor using a portion of the Project Schedule Contingency. Based on this analysis, there will not be any impact to the Revenue Operations Dates for the I-110 Freeway being October 2012 and for the I-10 Freeway being February 2013.

#### I-10 Rehab Construction

Caltrans I-10 Rehab contractor (Atkinson) previously provided Metro a schedule update, which showed the project completing April of 2012. Although progress appears to have been made the I-10 Rehab Contractor was unable to complete their work in *August* 2012. The Caltrans I-10 Rehab Contractor is now nearly one year behind schedule and this seriously *impacted* the DBOM's Contract Schedule.

#### Transit Service Improvement

Foothill and Gardena Transit – No changes to the critical path.

#### Transit Facility Improvements

El Monte Transit Center – Current contractor schedule shows the substantial completion date is September 2012. The sustained delays to critical activities on construction schedule was caused by the contaminated soil found during excavation and excessive rain days in December over the (5) rain delay days in the Baseline schedule. The Patsaouras Plaza Project was separated from the El Monte Station LOP at the October Metro Board Meeting. The LOP budget will be \$16.8 million for Patsaouras Plaza and the LOP budget for El Monte Station is increased to \$60.1 million. During July, KPRS completed the installation of the bus bay canopies on the concourse level, poured most of the curb and gutter around the perimeter of the station, and energized the Station after Southern California Edison pulled their conduit. With electrical power turned on, the site in now in log out-tag out. KPRS began installation of the photovoltaic cells on the concourse level and the ceiling tiles on the lower level of the station, and continued work on the two escalators and the three elevators. The last week in July, the pre-fabricated toilet arrived on site, and KPSR submitted an initial punchlist of items for closeout. KPRS made great strides on both the transit and retail buildings, completing most of the mechanical, electrical, and plumbing (MEP) work, HVAC ducting, interior dry walling, ceiling tile installation, and bathroom tile installation. KPRS also made the initial concrete pours on the plaza in front of the transit retail buildings.

In August we witnessed a continuation of the accelerated pace towards completion of the entire project. Elevators and escalators have been installed and are in the final phases of installation overall. The final concrete was placed on site, landscaping is rapidly being placed and is looking very good. The pavers in and around the Transit Service buildings are in place and the interior of the new terminal is now prepared for wire pulling etc; to the various work stations. Tile has been installed with interior trim work. Panels in the lower station are still being

#### August 2012

#### Metro LA CRD (ExpressLanes) Program Monthly Project Status Report

## **CRITICAL PATH NARRATIVE (Contd)**

received and installed as they arrive. KPRS has started with removal of items no longer needed from around the site, excess construction supplies etc; Training of Facility Maintenance personnel has started with some groups as well as we have begun making the site available for those folks who have a need to come and survey the progress as well as maintenance folks who will be assuming various responsibilities upon completion and turnover. These visits are all coordinated via the Construction Manager and KPRS safety individual.

Pastaouras Plaza – Due to several factors: funding shortfall and potential construction schedule impacts to the ExpressLanes. Staff presented a Recovery Plan to the Board with a formal action in October 2011. Staff obtained additional Federal funding to complete the Patsaouras Plaza Project for a Life of Project Budget of \$16.8 million and will separate Patsaouras Plaza from the El Monte Station Project as approved at the October 2011 Metro Board Meeting. On July 20<sup>th</sup>, Metro issued a third amendment to the IFB. This third amendment was primarily to give the contractor responsibility of the artwork; and it extended the bid period for an additional two weeks in order to give prospective bidders sufficient time to address the new requirement. Amendment 3 also extended the bids due date from August 7<sup>th</sup> to August 14<sup>th</sup>. Metro received and opened three bids on August 14, 2012. Bids ranged from \$17 million to \$26 million. Low bidder requested permission to rescind, and remaining bids were above the engineer's estimate. The project will be a Design-Build. Construction is scheduled for completion Summer 2014.

Harbor Transitway – Project completion has been delayed because the sound enclosure design was rejected by Caltrans and the Contractor must re-design the project. Caltrans has indicated it will take 4-6 weeks to review the re-design. To mitigate the delay, staff has requested additional support from the Metro Third Party Administration to work with Caltrans to accelerate their review and Metro procurement staff is working with the Contractor to accelerate their re-design. Design issues have been resolved on the sound barrier. Contractor (Peterson Chase) spent the month of July working on the construction work plan (CWP), and met with Metro to review the railing modifications during installation of the sound panels. Contractor is still scheduled to initiate post installation and base framing on August 22. Contractor schedule shows panels will be delivered by September 3<sup>rd</sup> and installed by September 24<sup>th</sup>. For the bus stop cutouts, the low bid of \$235,000 was awarded to RC Becker in March 2011 and NTP was provided on April 15, 2011. Construction for bus stop cutouts was completed in August 2011. CCTV Contract C0986 price bids have been received and the contract was awarded in February 2012. By the end of July, the contractor (First Fire Systems) had installed most of the cameras, but cameras are not yet live because wiring to power and provide signal has not yet been completed. Digital Message Signs arrived in July, and contractor has begun installing

## **CRITICAL PATH NARRATIVE (Contd)**

them at Harbor Gateway. A modification was issued to contractor for additional servers (and associated electrical components) required for the message boards. To date, project expenditures and encumbrances are well within the Project LOP.

Contractor to accelerate their re-design. Design issues have been resolved on the sound barrier. In August, the Contractor (Peterson Chase) began post installation and base framing. Contractor schedule shows panels will be delivered by September 3<sup>rd</sup> and installed by September 28<sup>th</sup>. For the bus stop cutouts, the low bid of \$235,000 was awarded to RC Becker in March 2011 and NTP was provided on April 15, 2011. Construction for bus stop cutouts was completed in August 2011. CCTV Contract C0986 price bids have been received and the contract was awarded in February 2012. In August, the contractor (First Fire Systems) continued installation of the conduit and wiring at the five Silver Line Stations. First Fire also installed the first of the Digital Message Signs (DMS) at the Harbor Gateway Station, and will test it in September; First Fire Systems began the installation of the DMS at the other Silver Line Stations as it completed the necessary conduit and wiring. A modification was issued to First Fire Systems for additional servers (and associated electrical components) required for the DMS boards. To date, project expenditures and encumbrances are well within the Project LOP.

#### Metrolink Pomona Station

The project is complete.

#### Transit Signal Priority in Downtown

The original completion date of December 31, 2010 was moved to August 31, 2011 due to a prolonged review process for the E-76 Authorization to Proceed with Construction and due to LADOT internal reorganization which resulted in Project Management being transferred to another group. Project assumed completion of ARRA TPS-ATSAC Communications System Rehabilitation, which was supposed to provide interconnect capacity for transit signal priority. Due to changes in the ARRA project construction scope, the project must be redesigned to continue the interconnect link to the ATSAC Center. The bids have been cancelled and the project was redesigned November 2011. The bid package was completed December 6, 2011 and 18 bids were opened January 18, 2012. The Board of Public Works awarded the contract in March and issued a Notice to Proceed. Construction commenced on April 9, 2012, and is anticipated to be completed by July 2012. The project is progressing per the schedule even with some delays for special events at LA Live. The contractor is trying to work Saturdays to compensate for any lost work days. Full system integration will be complete by September 2012. Staff is working with LADOT to complete the project in September 2012 as it is now on the Critical Path. During June, the field construction part of the

## **CRITICAL PATH NARRATIVE (Contd)**

project was completed. *Metro to submit the transponder information so that LADOT can activate the TPS system on Figueroa.* Part of the TPS project also includes the extension of the existing AM peak-period northbound bus-only lane on Figueroa St. between 23<sup>rd</sup> Street and 4<sup>th</sup> Street to cover the PM peak-period. *A Traffic Control Report (TCR) has been approved by the General Manager of LADOT to extend the PM peak-period bus only lane. Signs fabrication work orders have been submitted. Installation of the signs is still scheduled in the first two weeks of October.* LADOT obtained approval from Metro for the camera installation work at Alameda. Completion is scheduled for end of *December* 2012.

#### LA ExpressPark Project

LADOT's Evaluation Panel completed its work on April 6, 2011, and recommended that ACS State & Local Solutions be selected as the prime contractor for LA ExpressPark. The second proposer filed a protest. The formal protest of the contractor selection process was withdrawn on May 20, 2011. LADOT Board of Transportation Commissioners approved the LA ExpressPark contractor selection and forwarded their report to the Mayor and the CAO on June 9, 2011. On August 12, 2011, the L.A. City Council unanimously approved the CAO report, authorizing LADOT to execute the contract with ACS for the implementation of the LA ExpressPark Intelligent Parking Management Project. Also, the City Council provided LADOT the authority to adjust onstreet parking meter rates in the LA ExpressPark project area. It should be noted that the project has been separated into three phases. The date for the LA ExpressPark to be fully operational (October 2012) will not impact the start of the Demo Evaluation Period. LA ExpressPark will support Phase I of the demand-based pricing no later than May 2012.

It will be expanded to support Phase II no later than July 2012 and Phase III no later than November 2012, which is consistent with RFP requirements. Phase I will use the baseline data to refine base hourly rates to influence demand. Phase II will build on the demand balance from Phase I and will identify peak periods and establish hourly rates by the time of day. Phase III will adjust rates per block in select areas in real-time based on current demand. Beginning Monday, August 6<sup>th</sup>, LADOT implemented the first parking meter rates in L.A. that change throughout the day. In Chinatown and part of the Fashion District, there are now on-street parking meters that have different hourly rates matching the parking demand in the morning, midday, and evening. Public outreach continued through the month and so far the feedback has been positive. Public

#### **PROGRAM COST STATUS**

#### CONGESTION REDUCTION DEMONSTRATION PROGRAM

COMBINED COST REPORT BY PROJECT METRO CONSTRUCTION MANAGEMENT DIVISION

#### PERIOD ENDING: AUGUST 2012 DOLLARS

	PAGJECT		ADOPTED BUDDET	CURREN	TPONECANT	COMM	THENTS	EXPENS	BUDGET	
	PROJECT	đ	ADOPTED BUDDET	PERCO	TO DATE	PERIOD	TO DATE	PERIOD	TOBATE	FORECAST VARIANCE
CP 201048 - PROCUM	E 41 BUSES		27,214.017		27,214,017		17,716A17		37,214,817	
CP 200200 - UL MONT	T TRANSFE CONTEN		00,100,000		10,106,000	126,178	16,702,476	M.HT.		
CP 202287 HARVAN	TRANSITIVITY IMPROVEMENTS		2,550,070		8,860.000	34,394	3,440,182	18.884	2,362,445	
Patrout	RAS PLAZA CONNECTOR	٥	16,802,000	-	18,803,000	187,378	2,254,054	88,803		-
PERSONAL BIRE LOC	IKER		181.857		101,012		101,012	2.	101,012	-
CP 210129 - FOIL TEC	CHICLOGY & ROADWAY IMPROVEMENTS		170,655,030	1	1.86.838.000	172,404	100.750,885	492,497	80,528,284	
	WETRO & CALTRANS TOTAL		226,700,626		228,718,625	800,368	568,479,778	548,210	172.041.014	-
	OTHER AGENCIES OR OTHER METRO COSTS						701	00 PT 1		Sector 1
ETROLINK	POMONA METROLINK STATION - INC. PARKING	5	10,815,476		19 815 478	almian.	10 815,476	A. (1-1)	10,815 478	
METRO	OPERATING SUBSIDY FOR DEMO		6 710,482		6,716,462	÷	1000		(14)	
METRO	I-110 Adams Flyover PSR - METRO	3	7,840,790		7,840,790	+	1.451 142	×	625 589	
FOOTHILL TRANSIT	PROCURE 12 BUSES		7,500,000		7,500,000		7 305 625		7 305 825	-
FOOTHILL TRANSIT	OPERATING SUBSIDY FOR DEMO		3,200,000		3,200,000	-	1	near the	10	
TORRANCE TRANSIT	FROCURE 4 BUSES		2,600,000		2,600,000	71. 4	2,800,000		2,288,900	
TORRANCE TRANSIT	OPERATING SUBSIDY FOR DEMO		1,200,008	. (a)	1,200,000	in the	Longit H	1.1	1 10	
GARDENA TRANSIT	PROCURE 2 BUSES		1,200,000		1,200,000	- A.	1 200 000	1	1 129 584	-
GARDENA TRANSIT	OPERATING SUBSIDY FOR DEMO		077,736	<u>a</u>	677,736	+	1	1	÷.	-
LADOT	TRANSIT SIGNAL PRIORITY		,056,798	a.	656,795	13 594	560 426	13 594	580 428	-
VETRO	FACILITY O&M			24(	1	20.03	1		1 - Titi	
VETRO	VANPOOLS		400,000		400,000	1	MI COLOR	90	IT OPI	
LADOT	EXPRESSARK		16 500 000	-	18,500,000	Sector Cont	18,477,603		6 342,256	
	OTHER AGENCIES ON OTHER METRO CONTA		81,707,246	1	61,707,300	13,584	42,530,873	11,804	28,950,066	
-	TOTAL ORD PHONERAM	2	288,875,825		256.018.800	\$12,964	333,100,847	491,804	201,727,370	

NOTE 1: \$120 MM ADOPTED BLOCKT DOES NOT INCLUDE OWN COBTS FOR FIRST YEAR DEWONSTRATION NOTE 2: ADOPTED BLOCKT OF APPROXIMATELY \$260 ZM IS THE \$331,0M BUDGET BOARD APPROVED IN DEC-10 PLUS PARTNER LOCAL MATCH AND OTHER NON-CRO FUNDS TO BE USED IN CRD PROGRAM LEBS THE UNION DWINDOW WHICH HAS BEEN REMOVED FROM CRD PROGRAM, BRINGING THE ADOPTED BUDGET TO APPROXIMATELY \$291MM NOTE 3: FUNDED BY STER FARMARK AND LOCAL MATCH NOTE 4: STER DE BOARD REPORT AUTHORIZED TO SPUT EL MONTE TRANSIT CENTER AND PATSOURAS FUAZO CONNECTOR INTO TWO SEPERATE PROJECTS IN OCTOBER, 2011. NOTE: EXPENDITURES ARE CUMULATIVE THROUGH JUL 31, 2012. CP 202001 - UNION DIVISION, HAS BEEN REMOVED FROM THE CRD PROGRAM

• •

and device in

## **CONGESTION REDUCTION DEMONSTRATION PROGRAM**

STATUS OF FUNDS BY SOURCE AS OF JULY 31, 2012

		(A)		(B)		(C)		(D)		(E)	(E/B+C)		(F)	(F/B+C)	Γ	(G)	(G/B+C)
Funding Sources	Original Budget			Total Funds Anticipated		Add'lt Funds Anticipated		Total Funds Available		Commitments			Expenditure	85	Billed to Fund		3 Source
										\$	%		\$	%		\$	%
Federal - Section 5309 (1)	\$	210,600,000	\$	•	\$		\$	-	\$	-		\$	-		\$	-	
Federal - Section 5307 <sup>(2)</sup>	\$	-	\$	83,516,000	\$	-	\$	83.296,999	\$	82,124,422	98.3%	\$	78,780,483	94.3%	\$	79,181,332	94.8%
Cities' match to Section 5307 (2)	\$	-	\$	2,256,000	\$		\$	2,256,000	s	2,257,793	100%	\$	1,910,610	84.7%	\$	1.910,610	84.7%
Federal - CMAQ (transferred from 5307)	\$	-	\$	57,500,000	\$	18,900,000	\$	76,400,000	5	64,022,914	83 8%	\$	44,304,088	58.0%	S	21,680,477	28.4%
Federal - CMAQ	\$	-	\$	-	\$	18,300,000	\$	17,900,001	\$		0.0%	\$	-	0.0%	\$	-	0.0%
Federal - Section 5309 State of Good Repair	\$	-	\$	-	\$		\$		\$			\$	-		\$	-	
Federal - Section 5308 Clean Fuel	\$	-	\$	-	\$		\$		\$	-		\$			\$	-	
Federal - Section 5309 Livability Initiative	\$	-	\$	-	\$	9,679,000	\$	9,679,000	\$	1,101,787	11.4%	\$	1,004.488	10.4%	\$	239,326	2 5%
Other agencies' Federal Funds	\$	-	\$	-	S	9,732,591	\$	9,732,591	\$	4,620,873	47.5%	\$	3 960,430	40 7%	\$	3,459,959	35.6%
State - Prop 1B SLPP 13) 151 (6)	\$	-	\$	20,000,000	\$	-	\$	20,000,000	\$	20,000,000	100 0%	\$	20,000,000	100.0%	\$	20,000,000	100.0%
State - Prop 1B Transit	\$	-	\$	-	S	-	\$	-	\$	-		\$	-		\$	-	
Local - Measure R 35% (5)	\$	-	\$	3,586,931	S	-	\$	3,586,931	\$	3.586,931	100%	s	3,586,931	100.0%	\$	3,586,931	100%
Local - Prop C 40% (5)	\$	-	\$	13,025.069	\$		\$	13,025,069	\$	12,726,167	97.7%	\$	11,819,189	90.7%	\$	11,919,401	91.5%
Local - Prop C 25% <sup>(5)</sup>	\$		\$	28,355,000	S	3,123,158	S	30,355.000	\$	32.503,885	103.3%	\$	31,870,118	101 2%	\$	29,604,295	94 0%
Local - Prop C 10% <sup>(5)</sup>	\$		S	1,120.000	\$	-	5	1,120,001	\$	1,120,001	100 0%	\$	1,120,001	100 0%	\$	1,120,001	100 0%
Local- Capital Projects Repayment (5)	\$		S	1,241,000	\$	-	\$	1,241,000	\$	-	0 0%	s	-	0.0%	\$		0.0%
Local - SAFE (4)	\$	-	\$	-	\$	4,000,000	\$	-	s	-	0.0%	s	-	0 0%	\$	-	0.0%
Othe Local funds <sup>(7)</sup>	\$		\$	-	\$	6,815,629	\$		s	1,971,104	28 9%	\$	-	0 0%	\$	-	0.0%
Other agencies' contribution	\$		\$	-	\$	9,266,510	\$	8,821,510	\$	6,065,073	65 5%	\$	3,371,031	36.4%	S	2,599,706	28.1%
TOTALS	S	210,600,000	\$	210,600,000	S	79,816,887	\$	277,414,102	\$	232,100,949		\$	201,727,370		\$	175,302,039	

Notes

<sup>13</sup> Section 5309 original award of \$210 6m was obligated in full for Metro's Preventive Maintenance activities. A combination of Section 5307 and local funds were allocated to the CRD Program to replace the Section 5309 funds.

<sup>125</sup> Metro allocated 100% 5307 federal funds to the cities in return, the cities provided match by reducing their allocated funds and exchanging with their own local funds. Balance of unallocated federal funds are available to the cities for other purposes

(3) SLPP = State and Local Partnership Program

SAFE = Service Authority for Freeway Emergencies

<sup>(5)</sup> Represent a series of Metro' internal funds exchanges between projects to swap Section 5307 funds for local funds

161 We are working with Caltrans to develop a process to bill the SLPP grant. Therefore, the reimbursement of our expenditures has been slowed. We expect to catch up in the next few months

 $^{(3)}$  Other Local Funds will be identified in the Metro Adopted Fiscal Year Budget of the year the expense is budgeted

Division 13 was removed from the LA CRD program.

## **CONGESTION REDUCTION DEMONSTRATION PROGRAM**

#### STATUS OF FUNDS BY PROJECT AS OF JULY 31, 2012

	FUNDING S	OURCES (Funds	Anlicipated)	·					_				
				Federal			-						
PROJECT			Cities' Match	CMAQ		Local -				Local- Capital			
PROJECT	Federal	Federal	ta Section	(Translerred	State - Prop	Measure R	Local - Prop C	Local - Prop C L	ocal - Prop C	Projects	Total Local	Non CRD	
	Section 5309	Section 5307	5307	from 5307)	1B SLPP	35%	40%	25%	10%	Repayment	Funds	Funds	Total
Metro		A	В	C	D				-		E	F	
PROCUREMENT 41 BUSES	\$.	\$ 22,588 132	<b>\$</b> .	\$ -	\$ -	\$ 3,586,931	\$ 1,039,553	\$ . !	s .	\$-	\$ 4 626,485	s .	\$ 27,214,617
DIVISION 13	\$.	\$ .	\$-	\$.	\$ -	\$.	ş .	\$ . !	ι.	\$-	\$ -	\$	5 -
EL MONTE TRANSIT CENTER	5	\$ 42,886,636	5 -	\$-	\$ -	5.	\$ 10,851,736	\$ . !	s .	s .	\$ 10,851,736	\$ 6 367,629	\$ 60,106,00D
PATSAOURAS PLAZA IMPROVEMENTS	ş.,	\$ 1,200 000	\$.	<b>\$</b> -	\$.	5.	5 300 000	\$ . !	s.	<b>\$</b> .	\$ 300,000	\$ 15,303,000	\$ 16 803,000
HARBOR TRANSITIVAY IMPROVEMENTS	\$ .	\$ 3,080,000	\$ -	<b>\$</b> .	\$.	S -	\$ 770.000	\$ . !	s .	\$.	\$ 770,000	\$	\$ 3 650,000
BIKE LOCKERS (EI Monte Artesia)	ş.,	\$ 37 232	<b>\$</b> -	<b>s</b> -	\$-	\$.	\$ 63780	\$ . !	s .	\$.	\$ 63,780	<b>\$</b>	\$ 101,012
TOLL TECHNOLOGY & ROADWAY IMPROVEMENTS													
(Express Lanes)	5.	<b>\$</b> -	\$ -	\$ 41,500,000	\$ 20,000,000	<b>s</b> .	ş .	\$ 28,355,000	s .	\$ 1 241,000	\$ 29,596,000	\$ 29,539,000	\$ 120,635,000
Metro Total	\$.	\$ 69,792,000	\$ -	\$ 41 500,000	\$ 20,000,000	\$ 3,586,931	\$ 13,025,069	\$ 28,355,000	s .	\$ 1 241,000	\$ 46,208,000	\$ 51,209,628	\$ 228,709,628
Other Agencies/Other Metro Costs													
METORLINK - Pomona Station (Including Parking)	\$.	\$ 4,480,000	\$ -	<b>\$</b> -	5.	\$.	\$ -	\$	1,120,000	ş .	5 1,120,000	\$ 5,215,476	\$ 10 815,476
METRO - Operating Subsidy for Demo (Highway)	5.	<b>\$</b> -	\$ -	\$-	<b>5</b> -	s	\$.	\$ . !	5	<b>s</b> .	ş .	\$ 2,915,338	\$ 2915,338
METRO - Operating Subsidy for Demo (Transit)	\$ ·	\$ -	\$ -	\$.	\$.	\$.	\$ -	\$ . 1	ş .	\$ .	ş.,	\$ 3,801,124	\$ 3801,124
METRO - I-110 Adams Flyover (PSR)	ş.,	\$.	\$ -	<b>\$</b> -	\$ -	\$	\$.	\$ . !	<b>š</b> .	ş.,	ş.	\$ 7,840,790	\$ 7 840,790
FOOTHILL TRANSIT - Procure 12 Buses	ş.,	\$ 6 008 000	\$ 1492,000	<b>\$</b> .	\$.	\$.	<b>\$</b> -	\$ . !	<b>s</b> .	ş.,	5.	\$ .	\$ 7,500,000
FOOTHILL TRANSIT - Operating Subsidy For Demo	ş.,	\$ -	\$ -	<b>\$</b> -	\$ -	s .	s -	\$ . !	ι.	\$.	5 .	\$ 3,200,000	\$ 3 200 000
TORRANCE Transit - Procure 4 Buses	ş.,	\$ 2,276,000	\$ 524,000	\$.	\$ -	\$.	\$.	\$ . :	s .	5.	s .	\$	\$ 2 800.000
TORRANCE Transit - Operating Subsidy For Demo	ş.,	\$-	\$ -	\$.	\$.	\$	\$.	\$ . !	ι.	ş.,	s .	\$ 1,200,000	\$ 1,200,000
GARDENA Transit - Procure 4 Buses	ş.,	\$ 960,000	\$ 240,000	\$-	<b>\$</b> -	s .	\$.	\$ . !	s .	ş.,	5	\$	\$ 1,200,000
GARDENA Transit - Operating Subsidy For Demo	ş.,	\$-	<b>\$</b>	<b>\$</b> .	\$.	\$ -	5 -	\$ . !	s	s .	s .	\$ 677.736	\$ 677,736
LADOT - Transit Signal Priority	\$.	\$	\$-	\$ 1,000,000	\$.	ş .	\$.	\$ .	s -	ŝ.	\$	\$ (143 204)	
METRO - Vanpools	ş.	\$-	\$ -	\$-	\$ -	\$.	\$ ·	\$	s -	5	\$ .	\$ 400.000	
LADOT - Express Park	\$.	<b>\$</b> -	\$.	\$ 15,000 0.00	\$.	\$ -	\$ -	5	s.,	s .	<b>5</b> .	\$ 3,500,000	
Other Agencies/Other Metro Costs Total		\$ 13,724,000	\$ 2 256,000	\$ 16,000,000	\$.	\$ .	\$.	\$	\$ 1,120,000	\$.	\$ 1,120,000	\$ 28,607,260	\$ 61707,260
TOTAL FUNDS ANTICIPATED	ş.,	\$ 83,516,000	\$ 2,256,000	\$ 57,500,000	\$ 20,000,000	\$ 3,586,931	\$ 13,025,069	\$ 28,355,000	\$ 1,120,000	\$ 1,241,000		\$ 79,816,688	\$ 290,416,888
Note columns: A-B-C+D+E surr up to \$210 500 900 The Non-CRI	funds are bey:	nd the \$210.5 million											

Division 13 was removed from the LA CRD program	

	FUNDING SOURCES (Expenditures)												-								
						Federal -										Т		_			
PROJECT				Cities' Match		CMAQ			Focal -						Local- Capita						
( NODEG)	Federal		Federar -	to Section		Transferred	Stale - Prop	1		Loc				Local - Prop C	Projects		Total Local	No	on CRD		
	Section 5		Section 5307	5307		fram 5307)	1B SLPP		35%	_	40%	25%		10%	Repayment		Funda	F	unds		Total
Available Sources	\$		\$83,516,000	\$2,255 000	\$	57 500 000	\$20,000.000	\$	3.586,931	\$1	3,025,069	\$28,355,	000	\$1,120,000	\$1,241,000		\$47,328,000	\$79	616,888	\$2	90,416 888
Melro																					
PROCUREMENT 41 BUSES	\$	-	\$ 22,588,132		\$	-	\$ -	ĪŠ	3,586,931	\$	1,039,553	\$	•	\$ -	\$ -	\$	4,626,485	\$	-	\$	27,214,617
DIVISION 13	\$	-	\$.	•	\$	-	\$-	\$						\$.	\$.	\$	- i	5	-	5	
EL MONTE TRANSIT CENTER	\$				\$	-	\$-	İ\$		\$	10 164 397	5	-	\$ -	\$	\$	10,164,397	\$	-	\$	50,821 986
PATSAOURAS PLAZA IMPROVEMENTS	\$		\$ 315,876		\$	-	<b>\$</b> -	\$		\$	78,969	5	-	ş .	\$.	\$	78,969	\$ 1	1717,125	s	2,111 970
HARBOR TRANSITWAY IMPROVEMENTS	\$	-	\$ 1,889,956	5	\$	-	\$ -	\$		\$	472,489	\$		ş .	\$-	\$	472,489	\$		5	2,352,445
BIKE LOCKERS (El Monte, Artesia)	\$	-	\$ 37,232	5.	5		<b>\$</b> .	\$		\$	63,780	\$		\$.	<b>\$</b> -	\$	63,780	\$	-	\$	101,012
TOLL TECHNOLOGY & ROADWAY IMPROVEMENTS								L													
(Express Lanes)	\$		\$-	\$-	\$	38,284,284	\$ 20 000,000	\$	-	\$		\$ 31,745	,000	s -	\$ -	\$	31,745,000	5		5	90.029.264
Metro Total	\$		\$ 65,488,785	\$.	\$	38,284,284	\$ 20,000,000	\$	3,586,931	\$	1,619,189	\$ 31,745	000	\$ -	\$ -	Ī\$	47,151,120	\$ 1	1,717,125	\$ 1	72,641,315
Other Agencies/Other Metro Costs								Γ								T					
METROLINK - Pomona Station (Including Parking)	\$		\$ 4,479,999	5.	\$		\$ .	15		s		\$	-	\$ 1 120,001	\$ -	\$	1,120,001	\$ 3	5.215.476	5	10.815.476
METRO - Operating Subsidy for Demo (Highway)	5		<b>\$</b>	\$ -	\$	-	5 .	5		\$		\$		<b>\$</b>	5.	\$		ŝ	· · .	\$	
METRO - Operating Subsidy for Demo (Transit)	\$		<b>s</b> .	\$ -	\$	-	<b>\$</b> -	ļş		\$		\$	-	<b>\$</b>	5.	\$		s		\$	
METRO - I-110 Adams Flyover (PSR)	5	-	\$-	\$	\$	-	\$-	s		\$		\$		s .	\$.	\$		s	625,589	ŝ	625.589
FOOTHILL TRANSIT - Procure 12 Buses	\$		\$ 5,812,032	\$ 1,493,793	\$		<b>\$</b> .	5		\$		\$		<b>\$</b> .	5.	\$		s		\$	7 305,825
FOOTHILL TRANSIT Operating Subsidy For Demo	\$		<b>\$</b>	\$ -	\$		<b>\$</b> -	ļş		\$		\$		s .	ş.	5		ŝ		ŝ	-
TORRANCE Transit - Procure 4 Buses	\$		\$ 2,096 D00	\$ 190,900	\$		<b>\$</b> -	5	-	\$		\$		<b>5</b> .	s .	5		\$		\$	2,286,900
TORRANCE Transit - Operating Subsidy For Demo	\$	-	<b>\$</b> -	\$ -	\$		<b>\$</b> -	5	-	\$		5		5.	s .	5		\$		\$	
GARDENA Transit - Procure 4 Buses	\$	-	\$ 903,667	\$ 225,917	\$	-	\$ -	\$	; -	\$		5		5 -	\$.	5		\$		ŝ	1,129,584
GARDENA Transit - Operating Subsidy For Demo	\$	-	<b>s</b> -	ε.	\$	-	<b>\$</b> -	s		\$		5		s .	<b>s</b> .	5		\$		\$	· · · ·
LADOT - Transit Signal Priority	\$	-	\$-	ş.,	\$	554,514	\$.	\$	-	ŝ		s		\$.	s .	15		\$	25,912	ŝ	580.426
METRO - Vanpools	\$	-	<b>s</b> -	\$ -	5	· · ·	\$ -	\$		Ś.		\$		\$ -	ŝ.	1		\$		\$	
LADOT - Express Park	\$	-	<b>\$</b> -	\$.	\$	5,465,290	<b>\$</b> .	\$		\$		\$		s .	\$.	5	-	\$	876,965	\$	6,342,255
Other Agencies/Other Metro Costs Total			\$ 13 <u>29</u> 1,698	\$ 1,910 610		6,019 804	<b>\$</b> -	15	-	\$		\$		\$ 1,120,001	\$.	\$	1,120,001	\$ (	6,743,942	\$	29,086,055
TOTAL EXPENDITURES	5		\$ 78,760,483	\$ 1,910,610	\$	44,304,068	\$ 20,000,000	\$	3,586,931	\$	11,819,189	\$ 31,745	,000	\$ 1,120,001	\$.	\$	48,271,121	\$	8,461,068	\$ 3	201,727,370
Underbudget(overbudget)	5.		\$ 4,735,517	\$ 345,390	\$	13,195,912	\$ .	\$	-	\$	1,205,880	\$ (3,390	(000)	\$ (1)	\$ 1,241,000	TS	(943,121)	\$ 7	1,355,820	s	88,689,518

Note The Express Lanes exceeded the PC25% funds available by \$3.4 million items need to be recond

## **PROGRAM COST ANALYSIS**

#### Adopted Budget

The Adopted Budget reflects removal of Division 13 budget resulting in an adjusted CRD Program Budget of \$291 million.

#### **Current Forecast**

The Current Forecast of approximately \$291 million remains the same as the Adopted Budget.

#### Commitments

The Commitments increased by \$514k this period primarily for Metro staff charges, and purchase orders for materials and services for El Monte, Harbor Transitway, ExpressLanes, Patsaouras Plaza, I-110 Adams Flyover and LADOT's Transit Signal Priority Project.

#### Expenditures

Expenditures increased by \$562k this period primarily for expenditures for design/build invoices for El Monte and ExpressLanes, LADOT's Transit Signal Project, I-110 Adams Flyover, design and construction management consulting, and Metro and Caltrans staff labor charges. The \$201.7 million in Project Expenditures to date represent 69.5% of the program budget of \$291 million.

## STATUS OF FUNDS ANTICIPATED

#### FEDERAL CMAQ:

Transit Signal Priority (LADOT): \$856,796 of CMAQ funds are available for drawdown. Express Park (LADOT): \$15,000,000 of CMAQ funds are available for drawdown. ExpressLanes (Metro): \$25.762M of CMAQ funds are available for drawdown. A second request for \$41.238M in CMAQ funding was approved April 25, 2011. A total of \$67 million in CMAQ is available for drawdown. A third request of \$2.498 million for the operating funds was approved in May 2012.

#### FEDERAL FTA 5307:

Metro Bus Procurement: An FTA grant application of \$23.572M (CA-90-Y716) was awarded on July 2, 2009. Funds are available for drawdown.

Metro Bus Operations – In June a request was submitted to FHWA to transfer \$3,801,124 in CMAQ funds to FTA (CA-95-X099).

El Monte Transit Center: An FTA grant application of \$2.160M (CA-90-Y716) was awarded on July 2, 2009. Funds are available for drawdown.

Patsaouras Connector: An FTA grant application of \$1.2M (CA-90-Y716) was awarded on July 2, 2009. Funds are available for drawdown.

Harbor Transitway Improvements: An FTA grant application of \$2.0M (CA-90-Y716) was awarded on July 2, 2009. Funds are available for drawdown.

Bus Procurement and Operations (Other Agencies):

Foothill Transit: A grant application for \$7.5M (CA-90-Y797) has been approved and funds are available for drawdown.

Torrance Transit: A grant application for \$2.6M (CA-90-Y715) has been approved and funds are available for drawdown.

Gardena Transit: A grant application for \$960K (CA-90-Y707) has been approved and funds are available for drawdown.

Metrolink: A grant application for \$5.26M (CA-90-Y777) was approved in September 2010 and funds are available for drawdown. A separate grant for \$339K (CA-90-Y840) has been approved and funds are available for drawdown.

Metro Bus Operations: An FTA grant application of \$3.8M (CA-95-X099) for Metro Silver Line operations was submitted to FTA in October 2011.

#### FEDERAL FTA 5309:

Patsaouras Connector: An FTA grant award was announced in the amount of \$9.7 million on October 17, 2011.

#### STATE SLPP:

ExpressLanes (Metro): The CTC rather than approving a \$20M allocation in SLPP Funds approved a \$20M Letter of No Prejudice (LONP) at the September 2010 CTC Meeting. Per the Metro Board approval in August 2010, the use of Local Funds (PC25)

## STATUS OF FUNDS ANTICIPATED (Contd)

will be the fund source for the LONP. At its January 2011 Meeting, the CTC approved the \$20 million in SLPP funds so there is no further need for the LONP. The State will reimburse Metro for any funds that were expended prior to the allocation of the funds in January 2011.

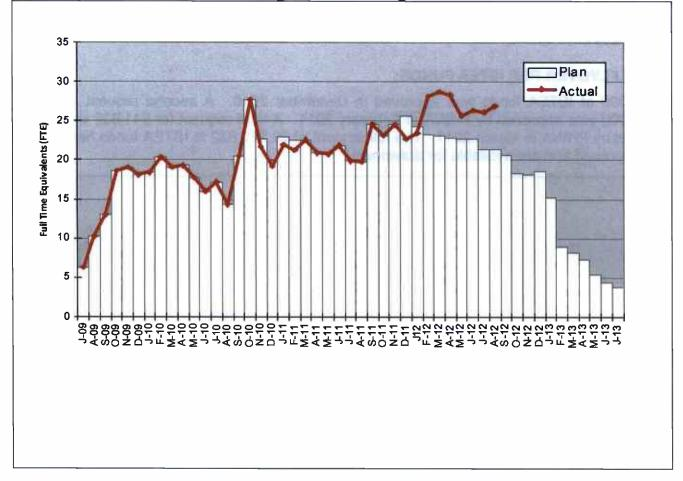
#### ADAMS FLYOVER PSR ISTEA FUNDS:

l

\$4,104,000 of ISTEA funds was approved in December 2010. A second request for \$2,127,000 was approved by FHWA in February 2011. A third request for \$41,632 was approved by FHWA in March 2011. The full amount of \$6,272,632 in ISTEA funds have been approved and are available for drawdown.

## STAFFING STATUS

## **Total Program Staffing - FTEs**



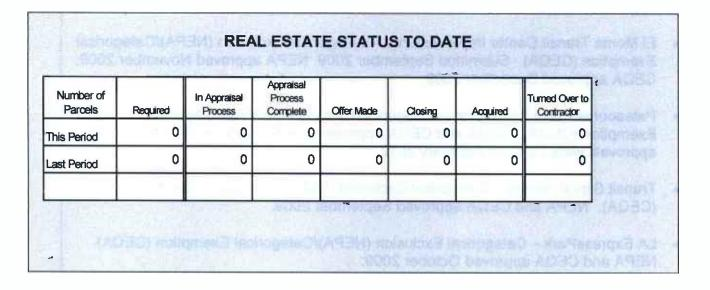
\_

r L

T L

## **REAL ESTATE STATUS**

- The HOT Lanes Project will be built entirely within existing Caltrans ROW, no additional project ROW will be required.
- No additional ROW is required for any of the remaining projects.



# **ENVIRONMENTAL STATUS**

There are seven (7) projects that require environmental approval. NEPA/CEQA approval has been received for all projects.

- I-10 and I-110 HOV Conversion to HOT Lanes EIR/EA. NEPA approved May 2010. CEQA approved June 2010.
- Harbor Transitway Improvements Listed Categorical Exclusion/Exemption, no approval required.
- El Monte Transit Center Improvements Categorical Exclusion (NEPA)/Categorical Exemption (CEQA). Submitted September 2009. NEPA approved November 2009. CEQA approved December 2009.
- Patsaouras Plaza Connector Categorical Exclusion (NEPA)/Categorical Exemption (CEQA). NEPA and CEQA approvals are pending. NEPA and CEQA approvals were received February 2012.
- Transit Signal Priority Categorical Exclusion (NEPA)/Categorical Exemption (CEQA). NEPA and CEQA approved September 2009.
- LA ExpressPark Categorical Exclusion (NEPA)/Categorical Exemption (CEQA). NEPA and CEQA approved October 2009.
- Pomona Metrolink Station Improvements Categorical Exclusion (NEPA)/Statutory Exemption (CEQA). NEPA and CEQA submitted November 2007. CE approved July 2010.

# **COMMUNITY/MEDIA RELATIONS STATUS**

During the month of August 2012 outreach briefings were provided to staff of City of Los Angeles Councilman Bill Rosendahl, council members and attendees at the cities of Gardena, Monterey Park and Torrance city council meetings, and stakeholders at the Traffic Information People meeting, Torrance Traffic Commission, LAX Employees Association, San Gabriel Valley Transit providers, Metro South Bay Service Council, Glassell park Neighborhood Council, South bay and Westside Combined transit Providers, and Metro Citizens Advisory Committee.

The total of 370 program briefings were held between April 25, 2008 and August 31, 2012 as follows:

- Program stakeholder briefings, technical advisory group meetings, and live web chats: 240
- Construction mitigation briefings: 4
- Legislative briefings: 72
- Corridor Advisory Group meetings: 16
- Public hearings: 8
- Community workshops: 7
- Information tables: 6
- Metro ExpressLanes Mobile Van (MEL) events: 17

A total of 33 construction notices were distributed to the public between June 7, 2011 and August 31, 2012.

As of August 31, 2012, the Metro ExpressLanes stakeholder database included 2,361 contacts.

During the month of August 2012, 8 media stories mentioned Metro ExpressLanes Program.

# QUALITY ASSURANCE STATUS

#### ExpressLanes Program

- Attended weekly coordination and ITS Detection Systems Meetings.
- Attended Partnering Session with Contractor.
- Reviewed CTE for CN 18: DSC CIDH Piles Installation for Toll Signs located along I-10 Freeway.
- Participated in conference call for Readiness Review of Formal Commissioning testing of I-110 Corridor.

#### El Monte Busway & Transit Center

- Attended weekly coordination meetings.
- Reviewed CTE 00044 Signage and Wayfinding Revisions.

#### Union/Patsaouras Plaza Busway Station

• Reviewed bidder's quality section submittals.

# SAFETY STATUS

#### ExpressLanes

- Participated in weekly Progress Meetings with Construction Manager and Atkinson's Management staff to discuss safety/security issues and construction schedule.
- Monitored daily and night construction activities to ensure compliance with contract specifications.
- Conducted an administration audit of the Contractor's work related injury and illness statistics.
- Atkinson and their subcontractors reported 12,795 work hours and zero incidents for the month of August 2012. Total project to date work hours are 182,023 and three recordable incidents. The Recordable Incident Rate is 3.2 and the National Average is 3.8.

#### El Monte Transit Center

- Participated in weekly progress meeting with Construction Manager and KPRS Management personnel to discuss safety/security issues and construction schedule.
- Monitored daily construction activities to ensure compliance with contract specifications.
- KPRS and their subcontractors reported zero incidents and 19,728 work hours for the month of August 2012. Total project to date work hours are 257,265 and the incident rate is 1.5. The National Average Rate is 3.8.

ļ

# THIRD PARTY AGREEMENT STATUS THIRD PARTY ADMINISTRATION AGREEMENTS

Agency	Agreement Type	Purpose	Special Provisions	Funding Amount	Type of Funds	Completion Status
Caltrans	Cooperative/ Funding Agreement	Outline roles; funding for environmental document and roadway improvements; Funding for Design/Construction Oversight and balance of Environmental Document	Includes Caltrans Review/ Approval Deadlines	\$6.9M	Capital	Executed
Caltrans	Encroachment Permit				Capital	Completed
Expo	MOU	Overcrossing at Adams to Exposition			Capital	Completed
LADWP	Electrical Service Agreement	Drops by PB/IBI Application Only			Capital	DWP has approved the designs and is currently working on getting the meters installed. DWP is reviewing the draft MOU.
So Cal Edison	Electrical Service Agreement	Drops by PB/IBI Application Only			Capital	SCE has completed the designs and is currently working on getting the meters installed.
City of Los Angeles	Maintenance Agreement	Adams Blvd. Pedestrian Bridge				Draft agreement pending.
City of Los Angeles	Amendment to Master Cooperative Agreement	Design Review for Adams Blvd. and POC		TBD	Capital	City signed the letter. Working with the City in preparing SPP's.
County of Los Angeles	Amendment to Master Cooperative Agreement	Design Review		TBD	Capital	Executed.
SCRRA	MOU	Design Review and Support Services Agreement		TBD	Capital	Executed.
PUC	Crossing Application Approval	Adams Blvd. Crossing Modifications Across the Expo Line			Capital	Executed.

-

Agency	Agreement Type	Purpose	Special Provisions	Funding Amount	Type of Funds	Completion Status
City of Los Angeles	Nighttime and Weekend Variance	Includes POC Bridge at Adams Blvd.			Capital	Noise variance was granted by the Police Commission.
City of Monterey Park		Freeway Median Area	City Variance Not Required			N/A
City of Rosemead		Freeway Median Area	City Variance Not Required			N/A
City of El Monte		Freeway Median Area	City Variance Not Required			N/A
City of Baldwin Park		N/A	No Work in this Jurisdiction			N/A

## AGENCY NOISE AGREEMENTS

# INTEROPERABILITY AGREEMENTS

Agency	Agreement Type	Purpose	Speciał Provisions	Funding Amount	Type of Funds	Completion Status
Bay Area Toll Authority	User Fee Agreement	User Fee (Title 21 Interoperability)		\$0	Operating	In Process
Orange County Transportation Authority	User Fee Agreement	User Fee (Title 21 Interoperability)		\$0	Operating	In Process
San Diego Association of Governments	User Fee Agreement	User Fee (Title 21 Interoperability)		\$0	Operating	In Process
TCA	User Fee Agreement	User Fee (Title 21 Interoperability)		\$0	Operating	Executed 6/8/10

# **OPERATIONS AND MAINTENANCE AGREEMENTS**

Agency	Agreement Type	Purpose	Special Provisions	Funding Amount	Type of Funds	Completion Status
Caltrans	Cooperative Agreement	Outline roles for operations and maintenance of HOT Lanes		\$0	Operating	Executed
Caltrans	Joint Use Agreement	Advisory Committee & Sec. 166 Definitions			Operating	In Process
СНР	MOU	Dedicated Enforcement: 3 officers and 2 officers	Data Collection Requirement	\$1,994,284 CMAQ or Tall Revenues	Operating	With CHP for Legal Review
DMV	Requestor Account	Allows access to DMV records	None	\$250	Operating	Executed 2/9/12
USDOT	Tolling Agreement	Comply w/USC 166		\$0	Operating	In Process
TCA	License Agreement	FasTrak Logo License	None	\$1	Operating	Executed 6/8/10
MTA	FSP Agreement	Amend FSP Agreement for dedicated trucks			Operating	In Process
MTA	Collection Agency Agreement				Operating	Not Started
MTA	Transit Court Hearing Officers	Transit Court to provide Hearing Officers for Administrative Review Hearings	None	Actual Costs Toll Revenues	Operating	With Transit Court for final version
Foothill Transit	MOU	Non Revenue Usage Agreement		\$0	Operating	In Process
Torrance Transit	MOU	Non Revenue Usage Agreement		\$0	Operating	In Process
Gardena Municipal Bus Lines	MOU	Non Revenue Usage Agreement		\$0	Operating	In Process
Metro Bus Operations	MOU	Non Revenue Usage Agreement		\$0	Operating	In Process
OCTA	MOU	Non Revenue Usage Agreement		\$0	Operating	In Process
LADOT Commuter Express	MOU	Non Revenue Usage Agreement		\$0	Operating	In Process
USC	MOU	Non Revenue Usage Agreement		\$0	Operating	In Process
LAX Fiyaway	MOU	Non Revenue Usage Agreement		\$0	Operating	In Process
LA County Sheriffs (Buses Only)	MOU	Non Revenue Usage Agreement		\$0	Operating	In Process
CHP	MOU	Non Revenue Usage Agreement		\$0	Operating	In Process

....

J.

# **OPERATIONS AND MAINTENANCE AGREEMENTS**

Agency	Agreement Type	Purpose	Special Provisions	Funding Amount	Type of Funds	Completion Status
МТА	Welcome Package	Materials needed for new Customer Welcome Package			Operating	Completed
MTA	Retail Welcome Kit	Materials needed for Retail Transponder Packaging			Operating	Completed

# TRANSIT IMPROVEMENT AGREEMENTS

Agency	Agreement Type	Purpose	Special Provisions	Funding Amount	Type of Funds	Completion Status
Caltrans	Cooperative Agreement	Patsaouras Plaza		TBD	Capital	Executed
Caltrans	MOU	El Monte Transit Cente <b>r</b>		N/A	Capital	Executed
Caltrans	MOU	Harbor Transitway		N/A	Capital	Executed April 2010
LADWP	Electrical Service Agreement	Drops by Application Only			Capital	DWP is finished with the design and have installed most of the meters and powered up most of the drops.
So Cal Edison	Electrical Service Agreement	Drops by Application Only			Capital	SCE is finished with the design and have <i>installed</i> <i>most of the</i> meters and <i>powered up</i> <i>most of</i> the drops.

Agency	Agreement Type	Purpose	Special Provisions	Funding Amount	Type of Funds	Completion Status
Caltrans	Cooperative Agreement	Initial Study for Environmental Document		\$200,000 Prop C	Capital	Executed June 2009
Caltrans	Funding Agreement	I-110 Flyover PSR and PA/ED		\$7,395,790	Capital	Executed 4/27/11
Foothill Transit Agency	LOA	Purchase 10 42' buses and funding for 1 year operating subsidy	Data Collection Requirement	\$7,461,000 FTA 5307 \$3,200,000 CMAQ	Capital and Operating	Executed August 2009
Foothill Transit Agency	LOA – Amendment #1	Purchase of 2 additional buses	No Additional Operating Subsidy	\$7,461,000 FTA 5307 \$3,200,000 CMAQ	Capital and Operating	Executed November 2009
Foothill Transit Agency	LOA – Amendment #2	Revise to include specifics about Data Collection		\$7,461,000 FTA 5307 \$3,200,000 CMAQ	Capital and Operating	Executed November 2011
Gardena Municipal Bus Lines	LOA	Purchase 2 gas/hybrid buses and funding for 1 year operating subsidy	Data Collection Requirement	\$1,200,000 FTA 5307 \$580,187 CMAQ	Capital and Operating	Executed September 2009
Gardena Municipal Bus Lines	LOA – Amendment #1	Revise to include specifics about Data Collection		\$1,200,000 FTA 5307 \$580,187 CMAQ	Capital and Operating	Executed January 2012
Torrance Transit	LOA	Purchase 4 buses and funding for 1 year operating subsidy	Data Collection Requirement	\$2,800,000 FTA 5307 \$1,160,373 CMAQ	Capital and Operating	Executed July 2009
Torrance Transit	LOA Amendment #1	Revise to include specifics about Data Collection		\$2,800,000 FTA 5307 \$1,160,373 CMAQ	Capital and Operating	Executed January 2012
Los Angeles Department of Transportation	LOA	Intelligent Parking Management Program	Data Collection Requirement	\$15,000,000 CMAQ	Capital	Executed August 2009
Los Angeles Department of Transportation	LOA	Install Tra <b>n</b> sit Signal Priority in Downtown Los Angeles	Data Collection Requirement	\$1,000,000 CMAQ	Capital	Executed August 2009
Los Angeles Department of Transportation	LOA – Amendment #1	Revise to include specifics about Data Collection		\$15,000,000 CMAQ	Capital	In Progress
Los Angeles Department of Transportation	LOA – Amendment #1	Revise to include specifics about Data Collection and add a camera at Alameda		\$900,884	Capital	Executed 7/17/12
Southern Califomia Regional Rail Authority	LOA	Construct 100 parking spaces and expand platform at the Metrolink Pomona Station	Data Collection Requirement	\$4,480,000 FTA 5307 \$1,120,000 Prop C 10%	Capital	Executed August 2009
Southern California Regional Rail Authority	LOA Amendment #1	Revise to include specifics about Data Collection		\$4,480,000 FTA 5307 \$1,120,000 Prop C 10%	Capital	Executed November 2011

# **FUNDING AGREEMENTS**

Agency	Agreement Type	Purpose	Special Provisions	Funding Amount	Type of Funds	Completion Status
USDOT	MOU	Award CRD funding for I-10 and SR-210 Demonstration Project	Tolling Authority Required by 10/15/08; Revenue Operations by 12/31/10	\$213.6 Million FTA 5309	Capital	Executed April 2008
USDOT	MOU – Amendment #1	Shifi from SR-210 to I-110 and I-10 Demonstration Project	Tolling Authority Required by 10/15/08; Revenue Operations by 12/31/10	\$210.6 Million FTA 5309	Capital	Executed July 2008
USDOT	MOU – Amendment #2	Administrative Amendment/ Reconcile MOU with Tolling Authority Legislation	Capacity Improvements by 12/31/08; Revenue Operations by 12/31/10	\$210.6 Million FTA 5309	Capital	Executed November 2008
USDOT	Letter Agreement	Concurrence for Schedule Extension			Capital	Concurred February 2012

### **FUNDING AGREEMENTS**

# DBOM CONTRACTOR RESPONSIBILITY


Agency	Agreement Type	Purpose	Special Provisions	Completion Status
FCC	License Agreement	Needed for Operation of Fastrak Transponders?	DBOM Contractor to secure	COMPLETE
TBD	Maintenance Agreement	Toll Electrical and Equipment Maintena <u>nc</u> e	DBOM Contractor to secure	
TBD	Facility Lease	Needed for Customer Service Center	DBOM Contractor to secure	COMPLETE
TBD	Credit Card/Bank Processing Agreements		DBOM Contractor to secure	
TBD	Website Hosting Agreement		DBOM Contractor to secure	
TBD	Phone/ Internet Service Agreement		DBOM Contractor to secure	
TBD	Mail Processing Agreement		DBOM Contractor to secure	
TBD	Armored Car Service Agreement		DBOM Contractor to secure	

## August 2012

# **CONTRACT STATUS**

ExpressLanes Project		Contract No.					
Atkinson Construction		Status as of:	August	31, 20	12		
<ul> <li>Progress/Work Completed:</li> <li>Installation of communication of systems along I-1 complete. This completion will commence the commutating.</li> <li>Adams POC Plaza is fully backfilled.</li> <li>Adams Widening has been poured along with north barrier that interfaces Adams widen along with POC Sign 4010 along the Adams Offramp was placed a panel signs.</li> <li>All sign structures that were orange tagged by Cali Material Engineering Testing (METS) for use along the Adams Blvd Widening has been released and accepted.</li> <li>All deck welding on Adams Blvd Widening has be completed and deck access openings have been point of A widening was poured.</li> <li>Areas of Concern:</li> <li>Coordination of the DBOM contractor proposed co with other Caltrans contractors on I-10, I-105, and I-Installation of the communication network on I-10 The Rehab contractor has not completed their wor 10 corndor.</li> <li>Metro performed a site visit with Caltrans designer corridor. Metro will work closely with Caltrans to defareas of AC that will be replaced so the additional E between Fremont and 605 will be in a proper condition.</li> </ul>	mission hern most Plaza. long with trans I-10 corridor en bured. Adams nstruction 110. Freeway k along the I- s along I-10 termine Expresslane	Major Activities Commission testin Continue distribution in the readiness for Installation of powe continues. Continue installation locations adjacent to Continue with place section of I-10, near Sign panel replace Started installation Continue with installation Continue with installation Continue with installation Continue installation Major Activities Pour concrete in a plants, benches, fer Re-route temporar Continue work on I Continue work on I Continue work on continue with conse Final striping confini Street. Continue operation	g on I-110 f on of transp the revenue er feeds for c CIDH Fou ement of m - I-605. ement along of earthcar allation of to on of comm <b>s Next Pe</b> nd around <i>A</i> noing, and p y power feeds ign posts, tr struction of guration at the	Freeway co onders an operation DMS sign ge system indations a edian barr g I-110 cor in cameras Il sites and nunication <b>riod:</b> Adams PO weripheral I Adams tha s for DMS usses, and median ba the Adams	d the set u is of the I-1 is and light along the djacent to ier and dra ttinues. a along I-10 d Dynamic network alu C Plaza ar ights along t services signs on I- d sign struct rrier along Widening	p of customer 10 Freeway. ing along I-10 I-10 corridor al Metrolink. inage at easte 0 and I-110 Fre Message Sign ong I-10. ea. In addtion 10 Freeway tures along I- I-10 freeway. , Offramp, and	accounts t m most eeways. is (DMS) is (DMS) is systems. 10, i Flower
travelling public.	on for the	projected revenue o Continue commis: Continue installati Continue installati	perations o sioning test on of earth	f ExpressL ing on ⊦-11 cam came	anes. 0 Freeway ras along l-	-10 and I-110 F	Freeway.
	on for the	projected revenue o Continue commis Continue installati	operations o sioning test on of earth on of comm	f ExpressL ing on I-11 cam came nunication	anes. 0 Freeway ras along 1 network al-	/. -10 and I-110 f ong I-10 Freev Forecast	Freeway. vay.
	on for the	projected revenue o Continue commis Continue installati	perations o sioning test on of earth on of comm	f ExpressL ing on I-11 cam came nunication	anes. 0 Freeway ras along 1 network al	-10 and I-110 F ong I-10 Freev	Freeway. vay.
	on for the	projected revenue o · Continue commis · Continue installati · Continue installati	Original Baseline	f ExpressL ing on I-11 cam came nunication	anes. 0 Freeway ras along 1 network al- Current Contract	-10 and I-110 F ong I-10 Freev Forecast Completion	Freeway. vay.
	on for the	Commencement	Original Baseline 01/11/11	f ExpressL ing on I-11 cam came nunication	anes. 0 Freeway ras along 1 network al- Current Contract 01/11/11	, -10 and I-110 F ong I-10 Freev Forecast Completion 01/11/11	Variance Cur-Fcas 0
travelling public.	ion for the	Continue commis · Continue commis · Continue installati · Continue installati · Continue installati Commencement Completion Final Acceptance	Original Baseline 01/11/11 09/26/12	F ExpressL ing on I-11 cam came nunication Time Extension 0 65	anes. 0 Freeway ras along 1 network al- Current Contract 01/11/11 11/30/12	Forecast Completion 01/11/11 11/30/12 01/30/13	Variance Cur-Fcas 0 0
travelling public.		Continue commis Continue installati Continue installati Continue installati Commencement Completion Final Acceptance Cost Summar	Original Baseline 01/11/11 09/26/12	F ExpressL ing on I-11 cam came nunication Time Extension 0 65	anes. 0 Freeway ras along 1 network al- Current Contract 01/11/11 11/30/12	Forecast Completion 01/11/11 11/30/12 01/30/13 \$ In 000's	Variance Cur-Fcas 0 0
travelling public. Schedule Summary: Notice of Award 12/15/1	0	Continue commis Continue installati Continue installati Continue installati Commencement Completion Final Acceptance Cost Summary 1. Award Value	Original Baseline 01/11/11 99/26/12 11/26/12	Time Extension 0 65 65	anes. 0 Freeway ras along 1 network al- Current Contract 01/11/11 11/30/12	Forecast Completion 01/11/11 Completion 01/11/11 11/30/12 01/30/13 \$ In 000's 72,364	Variance Cur-Fcas 0 0
travelling public. Schedule Summary: Notice of Award Notice to Proceed 01/11/1	0	Continue commis Continue installati Continue installati Continue installati Continue installati Completion Final Acceptance Cost Summary 1. Award Valu 2. Executed M	Original Baseline 01/11/11 99/26/12 01/11/11 09/26/12 01/11/11	Time Extension 0 65 65	anes. 0 Freeway ras along 1 network al- Current Contract 01/11/11 11/30/12	Forecast Completion 01/11/1/11 11/30/12 01/30/13 \$ In 000's 72,364 11,253	Variance Cur-Fces 0 0
travelling public. Schedule Summary: Notice of Award Notice to Proceed O1/11/1 Original Contract Duration (CD) 68	0 1 35	Continue commis Continue commis Continue installati Continue installati Continue installati Commencement Completion Final Acceptance Cost Summan 1. Award Valu 2. Executed M 3. Pending Ch	Original Baseline 01/11/11 09/26/12 01/12/12 09/26/12 01/12/12 09/26/12 01/12/12 09/26/12 01/12/12	Time Extension 0 65 65 0 0 5 5 65	Current Contract 01/11/11 11/30/12 01/30/13	Forecast Completion 01/11/11 11/30/12 01/30/13 \$ In 000's 72,364 11,253 5,656	Variance Cur-Fcas 0 0
Schedule Summary:         Notice of Award       12/15/1         Notice to Proceed       01/11/1         Original Contract Duration (CD)       68         Approved Time Extensions (CD)       68	0 1 55	Continue commis Continue commis Continue installati Continue installati Continue installati Continue installati Completion Final Acceptance Cost Summan 1. Award Valu 2. Executed M 3. Pending Cr 4. Current Con	Original Baseline 01/11/11 09/26/12 11/26/12 v: e: Modification nange Oro ntract Val	Time Extension 0 65 65 0 0 5 5 65	Current Contract 01/11/11 11/30/12 01/30/13	Forecast Completion 01/11/11 11/30/13 \$ In 000's 72,364 11,253 5,656 89,273	Variance Cur-Fcas 0 0
Schedule Summary:         Notice of Award         Notice to Proceed         01/11/1         Original Contract Duration (CD)         Approved Time Extensions (CD)         Current Contract Duration (CD)	0 1 35 35 60	Continue commis Continue installati Continue inst	Original Baseline 01/11/11 09/26/12 01/12/12 09/26/12 01/12/12 09/26/12 01/12/12 09/26/12 09/20 00/20 00/20 00/20 00/20 00/20 00/20 00/20 00/200000000	Time Extension 0 65 65 0 0 5 65 0 0 65 0 0 65 0 1 1 1 1 1 1 1 1 1 1 1 1 1 1 1 1 1 1	Current Contract 01/11/11 11/30/12 01/30/13	Forecast Completion 01/11/11 11/30/13 \$ In 000's 72,364 11,253 5,656 89,273 73,598	Variance Cur-Fcas 0 0
travelling public. Schedule Summary: Notice of Award Notice to Proceed O1/11/1 Original Contract Duration (CD) Approved Time Extensions (CD)	0 1 35 35 30 35	Continue commis Continue commis Continue installati Continue installati Continue installati Continue installati Completion Final Acceptance Cost Summan 1. Award Valu 2. Executed M 3. Pending Cr 4. Current Con	Original Baseline 01/11/11 09/26/12 01/12/12 09/26/12 01/12/12 09/26/12 01/12/12 09/26/12 09/20 00/20 00/20 00/20 00/20 00/20 00/20 00/20 00/200000000	Time Extension 0 65 65 0 0 5 65 0 0 65 0 0 65 0 1 1 1 1 1 1 1 1 1 1 1 1 1 1 1 1 1 1	Current Contract 01/11/11 11/30/12 01/30/13	Forecast Completion 01/11/11 11/30/13 \$ In 000's 72,364 11,253 5,656 89,273	Variance Cur-Fcas 0 0

# **CONSTRUCTION PHOTOGRAPHS**



Looking west on Adams widened area Adams off ramp pour made. Looking south at new concrete.



\_

August 2012

#### August 2012

# CONSTRUCTION PHOTOGRAPHS



New sign at Adams looking North from bottom of newly poured ramp.



New colored concrete placed POC.

# CONSTRUCTION PHOTOGRAPHS

The second se

August 2012



Looking at the exterior of the widened Adams bridge from the top of the POC looking west.

	CONTRAC							_
El Monte Transit Center F Contractor: KPRS Constru	-	_	ntract No tus as: Aı			2		
Progress/Work Completed: Terminal All major concreting work has been completed, including the placement of the placemant of the color concrete in the East Plaza. The 3 clocks inside an arch have been completed. This is		Maj Ter - Bui eleva Inspi punc	or Activities minal Iding the final I ators plus Insp ector. Major cle sh list work ail/Transit E	(In Progi portion of E ection and ean up of a	ress): Escalator: signoff b	s and y State		
<ul> <li>Retail/Transit Building</li> <li>Full Height Wall Framing</li> <li>Building Canopy</li> <li>Roofing</li> <li>Glass</li> <li>Tile – Terrazo-interior finishing of Trans</li> <li>Areas of Concern: <ul> <li>Arrival and available time remaining to i ceiling panels prior to Ribbon Cutting.</li> </ul> </li> <li>Elevator &amp; Escalator inspection and certifinspector <ul> <li>Any major equipment failures would be inspection and certification by State Fire</li> </ul> </li> </ul>	nstall all of the interior fication by State disruptive at this point	work read custo Maj Ter -Co side Rea - Ex Finis - Ele - HV -Cor supp	g the final required to ha y for tena omers. or Activities minal mplete all of th panels and in tail/Transit/R terior Doors & thes -Transit/R ectric Panels & AC Equipmen mplete the sale port the differer ressLanes	Ave area's ants and a Next Per he roof and sulation Hardware tetail Wiring tytesting as area as f	d g - to being r	es &	Forecast Completion	Vananc
		Comr	nencement	08/13/10	0	08/13/10	N/A	
		Comp	letion	06/05/12	99	10/10/12	10/24/12	-14
Schedule Summary:		Co	st Summar	<u>y:</u>			\$ In 000's	
Notice of Award	06/18/10	-    1.	Award V	'alue:			39,001	
Notice to Proceed	08/13/10	2.	Executed	d Modifi	cation	s:	0	
Original Contract Duration (CD)	660	3.	Approved	d Chang	ge Ord	lers:	8,435	
Approved Time Extensions (CD)	99	4.	Current Co	ontract V	alue (1	+ 2 + 3):	47,436	5
Current Contract Duration (CD)	759	5.	Incurred	Cost:			44,400	)
Elapsed Time from NTP (CD) Contract Elapsed Time Percent	687 90.5%	6.	Percent	Incurred	d Cost	:	93.6%	

#### CONTRACT STATUS



# **CONSTRUCTION PHOTOGRAPHS**

Looking east.



Bullnose ceiling frames.

## August 2012





East plaza.



Transit building.

August 2012



# **CONSTRUCTION PHOTOGRAPHS**

Shrub planting in the east plaza.



Escalator cladding.


August 2012

Metro LA CRD (ExpressLanes) Program Monthly Project Status Report

i

ľ

İ



# **CONSTRUCTION PHOTOGRAPHS**

Come a long ways in 7 months.

1

i

# CHRONOLOGY OF EVENTS

April 24, 2008	MOU w/USDOT for \$210 million Grant Award (I-210/I-10).
July 23, 2008	CTC Eligibility Finding.
July 24, 2008	1 <sup>st</sup> Amendment to MOU w/USDOT (Changes Demo Project from I-210/1-10 to I-110/I-10).
August 24, 2008	Preliminary Concept of Operations for I-10 and I-110.
September 28, 2008	State Tolling Authority Legislation Approved (Expires 1/15/13).
September 29, 2008	Metro/Caltrans certify funding available for ExpressLanes.
November 24, 2008	2 <sup>nd</sup> Amendment to MOU w/USDOT (administrative changes).
December 4, 2008	ExpressLanes Project Inclusion in RTP approved.
December 22, 2008	Key Physical Capacity Improvements identified to USDOT.
January 14, 2009	FTIP approved: Amend #1 to the RTP and Amend 08-01 to 2008 RIP.
January 22, 2009	Public Outreach & Communications Plan approved by Metro Board.
January 22, 2009 February 17, 2009	
-	Board.
February 17, 2009	Board. RFIQ for Toll Systems Integrator released.
February 17, 2009 April 15, 2009	Board. RFIQ for Toll Systems Integrator released. Preliminary Engineering begins for Electronic Toll Collection.
February 17, 2009 April 15, 2009 May 4, 2009	Board. RFIQ for Toll Systems Integrator released. Preliminary Engineering begins for Electronic Toll Collection. Short List of Toll Systems Integrator Firms completed.
February 17, 2009 April 15, 2009 May 4, 2009 June 22, 2009	Board. RFIQ for Toll Systems Integrator released. Preliminary Engineering begins for Electronic Toll Collection. Short List of Toll Systems Integrator Firms completed. Public Hearings for Toll Rates (6).
February 17, 2009 April 15, 2009 May 4, 2009 June 22, 2009 July 23, 2009	<ul> <li>Board.</li> <li>RFIQ for Toll Systems Integrator released.</li> <li>Preliminary Engineering begins for Electronic Toll Collection.</li> <li>Short List of Toll Systems Integrator Firms completed.</li> <li>Public Hearings for Toll Rates (6).</li> <li>Toll Rates and Toll Policy adopted.</li> </ul>
February 17, 2009 April 15, 2009 May 4, 2009 June 22, 2009 July 23, 2009 January 20, 2010	<ul> <li>Board.</li> <li>RFIQ for Toll Systems Integrator released.</li> <li>Preliminary Engineering begins for Electronic Toll Collection.</li> <li>Short List of Toll Systems Integrator Firms completed.</li> <li>Public Hearings for Toll Rates (6).</li> <li>Toll Rates and Toll Policy adopted.</li> <li>Metro Board Approved USDOT National Evaluation Plan.</li> </ul>

# CHRONOLOGY OF EVENTS

April 7, 2010	CTC Authorizes Design-Build Authority for I-10 and I-110 HOT Lanes.
April 22, 2010	Metro Board Approved Administrative Account Fee Schedule.
April 28, 2010	EIR/FONSI for the I-10 and I-110 HOT Lanes is approved. FHWA Project Oversight Agreement Executed.
May 14, 2010	Environmental Assessment for the I-10 and I-110 HOT Lanes is approved.
June 7, 2010	DBOM RFP released.
June 16, 2010	Issued DBOM RFP Addendum #1.
June 30, 2010	CEQA Documents Approved for I-10 and I-110 HOT Lanes.
August 31, 2010	DBOM RFP Proposals Received.
Sept. 20, 2010	Received E-76 from FHWA for CMAQ Funds.
Sept. 22, 2010	CTC Approval of LONP for SLPP Funds. El Monte Transit Center Groundbreaking.
Sept. 29, 2010	State Tolling Authority extended until 1/15/15 (AB1244 Eng).
October 4, 2010	USDOT announced award of \$47.75 million in Federal Discretionary Grant Funds for Division 13 Facility.
November 30, 2010	Notice of Intent to Award DBOM Contract Circulated to LACMTA Board of Directors.
December 9, 2010	LACMTA Board Approval Life of Project (LOP) Budget Increase.
December 16, 2010	DBOM Contract Award to Atkinson Contractors, LP.
January 11, 2011	Notice to Proceed (NTP) given to DBOM Contractor.
February 15, 2011	Formal Partnering Session held with Atkinson Contractors, Caltrans, FHWA, Metrolink and Metro.
July 6, 2011	Groundbreaking Ceremony for the Start of Construction of the ExpressLanes.

# CHRONOLOGY OF EVENTS

July 25, 2012	Ribbon-Cutting Ceremony for the Opening of the Customer
	Service Center.

# "GO LIVE" DEPLOYMENT SCHEDULE

Timeline:

Scheduled Start of Operation ExpressLanes Program

2009
TOOA

Bicycle Lockers @ Harbor Gateway Transit Center		
Sheriff's substation @ Harbor Gateway Transit Center		
Metrolink Pomona (North) Station Improvements		
Phase I Silver Line enhanced service starts – AM peak		
every 10 minutes		
Lighting at Harbor Transitway Stations		
Bus Stop Cutouts @ Slauson & Manchester Transitway Stations		
Community-based Vanpool Formation		
New Buses received for I-10 EI Monte Busway		
New Buses received for I-110 Harbor Transitway		
LA ExpressPark-Phase I Begins		
I-110 Adams Blvd. Flyover – Project Initiation		
Document/Project Study Report (PID/PSR)*		
LA ExpressPark-Phase II Begins		
El Monte Station Expansion		
Noise Pilot @ 37" Street Harbor Transitway Station		
CCTV Installation @ Harbor Transitway Stations		
LA ExpressPark-Phase III Begins, IPM Fully Operational		
Adams Blvd. Street Widening		
I-110 ExpressLanes		
I-10 ExpressLanes		
Patsaouras Plaza Connector		
I-110 Adams Blvd. Flyover – Environmental Document (PAED)*		

\* The dates reflected are completion dates. The Project is not fully funded for actual construction.

# LA CRD PRE-DEPLOYMENT DATA COLLECTION Exogenous Factors

## Silver Line Non-UPA Transportation System Changes Log

December 2009	Service begins, bus assignments split between D9 & D18
December 2009	Service begins on Long Term Detour via 39 <sup>th</sup> St. to Figueroa due to Expo Line construction
June 2010	Travel time added for schedule adherence
September 2010	Service begins operating at adjacent El Monte Temporary Station during new station construction
December 2010	Long Term Detour cancelled, buses begin operating via 37 <sup>th</sup> St. Station & Adams Blvd; buses begin running out of D9 only
December 2009 to Present – Selected Late Night Closures	El Monte Busway closed which resulted in detouring via local streets to serve Cal State LA; LAC + USC not served during this time
February 2011 – Selected Late Night Closures	Harbor Transitway closed which resulted in detouring via Figueroa between Harbor Gateway Transit Center & downtown LA
March 2011-Selected Late Night Closures	Harbor Transitway Closed which resulted in detouring via Figueroa between Harbor Gateway Transit Center & Downtown LA. Weekend night closures occurred for the El Monte Busway.
May 31, 2011	Harbor Transitway closed which resulted in detouring via Figueroa between Harbor Gateway Transit Center & downtown LA
June 2011	From June 1-10, 2011, the Harbor Transitway had night closures which resulted in detouring via Figueroa between Harbor Gateway Transit Center & downtown LA and bus stations were not served on freeway platform.

## August 2012

## Metro LA CRD (ExpressLanes) Program Monthly Project Status Report

# Silver Line Non-UPA Transportation System Changes Log

August 2011	Beginning August 7, 2011 through September 2012 all stations along the Harbor Transitway are closed from 10:00 pm – 6:00 am every night due to Metro ExpressLanes construction. An alternate shuttle runs along Figueroa St. from 4:00 am – 6:00 am every day. No freeway platforms are served during the closure period.
September 2011	Beginning September 26, 2011 through September 2012, the El Monte Busway will be closed every night from 10:00 pm – 5 am (westbound) and 10:00 pm – 6:00 am (eastbound) due to Metro ExpressLanes construction. During this time, LAC+USC Medical Center Station and Cal State LA Station will not be served. Passengers are suggested to take Line 70 or Metrolink.
June 2012	Weekday rush hour service increased resulting in entire line operating a peak hour frequency of 4 1/2 min between El Monte and Downtown LA and frequency of 81/2 min (from 5 min and 10 min, respectively).

Metrolink San Bernardino Line Transportation System Changes Log				
April 1, 2011	<ul> <li>Beginning on April 1<sup>st</sup>, after the Dodger's first home game, Antelope Valley and San Bernardino line trains will depart Union Station at 11 p.m. Ticket Packages for a Dodger ticket and Metrolink roundtrip ticket will start at \$20.</li> </ul>			
May 2011	<ul> <li>Beginning on May 1<sup>st</sup>, San Bernardino Line train schedules will change to connect with a train at Union Station arriving at the Burbank Airport in time for 7 a.m. airport departures.</li> <li>Effective May 9<sup>th</sup>, San Bernardino Line will add four new trains and two new peak hour express trains that have a trip time of sixty minutes from San Bernardino to Union Station.</li> </ul>			
July 2011	<ul> <li>Effective July 1<sup>st</sup>, Southern Californians can buy a weekend pass to ride unlimited Metrolink trains for only \$10. Unlimited weekend riding was added for monthly pass holders at no additional cost.</li> <li>New 10 percent student discount added to one-way and roundtrip ticket.</li> <li>New 7-Day Pass will be good seven consecutive days from purchase between a set origination and destination.</li> <li>The 10-trip Ticket will be discontinued sometime in the fall of 2011. A significant amount of lost revenue is attributed to this type of ticket due to a failure to validate, resulting in fare evasion.</li> </ul>			

- report to drawing by high of the

كعبيسوفة لاتعاد

j

Metrolink San Bernardino Line Transportation System Changes Log					
November 2011	<ul> <li>San Bernardino Line closed in the evening Wednesday, November 2<sup>nd</sup> between Fontana and Rancho Cucamonga due to a freight train derailment.</li> </ul>				
_	<ul> <li>Due to an annual track maintenance project, Metrolink train service will be limited on the San Bernardino Line on November 5-6, 12-13 and 19-20.</li> </ul>				
December 2011	<ul> <li>The 60 Freeway was closed in both directions due to a tanker explosion, resulting in traffic being diverted to the I-10 and public transportation.</li> </ul>				
January 2012	Schedule changes went into effect January 9 to coordinate with Amtrak's schedule changes and improve reliability. San Bernardino Line – Monday thru Friday Service.				
	Train 319 and 331 will arrive later into Los Angeles				
	<ul> <li>Train 333, 337 and 387 times have changed out of San Bernardino</li> </ul>				
	<ul> <li>Train 330, 32, 334 times have changed out of Los Angeles</li> </ul>				
August 31 – September 30, 2012 – LA County Fair Special Service	Take the San Bernardino Line to the special Fairplex Station that drops you off right at the fair. A free shuttle will take you to the Yellow Gate to begin your fair adventure.				

#### Silver Line Ridership

i i

J

Month	Average Weekday Boardings	% Change from Jan. 2010	Average Saturday Boardings	Average Sunday Boardings	HTW Average Weekday Boardings <sup>2</sup>	HTW % Change from June 2011
	4,208		969	1,335		
Jan. 2010 _	6,612		2,231	1,411		
Feb. 2010	6,974	5.47%	2,489	1,768	   	_
Mar. 2010	7,170	8.44%	2,566	1,805		
Apr. 2010	7,173	8.48%	2,860	1,744		
May 2010	7,422	12.25%	2,758	1,895		
Jun. 2010	7,227	9.30%	2,880	1,929		
Jul. 2010	7,488	13.24%	2,815	2,045		
Aug. 2010	7,487		2,811	1,919		
Sept. 2010	7,741	17.07%	2,788	2,018		
Oct. 2010	8,118	22.78%	2,892	2,044		
Nov. 2010 _	7,522	13.76%	2,304	1,474		
Dec. 2010	7,889	19.31%	2,430	1,788		
Jan. 2011	8,049	21.73%	2,800	1,701		
Feb. 2011	8,304	25.59%	2,595	1,918		
Mar. 2011	8,540	29.15%	2,836	1,804		
Apr. 2011	9,086	29.16%	2,900	1,804		
May 2011	9,329	41.09%	3,004	1,952		
Jun. 2011	8,892	34.48%	2,919	1,973	2,763	
Jul. 2011	9,480	43.38%	3,746	2,294	3,372	22.04%

<sup>1</sup>Silver Line started operation on 12/13/09 so ridership estimate represents partial month. <sup>2</sup> Phase I Service changes began June 26, 2011 on the Harbor Transitway (HTW) portion of the Silver Line.

#### Silver Line Ridership

Month	Average Weekday Boardings	% Change from Jan. 2010	Average Saturday Boardings	Average Sunday Boardings	HTW Average Weekday Boardings <sup>2</sup>	HTW % Change from June 2011
Aug. 2011	9,730	47.16%	<u>3,82</u> 5	2,517	3,429	24.10%
Sep. 2011	10,414	57.50%	3,852	2,454	3,710	34.27%
Oct. 2011	11,234	<u>69.9</u> 0%	4,095	2,433	3,833	38.73%
Nov. 2011	10,648	61.04%	3,615	2,243	3,706	34.13%
Dec. 2011	9,386	41.95%	3,473	2,443	3,410	23.42%
Jan. 2012	10,601	60.32%	3,815	2,512	3,796	37.39%
Feb. 2012	11,089	67.71%	4,122	2,555	3,969	43.65%
Mar. 2012	<u>1</u> 1,157	68.73%	3,752	2,285	4,164	50.71%
Apr. 2012	<u>1</u> 1,241	70.00%	4,099	2,642	4,134	49.62%
<u>May 2</u> 012	11,419	72.70%	4,218	2,679	4,202	52.08%
June 2012	10,941	65.47%	4,064	2,806	4,110	48.75%
July 2012	11,206	69%	4,529	3,093	4,504	63.01%
Aug. 2012	11,449	72.70%	4,441	3,168	4,633	67.68%

<sup>1</sup>Silver Line started operation on 12/13/09 so ridership estimate represents partial month. <sup>2</sup>Phase I Service changes began June 26, 2011 on the Harbor Transitway (HTW) portion of the Silver Line. Ridership levels for the Harbor Transitway/I-110 corridor are distinguished as the amount of boardings between Artesia Transit Center and Downtown Los Angeles. For Northbound traffic, the last stop is Olympic & Figueroa. For Southbound, the first stop is 5<sup>th</sup> & Flower. Also, all ridership numbers are estimates and are, therefore, subject to minor discrepancies.

#### August 2012

Date of Count	Time of	Count	Total Capacity	% Utilization
Jan. 12, 2010	Count 10:30 AM	1,486	1,761	84.38%
June 10, 2010	11:45 AM	1,492	2,069	72.11%
July 8, 2010	12:15 PM	1,457	2,069	70.42%
August 12, 2010	12:45 PM	1,449	2,053	69.85%
Sept. 9, 2010	10:45 AM	1,449	2,053	70.58%
October 14, 2010	12:30 PM	1,187	1,196	99.25%
Nov 10, 2010	4:15 PM	1,138	1,196	95.15%
Dec. 9, 2010	12:00 PM	1,162	1,196	97.16%
Jan. 13, 2011	1:15 PM	1,188	1,196	99.33%
Feb. 10, 2011	2:00 PM	1,088	1,105	98.46%
March 10, 2011	1:15 PM	1,099	1,105	99.46%
April 27, 2011	2:30 PM	1,115	1,134	98.32%
May 12, 2011	3:00 PM	1,109	1,134	97.80%
June 9, 2011	3:15 PM	1,058	1,134	93.30%
July 28, 2011	3:05 PM	1,106	1,134	97.53%
August 11, 2011	3:30 PM	1,080	1,134	95.24%
Sept. 15, 2011	2:30 PM	1,092	1,134	96.30%
Oct. 26, 2011	2:15 PM	1,115	1,134	98.32%
Nov. 17, 2011	1:10 PM	1,121	1,134	98.85%
Dec. 15, 2011	3:30 PM	1,055	1,134	93.03%
Jan. 19, 2012	3:15 PM	1,012	1,134	89.24%
Feb. 9, 2012	3:00 PM	1,094	1,134	96.47%
March 8, 2012	12:30 PM	1,120	1,134	98.76%
April 12, 2012	12:30 PM	1,134	1,134	100%
May 22, 2012	11:00 AM	1,115	1,115	100%
June 21, 2012	1:30 PM	1,097	1,115	98%
July 19, 2012	2:00 PM	1,097	1,115	98.38%
August 9, 2012	2:00 PM	1,067	1,115	95.69%

#### El Monte Transit Center Parking Data

\*Prior to the April 27, 2011 counts. Parking Lot C at El Monte was restriped, creating an additional 29

Parking spots. The new capacity at the El Monte Transit center Parking Lot is 1,134 spots. \*\* On May 22, 2012 the total parking capacity for El Monte Transit Center was recounted. The capacity changed due to El Monte Station construction activity.

#### Harbor Transitway Center Parking Data

Than bor Transitivay		<u>y</u>		%
Date of Count	Time of Count	Count	Total Capacity	Utilization
June 10, 2010	10:00 AM	607	1,862	32.55%
July 8, 2010	10:30 AM	606	1,862	32.54%
August 12, 2010	10:45 AM	609	1,862	32.71%
Sept. 9, 2010	2:15 PM	607	1,862	32.60%
Oct. 14, 2010	11:00 AM	637	1,862	34.21%
Nov. 10, 2010	1:30 PM	636	1,862	34.16%
Dec. 9, 2010	11:00 AM	590	1,862	31.68%
Jan. 13, 2011	11:00 AM	655	1,862	35.18%
Feb. 10, 2011	12:00 PM	685	1,862	36.79%
March 10, 2011	10:45 AM	681	1,862	36.57%
April 27, 2011	11:15 AM	683	1,862	36.68%
May 12, 2011	10:45 AM	759	1,862	40.76%
June 9, 2011	10:50 AM	640	1,862	34.37%
July 28, 2011	12:00 PM	644	1,862	34.59%
August 11, 2011	12:30 PM	653	1,862	35.07%
Sept. 15, 2011	11:30 PM	713	1,862	38.29%
Oct. 26, 2011	11:30 AM	789	1,862	42.37%
Nov. 17, 2011	11:30 AM	719	1,862	38.61%
Dec. 15, 2011	12:15 PM	682	1,862	36.62%
J <b>a</b> n. 19, 2012*	11:30 AM	784	1,728	45.37%
Feb. 9, 2012	11:30 AM	830	1,728	48.03%
March 8, 2012**	11:30 AM	810	1,551	52.22%
Apr. 12, 2012	10:30 AM	760	1,551	49.00%
May 16, 2012***	2:30 PM	850	1,633	52.05%
June 21, 2012	11:15 AM	810	1,633	49.60%
July 19, 2012	11:45 PM	780	1,633	47.76%
August 9, 2012	11:30 AM	774	1,633	47.39%

\*During the January 19, 2012, a decrease in parking capacity was observed at Rosecrans. The Capacity was recalculated and found to be reduced from 342 to 207, decreasing the Harbor Transitway total parking capacity from 1,863 to 1,728. \*\* During the March 8, 2012, a decrease in parking capacity was observed at Artesia Transit Center due to construction

materials. The capacity decreased by 177 parking spots, leaving Artesia Transit Center with 803 spots and the Harbor Transitway Total Parking Capacity with 1,551 spots.

\*\*\*On May 16, 2012 the total parking capacity for the Harbor Transitway was recounted. The capacity changed due to construction activity for the metro ExpressLanes.

				%
Date of Count	Time of	Count	Total Capacity	Utilization
	Count			
Nov. 10, 2010	4:15 PM	25	56	44.64%
Dec. 9, 2010	12:00 AM	34	56	60.71%
Jan. 13, 2011	1:15 PM	21	56	37.50%
Feb. 10, 2011	2:00 PM	35	56	62.5%
March 10, 2011	1:15 PM	35	56	62.5%
April 27, 2011	2:30 PM	33	56	58.93%
May 12, 2011	3:00 PM	35	56	62.5%
June 9, 2011	3:15 PM	35	56	62.5%
July 28, 2011	_3:05 PM	37	56	66.07%
Aug. 11, 2011	3:30 PM	35	56	62.5%
Sept. 15, 2011	2:30 PM	43	56	76.79%
Oct. 26, 2011	2:15 PM	41	56	73.21%
Nov. 17, 2011	1:10 PM	42	56	75%
Dec. 15, 2011	3:30 PM	36	56	64.28%
Jan. 19, 2012	_ 3:20 PM	42	56	75%
Feb. 9, 2012	<u>3:15</u> PM	30	56	53.57%
March 8, 2012	3:00 PM	30	56	53.57%
April 12, 2012	12:30 PM	44	56	78.57%
May 22, 2012*	11:00 AM	43	44	97%
June 21, 2012	1:30 PM	44	44	100%
July 19, 2012 **	2:00 PM	45	56	80.35%
August 9, 2012	2:00 PM	39	56	69.64%

#### El Monte Transit Center Bike Parking Data

\*On May 22, 2012 the bike parking capacity for the El Monte Transit Center was recounted. \*\* 6 Additional U-Racks were placed at El Monte Station prior to the July 19, 2012 counts,

				%
Date of Count	Time of	Count	Total Capacity	Utilization
	Count			
Oct. 14, 2010	11:00 AM	1	16	6.25%
Nov. 10, 2010	2:15 PM	0	22	0%
Dec. 9, 2010	11:15 AM	1	22	4.54%
Jan. 13, 2011	11:20 AM	4	22	18.18%
Feb. 10, 2011	12:00 PM	4	22	18.18%
March 10, 2011	11:00 AM	2	22	9.09%
April 27, 2011	11:15 AM	7	22	31.82%
May 12, 2011	10:45 AM	1	22	4.54%
June 9, 2011	11:30 AM	2	22	9.09%
July 28, 2011	12:30 PM	3	22	13.64%
Aug. 11, 2011	12:45 PM	2	22	9.09%
Sept. 15, 2011	11:35 PM	2	22	9.09%
Oct. 26, 2011	11:30 AM	0	22	0%
Nov. 17, 2011	11:30 AM	0	22	0%
Dec. 15, 2011	12:30 PM	1	22	4.54%
Jan. 19, 2012	11:30 AM	3	22	13.64%
Feb. 9, 2012	11:10 AM	7	22	31.82%
March 8, 2012	11:30 AM	3	22	13.64%
April 12, 2012	10:45 AM	3	22	13.64%
May 16, 2012	3:00 PM	5	22	22.72%
June 21, 2012	11:15 AM	5	22	22.72%
July 19, 2012	10:45 PM	4	22	18.18%
Aug. 9, 2012	11:30 AM	5	22	22.72%

## Harbor Gateway Transit Center Bike Data

i

ł

### Pomona Metrolink Station Parking Data

		_ <b>v</b>		%
Date of Count	Time of Count	Count	Total Capacity	Utilization
Sept. 16, 2009	10:45 AM	230	230	100%
Oct. 21, 2009	10:30 AM	230	230	100%
Nov. 18, 2009	10:15 AM	230	230	100%
Dec. 16, 2009	10:45 AM	230	230	100%
Jan. 20, 2010	10:00 AM	230	230	100%
Mar. 17, 2010	10:15 AM	230	230	100%
Apr. 21, 2010	10:30 AM	230	230	100%
May 19, 2010	10:15 AM	230	230	100%
June 9, 2010	1:00 PM	307	373	82.53%
July 15, 2010	10:15 AM	310	373	83.33%
August 12, 2010	1:30 PM	310	372	83.33%
Sept. 9, 2010	11:45 AM	310	372	83.33%
Oct. 14, 2010	1:25 PM	344	372	92.47%
Nov. 10, 2010	3:40 PM	271	372	72.85%
Dec. 9, 2010	1:00 PM	232	372	62.36%
Jan. 13, 2011	12:20 PM	291	372	78.23%
Feb. 10, 2011	1:00 PM	309	372	83.06%
March 10, 2011	12:15 PM	351	372	94.35%
April 27, 2011	12:35 PM	308	372	82.80%
May 12, 2011	12:45 PM	298	372	80.11%
June 9, 2011	12:45 PM	276	372	74.19%
July 28, 2011	<u>1:30 PM</u>	284	372	76.34%
August 11, 2011	1:45 PM	294	372	79.03%
Sept. 15, 2011	12:30 PM	309	372	83.06%
Oct. 26, 2011	<u>1:</u> 40 PM	321	372	86.29%
Nov. 17, 2011	12:35 PM	315	372	84.67%
Dec. 15, 2011	1:20 PM	<u>298</u>	372	80. <u>1</u> 1%
Jan. 19, 2012	12:30 PM	323	372	86.82%
Feb. 9, 2012	12:30 PM	317	372	85.21%
March 8, 2012	12:45 PM	347	372	93.27%
April 12, 2012	11:45 AM	322	372	86.55%
May 22, 2012	12:00 PM	358	372	96.23%
June <u>21, 2012</u>	2:05 PM	302	372	<u>8</u> 1.18%
July 19, 2012	1 <u>1:45 PM</u>	291	372	78.22%
August 9, 2012	12:45 PM	305	372	81.98%

		% Change from
Date	Boardings	Previous Month
June 2009	6,264	
July 2009	6,185	-1.26%
August 2009	5,969	-3.49%
September 2009	6,028	0.99%
October 2009	6,122	1.56%
November 2009	5,915	-3.38%
December 2009	5,501	-7.00%
January 2010	5,750	4.53%
February 2010	5,762	0.21%
March 2010	5,959	3.42%
April 2010	5,911	-0.81%
May 2010	5,854	-0.97%
June 2010	5,797	-0.98%
July 2010	5,510	-4.95%
August 2010	5,381	-2.40%
September 2010	5,595	3.98%
October 2010	5,720	2.23%
November 2010	5,635	-1.48%
December 2010	5,069	-11.16%
January 2011	5,646	11.38%
February 2011	5,730	1.49%
March 2011	5,962	4.04%
April 2011	6,220	4.33%
May 2011	6,288	1.09%
June 2011	6,060	-3.63%
July 2011	6,134	1.22%
August 2011	6,069	-1.06%
September 2011	5,984	-1.04%
October 2011	5,886	-1.64%
November 2011	5,663	-3.79%
December 2011	5,660	-0.001%
January 2012	6,107	7.90%
February 2012	6,256	2.44%
March 2012	6,173	-1.33%
April 2012	6,134	-0.63%
May 2012	6,293	2.59%
June 2012	6,087	-3.27%
July 2012	5,899	-3.09%
August 2012	Data Unavailable	

## Metrolink San Bernardino Line Ave. Weekday Inbound Ridership

Cumulative	Media Articles	
Date	Article	Publication or Blog
8/27/2012	ExpressLanes Transponders	Daily Breeze
<u>8/2</u> 1/2012	Metro ExpressLanes Transponders Now Available at Auto Club Branches Throughout Southern California	Los Angeles City and Press
8/20/2012 _	AAA Now Offering ExpressLanes Transponders with 20 Percent Discount on Initial Tolls for Auto Club Members	The Source
8/20/2012	Metro ExpressLanes Transponders Now Available at Auto Club Branches Throughout Southern California	Metro media release
8/17/2012	Los Angeles ExpressLane Transponders Now Available at Auto Club Branches	AAA Media Release
August, 2012_	Metro ExpressLanes Info Bus At City Hall	City of LA Personnel Department Commute Options Newsletter
8/15/2012	Metro ExpressLanes	USC Football Newsletter
8/2/2012	Freeway ExpressLanes	Daily Breeze
7/31/2012	Metro and Caltrans Announce Availability of Metro ExpressLanes FasTrak® Transponders for Fall Debut	Mobility 21 - Forward Motion
7/27/2012	Metro Announces ExpressLanes Customer Walk- In Center in Gardena	LA Sentinel
7/26/2012 _	Metro Unveils FasTrak Devices for Freeway Toll Lanes	Neon Tommy - USC Annenberg Digital News
7/26/2012	Get in the ExpressLane: This ExpressLanes Congestion Pricing Thing Is	Curbed LA
7/26/2012	LA Commuters to Need Transponders for ExpressLanes	ABC7.com
7/26/2012	Device Unveiled to Allow Motorists to Use Freeway Toll Lanes	LA Times, L.A. Now
7/25/2012	ExpressLanes Equipment for Access to Harbor, San Bernardino Freeway Toll Lanes Goes on Sale	Socalnews.com
7/25/2012	Metro and Caltrans Announce Availability of FasTrak Transponders for ExpressLanes Project on 10 and 110 Freeways	The Source Blog
7/25/2012	Ribbon-Cutting Opens the Metro ExpressLanes Walk-In Customer Center	The Source Blog
7/25/2012	Ribbon-Cutting Ceremony in Gardena	The Source Blog
7/25/2012	Metro ExpressLanes FasTrak Customer Service Center Ribbon Cutting Ceremony Program	The Source Blog

#### Cumulative Media Articles

#### Cumulative Media Articles

Date	Article	Publication or Blog
7/25/2012	Ya están disponibles los transpondedores para los nuevos Carriles Exprés en las autopistas 110 y 10	El Pasajero Blog
7/25/2012	Metro and Caltrans Announce Availability of Metro ExpressLane FasTrak® Transponders for Fall debut of I-110 Harbor Freeway ExpressLanes; San Bernardino Freeway Metro ExpressLanes Debut Early 2013	Metro Media Release
7/24/2012	Avisos de construcción en autopista I-10 por trabajos del proyecto ExpressLanes	El Pasajero Blog
7/24/2012	Anuncian Mañana La Apertura del Centro de Usuarios Para Los Carriles Exprés de Metro	El Pasajero Blog
7/24/2012	Metro, Caltrans & Elected Officials Announce Availability of Metro ExpressLanes FasTrak® Transponders for Debut of 110 Harbor Freeway ExpressLanes this Fall	Metro Media Advisory
7/22/2012	HOT Lanes are Coming to L.A. Area to Burn Up Congestion	Los Angeles Daily News Op Ed
7/19/2012	Transponders Hold Key to New Harbor (110) Freeway ExpressLanes	Daily Breeze, Contra Costa Times, and San Jose Mercury News
7/18/2012	110 Freeway Express Lanes Coming in November	CBS Los Angeles
7/12/2012	ExpressLanes Program to Launch in the Fall	L.A. Business This Week - A Weekly Update from the L.A. Area Chamber
July 2012 Edition	Metro to Add ExpressLanes in Los Angeles	Los Angeles News for Travel Professionals
7/11/2012	Clearing Up Toll -Lane Confusion (or Trying To)	Los Angeles Daily News
7/10/2012	Construction of El Monte Bus Station on Track to Finish in Late August	San Gabriel Valley Tribune
7/7/2012	Editorial: Transportation Officials Must Do A Better Job Preparing for Metro ExpressLanes	Los Angeles Daily News
7/5/2012	More Details on LA HOT Lanes Project	Road Pricing
7/3/2012	Roadway Improvements Underway Throughout San Gabriel Valley	Whittier Daily News, San Gabriel Valley Tribune, and Pasadena Star News
July/August	Express Yourself: How New Express Lanes Are Changing Our Commutes	Westways
July, 2012	Get Your Employees Prepared to Use Metro ExpressLanes	CommuteSmart News

Date	Article	Publication or Blog
6/26/2012	Our View: When Freeway is Not Free	San Gabriel Valley Tribune
6/25/2012	Drivers on the 10 Get Ready to Pay for Carpool	Whittier Daily News, San Gabriel Valley Tribune, and Pasadena Star News
6/15/2012	ExpressLanes Construction Notice for City of Rosemead	The Source Blog
6/12/2012	Santa Monica Resets Its Parking Meter System	The New York Times
6/7/2012	Carpool Lanes on 110 to Go FasTrak	The Orange County Register
6/6/2012	Caltrans y Metro Muestran Como Funcionaran Los Carriles de Cuota En Las Autopista 110 y 10	El Pasajero Blog
5/31/2012	Motorists to Begin Seeing First Electronic ExpressLanes Message Boards Along Harbor Freeway	The Source Blog
<u>5/31/201</u> 2	Toll Lanes on 110 Freeway Expected to Be Ready by November	LA Times, L.A. Now
<u>5/25/2012</u>	Park This Way: Get ready to Pay Up to \$6 at Hour at Downtown meters	Los Angeles Downtown News
5/22/2012	Transportation Headlines, Tuesday, May 22	The Source Blog
5/21/2012	In Los Angeles Demand-Based Pricing for Curbside Parking Goes Live	Smart Planet
5/21/2012	New Parking Meter System Goes Into Effect	Los Angeles Downtown News
5/21/2012	Downtown Parking Experiment Will Use GPS and Adjustable Pricing	Blogdwntown.com
5/21/2012	LA Express Park Will Make Parking and Getting Around Downtown Los Angeles Easier	City of Los Angeles Department of Transportation media Release
5/19/2012	Parking: What if Meters Reset Based on Demand?	Hollywood Patch
5/18/2012	Downtown L.A. parking Fees to Rise, Fall with Demand	LA Times, L.A. Now
May/June 2012	Short Videos Explain ExpressLanes	CommuteSmart News
5/1/2012	How Do They Do That ? Make Roads Smarter	The Source Blog
4/26/2012	I-10 and I-110 ExpressLanes	Rideshare Connection
4/10/2012	ExpressLanes Signs Keep Going Up	The Source Blog
3/29/2012	Video en español: ¿cuáles son los reglamentos en los carriles de cuota?	El Pasajero Blog

A TOWN ADDITION AND A STOLE TO A TOWN

### Cumulative Media Articles

.....

ņ.

Date	Article	Publication or Blog
3/27/2012	Video en español: ¿cómo funcionarán los carriles de cuota?	El Pasajero Blog
3/26/2012	Video en español: !Ya era Hora! Carriles ExpressLanes	El Pasajero Blog
3/22/2012	The Future of Intelligent Parking	The Atlantic Cities
3/13/2012	Video: The Greening of LA	The Source Blog
3/8/2012	More Progress on New El Monte Station	The Source Blog
March/April 2012 Issue	Metro ExpressLanes Update	CommuteSmart News
3/6/2012	Unblocking the Box – Congestion Relief May Be Coming Soon to a City Near You	The Source Blog
3/2/2012	ExpressLanes Video: carpool Loyalty Program	The Source Blog
3/2/2012	Work Continues on New El Monte Station	The Source Blog
3/2/2012	ExpressLanes Video: Rules of the Road and Enforcement	The Source Blog
3/1/2012	ExpressLanes Signs are Gathering!	The Source Blog
3/1/2012	Expressianes Video: Explaining Congestion Pricing	The Source Blog
2/29/2012	Access to the Car Pool Lane Can Be Yours, For a Price	The New York Times
2/29/2012	ExpressLanes Video: How it Works	The Source Blog
2/28/2012	ExpressLanes Video: It's About Time	The Source Blog
2/24/2012	110 Freeway Gets its First ExpressLanes Sign	The Source Blog
2/22/2012	Buried Car, Other Debris Delay New El Monte Bus Station	San Gabriel Valley Tribune
1/30/2012	Transportation Headlines, Monday, Jan. 30	The Source Blog
1/23/2012	40 Years Ago This Week: Groundbreaking for El Monte Busway – California's First Multi-Modal System & The World's First Bus Rapid Transit Stations	Primary Resources, Metro Dorothy Peyton Gray Transportation Library and Archive
1/9/2012	Construction Notices for ExpressLanes Project	The Source Blog
12/22/11	ExpressLanes Signs for 110 Freeway on the Way	The Source Blog
12/21/11	Five Things I'm Thinking About Transportation, Dec. 21 Edition	The Source Blog
<u>12/1</u> 4/11	Behold: Metro ExpressLanes Congestion Pricing Transponder!	Curbed LA

#### Cumulative Media Articles

-

Date	Article	Publication or Blog
12/14/11	Fist Look: Transponders for Metro's ExpressLanes Project	The Source Blog
12/6/11	Are Toll Lanes the Answer to Traffic Congestion?	The Orange County Register
12/6/11	Transportation Headlines, Tuesday, Dec. 6	The Source Blog
12/5/11	New Timelines for Wilshire Bus Lanes Project	The Source Blog
1/28/11	Wilshire BRT and El Monte Busway Improvements Comingin 2015	LA Streetsblog
Nov/Dec 11 Issue	Take the Metro Expressianes ETC Carpool Challenge to Win an iPad 2	CommuteSmart News
10/28/11	FTA Officially Announces Two Big Grants to Metro	The Source Blog
10/28/11	U.S. Department of Transportation Announces \$34.7 Million for Improvements to Transit in Los Angeles	U.S. Department of Transportation News Release
10/27/11	ACS to Work with Los Angeles to Implement New Parking Program	ExecutiveBiz Blog
10/25/11	Bay Area Pushes for Huge ExpressLanes	The Source Blog
<u>10/11/</u> 11	18 Active Risk Items for Metro's ExpressLanes Project	Metro – Sync Life with Public Transit Blog
10/1/11	OJO: Cierres En Autopista I-10 Por Trabajos de Proyecto Expresslanes	El Pasajero Blog
9/29/11	Transit Agencies Give Frontline Traffic Reporters A Little Love	The Source Blog
9/23/11	L.A.'s Commuter Dream	LA Times Op Ed
9/23/11	Cierres Nocturnos de Carriles en Autopista San Bernardino a Partir del Domingo 25	El Pasajero Blog
9/14/11	Solo Drivers of Low-Emission Autos Fume Over Fees to Use Carpool Lanes	La Times
9/9/11	Metro ExpressLanes Construction to Close San Bernardino Freeway I-10 Transitway carpool Lanes During late Night/Early Morning Hours Effective Sunday, Sept. 11	Metro Media Release
9/7/11	Dynamic Pricing: Flutuating Parking Meter Prices	Smart Planet
8/30/11	Lane Markings Works Beginning on 110 Freeway Park of ExpressLanes Project	The Source Blog
8/30/11	Work on Harbor (110) Freeway Lanes to Cause Some Overnight Closures	Daily Breeze

### **Cumulative Media Articles**

.....

Date	Article	Publication or Blog
8/24/11	Interview with Donald Shoup: Los Angeles Making Strides with ExpressPark	LA Streetsblog
8/16/11	Downtown LA Parking Meter Rate Hike Based on Demand	ABC7.com
8/15/11	Most Popular Downtown Parking Spots Could Get Very Pricey Soon	Curbed LA
8/13/11	New L.A. Parking Meter Plan Gets Ticking	LA Times
8/11/11	ExpressPark Contract Heads to Council with Questions about Technology	Blogdowntown.com
8/3/11	Toll Lanes	Daily Breeze
8/2/11	110 Freeway to Gain Toll Lanes	Redondo Beach Patch.com
8/2/11	Metro ExpressLanes Construction to Close Harbor Freeway Transitway Carpool Lanes During Late Night/Early Morning Hours Effective Sunday August 7	Metro Media Release
7/13/11	Express Park Set to Stack the Deck in Favor of Parking Enforcement	Blogdowntown.com
7/11/11	Escaping the 405 Mess on Flights of Fancy	LA Times Op Ed
7/8/11	Hearts and Minds: Comments Sections Shows Confusion, Anger for I-10 and I-110 HOT Lanes	LA Streetsblog
7/7/11	What? Toll Lanes for the 10 and 110? Where? How? Huh?	The Source Blog
7/7/11	Steve Lopez: Stop Whining About Toll Lanes on L.A. Freeways	LA Times Op Ed
7/7/11	Traffic Relief for \$1.40 a mile: Toll Lane Construction Begins on 10 and 110 Where Aim is to Unclog Roads at Rush Hours; Toll Lanes Coming to 10 and 110 Freeways in Los Angeles County	LA Times
7/6/11	Metro Experiments with Toll Lanes on Harbor, San Bernardino Freeways	City News Service: Southern California Local News
7/6/11	Construction on New Toll Lanes on 10, 110 Freeways Getting Started	Whittier Daily News, San Gabriel Valley Tribune, and Pasadena Star News
7/6/11	Metro Experiments with Toll Lanes on Harbor, San Bernardino Freeway	The Los Angeles Independent

Date	Article	Publication or Blog
7/6/11	Groundbreaking Held for ExpressLanes Congestion Pricing Project	The Source Blog
7/6/11	Solo Drivers to Get HOV Lane Invite	MSNBC.com
7/6/11	Crews Begin HOV to HOT Project on 110, 10 Freeways	NBC Los Angeles.com
7/6/11	Metro and Caltrans Officially Break Ground on ExpressLanes Project	Metro Media Release
7/1/11	Parking Tech Helping Big Cities Ease Congestion	Government Technology Solutions for State & Local Government (Govtech.com)
5/13/11	About Those Transponder Fees for the ExpressLanes Project	The Source Blog
5/13/11	Update: Regular Carpoolers Will Not Have to Pay to Use ExpressLanes	LA Streetsblog
5/11/11	ExpressLanes Transponders, Coming to a Store Near Youand to the AAA!	LA Streetsblog
May 2011 Issue	Moving in the City	Roads and Bridges Magazine
4/10/11	HOT Lanes Are Not a Solution to Traffic Woes	Daily Trojan
4/4/11	Reminder: ExpressLanes Meeting Tonight to Discuss Adams Blvd, Improvements	The Source Blog
3/24/11	Metro's Freeway Projects Mean Better Transportation For Everyone	Everything Long Beach.com
3/21/11	Metro's Highway Program Ramps Up for Big Year	The Source Blog
3/17/11	Streetfilms v. Local News on Congestion Pricing	LA Streetsblog
3/17/11	If LA Freeways Aren't Free: Is Letting Solo Drivers Pay to Use the Carpool Lanes Undemocratic? Maybe, But it Could Also Ease LA Traffic. Let's Try it Out.	LA Times Editorial
3/15/11	Dueling Answers to Freeway Congestion	CityWatch
3/15/11	Media, Congress Members, Running Another ExpressLanes Mis-Information Campaign	Streetsblog LA
3/14/11	Both Sides of Congressional Aisle Hate Metro Congestion Pricing Plan	Curbed LA
3/13/11	Toll-Lane Project Faces Renewed Opposition in Congress	LA Times
3/12/11	Plan to Let Solo Drivers Pay Tolls to Use 10, 110 Freeway Carpool Lanes Opposed	LA Times Blog

### Cumulative Media Articles

ļ

Date	Article	Publication or Blog
3/3/11	LA Carpool Lanes to Open for Solo Drivers - In 2012, Drivers Can Choose to Pay More to Save Time on the Freeway	NBC Los Angeles.com
3/3/11	Car-Pool Lanes for Solo Drivers? Fee System Coming to L.A.	The Orange County Register
2/25/11	Highs and Lows for Electric Vehicle Companies, and How to Buy Into the Carpool Lane	Technology Review
2/25/11	LA To Charge a Toll For Driving Solo In HOV Lanes With New ExpressLanes	Autoblog Green
2/25/11	Solo Drivers in Los Angeles Will Soon Be Allowed To Drive In Carpool Lanes For a Fee	TechCrunch
2/25/11	ACS to Operate New Los Angeles HOT "ExpreseLanes" System	Traffic Technology Today.com
2/23/11	To Curb Congestion, Los Angeles Rolls Out Dynamic Electric Toll Booths	Smart Planet
2/23/11	Xerox Unit Setting up Calif. Tollway	Hartford Business.com
2/23/11	ACS, A Xerox Company, to Keep Los Angeles Drivers Moving with Electric Toll Collection for New ExpressLanes	ACS, A Xerox Company, Media Release
2/22/11	Metro Plans to Remove Adams Blvd. Sidewalks New My Figueroa	LA Streetsblog
2/15/11	ExpressPark Hits Bump When Bids Come In Over Budget	Blogdowntown.com
2/1/11	O.C. Toll Roads His By Recession; Would you Pay for a Faster Commute?	LA Times Blog
2/1/11	Recession Slows Use of Orange County's Toll Roads	LA Times
1/12/11	ExpressLanes Project Picks Contractor	The Source Blog
12/16/10	The Truth About HOT Lanes	The Infrastructurist
12/1/10	ExpressPark Aims to Give Smarts to Downtown's Parking Spots	Blogdowntown.com
11/22/10	What a Difference Two Years Makes. Warm Reception for Congestion Pricing in the San Gabriel Valley	LA Streetsblog
11/16/10	MTA Considers More Freeway Toll Lanes to Reduce Congestion	LA Times
11/16/10	Paying to Use Those Carpool Lanes	Long Beach Press- Telegram
11/16/10	Our View: Taking the Free From Our Freeways	San Gabriel Valley Tribune

Date	Article	Publication or Blog
11/16/10	57, 10 Freeways List As Candidates for Toll Lanes	San Gabriel Valley Tribune
11/15/10	Some Like it HOT: Metro Studying More Roads for Congestion Pricing	LA Streetsblog
11/15/10	MTA Considering More Freeway Toll Lanes To Reduce Congestion	LA Times
11/15/10	Will HOV Lanes Be Converted to Congestion Pricing Toll Lanes? Read the Study	The Source Blog
9/22/10	Metro Breaks Ground on New State-of-the-Art Transit Facility at the El Monte Station	Metro Media Release
9/22/10	Construction Begins on \$45 Million El Monte Bus Station	Pasadena Star-News
9/21/10	Busiest Transit Center West of Chicago Expands	Metro Media Advisory
9/15/10	New Temporary El Monte Bus Terminal Begin Operations	Mid Valley News Online
9/9/10	New Temporary El Monte Bus Terminal to Being Operations on Sunday, September 12	Metro Media Release
9/9/10	New Temporary El Monte Bus Terminal Begins Operations on Sunday	The Source, Metro's Blog
8/22/10	LA Program Aims to Make Parking Easier	LA Times
2/8/10	HOT Lanes Project Draft EIR/EA Available for Public Review	Caltrans News Release
12/9/09	Silver Line Launches Sunday, Ready to Take You to the HOT Lane	Curbed LA
7/24/09	MTA Changes Course, Opening Carpool Lanes to Solo Drivers – For a Fee	LA Times
7/23/09	LA Transportation Officials Approve Letting Solo Drivers Pay a Toll to Use Carpool Lanes	LA Times
7/23/09	10 & 100 Freeways to Get Express Toll Lanes in 2010	Laist
7/23/09	Metro Board Approves Toll Rates for Freeway ExpressLanes as Part of Congestion Reduction Demonstration Project	Metro Media Release
7/23/09	MTA Board Approves Toll Rates for 10, 110 Freeways	Pasadena Star News
7/19/09	Coming Soon: Fast Lanes for the Rich	Daily Breeze Op Ed
7/2/09	Sign On To Metro's Next Chat and Ask Questions About ExpressLanes, Toll and Other Congestion Reduction Strategies	Metro Media Release

Cumulativ	re media Articies	
Date	Article	Publication or Blog
6/28/09	Harbor Area Neighborhood Councils Form Alliance	Daily Breeze
6/26/09	Express Lanes Coming To Our County	LBPost.com
6/22/09	Congestion Pricing: More Heat Than Light	CityWatchLA.com
6/15/09	Congestion Pricing – The Only Thing That Works	LA Times Op Ed
6/14/09	Letters to the Editor: Divisions on Toll Lanes	LA Times
6/13/09	For Whom The Toll Benefits	LA Times Op Ed
6/12/09	Metro Response to LA Times' Tim Rutten Column on Congestion Reduction Demonstration Project	Metro Media Release
6/10/09	Congestion Pricing – A Slippery Slope to Toll Roads	LA Times Op Ed
6/9/09	Fashioning Faster Freeways	Daily Breeze
6/9/09	A Pagar En Las Vias	La Opinion
6/9/09	Congestion Pricing Considered	LA Times
6/9/09	Solo Drivers Would Pay to Use Carpool Lanes	Orange County Register
6/8/09	MTA Mulling Solo Harbor Freeway Carpool Lane Use – For a Fee	Daily Breeze
6/8/09	LA County Considers Toll Charges on Two Freeways	LA Times
6/8/09	Would You Pay \$1.40/Mile to Use the Carpool Lane Solo?	LAist
6/8/09	Metro to Hold Series of Community Public Hearings on Proposed Tolling Prices for Freeway ExpressLanes as Part of Congestion Reduction Demonstration Project	Metro Media Release
6/8/09	Toll Roads	Socalnews.com
6/8/09	MTA Details Toll Lane Plans for 10 and 110 Freeways	Whittier Daily News, San Gabriel Valley Tribune, and Pasadena Star News
6/5/09	Metro and Caltrans Officials to Hold Media Briefing on Status of I-10 and I-110 Freeway ExpressLanes Congestion Reduction Demonstration Project	Metro Media Advisory

Date	Article	Publication or Blog
8/26/08	Road Sage; Pricing May Not Hurt the Poor	LA Times
7/9/08	Road Sage; Congestion Pricing Plan May Switch Routes	LA Times
6/10/08	Road Sage; Leaders Try to Stall Toll Lanes	LA Times
5/3/08	The Way To Go; Freeway Toll Lanes Aren't an Experiment – They're Proven Congestion Busters	LA Times Op Ed
4/29/08	Not-So-Free ways; Toll Lanes Are One Answer to Our Traffic Problems. But the MTA Might Have Taken a Better Route	LA Times Op Ed
4/26/08	Diamond Lanes for the Rich	LA Times Op Ed
4/24/08	U.S. Offers Funds for Toll Lanes; MTA Will Weigh Congestion Pricing on Parts of 10 and 210, But Fees to use Freeways Remain Controversial	LA Times
4/14/08	Road Sage; Tolls on Freeways a Tough Sell	LA Times

## Cumulative Media Broadcasts

Date	Broadcast	Media Outlet
Date	Eyewitness News at 4:30 am, 5:00 am, 6:00 am,	
7/25/2012	11:00 am, 11:30 am, 4:30 pm, 5:00 pm, & 5:30 pm	KABC Channel 7
7/25/2012	Today in LA	KNBC Channel 4
7/25/2012	News – Air Talk	KPCC 89.3
6/8/2012	Morning Broadcast	Univision
6/7/2012	Reporter's Notebook: Downtown LA Tests Adjustable Rate Parking	KCRW – Which Way,
6/5/2012	WSBT News at 5:30	WSBT (CBS) – South Bend, IN
6/5/2012	Story on Metro ExpressLanes Caltrans Museum Exhibit	KTTV-TV (FOX) Channel 11
6/4/2012	Tolls to Let Drivers Buy Their Way Into the Carpool Lanes	NBCLA
6/4/2012	Caltrans to Offer Solo Drivers Premium Access to Carpool Lanes	CBS Los Angeles
6/4/2012	5:11:46 AM	KABC-AM Radio
6/4/2012	12:05:19	KNX-AM 10.70
6/4/2012	8:08:09	KNX-AM 10.70
7/7/11	Pat Morrison: Life is a Highway, I Wanna Ride it All Night Long	KPCC-FM, 89.3 Los Angeles
7/7/11	The California Report: Los Angeles Congestion Pricing	KQED
7/6/11	Fox 11 Morning News at 6:00 am	KTTV-TV (FOX) Channel 11
7/6/11	Larry Mantle's Air Talk	KPCC-FM, 89.3 Los Angeles
7/6/11	Today in LA at 5:00 am and 6:00 am	KNBC-TV Channel 4
7/6/11	CBS 2 News at 11:00 am, Local Cut-In, and 6:00 pm	KCBS-TV Channel 2
7/6/11	KCAL 9 News at Noon, 3:00 pm, and 10:00 pm	KCAL-TV Channel 9
7/6/11	Eyewitness News at 11 am	KABC-TV Channel 7
3/14/11	Plan Would Let Solo Drivers Pay to Use 10, 110 Carpool Lanes	KTLA News
2/24/11	ExpressLanes-A "HOT" Topic! ACS Discusses "High Occupancy Toll" Lanes	Blogtalkradio/Xerox Real Business Radio
6/8/09	The John and Ken Show	KFI-AM 640
6/8/09	Tom Haule/Linda Nunez and KNX 1070 Newsradio	KNX-AM 1070 Newsradio

Date	Broadcast	Media Outlet
6/8/09	CBS 2 News	KCBS-TV Channel 2
6/8/09	Today in LA and Channel 4 News Nightside	KNBC-TV Channel 4
6/8/09	Eyewitness News at 5:30 am, 6:00 am, and 6:00 pm	KABC-TV Channel 7
6/8/09	KCAL 9 News at 12:00 noon, 3:00 pm and 4:00 pm	KCAL-TV Channel 9
6/8/09	Fox News at 11:00 am	KCOP-TV Channel 13
6/9/09	Today in LA at 5:30 am and 6:00 am	KNBC-TV Channel 4
6/9/09	KTLA News at 6:00 am, 9:00 am, Morning News, 1:00 pm, and Prime News at 10:00 pm	KTLA-TV Channel 5
6/9/09	Fox 11 Morning News at 5:00 am and 6:00 am	KTTV-TV Channel 11
6/9/09	Fox 11 Morning News at 6:00 am	KTTV-TV Fox Channel
6/10/09	Today in LA	KNBC-TV Channel 4

## Cumulative Media Broadcasts

A REAL PROPERTY.

# APPENDICES

# COST AND BUDGET TERMINOLOGY

ADOPTED BUDGET: The Approved Project Budget as established by Metro Board of Directors at the time it authorizes Construction Project Management Division to commence full design and construction of the project (Project Adoption).

CURRENT FORECAST: Evaluation of costs to go combined with actual expenditures.

COMMITMENTS: The total of actual contract awards, executed change orders or amendments, approved work orders of Master Cooperative Agreements, offers accepted for purchase of real estate, and other Metro actions which have been spent or result in the obligation of specific expenditures at a future time. Also includes commitments reported by other agencies.

EXPENDITURES: The total dollar amount of funds expended by Metro for contractor or consultant invoices, third party invoices, staff salaries, real estate and other expenses that is reported in Metro's Financial Information System (FIS and expenditures reported by other agencies.

## August 2012

## Metro LA CRD (ExpressLanes) Program Monthly Project Status Report

A. A. C. MOURT S. M. S. M. M. S. M. S. S.

## APPENDIX

# LIST OF ACRONYMS

# APPENDIX

# LIST OF ACRONYMS (Continued)

HOT	High Occupancy Toll
HOV	High Occupancy Vehicle
IFB	Invitation for Bid
IPO	Integrated Project Office
ITS	Intelligent Transportation Systems
LA	Los Angeles
LABOE	Los Angeles Bureau of Engineering
LACFCD	Los Angeles Bureau of Engineering
LADOT	Los Angeles County Flood Control District
LADVW	Los Angeles Department of Transportation
LADWP	Los Angeles Department of Public Works
LADWP	Los Angeles Department of Water and Power
LARTMC	Los Angeles Regional Transportation Management Center
LFAT	Local Field Acceptance Test
LNTP	Limited Notice To Proceed
LONP	Letter Of No Prejudice
LOP	Life of Project
MCA	Master Cooperative Agreement
METRO	Los Angeles County Metropolitan Transportation Authority
MIS	Major Investment Study
MOT	Maintenance of Traffic
MOU MPSR MVDS MVP MVD N/A NEPA NHS NOA NTE NTP NTSC P6 PC PE PIP PM PMA PMP P&P PMA PMP P&P PR PS&E	Memorandum of Understanding Monthly Project Status Report Microwave Vehicle Detection System Maintenance Vehicle Pullouts Metropolitan Water District Not Applicable National Environmental Protection Act National Highway System Notice of Award Not to Exceed Notice To Proceed National Television System Committee Primavera Project Planner® (scheduling software) Project Control Preliminary Engineering Project Implementation Plan Project Manager Project Management Assistance Project Management Plan Policies & Procedures Project Report Plans, Specs & Engineering

# APPENDIX

# LIST OF ACRONYMS (Continued)

PSR	Project Study Report
QA	Quality Assurance
QAR	Quality Assurance Report
QC	Quality Control
QPSR	Quarterly Project Status Report
RFC	Request For Change or Released for Construction (based on context)
RFP	Request For Proposal
RMS	Ramp Metering Systems
ROM	Rough Order of Magnitude
ROW	Right-Of-Way
SIT	System Integration Testing
RSTP	Regional Surface Transportation Program
RWQCB	Regional Water Quality Control Board
SAFETEA-	Safe, Accountable, Flexible, Efficient Transportation Equity Act: A Legacy for
LU-	Users
SCE	Southern California Edison
SEMP	Systems Engineering Management Plan
SONET	Synchronous Optical Network
SOV	Single Occupant Vehicle
SOW	Statement Of Work
SP	Special Provision
TBD	To Be Determined
TCRP	Traffic Congestion Relief Program
TMS/CS	Traffic Monitoring Stations/Count Stations
TPM	Transportation Management Plan
UPS	Uninterrupted Power Supply
USDOT	United States Department of Transportation
VE	Value Engineering
WBS	Work Breakdown Structure
WP	Work Package