ExpressLanes



METRO LA CRD (ExpressLanes) PROGRAM

MONTHLY PROJECT STATUS REPORT

THE PREPARATION OF THIS DOCUMENT HAS BEEN FINANCED IN PART THROUGH A GRANT FROM THE U. S. DEPARTMENT OF TRANSPORTATION, FEDERAL TRANSIT ADMINISTRATION (FTA).

TABLE OF CONTENTS

	Page No
Program Overview & Status	1-6
Management Issues	7-14
Program Status	
Program Scope	15-18
Schedule	
o Key Milestones Six-Month Lookahead	19
o Program Summary Schedule	20
o Critical Path Narrative	21-24
Program Cost Status/Financial Grant Status	25-30
Staffing	31
Real Estate	32
Environmental	33
Community/Media Relations	34
Quality Assurance	35
Safety	35
Third Party	36-40
Contract Status/Construction Photographs	41-47
Chronology of Events	48-49
"Go Live" Deployment Schedule	50
LA CRD Pre-Deployment Data Collection	51-68
Appendices	69-72

PROGRAM OVERVIEW & STATUS

Metro, Caltrans, and other mobility partners are working together to develop a package of solutions that will increase traffic flow and provide better travel options on I-10 and I-110 in Los Angeles County. ExpressLanes is a one-year demonstration program that will test innovations to improve existing transportation systems in three sub-regions: the San Gabriel Valley, Central Los Angeles and the South Bay Cities. These three sub-regions represent nearly 50 percent of both population and employment in LA County.

The Program Goal is to improve mobility and provide congestion relief on I-10 and I-110 corridors through the introduction of congestion pricing by converting High Occupancy Vehicle (HOV) lanes to High Occupancy Toll (HOT) lanes, improvement of transit service and other alternatives to driving, improvements to transit facilities, and the implementation of an intelligent parking management system in downtown Los Angeles.

This program offers improved transportation options and a choice for drivers of single occupant vehicles (SOV) to pay to travel in a high occupancy lane. The minimum toll per mile is \$0.25 and the maximum toll per mile is \$1.40. The general purpose lanes will not be tolled. An additional aim of the program is to foster incentives for sustainable change that creates travel time savings, increased trip reliability, cost savings, improves air quality and effectively manages our current roadway network.

The federal grant name for this Program is the Los Angeles County Congestion Reduction Demonstration (LA CRD). It is estimated that more than 2,400 construction-related jobs will be generated by this program.

PROGRAM MANAGEMENT

Staff continues to work with Caltrans to address potential issues of conflict which may arise as a result of work they are currently performing related to the I-10 Rehab Project and other contractors working for Caltrans on the I-110 and I-10 Freeways. Staff is reviewing existing contracts and their status in order to manage any risk to our ExpressLanes program. **Based upon percent expended, the Program is 47.3 % complete**.

TOLL INFRASTRUCTURE AND FREEWAY/ROADWAY IMPROVEMENTS

This element has completed the Environmental and Preliminary Design phases. Caltrans is the lead agency for the NEPA and CEQA Environmental Documents. On April 28, 2010, the Final EIR/FONSI for the I-10 and I-110 HOT Lanes was approved. On May 14, 2010 the Environmental Assessment was approved. Upon concurrence from FHWA, the Design-Build-Operate-Maintain (DBOM) RFP was released on June 7, 2010. Five addenda were issued to the RFP. Three proposals were received on August 31, 2010. The DBOM Contract was awarded to Atkinson Contractors, LP on December 16, 2010. The Notice to Proceed (NTP) was given to the contractor on January 11, 2011. During June 2011 the DBOM contractor submitted the Final Design Documents for the I-110 ExpressLanes. The groundbreaking ceremony for the start of construction of the ExpressLanes was held July 6th at 9:00 am at the Harbor Gateway Transit Center. Construction for the sign foundations started in early August on the I-110 freeway and started in late September on the I-10 freeway.

Staff continues to work with FTA/FHWA partners regarding the need for a schedule extension to ensure all roadway and tolling installations are completed prior to opening the HOT Lanes. *A joint letter of concurrence by FHWA and FTA is anticipated February 2012.* Due to the high risk posed by the ongoing work being performed by the Caltrans I-10 Rehab contractor on the I-10 corridor, Metro is in discussions with FHWA to have the I-110 tolling operation open before the I-10 tolling operation.

The projected start of revenue operations on the I-110 Hot Lanes is October 2012 and the projected date for the start of revenue operations on the I-10 Hot Lanes is February 2013.

DBOM contractor continues to drill and install CIDH pile foundations for toll signs on I-10 and has completed all CIDH pile foundations for signs along I-110 and I-105. Additionally, they are working on all of the various elements needed to start installing sign poles. Other work includes installation of new barrier walls, repair and new drainage installation and placement of new PCC along I-10 and I-110. DBOM Contractor is continuing installation of 72SMFO fiber line along I-110. They have been progressing in a manner as to maintain schedule needs. Atkinson continues to coordinate with Metro Green Line and ROC in order not to impact any train schedules and work safely in and around all tracks while installing the toll sign elements along I-105.

New signs and poles are being installed on I-110 Freeway. DBOM Contractor is continuing with power drop installations along the I-10 and I-110 corridors. There are 2 design packages still outstanding awaiting AFC-3 and 5A.

Factory Acceptance Tests (FAT) for the Back Office was successfully completed in Germantown, Maryland in January 2012.

Bridge widening design at Adams has experienced long delays due to Caltrans and LADOT unable to agree on the surface lane configuration. Metro was able to resolve the issues at Adams Blvd. between LADOT and Caltrans to reach a path forward. This has created a risk to the project schedule and the project will use some of the schedule contingency to avoid impacts to the project completion date.

Metro has requested Caltrans to issue to Caltrans' I-10 Rehab Contractor the Change Order (CCO), covering striping on the general purpose lanes on the I-10 Freeway so it will match the final striping to be installed by the DBOM contractor. This work is critical to allow ExpressLanes Project to progress its communication work required for toll signs to be constructed on the outside shoulder. Caltrans in delaying the issuing of this CCO to the I-10 Rehab Contractor has created delays to the ExpressLanes Project. Metro is assessing these schedule impacts and developing mitigation strategies.

Construction of the pedestrian bridge crossing the I-110 Freeway at Adams Blvd. has started.

Project Study Report (PSR): Adams Blvd. Figueroa St. HOV/HOT Lane Flyover – Metro and Caltrans executed a funding agreement on April 27, 2011 for Caltrans to perform a PSR and complete the environmental work for an extension of the I-110 HOV/HOT lanes from their current terminus at Adams Blvd. Caltrans held a kickoff meeting June 7th where the PSR was scheduled to be completed in April 2012 and the environmental work was to be completed in September 2013. However, in July Caltrans was informed by the Governor's office that it cannot perform any reimbursable work until November. Work started again in October and is back on schedule for a PSR/PID completion date of *June 2012*. To maintain the original schedule, the Scope of Work was revised to move some of the PSR/PID work to the PAED Phase.

TRANSIT SERVICE IMPROVEMENTS

59 new clean-fuel buses will be operated to support the demonstration program. Metro continues to operate its new Silver Line service connecting passengers to the El Monte and Artesia Transit Centers. Phase I of the enhanced Silver Line service (increased frequencies for AM peak) began on the Harbor Transitway portion of the Silver Line June 26, 2011. For the month of January, the Silver Line Harbor Transitway (Phase I) weekday boardings total was 3,796 which represents a 37.39% increase in ridership since the Phase I service changes in June 2011. For the month of January the combined Harbor Transitway and El Monte Busway Silver Line weekday boardings total was 10,601 which represents a 60.31% increase in ridership since the Silver Line started service in December 2009. For weekday service in January, the Silver Line had an On-Time performance of 82.1%.

All of our municipal transit partners – Gardena, Foothill and Torrance have placed the order for their buses. Gardena has received its 2 buses and has completed the Post Delivery Inspection (PDI) process. In June, all bike racks for the buses were procured and in August all bike racks were installed on the two buses (and all bus fleet) and were in service August 22, 2011. All 12 NABI 42 ft. CNG buses for Foothill Transit have been procured and accepted into their fleet. Torrance Transit met with New Flyer and decided to cancel its order for hybrid buses, due to the propulsion company declaring Chapter 11 bankruptcy. New CNG buses have been ordered and arrived in October 2011. Foothill, Gardena and Torrance are in the process of preparing their grant applications for their operating subsidies.

Municipal operators will deploy their buses upon opening day of the ExpressLanes. For Gardena and Torrance this will be October 2012 and for Foothill Transit this will be February 2013.

LADOT completed the signal design plans of 19 intersections in February 2010. Due to changes in the ARRA project construction scope, the project was redesigned to continue the interconnect link to the ATSAC Center. As a result, all bids were cancelled April 20, 2011. Preliminary conduit path investigation into ATSAC Control Center completed in May 2011. Project re-design was completed November 2011. The bid package was completed

December 6, 2011 and bids were received on January 18, 2012. If the Board of Public Works awards the contract by February 29, 2012 and issues a Notice to Proceed by mid-March, and barring any other unforeseen conditions, construction is scheduled for completion June 2012. Staff is working with LADOT to complete the project in June 2012 as it is now on the Critical Path.

TRANSIT FACILITY IMPROVEMENTS

El Monte Transit Center – Completed construction for Contract C0934R for Demo, Repave and Lighting Installation over the former Old Transportation Bldg. Completed construction at Power Chevrolet; Completed demolition of the Metro Transportation Building and completed paving at the site. Contract C0959 for the temporary terminal was awarded to S.H.E. for \$657K with NTP issued April 20, 2010; construction was completed on September 3rd and the transition to the temporary terminal took place in early September. Contract for \$39 million was awarded on June 18, 2010 to KPRS Construction Services, Inc. Notice to Proceed was issued 8/13/2010. A formal groundbreaking ceremony for the new El Monte Transit Center was held on September 22, 2010. Demolition of existing bus facility commenced on October 8, 2010 and was completed in November 2010. In November during initial excavation of the north roadway and former station area, contaminated soil impacted with lead and total petroleum hydrocarbons (TPH) was discovered. Additional soil investigation has identified significant contamination which increased the project budget by more than \$6 million. (The \$6 million overrun was funded by a reallocation of funding from the Patasouras Plaza Project). Metro issued a change order for a 99 calendar day time extension to KPRS to address the soils handling delay impacts. North Access Road construction was completed in February 2011 which will allow for the smoother flow of bus operations into the Temporary Terminal. The excavation and contaminated soils handling is complete with final cost impacts under evaluation. In August 2011, utility stubouts were completed. In October activities continued for station walls, column construction and foundation pours. Station construction completion is projected to be August 2012 with the Temporary Terminal restoration projected to be October 2012. The LOP budget for the El Monte Station increased to \$60.1 million. *Through January* 2012, construction activities were completed for the main electrical service with SCE, and remain ongoing for station walls, column construction, ramps, upper deck construction and foundation pours. All upper decks will be completed by February 2012, and the building steel will start erection in February 2012. Construction is still projected to be completed in August 2012.

Patsaouras Plaza – Received Caltrans approval of PR/PSR in May. 100% Advanced Conceptual Engineering was completed in September 2010. The Board approved additional funding as well as a new State of Good Repair federal grant to complete the Patsaouras Plaza Project for a Life of Project Budget of \$16.8 million and separated the LOP budget of Patsaouras Plaza from the LOP budget for the El Monte Station project as approved at the October 2011 Metro Board Meeting. In November staff re-engaged all consultant staff including traffic, geotechnical, and design engineers and started the process of revising the preliminary engineering package and preparing the project for advertisement. Staff will work to refine and revise the preliminary engineering package to mitigate risk item such as traffic plans, foundation plans, geotechnical conditions and coordination with the ExpressLanes Project.

In January 2012, tasks included issuing a task order for geotechnical and utility studies, initiation of advanced traffic studies, negotiation of the Caltrans Cooperative

Agreement, and revisions of the 100% ACE package. The contracting methodology is still under consideration and the goal is to advertise a contract by April 2012. NEPA approval is anticipated in February 2012. The contract is scheduled to be awarded June 2012 and construction is scheduled for completion Summer 2014.

Harbor Transitway – This project will have at least 5 procurements. The low bid at \$547K was awarded to Minco Construction for the Harbor Gateway Law Enforcement substation & CCTVs with NTP issued March 2010 and construction was completed in October 2010. The low bid at \$443K was awarded to Lime Inc. for the Station lighting & UPS with NTP issued June 2010. Construction was completed in December 2010. Contract of \$912,500 for the sound enclosure was awarded to low bidder, Peterson Chase, on August 18, 2010. NTP was issued in October 2010. Project completion has been delayed because the sound enclosure design was rejected by Caltrans and the Contractor had to re-design the project. Design concepts for mounting sound panels in stairwells has been approved by Caltrans. Panels will be ordered as soon as formal approval from Caltrans is received. Project forecasted for completion July 2012. For the bus stop cutouts, the low bid of \$235,000 was awarded to RC Becker in March 2011 and NTP was provided on April 15, 2011. Construction for bus stop cutouts was completed in August 2011. CCTV Contract C0986 price bids have been received. Contract award was anticipated in late January 2012 but has been re-scheduled to early February with NTP still planned for February 2012. Substantial completion anticipated for July 2012. To date, project expenditures and encumbrances to date are well within the Project LOP.

Pomona Metrolink Station – In May 2010, 143 new parking spaces were opened for use east of the existing parking spaces. Construction of the temporary platform to board passengers on Main Track 2 (MT-2) traveling toward San Bernardino was completed and put into Service on June 20, 2010. In December 2010 the contractor completed widening of the platform and construction of the new east entrance. The platform was accepted for beneficial occupancy and put into service on December 15, 2010, along with the new east entrance with new

pedestrian crossings. The MOU milestone of completion (beneficial occupancy) by December 30, 2010 was achieved. The last progress payment has been processed and paid by SCRRA. The closeout book has been completed and submitted to SCRRA's Contracts Dept. The contractor has requested release of the remaining retention. Project close out completed in July 2011.

DEMAND-BASED PARKING PRICING (EXPRESSPARK)

On August 31, 2010, Caltrans approved the E-76 for the PE 2 Phase of ExpressPark. Two qualified proposals were received on December 17, 2010. Because both proposals received exceeded the project budget, LADOT prepared additional guidance and a revised scope to be sent to the proposers. LADOT's Evaluation Panel completed its work on April 6, 2011, and recommended that ACS State & Local Solutions be selected as the prime contractor for ExpressPark. The second proposer filed a protest. The formal protest of the contractor selection process was withdrawn on May 20, 2011.

LADOT Board of Transportation Commissioners approved the ExpressPark contractor selection and forwarded their report to the Mayor and the CAO on June 9, 2011. The CAO's report was submitted for review on July 29th to the City Council. On August 12, 2011, the L.A. City Council unanimously approved the CAO report, authorizing LADOT to execute the contract with ACS for the implementation of the ExpressPark Intelligent Parking Management Project. Also, the City Council provided LADOT the authority to adjust on-street parking meter rates in the ExpressPark project area. On September 29, 2011, the City of Los Angeles executed the contract with ACS State and Local Solutions, Inc. for the implementation of the ExpressPark Intelligent Parking Management Program. It should be noted that the project has been separated into three phases. The date for ExpressPark to be fully operational (October 2012) will not impact the start of the Demo Evaluation Period. ExpressPark will support Phase I of the demand-based pricing no later than May 2012. It will be expanded to support Phase II no later than July 2012 and Phase III no later than November 2012, which is consistent with RFP requirements. Phase I will use the baseline data to refine base hourly rates to influence demand. Phase II will build on the demand balance from Phase I and will identify peak periods and establish hourly rates by the time of day. Phase III will adjust rates per block in select areas in real-time based on current demand. During January, the programming for Merge, the parking management system, was ramped up. Six of eleven "Sprints" have been completed and tested. On-street vehicle sensors were installed. There are now over 3,000 sensors installed with approximately 2,500 left to install. Conversion of the single-spaced meters to the latest generation of Card and Coin meters is almost complete. There are now over 5,000 meters installed with less than 500 remaining to be installed. There were no significant changes to the project schedule in January. It is anticipated that all of the single-space meters will be installed and accepted by mid-March.

MANAGEMENT ISSUES

Concern No. 1: Program Risk Register

Status/Action The Risk Register was updated in August to reflect the issues raised during the last quarter. *An updated Risk register will be issued in March 2012.*

Concern No. 2: Tolling Agreement

Status/Action Tolling agreement with USDOT has not been finalized. Revised draft language from USDOT was reviewed by Metro and Caltrans in June. Anticipate execution of the agreement by the end of March 2012.

Concern No. 3: LADOT – TPS Work Progress

Status/Action Project assumed completion of ARRA TPS-ATSAC Communications System Rehabilitation, which was supposed to provide interconnect capacity for transit signal priority. Due to changes in the ARRA project construction scope, the project must be redesigned to continue the interconnect link to the ATSAC Center. The bids have been cancelled and the project will be redesigned. Project re-design was completed November 2011. The bid package was completed December 6, 2011 and were received on January 18, 2012. If the Board of Public Works awards the contract by February 29, 2012 and issues a Notice to Proceed by mid-March, and barring any other unforeseen conditions, construction is scheduled for completion July 2012. Staff is working with LADOT to complete the project in June 2012 as it is now on the Critical Path.

Concern No. 4: Caltrans Has Various Construction Contracts on the I-10 and I-110 Freeway That May Impact the ExpressLanes Project

Status/Action Caltrans has various contractors working on I-10 and I-110 Freeway that may impact construction work and revenue operations for the DBOM Contract. Metro is coordinating closely with Caltrans to eliminate any impacts that these Caltrans Contracts may have on the ExpressLanes Project. Due to some cancellations of lane closures by Caltrans, some delays to ExpressLanes schedule have been experienced. Metro is developing schedule mitigation strategies to ensure the project completion is not impacted.

Concern No. 5: ExpressLanes Project Work Adjacent to SCRRA on I-10

Status/Action Metro and DBOM Contractor are continuing coordination with SCRRA's staff to ensure Metrolink operation and ExpressLanes Project work is not impacted. Meetings and close coordination with SCRRA are taking place to eliminate any potential conflicts that the ExpressLanes Project construction may have on SCRRA's operation along the I-10 Freeway.

Concern No. 6: Electrical Power Connections for the Express Toll Lanes Signs Along the I-10 and I-110 Freeways

Status/Action Metro and the DBOM Contractor are working closely with DWP and SCE to finalize all power connections for the various Express Lanes Toll Signs and equipment. Most of the power connections have already been designed and good construction progress is being made with DWP and SCE to avoid any impacts to Project. *Metro is working closely with DWP to support ExpressLanes Project requirements. Similar effort is being undertaken with SCE's upper management to support ExpressLanes Project Schedule.*

Concern No. 7: Schedule Slippage by Caltrans I-10 Rehab Contractor Which Has The Potential of Impacting the ExpressLanes Project During the Construction Phase

Status/Action The schedule for Caltrans I-10 Rehab Contract has slipped further and is projected to complete in April 2012 or later. This has a serious potential impact to the construction schedule for the DBOM Contract for the ExpressLanes Project. Metro is working closely with Caltrans to minimize impacts to the ExpressLanes Project Schedule. Metro has taken the Lead in coordinating with all other projects working in and around our project. It is apparent the Rehab Contractor on the I-10 is several months behind schedule and this is creating Risk to the ExpressLanes Schedule, Metro has advised Caltrans of our concern. Metro has elevated the concerns to Caltrans upper Management. Problem remains.

Concern No. 8: Removal of Caltrans 12 Fiber Cable and Replacing it with 72 Fiber Cable Along the 110 Freeway

Status/Action A change order, CCO, has been issued to the DBOM Contractor to perform all extra work related to the replacement of the 12 fiber cable with a 72 fiber cable. Close coordination is taking place between Metro, Caltrans and the DBOM Contractor to advance this work without impacting the completion schedule. This work is now in progress.

Concern No. 9: Increased Traffic from LA Downtown to the Entrance of Express
Toll Lanes at Alameda After ExpressLanes Open to Revenue
Traffic

Status/Action PB, upon Metro's request, performed a traffic analysis of the existing intersection at Alameda and the El Monte Busway which is the entrance to the future I-10 ExpressLanes. Also discussions have been ongoing with LADOT to ensure that any increase in traffic at this location resulting from the opening of the ExpressLanes Project is properly handled without creating any traffic backup on Alameda. LADOT has responded to the PB Study. Metro ExpressLanes Team has met with LADOT. *Metro is performing additional vehicle counts to determine if any improvements are required to accommodate the additional traffic at this location.*

Concern No. 10: The ExpressLanes Schedule Extension Request

Status/Action CLOSED. Schedule extension request was submitted to FHWA and shows the I-110 ExpressLanes opening in October 2012 and the I-10 ExpressLanes opening up in February 2013. FHWA has responded agreeing to Metro's proposed dates.

Concern No. 11: Caltrans to Issue Change Order to Caltrans I-10 Rehab Contractor to Perform Final Striping on the General Purpose (GP) Lanes on I-10 Freeway to Conform to the Final Striping Configuration Required for the ExpressLanes Project

Status/Action Metro is coordinating this effort with Caltrans so this work can be completed as soon as possible. This striping needs to be in place so the DBOM Contractor can start follow on communication work required for the ExpressLanes Project. The delay by Caltrans in issuing the CCO to the I-10 Rehab Contractor has created delays to the DBOM Contract Schedule. Metro is developing schedule mitigation strategies to ensure the project completion date is not affected.

Concern No. 12: City of Los Angeles Department of Transportation (LADOT) and Bureau of Engineering (LABOE) to Provide Timely Reviews of the Designs for the Adams Blvd. Bridge Widening and the New Pedestrian Bridge at Adams Blvd. in Support of the ExpressLanes Project Schedule

Status/Action Metro is working with City of Los Angeles so that the City of Los Angeles provides the required support. *Metro is experiencing delays to the DBOM Contract due to the lack of City of Los Angeles support in reviewing and approving the various design submittals. Metro staff has elevated this issue to upper management.*

Concern No. 13: Modification of the Overhead Catenary System (OCS) at Adams and S. Flower Required for the Widening of the Adams Blvd. Bridge

Status/Action The ExpressLanes Project Team is working closely with Metro's Operations Department and the Expo Authority to perform the OCS modifications prior to Expo Line Revenue Operations Date to minimize construction impacts.

Concern No. 14: The Widening of the Adams Blvd. Bridge Requires Modifications at the Adams Blvd. and S. Flower Intersection on the Expo Line Rail Crossing. This Will Require a PUC Application and Approval

Status/Action The ExpressLanes Project Team *is* having ongoing discussions with PUC and an application has been submitted to ensure the ExpressLanes Project schedule is not impacted.

Concern No. 15: Timely Reviews and Resolution of Comments by Caltrans of the Various DBOM Contract Design Packages on the I-110 and the I-10 Freeways

Status/Action Metro is working closely with Caltrans IPO Project Coordinator and other Caltrans staff to ensure that the ExpressLanes Project Schedule is not impacted.

Concern No. 16: Caltrans Work Stoppage on Reimbursable Work for the I-110 Flyover PSR

Status/Action CLOSED: In July Caltrans was informed by the Governor's office that it cannot perform any reimbursable work until November. This may delay the completion of the PSR. Staff is working with Caltrans to determine if any schedule/scope adjustments can be made to get the PSR back on track for a **June 2012** completion.

Concern No. 17: Installation of ExpressLanes Tolling Signs Along the I-105 Freeway
Adjacent to the Metro Green Line may impact the ExpressLanes
Project Schedule and the Operation of the Metro Green Line

Status/Action ExpressLanes Project staff is working closely with the DBOM Contractor, Metro Green Line Operations staff and Caltrans to minimize impacts to the Metro Green Line Operations and mitigate any delays to the ExpressLanes Project Schedule.

Concern No. 18: Unanticipated Additional BMPs Requested by Caltrans to be Constructed by the ExpressLanes Project will Impact the ExpressLanes Project Schedule and Cost

Status/Action Metro staff is working closely with Caltrans to obtain a waiver from Caltrans in having to construct these additional Best Management Practices (BMPs) on the ExpressLanes Project which are unrelated to the Project Scope of Work.

Concern No. 19: Additional Drainage Requirements on I-110 Freeway North
of the I-105 Connector Will Be Required Due to the Future
Restriping of the Freeway to Create Transition Lanes. Drainage
Condition at This Location Does Not Meet Caltrans Standards

Status/Action The DBOM Contractor has completed the survey where the transition lanes are located and this area has drainage conditions that do not meet Caltrans standards. The DBOM Contractor has completed the design for drainage improvements to meet Caltrans standards. The change order for these drainage improvements was approved by the Metro Board at the January 2012 Meeting. Metro has issued a CCO to the DBOM Contractor.

Concern No. 20: SHPO Concerns with Patsaouras Plaza Project

Status/Action SHPO has expressed concerns about Metro's approach to monitoring archaeological finds during construction. Until SHPO signs off on the approach, NEPA clearance cannot be obtained from FTA. SHPO approval and NEPA clearance is expected *February* 2012.

Concern No. 21: Widening of Adams Blvd. Bridge to Accommodate an Additional Turn Lane For Vehicles Coming Off I-110 Off Ramp

Status/Action DBOM Contractor is trying to finalize design plans for the Adams Blvd. Bridge widening. However, various work that was done on this bridge in the past years including work by Expo Authority is impacting this design effort. Certain constraints imposed by Caltrans and LADOT on the proposed bridge widening work has caused a delay in completing the design. Metro is coordinating closely the design between DBOM Contractor, Caltrans and LADOT to mitigate impacts to the schedule. Delays to the DBOM Contractor's schedule have been incurred. Metro is planning on using the project schedule contingency to mitigate impacts to the completion date for the ExpressLanes Project.

Concern No. 22: Timing and Construction Coordination between ExpressLanes and Patsaouras Plaza

Status/Action Metro has engaged traffic consultants and performed a Constructability Study to determine the mitigation measures.

Concern No. 23: Patsaouras Plaza Cultural Resource Recovery Plan

Status/Action Coordinate with FTA, SHPO, and stakeholders to finalize plan.

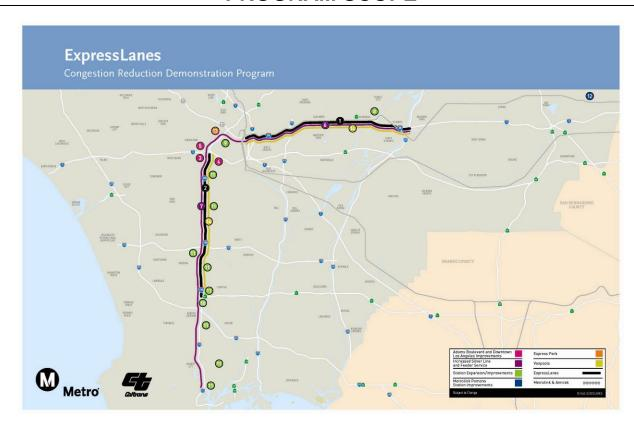
Concern No. 24: ExpressPark ACS has not Completed Contracts with all of its Subcontractors

Status/Action ACS expects to complete all subcontracts No Later Than December 31, 2011. LADOT is working with ACS to expedite this process. The Duncan subcontract has been signed and executed. **The Delcan Subcontract was executed in January 2012.** The subcontract with Crosstown <u>has</u> not been executed, but ACS does not anticipate any issues, the work that they will complete is later in the project schedule.

Concern No. 25: Successful Completion of Factory Acceptance Tests (FAT)

Status/Action *CLOSED.* The FAT demonstrates the functionality of the toll system. Delays in the completion of the FAT may impact schedule and/or cost. The DBOM Contractor is required to complete FAT for the roadside equipment and back office system. A significant risk materializes if FAT is not completed before equipment is installed in the field. In December, the roadside FAT was completed successfully, which will allow for physical equipment to be installed on the freeway. *In January 2012, the Back Office FAT was completed.*

PROGRAM SCOPE



Los Angeles County Metropolitan Transportation Authority and Caltrans have partnered with Foothill Transit, Gardena Municipal Bus Lines, Los Angeles Department of Transportation, Southern California Regional Rail Authority (Metrolink) and Torrance Transit, to develop a package of solutions to increase traffic flow and provide travel options on the I-10 and I-110 freeways in Los Angeles County. These solutions will be incorporated into a one-year demonstration that will test new technologies to improve the existing transportation system called ExpressLanes.

The program goal is to improve mobility and provide congestion relief on the I-10 and I-110 freeways through the introduction of congestion pricing by converting High Occupancy Vehicle (HOV) Lanes to High Occupancy Toll (HOT) Lanes, improvements to the transit service along the freeways, transit facility improvements, increased funding for vanpools and the introduction of an intelligent parking management program, called ExpressPark, in downtown Los Angeles.

This program offers improved transportation options and a choice for drivers of single occupant vehicles (SOV) to pay to travel in a high occupancy lane. The general purpose lanes will not be tolled. The aim of the program is to foster incentives for sustainable change that creates travel time savings, increased trip reliability, cost savings, improved air quality and effectively manages our current roadway network.

PROGRAM SCOPE (Contd)

The features of the ExpressLanes program include:

1) TOLL INFRASTRUCTURE AND FREEWAY/ROADWAY IMPROVEMENTS

- I-10 HOV Conversion to HOT Lanes (I-605 to Alameda St./Union Station) and I-110 HOV Conversion to HOT Lanes (Harbor Gateway Transit Center to Adams Blvd.) an electronic toll collection system will be constructed that includes toll infrastructure, changeable message and static signage, transponders, cameras, back-office administration and management, CHP enforcement, and incident management response.
- Add 2nd HOT Lane on I-10 (between I-605 and I-1710) a 2nd HOT lane will be added on the I-10 between I-605 and I-710 in both the eastbound and westbound directions. This will be accomplished by re-striping the existing enforcement zone buffer and minor roadway widening.
- Widen Adams Blvd. and Lane Modifications to Adams Blvd Off-Ramp —
 modifications at Adams Blvd. include re-configuration to include two dedicated left
 turn lanes and one dedicated right turn lane. Widening of Adams Blvd. will require
 the sidewalk to be taken to add an additional dedicated right turn in the westbound
 direction. To replace the sidewalk, a pedestrian over-crossing will be constructed
 over the I-110 freeway on the north side of Adams Blvd.
- Project Study Report (PSR): Adams Blvd.-Figueroa St. HOT Lane Flyover –
 funding will be provided to Caltrans to perform a PSR to identify alternatives to
 connect from the northbound I-110 HOT Lanes to Figueroa St. The PSR will be
 coordinated with the Harbor Freeway Cap Park Feasibility Study lead by the City of
 Los Angeles.

2) TRANSIT SERVICE IMPROVEMENTS

• Enhanced Silver Line BRT and Feeder Services – Funding will be provided to Metro for 41 new CNG buses to enhance service on the I-10 and I-110 and create a new dual-hub BRT. In addition, Foothill Transit will deploy 12 new buses, Gardena Transit will deploy 2 new gas-hybrid buses and Torrance Transit will deploy 4 new buses to improve additional commuter bus service on both the I-10 and I-110. During the 1-year Demonstration period, Foothill, Torrance and Gardena will also receive an operating subsidy for their expanded service. Metro enhanced Silver Line service will be implemented in two phases – Phase I in FY12 and Phase II in FY13. All enhanced Metro Silver Line service will be in place prior to the opening of the ExpressLanes. Municipal operators will deploy their buses upon opening day of the ExpressLanes. For Gardena and Torrance this will be October 2012 and for Foothill Transit this will be February 2013.

PROGRAM SCOPE (Contd)

- Transit Signal Priority in Downtown Los Angeles The LADOT will install bus signal priority technology on Figueroa St. between Wilshire Blvd. and Adams Blvd. (15 signals) and Flower St. between Wilshire Blvd. and Olympic Blvd. (5 signals) to enhance transit operations. This project will also extend the existing AM peak-period northbound bus-only lane on Figueroa St. to cover the PM peak-period.
- Vanpools Activities to support the formation of 100 new vanpools include marketing and vanpool start-up costs such as training community groups to form commuter vanpools and ensure that vanpools are created and retained, ridematching software, driver (or other empty seat subsidies), back-up driver training exams and parking lot leases.

3) TRANSIT FACILITY IMPROVEMENTS

- El Monte Transit Center Improvements a new 30-bay bus terminal will be constructed at the current El Monte Transit Center location to accommodate service improvements and expansion. This will add capacity for Metro's dual-hub BRT service and Foothill's Silver Streak service and will be LEED Gold Certified.
- Patsaouras Plaza Connector to the El Monte Busway the existing passenger boarding/alighting areas located at the corner of Alameda St. and the Busway entrance will be relocated to the south side of Patsouras Plaza to allow direct pedestrian access to the Plaza and Union Station.
- Harbor Transitway Park and Ride Improvements improvements will include enhanced signage, lighting and security at 8 Park and Ride lots. A Sherriff's Substation will be constructed at Harbor Gateway Transit Center. New bike lockers will be installed and bus stops will be re-located for lines 108 and 115 so that they are under the Slauson and Manchester Transitway stations. And at the 37th Street Station translucent and architectural sound attenuation panels will be installed to reduce noise levels for waiting customers on the Harbor Transitway. Design of the panels is based on noise testing and analyses conducted by noise experts, the architecture of the station and Caltrans requirements. Before and after noise data will be collected to evaluate whether or not additional sound attenuation projects are implemented in the future at other freeway adjacent stations.
- **Pomona Metrolink Station Expansion** this project consists of new pedestrian access improvements, 143 new parking spaces and the extension of the platform to accommodate additional rail cars at the Pomona (North) Metrolink Station that serves the San Bernardino Line. Operation of extended trains is projected to begin sometime in early 2011 on the San Bernardino Line.

PROGRAM SCOPE (Contd)

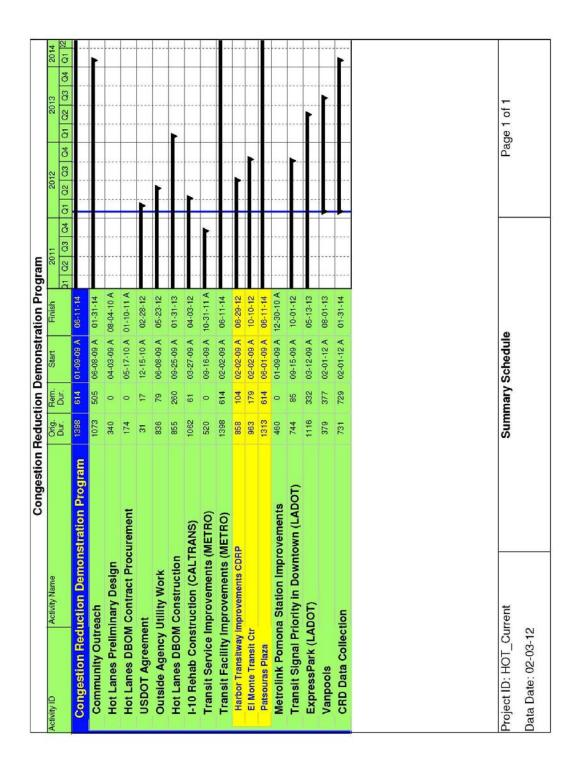
4) DEMAND-BASED PARKING PRICING

• ExpressPark – the LADOT will deploy new parking meter technology to 5,500 onstreet metered parking spaces in the Central Business District, Chinatown, Civic Center, East Downtown, Little Tokyo and Washington/Broadway. These new meters will charge demand-based parking rates depending on the time of day and length of stay. They will also provide alternative payment options (i.e. credit card, cell phone). In addition to the on-street meters, occupancy reporting systems will also be implemented for the major City-owned off-street parking facilities (approx 7,500). Real-time parking information for 13,000 public on- and off-street parking spaces will be provided through various media including: websites, mobile phones, and on-street dynamic message signs. The project will be implemented in three successive phases of demand-based pricing development. Phase I: Base Hourly Rate – using baseline data, the system will iteratively refine base hourly rate to influence demand. Phase II: Time of Day – Building upon the demand balance achieved in Phase I, the system will identify peak periods and establish hourly rates by time of day. Phase III: Adaptive – In select areas, the system will adjust rates per block in real-time based on current demand.

KEY MILESTONE SCHEDULE SIX-MONTH LOOKAHEAD

	Milestone Date	Jan-12	Feb-12	Mar-12	Apr-12	May-12	Jun-12
HOT Lane Project							
I-110 SB I-10 to I-105 Roadway Work	1/6/12A						
Factory Acceptance Test	1/20/12A	Ŏ					
I-110 SB I-105 to 182nd St Roadway Work	1/23/12A	Ō					
I-10 Electrical/Communication Approval For Construction	1/31/12A	Ô					
Adams Boulvard Approval For Construction	02/10/12		0				
I-10 EB I-710 to I-605 Roadway Work	02/22/12		Ö				
I-110 SB I-105 to 182nd St Electrical/Communication	03/12/12			0			
I-110 NB I-105 to I-10 Civil Construction	03/15/12			Ŏ			
I-10 EB I-710 to I-605 Electrical/Communication	03/22/12			Ö			
I-110 NB 182nd St to I-105 Electrical/Communication	03/28/12			Ö			
I-110 SB I-10 to I-105 Electrical/Communication	03/29/12			Ô			
I-110 NB I-105 to I-10 Electrical/Communication	04/20/12				0		
I-110 NB 182nd St to I-105 Civil Construction	04/27/12						
I-10 WB I-605 to I-710 Electrical/Communication	05/02/12						
I-10 WB I-710 to Alameda Electrical/Communication	05/14/12					Ö	
I-10 EB Alameda to I-710 Electrical/Communication	05/15/12					Ŏ	
Option 1: I-105	06/15/12						0
Installation Test	06/22/12						0
Transit Facilities Improvement							
Harbor Transit Way Improvement							
C0986 CCTV Contract Award	1/22/12A						
37th Sta Pilot Installation Sound Enclosure	04/30/12				0		
El Monte Transit Center						<u> </u>	
Pour Slab on Grade	1/25/12A						
Street Level Beams & P/T Slabs	02/08/12		0				
Build Mechanical & Electrical Room	02/13/12		0				
Pour Ramp Slab	03/08/12			0			
Pour Delay Strips	03/22/12			0			
Install Fabric Canopy	04/10/12				0		
Install Permanent Stairs	05/04/12					0	
Deliver & Set MEP Equipment	05/04/12					0	
Set Elevator Equipment	06/08/12						0
D. S.J. Francistons	06/12/12						0
Build Escalators		·					
Pastouras Plaza					_		
	03/15/12			M _{Metro}			
Pastouras Plaza Advertise DB Contract - PP	03/15/12 Build Constructor	rs 🛆		d Parties A		ministration	

PROGRAM SUMMARY SCHEDULE



CRITICAL PATH NARRATIVE

ExpressLanes Project

The Critical Path of the HOT Lanes DBOM contract runs through the Toll Implementation design/procurement/test related activities. The schedule assumes a one month end-to-end testing period for each of the corridors, following installation of the Toll Operation Service Center and two months of integrated test period for the entire system following the corridor-wide testing. Our design consultants have confirmed that those durations are adequate for the testing activities.

Staff continues to work with FTA/FHWA partners regarding the need for a schedule extension to ensure all roadway and tolling installations are completed prior to opening the Hot Lanes. Due to the high risk posed by the ongoing work being performed by the Caltrans I-10 Rehab contractor on the I-10 corridor, Metro is in discussions with FHWA to have the I-110 tolling operation open before the I-10 tolling operation. The projected date for the opening of the I-110 Hot Lanes is October 2012 and the I-10 Hot Lanes is February 2013.

DBOM contractor continues to drill and install CIDH pile foundations for toll signs on I-10 and has completed all CIDH pile foundations for signs along I-110 and I-105. Additionally, they are working on all of the various elements needed to start installing sign poles. Other work includes installation of new barrier walls, repair and new drainage installation and placement of new PCC along I-10 and I-110. DBOM Contractor is continuing installation of 72SMFO fiber line along I-110. They have been progressing in a manner as to maintain schedule needs. Atkinson continues to coordinate with Metro Green Line and ROC in order not to impact any train schedules and work safely in and around all tracks while installing the toll sign elements along I-105.

New signs and poles are being installed on I-110 Freeway. DBOM Contractor is continuing with power drop installations along the I-10 and I-110 corridors. There are 2 design packages still outstanding awaiting AFC- 3 and 5A.

Factory Acceptance Tests (FAT) for the Back Office was successfully completed in Germantown, Maryland in January 2012.

Bridge widening design at Adams has experienced long delays due to Caltrans and LADOT unable to agree on the surface lane configuration. Metro was able to resolve the issues at Adams Blvd. between LADOT and Caltrans to reach a path forward. This has created a risk to the project schedule and the project will use some of the schedule contingency to avoid impacts to the project completion date.

Metro has requested Caltrans to issue to Caltrans' I-10 Rehab Contractor the Change Order (CCO) covering striping on the general purpose lanes on the I-10 Freeway so it will match the final striping to be installed by the DBOM contractor.

CRITICAL PATH NARRATIVE (Contd)

This work is critical to allow ExpressLanes Project to progress its communication work required for toll signs to be constructed on the outside shoulder. Caltrans in delaying the issuing of this CCO to the I-10 Rehab Contractor has created delays to the ExpressLanes Project. Metro is assessing these schedule impacts and developing mitigation strategies.

Construction of the pedestrian bridge crossing the I-110 Freeway at Adams Blvd. has started.

I-10 Rehab Construction

Caltrans I-10 Rehab contractor (Atkinson) provided Metro a schedule update, which shows the project completing April of 2012.

Transit Service Improvement

Foothill and Gardena Transit – No changes to the critical path.

Torrance Transit – Bus delivery will be delayed due to Chapter 11 declaration by hybrid engine manufacturer. Bus order placed on hold pending resolution of Chapter 11 reorganization. New Flyer offered an alternative bus replacement model which is currently being evaluated by Torrance. Torrance Transit has met with New Flyer and decided to cancel its order for hybrid buses, due to the propulsion company declaring Chapter 11 bankruptcy, and instead purchase CNG buses. On April 19, 2011 the Torrance City Council approved a purchase order with New Flyer for the purchase of the buses. The buses have been ordered and arrived in October 2011.

Transit Facility Improvements

El Monte Transit Center – Current contractor schedule shows the substantial completion date is September 2012. The sustained delays to critical activities on construction schedule was caused by the contaminated soil found during excavation and excessive rain days in December over the (5) rain delay days in the Baseline schedule. The Patsaouras Plaza Project was separated from the El Monte Station LOP at the October Metro Board Meeting. The LOP budget will be \$16.8 million for Patsaouras Plaza and the LOP budget for El Monte Station is increased to \$60.1 million. Through January 2012, construction activities were completed for the main electrical service with SCE, and construction and foundation pours. All upper decks will be completed by February 2012, and the building steel will start erection in February 2012.

Pastaouras Plaza – Due to several factors: funding shortfall and potential construction schedule impacts to the ExpressLanes. Staff will present a Recovery Plan to the Board with a formal action in October. Staff obtained additional Federal funding to complete the Patsaouras Plaza Project for a Life of Project Budget of \$16.8 million and will separate Patsaouras Plaza from the El Monte Station Project as approved at the October 2011 Metro Board Meeting. In January 2012 tasks included issuing a task order for geotechnical and utility studies, initiation of advanced traffic studies, negotiation of

CRITICAL PATH NARRATIVE (Contd)

the Caltrans Cooperative agreement, and revisions of the 100% ACE Package. The contracting methodology is still under consideration and the goal is to advertise a contract by March 2012. The contract will be awarded June 2012. Construction is scheduled for completion **Summer** 2014.

Harbor Transitway – Project completion has been delayed because the sound enclosure design was rejected by Caltrans and the Contractor must re-design the project. Caltrans has indicated it will take 4-6 weeks to review the re-design. To mitigate the delay, staff has requested additional support from the Metro Third Party Administration to work with Caltrans to accelerate their review and Metro procurement staff is working with the Contractor to accelerate their re-design. Design issues have been resolved on the sound barrier, project now forecasted to complete April 2012. For the bus stop cutouts, the low bid of \$235,000 was awarded to RC Becker in March 2011 and NTP was provided on April 15, 2011. Construction for bus stop cutouts was completed in August 2011. CCTV Contract C0986 price bids have been received. Contract award was anticipated in late January 2012 but has been rescheduled for early February. NTP is planned for February 2012 with substantial completion anticipated for July 2012. To date, project expenditures and encumbrances are well within the Project LOP.

Metrolink Pomona Station

The project is complete.

<u>Transit Signal Priority in Downtown</u>

The original completion date of December 31, 2010 was moved to August 31, 2011 due to a prolonged review process for the E-76 Authorization to Proceed with Construction and due to LADOT internal reorganization which resulted in Project Management being transferred to another group. Project assumed completion of ARRA TPS-ATSAC Communications System Rehabilitation, which was supposed to provide interconnect capacity for transit signal priority. Due to changes in the ARRA project construction scope, the project must be redesigned to continue the interconnect link to the ATSAC Center. The bids have been cancelled and the project was redesigned November 2011. The bid package was completed December 6, 2011 and 18 bids were opened January 18, 2012. If the Board of Public Works awards the contract by February 29, 2012 and issues a Notice to Proceed by Mid-March, and barring any other unforeseen conditions, construction is scheduled for completion June 2012. Staff is working with LADOT to complete the project in June 2012 as it is now on the Critical Path.

ExpressPark Project

LADOT's Evaluation Panel completed its work on April 6, 2011, and recommended that ACS State & Local Solutions be selected as the prime contractor for ExpressPark. The second proposer filed a protest. The formal protest of the contractor selection process was withdrawn on May 20, 2011. LADOT Board of Transportation Commissioners approved the ExpressPark contractor selection and forwarded their report to the Mayor

CRITICAL PATH NARRATIVE (Contd)

and the CAO on June 9, 2011. On August 12, 2011, the L.A. City Council unanimously approved the CAO report, authorizing LADOT to execute the contract with ACS for the implementation of the ExpressPark Intelligent Parking Management Project. Also, the City Council provided LADOT the authority to adjust on-street parking meter rates in the ExpressPark project area. It should be noted that the project has been separated into three phases. The date for the ExpressPark to be fully operational (October 2012) will not impact the start of the Demo Evaluation Period. ExpressPark will support Phase I of the demand-based pricing no later than May 2012. It will be expanded to support Phase II no later than July 2012 and Phase III no later than November 2012, which is consistent with RFP requirements. Phase I will use the baseline data to refine base hourly rates to influence demand. Phase II will build on the demand balance from Phase I and will identify peak periods and establish hourly rates by the time of day. Phase III will adjust rates per block in select areas in real-time based on current demand. During January, the programming for Merge, the parking management system, was ramped up. Six of eleven "Sprints" have been completed and tested. On-street vehicle sensors were installed. There are now over 3,000 sensors installed with approximately 2,500 left to install. Conversion of the single-spaced meters to the latest generation of Card and Coin meters is almost complete. There are now over 5,000 meters installed with less than 500 remaining to be installed. There were no significant changes to the project schedule in January. It is anticipated that all of the single-space meters will be installed and accepted by mid-March.

PROGRAM COST STATUS

METRO CONSTRUCTION MANAGEMENT DIVISION

PERIOD ENDING: JANUARY 2012

DULLARS										
	PROJECT		ADOPTED BUDGET	CURRE	NT FORECAST	COM	MITMENTS*	EXPEND	BUDGET / FORECAST	
	1100251	NOTES	ADOL 125 BODGE.	PERIOD	TO DATE	PERIOD	TO DATE	PERIOD	TO DATE	VARIANCE
CP 201059 - PROCURE	E 41 BUSES		27,214,617	٠	27,214,617	•	27,214,617	•	27,214,617	
CP 202286 - EL MONT	E TRANSIT CENTER	4	60,106,000		60,106,000	47,222	53,074,189	2,444,829	33,627,462	
CP 202287 - HARBOR	TRANSITWAY IMPROVEMENTS		3,850,000	-	3,850,000	6,904	2,967,734	6,904	2,010,523	
CP 202317 - PATSOUR	RAS PLAZA CONNECTOR	4	16,803,000	-	16,803,000	3,034	1,776,038	6,502	1,484,106	
CP 210115 - BIKE LOC	KERS		101,012	-	101,012		101,012	-	101,012	
CP 210120 - TOLLTEC	HNOLOGY & ROADWAY IMPROVEMENTS	1	120,635,000	•	120,635,000	865,644	92,784,358	507,033	53,130,762	
	METRO & CALTRANS TOTAL		228,709,629	-	228,709,629	922,803	177,917,947	2,965,268	117,568,482	
	OTHER AGENCIES OR OTHER METRO COSTS:									
METROLINK	POMONA METROLINK STATION - INC. PARKING	5	10,815,476		10,815,476		10,815,476		10,815,476	
METRO	OPERATING SUBSIDY FOR DEMO		6,300,000		6,300,000	-	-	-	-	
METRO	I-110 Adams Flyover PSR - METRO:	3	7,840,790		7,840,790	-	-	4,342	4,342	
FOOTHILL TRANSIT	PROCURE 12 BUSES		7,500,000	-	7,500,000	-	7,305,825	-	7,305,825	
FOOTHILL TRANSIT	OPERATING SUBSIDY FOR DEMO		4,000,000	-	4,000,000	-	-	-	-	
TORRANCE TRANSIT	PROCURE 4 BUSES		2,800,000	-	2,800,000		2,800,000	-	-	
TORRANCE TRANSIT	OPERATING SUBSIDY FOR DEMO		1,200,000	-	1,200,000	-	-	-		
GARDENA TRANSIT	PROCURE 2 BUSES		1,200,000	-	1,200,000	-	1,200,000	-	1,129,584	
GARDENA TRANSIT	OPERATING SUBSIDY FOR DEMO		677,736	-	677,736	-	-	-		
LADOT	TRANSIT SIGNAL PRIORITY		1,025,912	-	1,025,912	-	439,649	-	439,649	
METRO	FACILITY O&M			-	-	-	-	-	-	
METRO	VANPOOLS		400,000	-	400,000	-	-	-	-	
LADOT	EXPRESSPARK		18,500,000	-	18,500,000	139,508	557,375	236,819	314,622	
	OTHER AGENCIES OR OTHER METRO COSTS:		62,259,914	•	62,259,914	139,508	23,118,325	241,161	20,009,498	
	TOTAL CRD PROGRAM:	2	290,969,543	-	290,969,543	1,062,311	201,036,272	3,206,429	137,577,979	

NOTE 1: \$120.6M ADOPTED BUDGET DOES NOT INCLUDE O&M COSTS FOR FIRST YEAR DEMONSTRATION.

NOTE 2: ADOPTED BUDGET OF APPROXIMATELY \$369.2M IS THE \$331.6M BUDGET BOARD APPROVED IN DEC-10 PLUS PARTNER LOCAL MATCH AND OTHER NON-CRD FUNDS TO BE USED IN CRD PROGRAM.

NOTE 3: FUNDED BY ISTEA EARMARK AND LOCAL MATCH

NOTE 4: METRO BOARD REPORT AUTHORIZED TO SPLIT EL MONTE TRANSIT CENTER AND PATSOURAS PLAZA CONNECTOR INTO TWO SEPERATE PROJECTS IN OCTOBER, 2011.

NOTE 5: RECONCILIATION IS IN PROGRESS FOR THE EXPENDITURES FOR METROLINK.

NOTE: EXPENDITURES ARE CUMULATIVE THROUGH DECEMBER 31, 2011. CP 202001 - UNION DIVISION, HAS BEEN REMOVED FROM THE CRD PROGRAM.

CONGESTION REDUCTION DEMONSTRATION PROGRAM

STATUS OF FUNDS BY SOURCE AS OF DECEMBER 31, 2011

		(A)	(B)	(C)	(D)	(E)	(E/B+C)	(F)	(F/B+C)		(G)	(G/B+C)	
	Or	riginal Budget	Total Funds Anticipated	Add'It Funds Anticipated	Total Funds Available	Commitme	nts	Expenditu	res	Billed to Fundin		g Source	
						\$	%	\$	%		\$	%	
Federal - Section 5309 (1)	\$	210,600,000	\$ -	\$ -	\$ -	\$		\$ -		\$	-		
Federal - Section 5307 (2)	\$	-	\$ 83,516,000	\$ -	\$ 77,636,999	\$ 82,186,934	98.4%	\$ 63,518,621	76.1%	\$	61,495,922	73.6%	
Cities' match to Section 5307 (2)	\$	-	\$ 2,256,000	\$ -	\$ 2,256,000	\$ 2,257,793	100%	\$ 1,719,710	76.2%	\$	1,719,710	76.2%	
Federal - CMAQ (transferred from 5307)	\$	-	\$ 76,400,000	\$ -	\$ 76,158,521	\$ 46,903,746	61.4%	\$ 7,250,150	9.5%	\$	975,038	1.3%	
Federal - CMAQ	\$	-	\$ -	\$ 18,300,000	\$ 6,000,000	\$ -	0.0%	\$ -	0.0%	\$	-	0.0%	
Federal - Section 5309 State of Good Repair	\$	-	\$ -	\$ -	\$ -	\$ -		\$ -		\$	-		
Federal - Section 5308 Clean Fuel	\$	-	\$ -	\$	\$ -	\$ -		\$ -		\$	-		
Federal - Section 5309 Livability Initiative	\$	-	\$ -	\$ 9,679,000	-	\$ -	0.0%	 -	0.0%		-	0.0%	
Other agencies' Federal Funds	\$	-	\$ -	\$ 9,732,591	\$ 9,732,591	\$ 3,459,959	35.6%	\$ 3,463,432	35.6%	\$	3,459,959	35.6%	
State - Prop 1B SLPP (3) (5) (6)	\$	-	\$ 10,550,000	\$ 9,450,000	\$ 20,000,000	\$ 20,000,000	100.0%	\$ 20,000,000	100.0%	\$	10,473,180	52.4%	
State - Prop 1B Transit	\$	-	\$ -	\$ -	\$ -	\$ -		\$ -		\$	-		
Local - Measure R 35% (5)	\$	-	\$ 3,586,931	\$ -	\$ 3,586,931	\$ 3,586,931	100%	\$ 3,586,931	100.0%	\$	3,586,931	100%	
Local - Prop C 40% (5)	\$	-	\$ 13,025,069	\$ -	\$ 13,025,069	\$ 12,611,718	96.8%	\$ 8,527,723	65.5%	\$	8,022,048	61.6%	
Local - Prop C 25% (5)	\$	-	\$ 18,905,000	\$ 12,573,158	\$ 30,355,000	\$ 26,848,922	85.3%	\$ 26,573,895	84.4%	\$	17,046,064	54.2%	
Local - Prop C 10% (5)	\$	-	\$ 1,120,000	\$ -	\$ 1,120,001	\$ 1,120,001	100.0%	\$ 1,120,001	100.0%	\$	1,120,001	100.0%	
Local- Capital Projects Repayment (5)	\$		\$ 1,241,000	\$ -	\$ 1,241,000	\$	0.0%	\$	0.0%	\$	-	0.0%	
Local - SAFE (4)	\$	-	\$ -	\$ 4,039,000	\$ -	\$ -	0.0%	\$ -	0.0%	\$	-	0.0%	
Othe Local funds ⁽⁷⁾	\$	-	\$ -	\$ 6,776,629	\$ -	\$ -	0.0%	\$ -	0.0%	\$	-	0.0%	
Other agencies' contribution	\$	-	\$ -	\$ 9,819,165	9,374,165	2,060,269	21.0%	\$ 1,817,516	18.5%	\$	1,787,563	18.2%	
TOTALS	\$	210,600,000	\$ 210,600,000	\$ 80,369,542	\$ 250,486,277	\$ 201,036,273		\$ 137,577,979		\$	109,686,417		

Notes:

⁽¹⁾ Section 5309 original award of \$210.6m was obligated in full for Metro's Preventive Maintenance activities. A combination of Section 5307 and local funds were allocated to the CRD Program to replace the Section 5309 funds.

⁽²⁾ Metro allocated 100% 5307 federal funds to the cities. In return, the cities provided match by reducing their allocated funds and exchanging with their own local funds. Balance of unallocated federal funds are available to the cities for other purposes.

⁽³⁾ SLPP = State and Local Partnership Program

⁽⁴⁾ SAFE = Service Authority for Freeway Emergencies

⁽⁵⁾ Represent a series of Metro' internal funds exchanges between projects to swap Section 5307 funds for local funds.

⁽⁶⁾ We are working with Caltrans to develop a process to bill the SLPP grant . Therefore, the reimbursement of our expenditures has been slowed. We expect to catch up in the next few months.

Other Local Funds will be identified in the Metro Adopted Fiscal Year Budget of the year the expense is budgeted.

Division 13 was removed from the LA CRD program.

CONGESTION REDUCTION DEMONSTRATION PROGRAM

STATUS OF FUNDS BY PROJECT AS OF DECEMBER 31, 2011

	FUNI	OING SC	OURCES (Funds A	nticipated)							
PROJECT							Federal - CMAQ					
		deral -	Federal -		Cities' Match to	0	(Transferred from	Stat	e - Prop 1B		Non CRD	
	Secti	on 5309	530	07	Section 5307		5307)		SLPP	Local Funds	Funds	Total
Metro			A		В		С		D	E	F	
PROCUREMENT 41 BUSES	\$	-	\$ 22,5	88,132	\$	-	\$ -	\$	-	\$ 4,626,485	\$ -	\$ 27,214,617
DIVISION 13	\$	-	\$	-	\$	-	\$ -	\$	-	\$ -	\$ -	\$ -
EL MONTE TRANSIT CENTER	\$	-		386,636	\$	-	\$ -	\$	-	\$ 10,851,736	\$ 6,367,629	\$ 60,106,000
PATSAOURAS PLAZA IMPROVEMENTS	\$	-	\$ 1,2	200,000	\$	-	\$ -	\$	-	\$ 300,000	\$ 15,303,000	\$ 16,803,000
HARBOR TRANSITWAY IMPROVEMENTS	\$	-		080,080	\$	-	\$ -	\$	-	\$ 770,000	\$ -	\$ 3,850,000
BIKE LOCKERS (El Monte, Artesia)	\$	-	\$	37,232	\$	-	\$ -	\$	-	\$ 63,780	\$ -	\$ 101,012
TOLL TECHNOLOGY & ROADWAY IMPROVEMENTS (Express Lanes)	\$	-	\$	-	\$	-	\$ 60,400,000	\$ '	10,550,000	\$ 20,146,000	\$ 29,539,000	\$ 120,635,000
Metro Tota	I \$	-	\$ 69,7	792,000	\$	-	\$ 60,400,000	\$	10,550,000	\$ 36,758,000	\$ 51,209,628	\$ 228,709,628
Other Agencies/Other Metro Costs												
METORLINK - Pomona Station (Including Parking)	\$	-	\$ 4,4	180,000	\$	-	\$ -	\$	-	\$ 1,120,000	\$ 5,215,476	\$ 10,815,476
METRO - Operating Subsidy for Demo	\$	-	\$	-	\$	-	\$ -	\$	-	\$ -	\$ 6,300,000	\$ 6,300,000
METRO - I-110 Adams Flyover (PSR)	\$	-	\$	-	\$	-	\$ -	\$	-	\$ -	\$ 7,840,790	\$ 7,840,790
FOOTHILL TRANSIT - Procure 12 Buses	\$	-	\$ 6,0	000,800	\$ 1,492,00	0	\$ -	\$	-	\$ -	\$ -	\$ 7,500,000
FOOTHILL TRANSIT - Operating Subsidy For Demo	\$	-	\$	-	\$	-	\$ -	\$	-	\$ -	\$ 4,000,000	\$ 4,000,000
TORRANCE Transit - Procure 4 Buses	\$	-	\$ 2,2	276,000	\$ 524,00	0	\$ -	\$	-	\$ -	\$ -	\$ 2,800,000
TORRANCE Transit - Operating Subsidy For Demo	\$	-	\$	-	\$	-	\$ -	\$	-	\$ -	\$ 1,200,000	\$ 1,200,000
GARDENA Transit - Procure 4 Buses	\$	-	\$ 9	960,000	\$ 240,00	0	\$ -	\$		\$ -	\$ -	\$ 1,200,000
GARDENA Transit - Operating Subsidy For Demo	\$	-	\$	-	\$	-	\$ -	\$	-	\$ -	\$ 677,736	\$ 677,736
LADOT - Transit Signal Priority	\$	-	\$	-	\$	-	\$ 1,000,000	\$		\$ -	\$ 25,912	\$ 1,025,912
METRO - Vanpools	\$	-	\$	-	\$	-	\$ -	\$	-	\$ -	\$ 400,000	\$ 400,000
LADOT - Express Park	\$	-	\$	-	\$	-	\$ 15,000,000	\$	-	\$ -	\$ 3,500,000	\$ 18,500,000
Other Agencies/Other Metro Costs Tota		-			\$ 2,256,00		\$ 16,000,000	\$	-	\$ 1,120,000	\$ 29,159,914	\$ 62,259,914
TOTAL FUNDS ANTICIPATED	\$	-	\$ 83,5	16,000	\$ 2,256,00	0	\$ 76,400,000	\$	10,550,000	\$ 37,878,000	\$ 80,369,542	\$ 290,969,542

Note: columns A+B+C+D+E sum up to \$210,600,000. The Non-CRD funds are beyond the \$210.6 million.

Division 13 was removed from the LA CRD program.

	FUN	DING SO	UR	CES (Expendi	ture	es)								
DDO IECT							г	ederal - CMAQ						
PROJECT	г.	deral -	Гол	doral Coation	C	ition! Matab to			Ctata Dran 1D			lon CRD		
			rec	deral - Section		ities' Match to	(11)	ansferred from		Land Franks				T-4-1
Metro	Sect	ion 5309		5307	- 2	Section 5307		5307)	SLPP	Local Funds		Funds		Total
PROCUREMENT 41 BUSES	l ¢		\$	22,588,132	¢		\$		¢	\$ 4,626,485	¢		¢	27,214,617
DIVISION 13	4	-	9	22,300,132	4	-	4		•	\$ 4,020,400	φ.	-	\$	27,214,017
EL MONTE TRANSIT CENTER	4	-	\$	26.901.970	φ.	-	¢.		•	\$ 6.725.492	4		¢	33.627.462
PATSAOURAS PLAZA IMPROVEMENTS	4	-	4	1,187,170		-	\$		• -	\$ 0,725,492		143	\$	1,484,106
HARBOR TRANSITWAY IMPROVEMENTS	4	-	\$	1,608,419		-	¢.		•	\$ 402.105		143	¢	2.010.523
BIKE LOCKERS (El Monte, Artesia)	4	-	4	37.232		-	\$		• -	\$ 63.780		-	¢	101.012
TOLL TECHNOLOGY & ROADWAY IMPROVEMENTS (Express Lanes)	¢	-	\$	31,232	¢.		\$	6.557.878	\$ 10.550.000	\$ 26.572.884		9.450.000	\$	53,130,762
Metro Tota	II ¢	_	\$	52,322,923	φ		\$		\$ 10,550,000	,. ,	_	, ,	•	117,568,482
Other Agencies/Other Metro Costs	II D		9	32,322,923	Þ		Þ	0,337,676	\$ 10,550,000	\$ 38,687,538	Þ	9,430,143	à	117,300,402
METORLINK - Pomona Station (Including Parking)	¢		\$	4,479,999	¢	-	¢		\$ -	\$ 1.120.001	\$	5,215,476	\$	10,815,476
METRO - Operating Subsidy for Demo	4	-	4	4,417,777	¢.	-	¢.		•	\$ 1,120,001 ¢	\$	3,213,470	¢	10,013,470
METRO - Operating Subsidy for Defino METRO - I-110 Adams Flyover (PSR)	4	-	4	•	4	-	¢	•	•	\$ 868	-	3,473	¢	4,341
FOOTHILL TRANSIT - Procure 12 Buses	4	-	4	5,812,032	Φ	1,493,793	φ.		•	\$ 000	φ.	3,473	\$	7,305,825
FOOTHILL TRANSIT - Produce 12 Buses FOOTHILL TRANSIT - Operating Subsidy For Demo	4	-	¢	3,012,032	¢	1,493,793	¢	•	• -	\$ -	4	-	¢	7,303,623
TORRANCE Transit - Procure 4 Buses	¢		¢		¢		¢		\$ -	\$ -	¢		¢	
TORRANCE Transit - Procure 4 bases TORRANCE Transit - Operating Subsidy For Demo	¢	_	¢	_	¢	_	¢	_	•	¢ -	¢	-	¢	_
GARDENA Transit - Procure 4 Buses	¢		¢	903,667	¢	225.917	¢		\$ -	\$ -	¢		¢	1,129,584
GARDENA Transit - Procure 4 buses GARDENA Transit - Operating Subsidy For Demo	¢		¢	703,007	¢	223,717	¢		•	\$ -	\$		¢	1,127,304
LADOT - Transit Signal Priority	\$		\$		\$		\$	413,737	\$.	\$ -	\$	25,912	Š	439,649
METRO - Vanpools	\$		\$		\$		\$		\$ -	\$ -	\$	20,712	Š	-137,047
LADOT - Express Park	ŝ		\$	_	\$	_	\$	278,535	*	\$ -	\$	36,087	\$	314,622
Other Agencies/Other Metro Costs Tota	1 \$		\$	11,195,698	\$	1.719.710	\$	692,272		\$ 1.120.869	\$	5,280,948	\$	20,009,497
TOTAL EXPENDITURE			\$	63,518,621	Ψ		\$	7,250,150		\$ 39,808,408			\$	137,577,979

PROGRAM COST ANALYSIS

Adopted Budget

The Adopted Budget reflects removal of Division 13 budget resulting in an adjusted CRD Program Budget of \$291 million.

Current Forecast

The Current Forecast of approximately \$291 million remains the same as the Adopted Budget.

Commitments

The Commitments increased by \$1,062,000 this period primarily for Metro staff charges, and purchase orders for materials and services for El Monte, ExpressLanes and LADOT ExpressPark.

Expenditures

Expenditures increased by \$3.2 million this period primarily for expenditures for design/build invoices for El Monte, ExpressLanes and LADOT ExpressPark, design and construction management consulting, and Metro staff labor charges. The \$137.6 million in Project Expenditures to date represent 47.3% of the program budget of \$291 million.

STATUS OF FUNDS ANTICIPATED

FEDERAL CMAQ:

Transit Signal Priority (LADOT): \$856,796 of CMAQ funds are available for drawdown. Express Park (LADOT): \$15,000,000 of CMAQ funds are available for drawdown. ExpressLanes (Metro): \$25.762M of CMAQ funds are available for drawdown. A second request for \$41.238M in CMAQ funding was approved April 25, 2011. A total of \$67 million in CMAQ is available for drawdown. A third request of \$2.498 million for the operating funds *will be made in February 2012*.

FEDERAL FTA 5307:

Metro Bus Procurement: An FTA grant application of \$23.572M (CA-90-Y716) was awarded on July 2, 2009. Funds are available for drawdown.

Metro Bus Operations – In June a request was submitted to FHWA to transfer \$3,801,124 in CMAQ funds to FTA (CA-95-X099).

El Monte Transit Center: An FTA grant application of \$2.160M (CA-90-Y716) was awarded on July 2, 2009. Funds are available for drawdown.

Patsaouras Connector: An FTA grant application of \$1.2M (CA-90-Y716) was awarded on July 2, 2009. Funds are available for drawdown.

Harbor Transitway Improvements: An FTA grant application of \$2.0M (CA-90-Y716) was awarded on July 2, 2009. Funds are available for drawdown.

Bus Procurement and Operations (Other Agencies):

Foothill Transit: A grant application for \$7.5M (CA-90-Y797) has been approved and funds are available for drawdown.

Torrance Transit: A grant application for \$2.6M (CA-90-Y715) has been approved and funds are available for drawdown.

Gardena Transit: A grant application for \$960K (CA-90-Y707) has been approved and funds are available for drawdown.

Metrolink: A grant application for \$5.26M (CA-90-Y777) was approved in September 2010 and funds are available for drawdown. A separate grant for \$339K (CA-90-Y840) has been approved and funds are available for drawdown.

Metro Bus Operations: An FTA grant application of \$3.8M (CA-95-X099) for Metro Silver Line operations was submitted to FTA in October 2011.

FEDERAL FTA 5309:

Patsaouras Connector: An FTA grant award was announced in the amount of \$9.7 million on October 17, 2011.

STATE SLPP:

ExpressLanes (Metro): The CTC rather than approving a \$20M allocation in SLPP Funds approved a \$20M Letter of No Prejudice (LONP) at the September 2010 CTC Meeting. Per the Metro Board approval in August 2010, the use of Local Funds (PC25)

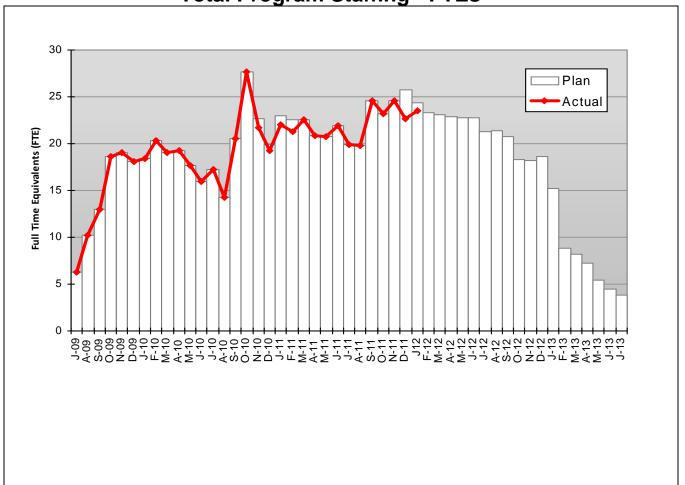
STATUS OF FUNDS ANTICIPATED (Contd)

will be the fund source for the LONP. At its January 2011 Meeting, the CTC approved the \$20 million in SLPP funds so there is no further need for the LONP. The State will reimburse Metro for any funds that were expended prior to the allocation of the funds in January 2011.

ADAMS FLYOVER PSR ISTEA FUNDS:

\$4,104,000 of ISTEA funds was approved in December 2010. A second request for \$2,127,000 was approved by FHWA in February 2011. A third request for \$41,632 was approved by FHWA in March 2011. The full amount of \$6,272,632 in ISTEA funds have been approved and are available for drawdown.

STAFFING STATUS Total Program Staffing - FTEs



Total Program Staffing

Staffing Plan was revised reflecting the separation of Division 13 staffing from the CRD Program.

REAL ESTATE STATUS

- The Hot Lanes Project will be built entirely within existing Caltrans ROW, no additional project ROW will be required.
- No additional ROW is required for any of the remaining projects.

REAL ESTATE STATUS TO DATE

Number of Parcels	Required	In Appraisal Process	Appraisal Process Complete	Offer Made	Closing	Acquired	Turned Over to Contractor
This Period	0	0	0	0	0	0	0
Last Period	0	0	0	0	0	0	0

ENVIRONMENTAL STATUS

There are seven (7) projects that require environmental approval. The status of each is as follows:

- I-10 and I-110 HOV Conversion to HOT Lanes EIR/EA. NEPA approved May 2010. CEQA approved June 2010.
- Harbor Transitway Improvements Listed Categorical Exclusion/Exemption, no approval required.
- El Monte Transit Center Improvements Categorical Exclusion (NEPA)/Categorical Exemption (CEQA). Submitted September 2009. NEPA approved November 2009. CEQA approved December 2009.
- Patsaouras Plaza Connector Categorical Exclusion (NEPA)/Categorical Exemption (CEQA). NEPA and CEQA approvals are pending. NEPA and CEQA approvals are anticipated by February 2012.
- Transit Signal Priority Categorical Exclusion (NEPA)/Categorical Exemption (CEQA). NEPA and CEQA approved September 2009.
- ExpressPark Categorical Exclusion (NEPA)/Categorical Exemption (CEQA).
 NEPA and CEQA approved October 2009.
- Pomona Metrolink Station Improvements Categorical Exclusion (NEPA)/Statutory Exemption (CEQA). NEPA and CEQA submitted November 2007. CE approved July 2010.

COMMUNITY/MEDIA RELATIONS STATUS

During the month of January 2012 outreach briefings were provided to staff of federal, state and local elected officials at the Metro Quarterly Legislative Briefing, and to stakeholders at the Hollywood Studio District, Greater Griffith Park, and Hollywood Hills West Neighborhood Councils, Southern California ACT Annual Meeting, and Transportation Research Board Poster Session.

The total of 258 program briefings were held between April 25, 2008 and January 31, 2012 as follows:

- Program stakeholder briefings, technical advisory group meetings, live web chats, and community workshops: 185
- Construction mitigation briefings: 4
- Legislative briefings: 43
- Corridor Advisory Group meetings: 14
- Public hearings: 8
- Information tables: 4

A total of 25 construction notices were distributed to the public between June 7, 2011 and January 31, 2012.

As of January 31, 2012, the Metro ExpressLanes stakeholder database included 2,030 contacts.

During the month of January 2012, 3 media stories mentioned the ExpressLanes Program.

QUALITY ASSURANCE STATUS

ExpressLanes Program

- Approved Atkinson Quality System Implementing Procedures.
- Attended weekly Construction and Systems coordination meetings.

El Monte Busway & Transit Center

- Attended weekly coordination meetings.
- Reviewed and approved KPRS NCR and construction work plan for the demolition of Deck 02 due to under strength concrete.
- Arranged ongoing batch plant inspection by Metro laboratory for structural deck pours.

SAFETY STATUS

ExpressLanes

- Participated in weekly Progress Meetings with Construction Manager and Atkinson's Management staff to discuss safety/security issues and construction schedule.
- Monitored daily and night construction activities to ensure compliance with contract specifications.
- Participated in weekly Track Allocation Meetings to ensure the Contractor access is confirmed by Rail Operations Control.
- Atkinson and their subcontractors reported 6,849 work hours for the month of January 2012. Total project to date work hours are 39,030 and the incident rate is 5.1.

El Monte Transit Center

- Participated in weekly progress meeting with Construction Manager and KPRS Management personnel to discuss safety/security issues and construction schedule.
- Monitored daily construction activities to ensure compliance with contract specifications.
- Conducted review of Contractor's Job Hazard Analysis (JHA).
- KPRS and their subcontractors reported zero incidents and 14,280 work hours for the month of January 2012. Total project to date work hours are 138,327 and the incident rate is zero.

THIRD PARTY AGREEMENT STATUS THIRD PARTY ADMINISTRATION AGREEMENTS

i				IIIOII A	 	LITIO
Agency	Agreement Type	Purpose	Special Provisions	Funding Amount	Type of Funds	Completion Status
Caltrans	Cooperative/ Funding Agreement	Outline roles; funding for environmental document and roadway improvements; Funding for Design/Construction Oversight and balance of Environmental Document	Includes Caltrans Review/ Approval Deadlines	\$6.9M	Capital	Executed
Caltrans	Encroachment Permit				Capital	Completed
Expo	MOU	Overcrossing at Adams to Exposition			Capital	Completed
LADWP	Electrical Service Agreement	Drops by PB/IBI Application Only			Capital	DWP is still working on the design. DWP is reviewing the draft MOU.
So Cal Edison	Electrical Service Agreement	Drops by PB/IBI Application Only			Capital	SCE is still working on the design. Letter was sent to SCE.
City of Los Angeles	Maintenance Agreement	Adams Blvd. Pedestrian Bridge				Draft agreement pending.
City of Los Angeles	Amendment to Master Cooperative Agreement	Design Review for Adams Blvd. and POC		TBD	Capital	City signed the letter. Working with the City in preparing SPP's.
County of Los Angeles	Amendment to Master Cooperative Agreement	Design Review		TBD	Capital	Executed.
SCRRA	MOU	Design Review and Support Services Agreement		TBD	Capital	Executed.
PUC	Crossing Application Approval	Adams Blvd. Crossing Modifications Across the Expo Line			Capital	Metro has submitted the application.

AGENCY NOISE AGREEMENTS

Agency	Agreement Type	Purpose	Special Provisions	Funding Amount	Type of Funds	Completion Status
City of Los Angeles	Nighttime and Weekend Variance	Includes POC Bridge at Adams Blvd.			Capital	Noise variance was granted by the Police Commission.
City of Monterey Park		Freeway Median Area	City Variance Not Required			N/A
City of Rosemead		Freeway Median Area	City Variance Not Required			N/A
City of El Monte		Freeway Median Area	City Variance Not Required			N/A
City of Baldwin Park		N/A	No Work in this Jurisdiction			N/A

INTEROPERABILITY AGREEMENTS

Agency	Agreement Type	Purpose	Special Provisions	Funding Amount	Type of Funds	Completion Status
Bay Area Toll Authority	User Fee Agreement	User Fee (Title 21 Interoperability)		\$0	Operating	In Process
Golden Gate Bridge, Highway & Transportation District	User Fee Agreement	User Fee (Title 21 Interoperability)		\$0	Operating	In Process
Orange County Transportation Authority	User Fee Agreement	User Fee (Title 21 Interoperability)		\$0	Operating	In Process
San Diego Association of Governments	User Fee Agreement	User Fee (Title 21 Interoperability)		\$0	Operating	In Process
SR125 Southbay Expressway, Chula Vista	User Fee Agreement	User Fee (Title 21 Interoperability)		\$0	Operating	In Process
TCA	User Fee Agreement	User Fee (Title 21 Interoperability)		\$0	Operating	Executed 6/8/10
Alameda County Express Lanes I-680	User Fee Agreement	User Fee (Title 21 Interoperability)		\$0	Operating	In Process

OPERATIONS AND MAINTENANCE AGREEMENTS

Agency	Agreement Type	Purpose	Special Provisions	Funding Amount	Type of Funds	Completion Status
Caltrans	Cooperative Agreement	Outline roles for operations and maintenance of HOT Lanes		\$0	Operating	Executed
Caltrans	Joint Use Agreement	Advisory Committee & Sec. 166 Definitions			Operating	In Process
CHP	MOU	Dedicated Enforcement: 4 vehicles	Data Collection Requirement	\$500,000 CMAQ or Toll Revenues	Operating	In Process
DMV	Requestor Account	Allows access to DMV records	None	\$250	Operating	Expected February 2012
USDOT	Tolling Agreement	Comply w/USC 166		\$0	Operating	In Process
TCA	License Agreement	FasTrak Logo License	None	\$1	Operating	Executed 6/8/10
MTA	FSP Agreement	Amend FSP Agreement for dedicated trucks			Operating	Not Started
MTA	Collection Agency Agreement				Operating	Not Starte
MTA	MOU	Non Revenue Usage MOUs	Required for various agencies		Operating	In Proces
MTA	Welcome Package	Materials needed for new Customer Welcome Package	Ŭ		Operating	In Proces
MTA	Retail Welcome Kit	Materials needed for Retail Transponder Packaging			Operating	Completed

TRANSIT IMPROVEMENT AGREEMENTS

Agency	Agreement Type	Purpose	Special Provisions	Funding Amount	Type of Funds	Completion Status
Caltrans	Cooperative Agreement	Patsaouras Plaza		TBD	Capital	In Process
Caltrans	MOU	El Monte Transit Center		N/A	Capital	Executed
Caltrans	MOU	Harbor Transitway		N/A	Capital	Executed April 2010
LADWP	Electrical Service Agreement	Drops by Application Only			Capital	DWP is currently working on the design
So Cal Edison	Electrical Service Agreement	Drops by Application Only			Capital	SCE is currently working on the design

FUNDING AGREEMENTS

	1					1
Agency	Agreement Type	Purpose	Special Provisions	Funding Amount	Type of Funds	Completion Status
Caltrans	Cooperative Agreement	Initial Study for Environmental Document		\$200,000 Prop C	Capital	Executed June 2009
Caltrans	Funding Agreement	I-110 Flyover PSR and PA/ED		\$7,395,790	Capital	Executed 4/27/11
Foothill Transit Agency	LOA	Purchase 10 42' buses and funding for 1 year operating subsidy	Data Collection Requirement	\$7,461,000 FTA 5307 \$3,200,000 CMAQ	Capital and Operating	Executed August 2009
Foothill Transit Agency	LOA – Amendment #1	Purchase of 2 additional buses	No Additional Operating Subsidy	\$7,461,000 FTA 5307 \$3,200,000 CMAQ	Capital and Operating	Executed November 2009
Gardena Municipal Bus Lines	LOA	Purchase 2 gas/hybrid buses and funding for 1 year operating subsidy	Data Collection Requirement	\$1,200,000 FTA 5307 \$580,187 CMAQ	Capital and Operating	Executed September 2009
Torrance Transit	LOA	Purchase 4 buses and funding for 1 year operating subsidy	Data Collection Requirement	\$2,800,000 FTA 5307 \$1,160,373 CMAQ	Capital and Operating	Executed July 2009
Los Angeles Department of Transportation	LOA	Intelligent Parking Management Program	Data Collection Requirement	\$15,000,000 CMAQ	Capital	Executed August 2009
Los Angeles Department of Transportation	LOA	Install Transit Signal Priority in Downtown Los Angeles	Data Collection Requirement	\$1,000,000 CMAQ	Capital	Executed August 2009
Southern California Regional Rail Authority	LOA	Construct 100 parking spaces and expand platform at the Metrolink Pomona Station	Data Collection Requirement	\$4,480,000 FTA 5307 \$1,120,000 Prop C 10%	Capital	Executed August 2009

FUNDING AGREEMENTS

	ı	I	I	1		I
Agency	Agreement Type	Purpose	Special Provisions	Funding Amount	Type of Funds	Completion Status
USDOT	MOU	Award CRD funding for I-10 and SR-210 Demonstration Project	Tolling Authority Required by 10/15/08; Revenue Operations by 12/31/10	\$213.6 Million FTA 5309	Capital	Executed April 2008
USDOT	MOU – Amendment #1	Shift from SR-210 to I-110 and I-10 Demonstration Project	Tolling Authority Required by 10/15/08; Revenue Operations by 12/31/10	\$210.6 Million FTA 5309	Capital	Executed July 2008
USDOT	MOU – Amendment #2	Administrative Amendment/ Reconcile MOU with Tolling Authority Legislation	Capacity Improvements by 12/31/08; Revenue Operations by 12/31/10	\$210.6 Million FTA 5309	Capital	Executed November 2008
USDOT	MOU – Amendment #3	Amendment #3 for Schedule Extension		\$210.6 Million FTA 5309	Capital	In Process

DBOM CONTRACTOR RESPONSIBILITY

Agency	Agreement Type	Purpose	Special Provisions	Completion Status
FCC	License Agreement	Needed for Operation of Fastrak Transponders?	DBOM Contractor to secure	In Process
TBD	Maintenance Agreement	Toll Electrical and Equipment Maintenance	DBOM Contractor to secure	
TBD	Facility Lease	Needed for Customer Service Center	DBOM Contractor to secure	
TBD	Credit Card/Bank Processing Agreements		DBOM Contractor to secure	
TBD	Website Hosting Agreement		DBOM Contractor to secure	
TBD	Phone/ Internet Service Agreement		DBOM Contractor to secure	
TBD	Mail Processing Agreement		DBOM Contractor to secure	
TBD	Armored Car Service Agreement		DBOM Contractor to secure	

CONTRACT STATUS

ExpressLanes Project Atkinson Construction

Contract No. PS0922102333

Status as of: January 31, 2012

Progress/Work Completed:

- Cast -In-Drilled-Hole (CIDH) foundation piles for toll systems were all placed along the I-110 and I-105 Corridor. The remaining CIDH pile work will be along the I-10 Corridor.
- Design Unit No.3A, OCS Pole Relocation to Flower Street was Approved for Construction (AFC).
- Design Unit 3B, Adams Blvd POC Only, was Approved for Construction (AFC).
- · ACS FAT-BOS (Back Office) was completed in Germantown, Maryland. on 01/27/12.
- Removals of 12SMFO cables were completed along the I-110 and south of Slauson.

Adams POC median footing was poured and wall reinforcement is in place.

Areas of Concern:

- Coordination of the DBOM contractor proposed construction with other Caltrans contractors on I-10 and I-110.
- Replacement of 12 fiber cable with 72 fiber cable on I-110 Fwy
 Coordination of OCS work at Adams between Expo Authority,
- Coordination of OCS work at Adams between Expo Authority, LADOT and DBOM contractor.
- · Supply of long lead materials such as sign structures.
- Additional drainage improvement requirements on I-110
 Freeway north of the I-105 connector based on recent survey results could impact schedule.
- Coordination of sign installation along the I-105 adjacent to the Metro Green Line.
- · Caltrans imposed additional BMPs which are outside Project Scope will impact project schedule and cost, Metro is in discussion with Caltrans to obtain a variance.
- \cdot Execution by Caltrans of supplemental final fact sheets submitted by the DBOM contractor.
- Timely reviews and resolution of comments by Caltrans of various DBOM contract design packages on the I-110 and I-10 Fwys.
- \cdot Final Design Unit (DU) packages 3A covering Adams Bridge Widening.
- · Caltrans to issue CCO to I-10 Rehab Contractor to install final striping on I-10 Freeway.

Major Activities (In Progress):

- Design Unit No.3 Adams Bridge Widening is at pre-AFC Review.
- · DBOM contractor has completed 98% of contract design effort.
- · Installation of CIDH foundations for DMS signs along the I-10 which is adjacent to Metrolink.
- Construction of median barrier adjacent to DMS signs along I-110 freeway continues.
- · Installation of power feeds for DMS signs and lighting along I-10 and I-110 Freeways continues.
- · Wiring of roadside cabinets for communication and UPS is continuing.
- · Assembly of Dynamic Message Signs (DMS) continue.
- · Continue installation of drainage system along the I-110 corridor at locations adjacent to CIDH Foundations and north of I-105 Freeway.
- The contractor is installing the 72 SMFO and the necessary fusion splices along the I-110Corridor, between I-91 and Slauson to support tolling systems.


Major Activities Next Period:

- · Design Unit No.3 Adams Blvd. Widen Approval for Construction
- · Design Unit No.5A I-10 Striping Approval for Construction.
- Continue work on power feeds for DMS signs on I-10 and I-110 Freeway
- · Continue with CIDH foundations for DMS signs on I-10.
- · Continue with overall design effort
- · Continue with construction of median barrier and drainage adjacent to DMS signs along I I-110 and I-10 freeways.
- · Commence ADL removals at Adams POC abutment.

	Original Baseline	Time Extension	Current Contract	Forecast Completion	Variance Cur-Fcast
Commencement	01/11/11	0	01/11/11	01/11/11	0
Completion	09/26/12	0	09/26/12	09/26/12	0
Final Acceptance	11/26/12	0	11/26/12	11/26/12	0

Schedule Summary: Notice of Award 12/15/10 Notice to Proceed 01/11/11 Original Contract Duration (CD) 685 Approved Time Extensions (CD) 0 Current Contract Duration (CD) 685 Data Collection/Demonstration (CI 365 Elapsed Time from NTP (CD) 385 56.2% Contract Elapsed Time Percent

Cost Summary:	\$ In 000's
Award Value:	72,364
2. Executed Modifications:	4,789
3. Approved Change Orders:	3,769
4. Current Contract Value (1 + 2 + 3):	80,922
5. Incurred Cost:	44,896
6. Percent Incurred Cost:	55.5%



Pouring of foundation Pile 560.



Base support bolts being placed.



Receiving sign material.



Removal of orange tags.




Heavy equipment starting the excavation for the new pedestrian over crossing located at Adams Blvd.



Removing ADL [material containing aerially deposited lead] at the foundation area of the new POC.

CONTRACT STATUS

El Monte Transit Center Pro Contractor: KPRS Construc	Contract No. Status as: Ja			12			
Progress/Work Completed: - Pour slab on grade - Shotcrete foundation wall - Pour Street Level Beams & P/T Slabs - Install Underground Exhaust - East - Install -electrical duct bank	Major Activities - Form/pour/strip de - Build escalator/ele - Subsurface Draine - Install water main - install storm drain	eck evator pit age Syste	,				
Areas of Concern: - Projected cost growth associated with handling and mitigation is greater than that authorized under the Ad Hoc Congestion Full Board action item No. 4 in Jan 2011 - Project Management coordinated with Executive management and FTA repressional available options for the proposed LOP in Cost increases to the El Monte Transit from the funds planned for the Patsoura: within the original \$60.1M of the Life of Find Patsouras Plaza have grown to \$59.9M thereby requiring an LOP Increase reques \$60.1M to \$76.8M. - Project management is developing a Bigonal Board meeting advising Board Stat Management of the FTA advisement and forecasted LOP increase.	Major Activities - Pour 26 line Wall - Pour ramp slab - Elevator Shaft Wa - Erect Structural S - Build Mech & Elec - Set electrical trans	alls teel ct Room	riod:				
			Original Baseline	Time Extension	Current Contract	Forecast Completion	Variance Cur-Fcast
		Commencement	08/13/10	0	08/13/10	N/A	
		Completion	06/05/12	99	09/12/12	10/25/12	-43
Schedule Summary:	_	Cost Summar	y:		;	\$ In 000's	
Notice of Award	06/18/10	 Award Value: 39,001 Executed Modifications: 0 Approved Change Orders: 6,748 			ı		
Notice to Proceed	08/13/10)		
Original Contract Duration (CD)	660				3		
Approved Time Extensions (CD)	99	4. Current Co	_				
Current Contract Duration (CD)	759			aius (T	. 2 + 0).		
Elapsed Time from NTP (CD)	536	5. Incurred Co		ost.		31,335 68.5%	
Contract Elapsed Time Percent	70.6%	5. 1 51001R IIIC	,aou O			30.070	,




Deck #7 rebar beam.



Building rebar beams on Deck #7.



Setting HVAC wall forms.



Shooting shocrete on line #26.

CHRONOLOGY OF EVENTS

April 24, 2008	MOU w/USDOT for \$210 million Grant Award (I-210/I-10).
July 23, 2008	CTC Eligibility Finding.
July 24, 2008	1 st Amendment to MOU w/USDOT (Changes Demo Project from I-210/1-10 to I-110/I-10).
August 24, 2008	Preliminary Concept of Operations for I-10 and I-110.
September 28, 2008	State Tolling Authority Legislation Approved (Expires 1/15/13).
September 29, 2008	Metro/Caltrans certify funding available for ExpressLanes.
November 24, 2008	2 nd Amendment to MOU w/USDOT (administrative changes).
December 4, 2008	ExpressLanes Project Inclusion in RTP approved.
December 22, 2008	Key Physical Capacity Improvements identified to USDOT.
January 14, 2009	FTIP approved: Amend #1 to the RTP and Amend 08-01 to 2008 RIP.
January 22, 2009	Public Outreach & Communications Plan approved by Metro Board.
February 17, 2009	RFIQ for Toll Systems Integrator released.
April 15, 2009	Preliminary Engineering begins for Electronic Toll Collection.
May 4, 2009	Short List of Toll Systems Integrator Firms completed.
June 22, 2009	Public Hearings for Toll Rates (6).
July 23, 2009	Toll Rates and Toll Policy adopted.
January 20, 2010	Metro Board Approved USDOT National Evaluation Plan.
February 12, 2010	Circulation of the Draft EIR/EA for the the I-10 and I-110.
March 9 & 10, 2010	Public hearings held for the draft EIR/EA for I-10 and I-110.
March 25, 2010	Metro Board Approved Low Income Commuter Assessment.

CHRONOLOGY OF EVENTS

April 7, 2010	CTC Authorizes Design-Build Authority for I-10 and I-110 HOT Lanes.		
April 22, 2010	Metro Board Approved Administrative Account Fee Schedule.		
April 28, 2010	EIR/FONSI for the I-10 and I-110 HOT Lanes is approved. FHWA Project Oversight Agreement Executed.		
May 14, 2010	Environmental Assessment for the I-10 and I-110 HOT Lanes is approved.		
June 7, 2010	DBOM RFP released.		
June 16, 2010	Issued DBOM RFP Addendum #1.		
June 30, 2010	CEQA Documents Approved for I-10 and I-110 HOT Lanes.		
August 31, 2010	DBOM RFP Proposals Received.		
Sept. 20, 2010	Received E-76 from FHWA for CMAQ Funds.		
Sept. 22, 2010	CTC Approval of LONP for SLPP Funds. El Monte Transit Center Groundbreaking.		
Sept. 29, 2010	State Tolling Authority extended until 1/15/15 (AB1244 Eng).		
October 4, 2010	USDOT announced award of \$47.75 million in Federal Discretionary Grant Funds for Division 13 Facility.		
November 30, 2010	Notice of Intent to Award DBOM Contract Circulated to LACMTA Board of Directors.		
December 9, 2010	LACMTA Board Approval Life of Project (LOP) Budget Increase.		
December 16, 2010	DBOM Contract Award to Atkinson Contractors, LP.		
January 11, 2011	Notice to Proceed (NTP) given to DBOM Contractor.		
February 15, 2011	Formal Partnering Session held with Atkinson Contractors, Caltrans, FHWA, Metrolink and Metro.		
July 6, 2011	Groundbreaking Ceremony for the Start of Construction of the ExpressLanes.		

"GO LIVE" DEPLOYMENT SCHEDULE

Timeline:

Scheduled Start of Operation ExpressLanes Program

2009	
8/2009 (Actual)	Bicycle Lockers @ Harbor Gateway Transit Center
2010	
12/2010 (Actual)	Sheriff's substation @ Harbor Gateway Transit Center
12/2010 (Actual)	Metrolink Pomona (North) Station Improvements
2011	
6/2011 (Actual)	Phase I Silver Line enhanced service starts – AM peak
	every 10 minutes
7/2010 (Actual)	Lighting at Harbor Transitway Stations
8/2011 (Actual)	Bus Stop Cutouts @ Slauson & Manchester Transitway
	Stations
10/2011	Community-based Vanpool Formation
Late 2011 – (Actual)	New Buses received for I-10 El Monte Busway
Late 2011 – (Actual)	New Buses received for I-110 Harbor Transitway
2012	
4/2012	Noise Pilot @ 37" Street Harbor Transitway Station
5/2012	ExpressPark-Phase I Begins
6/2012	I-110 Adams Blvd. Flyover – Project Initiation
	Document/Project Study Report (PID/PSR)*
7/2012	CCTV Installation @ Harbor Transitway Stations
7/2012	ExpressPark-Phase II Begins
8/2012	El Monte Station Expansion
10/2012	ExpressPark-Phase III Begins, IPM Fully Operational
10/2012	I-110 ExpressLanes & Adams Blvd. Street Widening
2013	
2/2013	I-10 ExpressLanes
12/2013	I-110 Adams Blvd. Flyover – Environmental Document (PAED)*
2014	
Summer	Patsaouras Plaza Connector

^{*} The dates reflected are completion dates. The Project is not fully funded for actual construction.

LA CRD PRE-DEPLOYMENT DATA COLLECTION Exogenous Factors

Silver Line Non-UPA Transportation System Changes Log

Silver Line Non-UPA Transportation System Changes Log				
December 2009	Service begins, bus assignments split between D9 & D18			
December 2009	Service begins on Long Term Detour via 39 th St. to Figueroa due to Expo Line construction			
June 2010	Travel time added for schedule adherence			
September 2010	Service begins operating at adjacent El Monte Temporary Station during new station construction			
December 2010	Long Term Detour cancelled, buses begin operating via 37 th St. Station & Adams Blvd; buses begin running out of D9 only			
December 2009 to Present – Selected Late Night Closures	El Monte Busway closed which resulted in detouring via local streets to serve Cal State LA; LAC + USC not served during this time			
February 2011 – Selected Late Night Closures	Harbor Transitway closed which resulted in detouring via Figueroa between Harbor Gateway Transit Center & downtown LA			
March 2011-Selected Late Night Closures	Harbor Transitway Closed which resulted in detouring via Figueroa between Harbor Gateway Transit Center & Downtown LA. Weekend night closures occurred for the El Monte Busway.			
May 31, 2011	Harbor Transitway closed which resulted in detouring via Figueroa between Harbor Gateway Transit Center & downtown LA			
June 2011	From June 1-10, 2011, the Harbor Transitway had night closures which resulted in detouring via Figueroa between Harbor Gateway Transit Center & downtown LA and bus stations were not served on freeway platform.			

Metro LA CRD (ExpressLanes) Program
Monthly Project Status Report

January 2012

Silver Line Non-UPA Transportation System Changes Log

August 2011	Beginning August 7, 2011 through September 2012 all stations along the Harbor Transitway are closed from 10:00 pm – 6:00 am every night due to Metro ExpressLanes construction. An alternate shuttle runs along Figueroa St. from 4:00 am – 6:00 am every day. No freeway platforms are served during the closure period.
September 2011	Beginning September 26, 2011 through September 2012, the El Monte Busway will be closed every night from 10:00 pm – 5 am (westbound) and 10:00 pm – 6:00 am (eastbound) due to Metro ExpressLanes construction. During this time, LAC+USC Medical Center Station and Cal State LA Station will not be served. Passengers are suggested to take Line 70 or Metrolink.

Metrolink San Bernardino Line Transportation System Changes Log

Metrolink San Bernarullo Line Transporta	
April 1, 2011	 Beginning on April 1st, after the Dodger's first home game, Antelope Valley and San Bernardino line trains will depart Union Station at 11 p.m. Ticket Packages for a Dodger ticket and Metrolink roundtrip ticket will start at \$20.
May 2011	 Beginning on May 1st, San Bernardino Line train schedules will change to connect with a train at Union Station arriving at the Burbank Airport in time for 7 a.m. airport departures. Effective May 9th, San Bernardino Line will add four new trains and two new peak hour express trains that have a trip time of sixty minutes from San Bernardino to Union Station.
July 2011	 Effective July 1st, Southern Californians can buy a weekend pass to ride unlimited Metrolink trains for only \$10. Unlimited weekend riding was added for monthly pass holders at no additional cost. New 10 percent student discount added to one-way and roundtrip ticket. New 7-Day Pass will be good seven consecutive days from purchase between a set origination and destination. The 10-trip Ticket will be discontinued sometime in the fall of 2011. A significant amount of lost revenue is attributed to this type of ticket due to a failure to validate, resulting in fare evasion.

Metrolink San Bernardino Line Transportation System Changes Log

November 2011	 San Bernardino Line closed in the evening Wednesday, November 2nd between Fontana and Rancho Cucamonga due to a freight train derailment. Due to an annual track maintenance project, Metrolink train service will be limited on the San Bernardino Line on November 5-6, 12-13 and 19-20.
December 2011	The 60 Freeway was closed in both directions due to a tanker explosion, resulting in traffic being diverted to the I-10 and public transportation.
January 2012	Schedule changes went into effect January 9 to coordinate with Amtrak's schedule changes and improve reliability. San Bernardino Line – Monday thru Friday Service. • Train 319 and 331 will arrive later into Los Angeles
	Train 333, 337 and 387 times have changed out of San Bernardino
	Train 330, 32, 334 times have changed out of Los Angeles

Silver Line Ridership

Silver Line F	Tidersilip	0/			11714/	LITIAL OZ
Month	Average Weekday Boardings	% Change from Jan. 2010	Average Saturday Boardings	Average Sunday Boardings	HTW Average Weekday Boardings ²	HTW % Change from June 2011
Dec. 2009 ¹	4,208		969	1,335		
Jan. 2010	6,612		2,231	1,411		
Feb. 2010	6,974	5.47%	2,489	1,768		
Mar. 2010	7,170	8.44%	2,566	1,805		
Apr. 2010	7,173	8.48%	2,860	1,744		
May 2010	7,422	12.25%	2,758	1,895		
Jun. 2010	7,227	9.30%	2,880	1,929		
Jul. 2010	7,488	13.24%	2,815	2,045		
Aug. 2010	7,487		2,811	1,919		
Sept. 2010	7,741	17.07%	2,788	2,018		
Oct. 2010	8,118	22.78%	2,892	2,044		
Nov. 2010	7,522	13.76%	2,304	1,474		
Dec. 2010	7,889	19.31%	2,430	1,788		
Jan. 2011	8,049	21.73%	2,800	1,701		
Feb. 2011	8,304	25.59%	2,595	1,918		
Mar. 2011	8,540	29.15%	2,836	1,804		
Apr. 2011	9,086	29.16%	2,900	1,804		
May 2011	9,329	41.09%	3,004	1,952		
Jun. 2011	8,892	34.48%	2,919	1,973	2,763	
Jul. 2011	9,480	43.38%	3,746	2,294	3,372	22.04%

¹Silver Line started operation on 12/13/09 so ridership estimate represents partial month.
² Phase I Service changes began June 26, 2011 on the Harbor Transitway (HTW) portion of the Silver Line.

Silver Line Ridership

Month	Average Weekday Boardings	% Change from Jan. 2010	Average Saturday Boardings	Average Sunday Boardings	HTW Average Weekday Boardings ²	HTW % Change from June 2011
Aug. 2011	9,730	47.16%	3,825	2,517	3,429	24.10%
Sep. 2011	10,414	57.50%	3,852	2,454	3,710	34.27%
Oct. 2011	11,234	69.90%	4,095	2,433	3,833	38.73%
Nov. 2011	10,648	61.04%	3,615	2,243	3,706	34.13%
Dec. 2011	9,386	41.95%	3,473	2,443	3,410	23.42%
Jan. 2012	10,601	60.32%	3,815	2,512	3,796	37.39%

¹Silver Line started operation on 12/13/09 so ridership estimate represents partial month.

El Monte Transit Center Parking Data

				%
Date of Count	Time of	Count	Total Capacity	Utilization
	Count			
Jan. 12, 2010	10:30 AM	1,486	1,761	84.38%
June 10, 2010	11:45 AM	1,492	2,069	72.11%
July 8, 2010	12:15 PM	1,457	2,069	70.42%
August 12, 2010	12:45 PM	1,449	2,053	69.85%
Sept. 9, 2010	10:45 AM	1,449	2,053	70.58%
October 14, 2010	12:30 PM	1,187	1,196	99.25%
Nov 10, 2010	4:15 PM	1,138	1,196	95.15%
Dec. 9, 2010	12:00 PM	1,162	1,196	97.16%
Jan. 13, 2011	1:15 PM	1,188	1,196	99.33%
Feb. 10, 2011	2:00 PM	1,088	1,105	98.46%
March 10, 2011	1:15 PM	1,099	1,105	99.46%
April 27, 2011	2:30 PM	1,115	1,134	98.32%
May 12, 2011	3:00 PM	1,109	1,134	97.80%
June 9, 2011	3:15 PM	1,058	1,134	93.30%
July 28, 2011	3:05 PM	1,106	1,134	97.53%
August 11, 2011	3:30 PM	1,080	1,134	95.24%
Sept. 15, 2011	2:30 PM	1,092	1,134	96.30%
Oct. 26, 2011	2:15 PM	1,115	1,134	98.32%

^{*}Prior to the April 27, 2011 counts. Parking Lot C at El Monte was restriped, creating an additional 29 Parking spots. The new capacity at the El Monte Transit center Parking Lot is 1,134 spots.

² Phase I Service changes began June 26, 2011 on the Harbor Transitway (HTW) portion of the Silver Line. Ridership levels for the Harbor Transitway/I-110 corridor are distinguished as the amount of boardings between Artesia Transit Center and Downtown Los Angeles. For Northbound traffic, the last stop is Olympic & Figueroa. For Southbound, the first stop is 5th & Flower. Also, all ridership numbers are estimates and are, therefore, subject to minor discrepancies.

El Monte Transit Center Parking Data

Date of Count	Time of Count	Count	Total Capacity	% Utilization
Nov. 17, 2011	1:10 PM	1,121	1,134	98.85%
Dec. 15, 2011	3:30 PM	1,055	1,134	93.03%
Jan. 19, 2012	3:15 PM	1,012	1,134	89.24%

^{*}Prior to the April 27, 2011 counts. Parking Lot C at El Monte was restriped, creating an additional 29 Parking spots. The new capacity at the El Monte Transit center Parking Lot is 1,134 spots.

Harbor Transit Center Parking Data

Tiarbor Transit Gen				%
Date of Count	Time of	Count	Total Capacity	Utilization
	Count			
June 10, 2010	10:00 AM	607	1,862	32.55%
July 8, 2010	10:30 AM	606	1,862	32.54%
August 12, 2010	10:45 AM	609	1,862	32.71%
Sept. 9, 2010	2:15 PM	607	1,862	32.60%
Oct. 14, 2010	11:00 AM	637	1,862	34.21%
Nov. 10, 2010	1:30 PM	636	1,862	34.16%
Dec. 9, 2010	11:00 AM	590	1,862	31.68%
Jan. 13, 2011	11:00 AM	655	1,862	35.18%
Feb. 10, 2011	12:00 PM	685	1,862	36.79%
March 10, 2011	10:45 AM	681	1,862	36.57%
April 27, 2011	11:15 AM	683	1,862	36.68%
May 12, 2011	10:45 AM	759	1,862	40.76%
June 9, 2011	10:50 AM	640	1,862	34.37%
July 28, 2011	12:00 PM	644	1,862	34.59%
August 11, 2011	12:30 PM	653	1,862	35.07%
Sept. 15, 2011	11:30 PM	713	1,862	38.29%
Oct. 26, 2011	11:30 AM	789	1,862	42.37%
Nov. 17, 2011	11:30 AM	719	1,862	38.61%
Dec. 15, 2011	12:15 PM	682	1,862	36.62%
Jan. 19, 2012*	11:30 AM	784	1,728	45.37%

^{*}During the January 19, 2012, a decrease in parking capacity was observed at Rosecrans. The Capacity was recalculated and found to be reduced from 342 to 207, decreasing the Harbor Transitway total parking capacity from 1,863 to 1,728.

El Monte Transit Center Bike Parking Data

				%
Date of Count	Time of	Count	Total Capacity	Utilization
	Count			
Nov. 10, 2010	4:15 PM	25	56	44.64%
Dec. 9, 2010	12:00 AM	34	56	60.71%
Jan. 13, 2011	1:15 PM	21	56	37.50%
Feb. 10, 2011	2:00 PM	35	56	62.5%
March 10, 2011	1:15 PM	35	56	62.5%
April 27, 2011	2:30 PM	33	56	58.93%
May 12, 2011	3:00 PM	35	56	62.5%
June 9, 2011	3:15 PM	35	56	62.5%
July 28, 2011	3:05 PM	37	56	66.07%
Aug. 11, 2011	3:30 PM	35	56	62.5%
Sept. 15, 2011	2:30 PM	43	56	76.79%
Oct. 26, 2011	2:15 PM	41	56	73.21%
Nov. 17, 2011	1:10 PM	42	56	75%
Dec. 15, 2011	3:30 PM	36	56	64.28%
Jan. 19, 2012	3:20 PM	42	56	75%

Harbor Transit Center Bike Data

				%
Date of Count	Time of	Count	Total Capacity	Utilization
	Count			
Oct. 14, 2010	11:00 AM	1	16	6.25%
Nov. 10, 2010	2:15 PM	0	22	0%
Dec. 9, 2010	11:15 AM	1	22	4.54%
Jan. 13, 2011	11:20 AM	4	22	18.18%
Feb. 10, 2011	12:00 PM	4	22	18.18%
March 10, 2011	11:00 AM	2	22	9.09%
April 27, 2011	11:15 AM	7	22	31.82%
May 12, 2011	10:45 AM	1	22	4.54%
June 9, 2011	11:30 AM	2	22	9.09%
July 28, 2011	12:30 PM	3	22	13.64%
Aug. 11, 2011	12:45 PM	2	22	9.09%
Sept. 15, 2011	11:35 PM	2	22	9.09%
Oct. 26, 2011	11:30 AM	0	22	0%
Nov. 17, 2011	11:30 AM	0	22	0%
Dec. 15, 2011	12:30 PM	1	22	4.54%
Jan. 19, 2012	11:30 AM	3	22	13.64%

Pomona Metrolink Station Parking Data

Pomona Wetromik		<u>.</u>		%
Date of Count	Time of Count	Count	Total Capacity	Utilization
Sept. 16, 2009	10:45 AM	230	230	100%
Oct. 21, 2009	10:30 AM	230	230	100%
Nov. 18, 2009	10:15 AM	230	230	100%
Dec. 16, 2009	10:45 AM	230	230	100%
Jan. 20, 2010	10:00 AM	230	230	100%
Mar. 17, 2010	10:15 AM	230	230	100%
Apr. 21, 2010	10:30 AM	230	230	100%
May 19, 2010	10:15 AM	230	230	100%
June 9, 2010	1:00 PM	307	373	82.53%
July 15, 2010	10:15 AM	310	373	83.33%
August 12, 2010	1:30 PM	310	372	83.33%
Sept. 9, 2010	11:45 AM	310	372	83.33%
Oct. 14, 2010	1:25 PM	344	372	92.47%
Nov. 10, 2010	3:40 PM	271	372	72.85%
Dec. 9, 2010	1:00 PM	232	372	62.36%
Jan. 13, 2011	12:20 PM	291	372	78.23%
Feb. 10, 2011	1:00 PM	309	372	83.06%
March 10, 2011	12:15 PM	351	372	94.35%
April 27, 2011	12:35 PM	308	372	82.80%
May 12, 2011	12:45 PM	298	372	80.11%
June 9, 2011	12:45 PM	276	372	74.19%
July 28, 2011	1:30 PM	284	372	76.34%
August 11, 2011	1:45 PM	294	372	79.03%
Sept. 15, 2011	12:30 PM	309	372	83.06%
Oct. 26, 2011	1:40 PM	321	372	86.29%
Nov. 17, 2011	12:35 PM	315	372	84.67%
Dec. 15, 2011	1:20 PM	298	372	80.11%
Jan. 19, 2012	12:30 PM	323	372	86.82%

Metrolink San Bernardino Line Ave. Weekday Inbound Ridership

	ardino Line Ave. Weekday	% Change from
Date	Boardings	Previous Month
June 2009	6,264	
July 2009	6,185	-1.26%
August 2009	5,969	-3.49%
September 2009	6,028	0.99%
October 2009	6,122	1.56%
November 2009	5,915	-3.38%
December 2009	5,501	-7.00%
January 2010	5,750	4.53%
February 2010	5,762	0.21%
March 2010	5,959	3.42%
April 2010	5,911	-0.81%
May 2010	5,854	-0.97%
June 2010	5,797	-0.98%
July 2010	5,510	-4.95%
August 2010	5,381	-2.40%
September 2010	5,595	3.98%
October 2010	5,720	2.23%
November 2010	5,635	-1.48%
December 2010	5,069	-11.16%
January 2011	5,646	11.38%
February 2011	5,730	1.49%
March 2011	5,962	4.04%
April 2011	6,220	4.33%
May 2011	6,288	1.09%
June 2011	6,060	-3.63%
July 2011	6,134	1.22%
August 2011	6,069	-1.06%
September 2011	5,984	-1.04%
October 2011	5,886	-1.64%
November 2011	5,663	-3.79%
December 2011	5,660	-0.001%
January 2012	6,107	7.90%

Date	Article	Publication or Blog
1/30/2012	Transportation Headlines, Monday, Jan. 30	The Source Blog
1/23/2012	40 Years Ago This Week: Groundbreaking for El Monte Busway – California's First Multi- Modal System & The World's First Bus Rapid Transit Stations	Primary Resources, Metro Dorothy Peyton Gray Transportation Library and Archive
1/9/2012	Construction Notices for ExpressLanes Project	The Source Blog
12/22/11	ExpressLanes Signs for 110 Freeway on the Way	The Source Blog
12/21/11	Five Things I'm Thinking About Transportation, Dec. 21 Edition	The Source Blog
12/14/11	Behold: Metro Expresslanes Congestion Pricing Transponder!	Curbed LA
12/14/11	Fist Look: Transponders for Metro's ExpressLanes Project	The Source Blog
12/13/11	Two Year Anniversary of the Silver Line Today	The Source Blog
Winter 2011- 12	Interview with Caltrans District 7 Director Mike Miles	Metro Motion
12/6/11	Are Toll Lanes the Answer to Traffic Congestion?	The Orange County Register
12/6/11	Transportation Headlines, Tuesday, Dec. 6	The Source Blog
12/5/11	New Timelines for Wilshire Bus Lanes Project	The Source Blog
11/28/11	Wilshire BRT and El Monte Busway Improvements Comingin 2015	LA Streetsblog
Nov/Dec 11 Issue	Take the Metro Expresslanes ETC Carpool Challenge to Win an iPad 2	CommuteSmart News
10/28/11	FTA Officially Announces Two Big Grants to Metro	The Source Blog
10/28/11	U.S. Department of Transportation Announces \$34.7 Million for Improvements to Transit in Los Angeles	U.S. Department of Transportation News Release
10/27/11	ACS to Work with Los Angeles to Implement New Parking Program	ExecutiveBiz Blog
10/25/11	Bay Area Pushes for Huge ExpressLanes Expansion	The Source Blog
10/11/11	18 Active Risk Items for Metro's ExpressLanes Project	Metro – Sync Life with Public Transit Blog
10/1/11	OJO: Cierres En Autopista I-10 Por Trabajos de Proyecto ExpressLanes	El Pasajero Blog
9/29/11	Transit Agencies Give FrontlineTraffic Reporters A Little Love	The Source Blog
9/23/11	L.A.'s Commuter Dream	LA Times Op Ed
9/23/11	Cierres Nocturnos de Carriles en Autopista San Bernardino a Partir del Domingo 25	El Pasajero Blog

January 2012

Metro LA CRD (ExpressLanes) Program Monthly Project Status Report

Date	Article	Publication or Blog
9/14/11	Solo Drivers of Low-Emission Autos Fume Over Fees to Use Carpool Lanes	La Times
9/9/11	Metro ExpressLanes Construction to Close San Bernardino Freeway I-10 Transitway carpool Lanes During late Night/Early Morning Hours Effective Sunday, Sept. 11	Metro Media Release
9/7/11	Dynamic Pricing: Flutuating Parking Meter Prices	Smart Planet
8/30/11	Lane Markings Works Beginning on 110 Freeway Park of ExpressLanes Project	The Source Blog
8/30/11	Work on Harbor (110) Freeway Lanes to Cause Some Overnight Closures	Daily Breeze
8/24/11	Interview with Donald Shoup: Los Angeles Making Strides with ExpressPark	LA Streetsblog
8/17/11	Making Parking Pay	KCET.com
8/16/11	Downtown LA Parking Meter Rate Hike Based on Demand	ABC7.com
8/15/11	Most Popular Downtown Parking Spots Could Get Very Pricey Soon	Curbed LA
8/13/11	New L.A. Parking Meter Plan Gets Ticking	LA Times
8/11/11	ExpressPark Contract Heads to Council with Questions about Technology	Blogdowntown.com
8/3/11	Toll Lanes	Daily Breeze
8/2/11	110 Freeway to Gain Toll Lanes	Redondo Beach Patch.com
8/2/11	Metro ExpressLanes Construction to Close Harbor Freeway Transitway Carpool Lanes During Late Night/Early Morning Hours Effective Sunday August 7	Metro Media Release
7/13/11	Express Park Set to Stack the Deck in Favor of Parking Enforcement	Blogdowntown.com
7/11/11	Escaping the 405 Mess on Flights of Fancy	LA Times Op Ed
7/8/11	Hearts and Minds: Comments Sections Shows Confusion, Anger for I-10 and I-110 HOT Lanes	LA Streetsblog
7/7/11	What? Toll Lanes for the 10 and 110? Where? How? Huh?	The Source Blog
7/7/11	Steve Lopez: Stop Whining About Toll Lanes on L.A. Freeways	LA Times Op Ed
7/7/11	Traffic Relief for \$1.40 a mile: Toll Lane Construction Begins on 10 and 110 Where Aim is to Unclog Roads at Rush Hours; Toll Lanes Coming to 10 and 110 Freeways in Los Angeles County	LA Times

January 2012

Metro LA CRD (ExpressLanes) Program Monthly Project Status Report

	Wedia Articles	T
Date	Article	Publication or Blog
7/6/11	Metro Experiments with Toll Lanes on Harbor, San Bernardino Freeways	City News Service: Southern California Local News
7/6/11	Construction on New Toll Lanes on 10, 110 Freeways Getting Started	Whittier Daily News, San Gabriel Valley Tribune, and Pasadena Star News
7/6/11	Metro Experiments with Toll Lanes on Harbor, San Bernardino Freeway	The Los Angeles Independent
7/6/11	Groundbreaking Held for ExpressLanes Congestion Pricing Project	The Source Blog
7/6/11	Solo Drivers to Get HOV Lane Invite	MSNBC.com
7/6/11	Crews Begin HOV to HOT Project on 110, 10 Freeways	NBC Los Angeles.com
7/6/11	Metro and Caltrans Officially Break Ground on ExpressLanes Project	Metro Media Release
7/1/11	Parking Tech Helping Big Cities Ease Congestion	Government Technology Solutions for State & Local Government (Govtech.com)
5/13/11	About Those Transponder Fees for the ExpressLanes Project	The Source Blog
5/13/11	Update: Regular Carpoolers Will Not Have to Pay to Use ExpressLanes	LA Streetsblog
5/11/11	ExpressLanes Transponders, Coming to a Store Near Youand to the AAA!	LA Streetsblog
May 2011 Issue	Moving in the City	Roads and Bridges Magazine
4/10/11	HOT Lanes Are Not a Solution to Traffic Woes	Daily Trojan
4/4/11	Reminder: ExpressLanes Meeting Tonight to Discuss Adams Blvd. Improvements	The Source Blog
3/24/11	Metro's Freeway Projects Mean Better Transportation For Everyone	Everything Long Beach.com
3/21/11	Metro's Highway Program Ramps Up for Big Year	The Source Blog
3/17/11	Streetfilms v. Local News on Congestion Pricing	LA Streetsblog
3/17/11	If LA Freeways Aren't Free: Is Letting Solo Drivers Pay to Use the Carpool Lanes Undemocratic? Maybe, But it Could Also Ease LA Traffic. Let's Try it Out.	LA Times Editorial
3/15/11	Dueling Answers to Freeway Congestion	CityWatch

	i Media Ai doles	
Date	Article	Publication or Blog
3/15/11	Media, Congress Members, Running Another ExpressLanes Mis-Information Campaign	Streetsblog LA
3/14/11	Both Sides of Congressional Aisle Hate Metro Congestion Pricing Plan	Curbed LA
3/13/11	Toll-Lane Project Faces Renewed Opposition in Congress	LA Times
3/12/11	Plan to Let Solo Drivers Pay Tolls to Use 10, 110 Freeway Carpool Lanes Opposed	LA Times Blog
3/3/11	LA Carpool Lanes to Open for Solo Drivers - In 2012, Drivers Can Choose to Pay More to Save Time on the Freeway	NBC Los Angeles.com
3/3/11	Car-Pool Lanes for Solo Drivers? Fee System Coming to L.A.	The Orange County Register
2/25/11	Highs and Lows for Electric Vehicle Companies, and How to Buy Into the Carpool Lane	Technology Review
2/25/11	LA To Charge a Toll For Driving Solo In HOV Lanes With New ExpressLanes	Autoblog Green
2/25/11	Solo Drivers in Los Angeles Will Soon Be Allowed To Drive In Carpool Lanes For a Fee	TechCrunch
2/25/11	ACS to Operate New Los Angeles HOT "ExpressLanes" System	Traffic Technology Today.com
2/23/11	To Curb Congestion, Los Angeles Rolls Out Dynamic Electric Toll Booths	Smart Planet
2/23/11	Xerox Unit Setting up Calif. Tollway	Hartford Business.com
2/23/11	ACS, A Xerox Company, to Keep Los Angeles Drivers Moving with Electric Toll Collection for New ExpressLanes	ACS, A Xerox Company, Media Release
2/22/11	Metro Plans to Remove Adams Blvd. Sidewalks New My Figueroa	LA Streetsblog
2/15/11	ExpressPark Hits Bump When Bids Come In Over Budget	Blogdowntown.com
2/1/11	O.C. Toll Roads His By Recession; Would you Pay for a Faster Commute?	LA Times Blog
2/1/11	Recession Slows Use of Orange County's Toll Roads	LA Times
1/12/11	ExpressLanes Project Picks Contractor	The Source Blog
12/16/10	The Truth About HOT Lanes	The Infrastructurist
12/1/10	ExpressPark Aims to Give Smarts to Downtown's Parking Spots	Blogdowntown.co

January 2012

Metro LA CRD (ExpressLanes) Program Monthly Project Status Report

Date	Article	Publication or Blog
11/22/10	What a Difference Two Years Makes. Warm Reception for Congestion Pricing in the San Gabriel Valley	LA Streetsblog
11/16/10	MTA Considers More Freeway Toll Lanes to Reduce Congestion	LA Times
11/16/10	Paying to Use Those Carpool Lanes	Long Beach Press- Telegram
11/16/10	Our View: Taking the Free From Our Freeways	San Gabriel Valley Tribune
11/16/10	57, 10 Freeways List As Candidates for Toll Lanes	San Gabriel Valley Tribune
11/15/10	Some Like it HOT: Metro Studying More Roads for Congestion Pricing	LA Streetsblog
11/15/10	MTA Considering More Freeway Toll Lanes To Reduce Congestion	LA Times
11/15/10	Will HOV Lanes Be Converted to Congestion Pricing Toll Lanes? Read the Study	The Source Blog
9/22/10	Metro Breaks Ground on New State-of-the-Art Transit Facility at the El Monte Station	Metro Media Release
9/22/10	Construction Begins on \$45 Million El Monte Bus Station	Pasadena Star-News
9/21/10	Busiest Transit Center West of Chicago Expands	Metro Media Advisory
9/15/10	New Temporary El Monte Bus Terminal Begin Operations	Mid Valley News Online
9/9/10	New Temporary El Monte Bus Terminal to Being Operations on Sunday, September 12	Metro Media Release
9/9/10	New Temporary El Monte Bus Terminal Begins Operations on Sunday	The Source, Metro's Blog
8/22/10	LA Program Aims to Make Parking Easier	LA Times
2/8/10	HOT Lanes Project Draft EIR/EA Available for Public Review	Caltrans News Release
12/9/09	Silver Line Launches Sunday, Ready to Take You to the HOT Lane	Curbed LA
7/24/09	MTA Changes Course, Opening Carpool Lanes to Solo Drivers – For a Fee	LA Times
7/23/09	LA Transportation Officials Approve Letting Solo Drivers Pay a Toll to Use Carpool Lanes	LA Times
7/23/09	10 & 100 Freeways to Get Express Toll Lanes in 2010	Laist

January 2012

Metro LA CRD (ExpressLanes) Program Monthly Project Status Report

		1
Date	Article	Publication or Blog
7/23/09	Metro Board Approves Toll Rates for Freeway ExpressLanes as Part of Congestion Reduction Demonstration Project	Metro Media Release
7/23/09	MTA Board Approves Toll Rates for 10, 110 Freeways	Pasadena Star News
7/19/09	Coming Soon: Fast Lanes for the Rich	Daily Breeze Op Ed
7/2/09	Sign On To Metro's Next Chat and Ask Questions About ExpressLanes, Toll and Other Congestion Reduction Strategies	Metro Media Release
6/28/09	Harbor Area Neighborhood Councils Form Alliance	Daily Breeze
6/26/09	Express Lanes Coming To Our County	LBPost.com
6/22/09	Congestion Pricing: More Heat Than Light	CityWatchLA.com
6/15/09	Congestion Pricing – The Only Thing That Works	LA Times Op Ed
6/14/09	Letters to the Editor: Divisions on Toll Lanes	LA Times
6/13/09	For Whom The Toll Benefits	LA Times Op Ed
6/12/09	Metro Response to LA Times' Tim Rutten Column on Congestion Reduction Demonstration Project	Metro Media Release
6/10/09	Congestion Pricing – A Slippery Slope to Toll Roads	LA Times Op Ed
6/9/09	Fashioning Faster Freeways	Daily Breeze
6/9/09	A Pagar En Las Vìas	La Opinion
6/9/09	Congestion Pricing Considered	LA Times
6/9/09	Solo Drivers Would Pay to Use Carpool Lanes Under Plan	Orange County Register
6/8/09	MTA Mulling Solo Harbor Freeway Carpool Lane Use – For a Fee	Daily Breeze
6/8/09	LA County Considers Toll Charges on Two Freeways	LA Times
6/8/09	Would You Pay \$1.40/Mile to Use the Carpool Lane Solo?	LAist
6/8/09	Metro to Hold Series of Community Public Hearings on Proposed Tolling Prices for Freeway ExpressLanes as Part of Congestion Reduction Demonstration Project	Metro Media Release
6/8/09	Toll Roads	Socalnews.com
6/8/09	MTA Details Toll Lane Plans for 10 and 110 Freeways	Whittier Daily News, San Gabriel Valley Tribune, and Pasadena Star News

Date	Article	Publication or Blog
6/5/09	Metro and Caltrans Officials to Hold Media Briefing on Status of I-10 and I-110 Freeway ExpressLanes Congestion Reduction Demonstration Project	Metro Media Advisory
8/26/08	Road Sage; Pricing May Not Hurt the Poor	LA Times
7/9/08	Road Sage; Congestion Pricing Plan May Switch Routes	LA Times
6/10/08	Road Sage; Leaders Try to Stall Toll Lanes	LA Times
5/3/08	The Way To Go; Freeway Toll Lanes Aren't an Experiment – They're Proven Congestion Busters	LA Times Op Ed
4/29/08	Not-So-Free ways; Toll Lanes Are One Answer to Our Traffic Problems. But the MTA Might Have Taken a Better Route	LA Times Op Ed
4/26/08	Diamond Lanes for the Rich	LA Times Op Ed
4/24/08	U.S. Offers Funds for Toll Lanes; MTA Will Weigh Congestion Pricing on Parts of 10 and 210, But Fees to use Freeways Remain Controversial	LA Times
4/14/08	Road Sage; Tolls on Freeways a Tough Sell	LA Times

January 2012

Metro LA CRD (ExpressLanes) Program Monthly Project Status Report

Cumulative Media Broadcasts

- Odinalati V	Micala Di Jadeasts	
Date	Broadcast	Media Outlet
7/7/11	Pat Morrison: Life is a Highway, I Wanna Ride it All Night Long	KPCC-FM, 89.3 Los Angeles
7/7/11	The California Report: Los Angeles Congestion Pricing	KQED
7/6/11	Fox 11 Morning News at 6:00 am	KTTV-TV (FOX) Channel 11
7/6/11	Larry Mantle's Air Talk	KPCC-FM, 89.3 Los Angeles
7/6/11	Today in LA at 5:00 am and 6:00 am	KNBC-TV Channel 4
7/6/11	CBS 2 News at 11:00 am, Local Cut-In, and 6:00 pm	KCBS-TV Channel 2
7/6/11	KCAL 9 News at Noon, 3:00 pm, and 10:00 pm	KCAL-TV Channel 9
7/6/11	Eyewitness News at 11 am	KABC-TV Channel 7
3/14/11	Plan Would Let Solo Drivers Pay to Use 10, 110 Carpool Lanes	KTLA News
2/24/11	ExpressLanes-A "HOT" Topic! ACS Discusses "High Occupancy Toll" Lanes	Blogtalkradio/Xerox Real Business Radio
6/8/09	The John and Ken Show	KFI-AM 640
6/8/09	Tom Haule/Linda Nunez and KNX 1070 Newsradio	KNX-AM 1070 Newsradio
6/8/09	CBS 2 News	KCBS-TV Channel 2
6/8/09	Today in LA and Channel 4 News Nightside	KNBC-TV Channel 4
6/8/09	Eyewitness News at 5:30 am, 6:00 am, and 6:00 pm	KABC-TV Channel 7
6/8/09	KCAL 9 News at 12:00 noon, 3:00 pm and 4:00 pm	KCAL-TV Channel 9
6/8/09	Fox News at 11:00 am	KCOP-TV Channel 13
6/9/09	Today in LA at 5:30 am and 6:00 am	KNBC-TV Channel 4
6/9/09	KTLA News at 6:00 am, 9:00 am, Morning News, 1:00 pm, and Prime News at 10:00 pm	KTLA-TV Channel 5
6/9/09	Fox 11 Morning News at 5:00 am and 6:00 am	KTTV-TV Channel 11
6/9/09	Fox 11 Morning News at 6:00 am	KTTV-TV Fox Channel
6/10/09	Today in LA	KNBC-TV Channel 4

APPENDICES COST AND BUDGET TERMINOLOGY

ADOPTED BUDGET: The Approved Project Budget as established by Metro Board of Directors at the time it authorizes Construction Project Management Division to commence full design and construction of the project (Project Adoption).

CURRENT FORECAST: Evaluation of costs to go combined with actual expenditures.

COMMITMENTS: The total of actual contract awards, executed change orders or amendments, approved work orders of Master Cooperative Agreements, offers accepted for purchase of real estate, and other Metro actions which have been spent or result in the obligation of specific expenditures at a future time. Also includes commitments reported by other agencies.

EXPENDITURES: The total dollar amount of funds expended by Metro for contractor or consultant invoices, third party invoices, staff salaries, real estate and other expenses that is reported in Metro's Financial Information System (FIS and expenditures reported by other agencies.

APPENDIX

LIST OF ACRONYMS

ARRA American Recovery & Reinvestment Act
AWIS Automated Work Zone Information Systems

BRT Bus Rapid Transit

CADD Computer Aided Drafting and Design CALTRANS California Department of Transportation

CCTV Closed Circuit Television

CD Calendar Day

CDFG California Department of Fish and Game

CM Construction Manager

CMAC Congestion Mitigation Air Quality
CMIA Cash Management Improvement Act

CMS Changeable Message Signs

CN Change Notice
CNG Natural Gas
CO Change Order
COE Corps of Engineers
COLA City Of Los Angeles
CONOPS Concept of Operations
CPM Critical Path Method

CPUC California Public Utilities Commission

CR Camera Ready

CRD Congestion Reduction Demonstration CTC California Transportation Commission

D-B Design-Build D-B-B Design-Bid-Build

DBOM Design, Build, Operate and Maintain

DD Design Development

DEIR Draft Environmental Impact Report
DWP Department of Water and Power
EA Environmental Assessment
EIR Environmental Impact Report
EIS Environmental Impact Statement

FD Final Design

FEIR Final Environmental Impact Report FHWA Federal Highway Administration FIS Financial Information System

FOCT Fiber Optics Cable Transmission System

FTE Full Time Equivalent

GDSR Geotechnical Design Summary Report

GSA General Services Administration GSRD Gross Solids Removal Devices

HAR Highway Advisory Radio

Monthly Project Status Report

APPENDIX

LIST OF ACRONYMS (Continued)

HOT High Occupancy Toll High Occupancy Vehicle HOV

Invitation for Bid **IFB**

IPO Integrated Project Office

Intelligent Transportation Systems ITS

LA Los Angeles

LABOE Los Angeles Bureau of Engineering LACFCD Los Angeles County Flood Control District LADOT Los Angeles Department of Transportation LADPW Los Angeles Department of Public Works Los Angeles Department of Water and Power LADWP

LARTMC Los Angeles Regional Transportation Management Center

LFAT Local Field Acceptance Test **LNTP** Limited Notice To Proceed LONP Letter Of No Prejudice

LOP Life of Project

Master Cooperative Agreement MCA

Los Angeles County Metropolitan Transportation Authority **METRO**

Major Investment Study MIS Maintenance of Traffic **MOT**

MOU Memorandum of Understanding **MPSR** Monthly Project Status Report

MVDS Microwave Vehicle Detection System

MVP Maintenance Vehicle Pullouts MWD Metropolitan Water District

N/A Not Applicable

National Environmental Protection Act NEPA

NHS National Highway System

Notice of Award NOA NTE Not to Exceed NTP Notice To Proceed

NTSC National Television System Committee

P6 Primavera Project Planner® (scheduling software)

PC **Project Control**

Preliminary Engineering PE PIP Project Implementation Plan

PM**Project Manager**

Project Management Assistance PMA

Project Management Plan **PMP** Policies & Procedures P&P

Project Report PR

PS&E Plans, Specs & Engineering

APPENDIX

LIST OF ACRONYMS (Continued)

PSR Project Study Report QA Quality Assurance

QAR Quality Assurance Report

QC Quality Control

QPSR Quarterly Project Status Report

RFC Request For Change or Released for Construction (based on context)

RFP Request For Proposal RMS Ramp Metering Systems ROM Rough Order of Magnitude

ROW Right-Of-Way

SIT System Integration Testing

RSTP Regional Surface Transportation Program RWQCB Regional Water Quality Control Board

SAFETEA-

LU- Safe, Accountable, Flexible, Efficient Transportation Equity Act: A Legacy for Users

SCE Southern California Edison

SEMP Systems Engineering Management Plan

SONET Synchronous Optical Network
SOV Single Occupant Vehicle
SOW Statement Of Work

SP Special Provision
TBD To Be Determined

TCRP Traffic Congestion Relief Program

TMS/CS Traffic Monitoring Stations/Count Stations

TPM Transportation Management Plan UPS Uninterrupted Power Supply

USDOT United States Department of Transportation

VE Value Engineering

WBS Work Breakdown Structure

WP Work Package