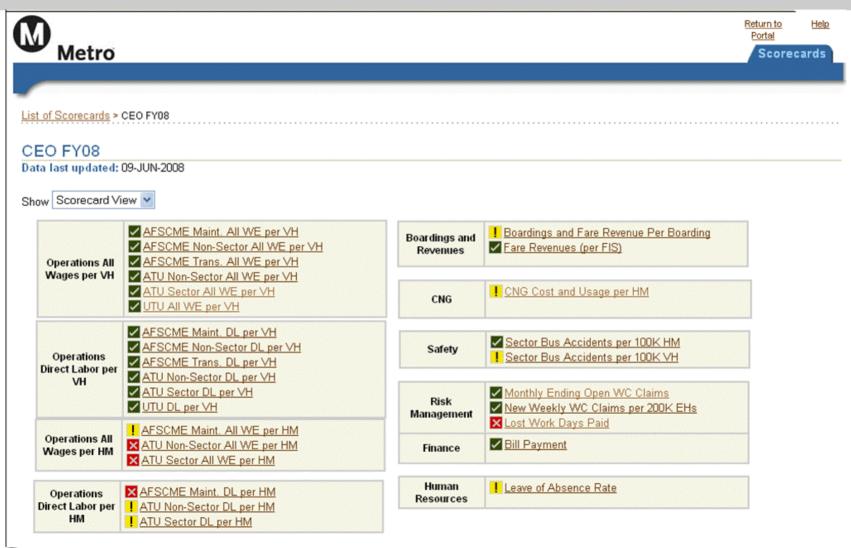
Finance & Budget Committee

Monthly Oral Status Update on the FY2008 Budget & Scorecard Results June 18, 2008



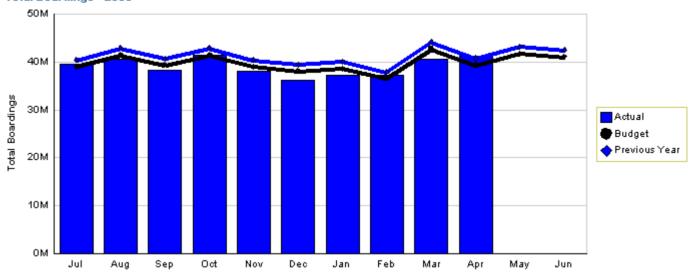
Scorecard Key Indicators





Boardings





YTD as of April 2008 (in millions)

Actual Budget Last Year 390.53 395.96 410.13

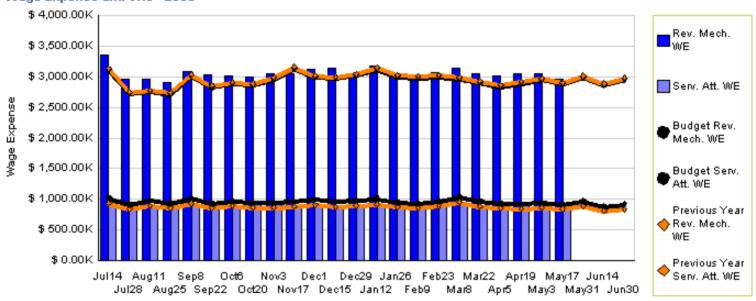
Variation: -5.43 million or 1.37% below plan

Change: -19.60 million or 4.78% fewer than last year



ATU Sector Wage Expense





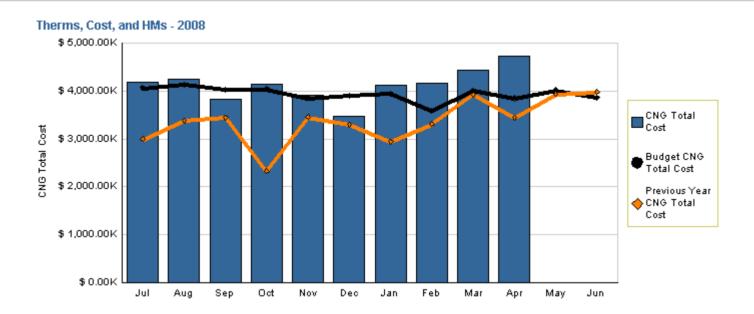
YTD as of May 17, 2008 (dollars in millions)

Actual	Budget	Last Year
\$90.90	\$89.78	\$88.40



Variation: \$1.12 million or 1.25% over budget

Compressed Natural Gas (CNG) Cost



YTD as of April 2008 (dollars in millions)

Actual Budget Last Year \$41.24 \$39.45 \$32.55

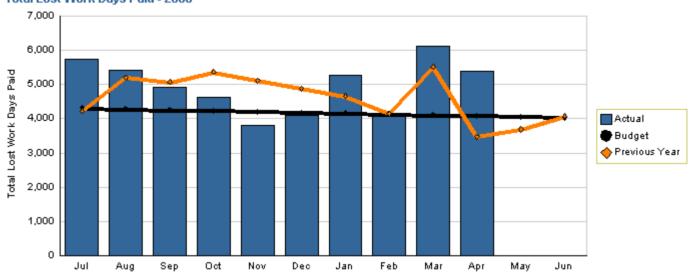
Variation: \$1.79 million or 4.54% over budget

Change: \$8.69 million or 26.71% more than last year



Lost Work Days Paid





YTD as of April 2008

Actual	Target	Last Year
49,517	41,977	47,685

Variation: 7,540 days or 17.96% worse than plan

Change: 1,832 days or 3.84% more than last year

