Los Angeles County Metropolitan Transportation Authority

Organizational Charts July 1, 2016 – June 30, 2017











How to Use Metro's FY17 Organization Chart Book

This book provides charts showing the organization of staffing for every cost center throughout the entire Los Angeles County Metropolitan Transportation Authority. The book is organized as follows:

- First, by each of Metro's ten Managing Departments;
- Second, by function within each Managing Department; and,
- Third, by cost center (one per page) within each function within each Managing Department.

Each Managing Department's section in this book opens with a summary of all functions and all positions.

The numbers of positions and position titles shown in this Organization Chart Book tie directly to the Metro Board of Directors-approved FY17 Adopted Budget. Any position changes made subsequent to the FY17 Adopted Budget are not reflected here. Also, any specific positions that appear in more than one cost center in this book have their "home" budgeted cost center indicated in the position title box, in order to avoid double-counting.

We invite you to refer to the Table of Contents to quickly find your desired Managing Department, department function, and cost center. Should you have any questions about the content of this book or need additional information, you can email Nik Sunder-Raj at sunderrajn@metro.net.

Finally, for your reference, positions are labeled as shown below.

| Symbol | ol Description | | | | | | |
|-------------------------------------|---|--|--|--|--|--|--|
| Named Positions | | | | | | | |
| [Name]/Vacant Budgeted Job Title | > Personnel names are provided for any persons in management positions, regardless of their job classification or title. > Vacant management positions are shown as "Vacant" | | | | | | |
| All Other Positions | | | | | | | |
| (#) Budgeted Job Title | The number in parentheses (#) indicates the total number of FTEs for that job classification. Non-management vacancies are not separately noted in the organizational charts | | | | | | |
| Double Lined Boxes | | | | | | | |
| Name Title | > Managers with direct reports, or of Director level and above are displayed with a double-lined border | | | | | | |
| All Other Positions | | | | | | | |
| CC/Dept Name CC/Dept # | > Grey boxes indicate a division by organizational hierarchy and/or function | | | | | | |

Position Labeling

Table of Contents

| EO | Depa | rtment | Cost Center | Pg # |
|---------|-------------------|-----------|---|------|
| LACMTA | Overview | | | 1 |
| BOARD (| OF DIRECTO | RS | | |
| 1000 | BOARD OF | F DIRECTO | RS | 4 |
| | 1100 | OFFICE C | OF BOARD SECRETARY | |
| | | | 1110 OFFICE OF BOARD SECRETARY | 6 |
| | | | 1130 LEGAL SERVICES | 6 |
| | 1101 | ETHICS C | - | |
| | | | 1120 ETHICS | 8 |
| | 1200 | COUNTY | | |
| | | | 1210 COUNTY COUNSEL | 7 |
| 1399 | INSPECTO | - | | |
| | 1300 | INSPECT | OR GENERAL | |
| | | | 1310 INSPECTOR GENERAL | 9 |
| | KECUTIVE O | | | 11 |
| 2000 | - | ECUTIVE C | - | 11 |
| | 2001 | CHIEF EX | ECUTIVE OFFICE | |
| | | | 2010 CHIEF EXECUTIVE OFFICE | 11 |
| | 2030 | OFFICE (| OF EXTRAORDINARY INNOVATION | |
| | | | 2031 OFFICE OF EXTRAORDINARY INNOVATION | 13 |
| | 2406 | OFFICE (| OF CIVIL RIGHTS | |
| | | | 2413 OFFICE OF CIVIL RIGHTS | 14 |
| | 2500 | MANAGE | MENT AUDIT SERVICES | |
| | | | 2510 MANAGEMENT AUDIT | 15 |
| 2450 | | | RELATIONS | |
| | 2405 | LABOR/E | MPLOYEE RELATIONS | 16 |
| | | | 2420 EMPLOYEE & LABOR RELATIONS | 17 |
| | 6001 | WORKFC | RCE SERVICES | 18 |
| | | | 6010 WORKFORCE SERVICES | 19 |
| | | | 6410 GENERAL SERVICES-ADMINISTRATION | 20 |
| | | | 6415 MAIL SERVICES | 21 |
| | | | 6420 COPY SERVICES | 22 |

| EO | Depa | rtment | Cost Center | Pg # |
|--------|-----------|-----------|---|------|
| | | | 6430 BUILDING SERVICES | 23 |
| | 6200 | TALENT N | MANAGEMENT | 24 |
| | | | 6220 TALENT DEVELOPMENT | 25 |
| | | | 6240 TALENT ACQUISITION | 26 |
| 2800 | CHIEF POI | | | |
| | 2401 | Board Rel | ation, Policy & Research Service | |
| | | | 2410 BOARD RELATIONS, POLICY & RESEARCH | 27 |
| 3109 | | | AND LAW ENFORCEMENT | |
| | 3009 | SYSTEM | SECURITY AND LAW ENFORCEMENT | |
| | | | 2610 SYSTEM SECURITY & LAW ENFORCEMENT | 28 |
| 9925 | | | SSET MANAGEMENT | 29 |
| | 2650 | EMERGE | NCY MANAGEMENT | |
| | | | 2611 EMERGENCY MANAGEMENT | 30 |
| | 5300 | RISK MAN | NAGEMENT | 21 |
| | | | 5310 RISK MANAGEMENT | 31 |
| | 6800 | SAFETY | | |
| | | | 6810 CORPORATE SAFETY | 32 |
| | 6820 | ENTERPF | RISE TRANSIT ASSET MANAGEMENT (ETAM) | |
| | | | 6821 ASSET MANAGEMENT (AM) | 33 |
| COMMUN | NICATIONS | | | 35 |
| 7000 | COMMUNI | CATIONS | | |
| | 6600 | MARKETI | NG | |
| | | | 7140 MARKETING | 37 |
| | 7003 | CUSTOM | ER RELATIONS | |
| | | | 7170 CUSTOMER RELATIONS | 38 |
| | 7005 | EXECUTI | VE OFFICE, COMMUNICATIONS | |
| | | | 7010 EXECUTIVE OFFICE, COMMUNICATIONS | 39 |
| | 7006 | CUSTOM | ER PROGRAMS & SERVICES | |
| | | | 5420 CUSTOMER PROGRAMS & SERVICES | 40 |
| | 7100 | PUBLIC R | ELATIONS | |
| | | | 7110 PUBLIC RELATIONS | 41 |
| | 7102 | GOVERN | MENT RELATIONS | |
| | | | 7130 GOVERNMENT RELATIONS | 42 |
| | 7161 | COMMUN | ITY RELATIONS | |
| | | | | |

| EO | Depa | rtment | Cost Center | Pg # |
|---------|-----------|------------|--|----------|
| | | | 7160 COMMUNITY RELATIONS | 43 |
| CONGES | TION REDU | CTION | | |
| 2103 | CONGEST | ION REDUC | CTION | |
| | 2003 | CONGEST | TION REDUCTION DEMONSTRATION PROJECT | |
| | | | 2220 CONGESTION REDUCTION | 45 |
| | 3355 | MOTORIS | T SERVICES | |
| | | | 3351 SAFE | 45 |
| | | | 3352 FREEWAY SERVICE PATROL / MIR | 45 |
| FINANCE | AND BUDG | | | 48 |
| 5000 | | & TREASUF | | |
| | 5200 | TREASUR | | |
| | | | 5210 TREASURY | 50 |
| - 100 | | | 5211 PENSION & BENEFITS | 50 |
| 5199 | ACCOUNT | | | = 4 |
| | 5100 | ACCOUNT | | 51 |
| 5004 | | | 5110 ACCOUNTING | |
| 5601 | | | MENT AND BUDGET | |
| _ | 2004 | TAP OPE | | 50 |
| | | | 3020 TAP 5440 REVENUE COLLECTION | 52 53 |
| | 5600 | | F MANAGEMENT & BUDGET | 53 |
| | 5000 | | 4430 LOCAL PROGRAMMING | 54 |
| | | | 5610 OFFICE OF MANAGEMENT & BUDGET | 55 |
| | TION TECH | | | 57 |
| 9299 | | | NOLOGY SERVICES | 51 |
| 0200 | - | | TION TECHNOLOGY SERVICES | |
| | 0200 | - | 6440 RESEARCH & RECORDS INFORMATION MANAGEMENT | 59 |
| | | | 9210 INFORMATION MANAGEMENT | 60 |
| | | | 9220 OPERATIONS AND SERVICE DELIVERY | 61 |
| | | | 9230 SYSTEMS ARCHITECTURE AND TECHNOLOGY INTEGRATION | 62 |
| | | | 9240 ITS PROJECT OFFICE & ADMINISTRATION | 63 |
| PLANNIN | G AND DEV | ELOPMENT | | 65 |
| 4000 | COUNTYW | VIDE PLANN | NING & DEVELOPMENT | |
| | 4001 | EXECUTI | /E OFFICE COUNTYWIDE PLANNING & DEVELOPMENT | |

| EO | Depa | rtment | Cost Center | Pg # |
|------|-----------|-------------|---|------|
| | | | 4010 COUNTYWIDE PLANNING AND DEVELOPMENT | 67 |
| 4002 | STRATEG | IC INITIATI | VES & REAL PROPERTY MANAGEMENT | |
| | 4300 | ACTIVE T | RANSPORT, SUSTAINABILITY & SHARED MOBILITY | |
| | | | 4310 TRANSIT CORRIDORS, ACTIVE TRANS & SUSTAINABILITY | 68 |
| | | | 4320 BIKE PROGRAMS | 68 |
| | | | 4340 SUSTAINABILITY POLICY AND PROGRAMS | 68 |
| | | | 4360 ACTIVE TRANSPORTATION | 68 |
| | | | 4540 SHARED MOBILITY AND IMPLEMENTATION | 68 |
| | 4500 | STRATEG | GIC INITIATIVES DEPARTMENT | |
| | | | 4510 EXECUTIVE OFFICE STRATEGIC INITIATIVES DEPARTMENT | 69 |
| | 4800 | JOINT DE | VELOPMENT AND REAL ESTATE | |
| | | | 2210 JOINT DEVELOPMENT | 70 |
| | | | 3046 PARKING MANAGEMENT | 70 |
| | | | 4530 STRATEGIC INITIATIVES | 70 |
| | | | 6510 REAL ESTATE ADMINISTRATION | 71 |
| | | | 6520 REAL PROPERTY AND ASSET MANAGEMENT | 71 |
| 4003 | TRANSIT (| | S & SYSTEMWIDE PLANNING | |
| | 4301 | TRANSIT | CORRIDORS AND SYSTEMWIDE PLANNING | |
| | | | 4240 REGIONAL TRANSIT PLANNING | 72 |
| | | | 4315 EXEC OFFICE, TRANSIT CORRIDORS/SYSTEMWIDE PLANNING | 72 |
| | | | 4330 SYSTEMWIDE PLANNING | 72 |
| | | | 4350 TRANSIT CORRIDORS | 72 |
| | | | 4370 SUB-REGIONAL PLANNING | 72 |
| | | | 7119 METRO ART AND DESIGN | 73 |
| | | | 7120 ART PROGRAM | 73 |
| | | | 7121 SIGNAGE AND ENVIRONMENTAL GRAPHIC DESIGN | 73 |
| 4004 | | | IC FINANCIAL PLANNING/GRANTS MGMT | |
| | 4200 | LONG RA | NGE PLANNING & COORDINATION | |
| | | | 4210 LONG RANGE PLANNING ADMINISTRATION | 74 |
| | | | 4220 LONG RANGE PLANNING | 74 |
| | | | 4230 SYSTEMS ANALYSIS & RESEARCH | 74 |
| | 4400 | REGIONA | L GRANTS MANAGEMENT | |
| | | | 4440 REGIONAL GRANTS MANAGEMENT | 75 |
| | 4401 | STRATEC | GIC FINANCIAL PLANNING & PROGRAMMING | |

| EO | Depa | rtment | Cost | Center | Pg # |
|--------|----------|-----------|-------|--|------|
| | | | 4420 | STRATEGIC FINANCIAL PLANNING & PROGRAMMING | 76 |
| | 4402 | EO, PLAN | INING | STRATEGIC FIN. PLANNING/GRANTS MGMT | |
| | | | 4410 | EXECUTIVE OFFICE, PLANNING, PROGRAMMING & GRANTS M | 77 |
| PROGRA | M MANAGE | MENT | | | 79 |
| 2416 | REGIONAL | RAIL | | | |
| | 2402 | REGIONA | L RAI | | |
| | | | 2415 | REGIONAL RAIL | 81 |
| 4700 | HIGHWAY | PROJECT | DELI | /ERY | |
| | 4701 | | | JECT DELIVERY | |
| | | | - | HIGHWAY CAPITAL | 82 |
| | | | | HIGHWAY PROGRAMS A | 82 |
| | | | | HIGHWAY PROGRAMS B | 82 |
| | | | | HIGHWAY PROGRAM ITS | 82 |
| 8000 | | 1 MANAGE | | | |
| | 8001 | | | NAGEMENT, TRANSIT | |
| | | | | PROJECT MANAGEMENT, TRANSIT | 83 |
| | 8100 | QUALITY | | | |
| | | | | QUALITY ASSURANCE/COMPLIANCE | 84 |
| | 8300 | ENGINEE | | | |
| | | | | ENGINEERING MANAGEMENT | 85 |
| | | | | MAJOR CAPITAL PROJECT ENGINEERING | 86 |
| | | | | SYSTEMS ENGINEERING | 87 |
| | | | | FACILITIES ENGN- OPERATIONS | 88 |
| | 8400 | CONSTRU | | | |
| | | | | CONSTRUCTION MANAGEMENT | 89 |
| | | | | ENVIRONMENT COMPLIANCE/SUSTAINABILITY | 90 |
| 0004 | | | | THIRD PARTY ADMINISTRATION | 91 |
| 8601 | | I CONTROL | | | |
| | 8600 | PROGRAI | | | |
| VENDOD | | | | PROGRAM CONTROL | 92 |
| | CONTRACT | | | | 94 |
| 6900 | | | | | |
| | 6300 | | | MANAGEMENT | 96 |
| | | | 6320 | ACQUISITION MANAGEMENT SERVICES | 97 |

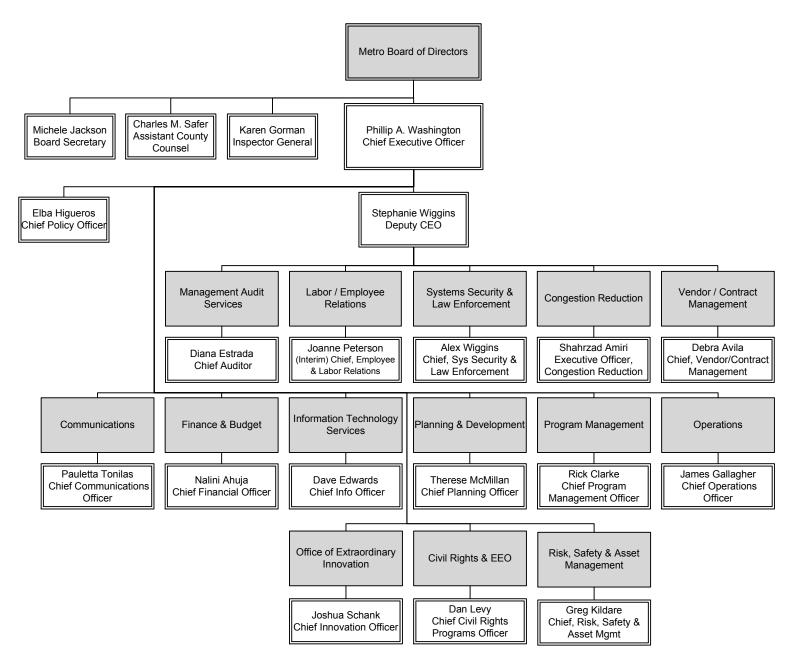
| EO | Depa | rtment | Cost | Center | Pg # |
|--------|----------|----------|--------|--------------------------------------|------|
| | - | | 6330 | INVENTORY MANAGEMENT | 98 |
| | | | 6350 | LOGISTICS | 99 |
| | 6715 | PROCURE | EMEN | Т | |
| | | | 6940 | CONTRACT ADMINISTRATION | 100 |
| | 6906 | ADMINIST | FRATI | VE SERVICES | |
| | | | 6915 | CHIEF ADMIN SERVICES OFFICER | 101 |
| | 6950 | CONTRAC | CT SU | PPORT/CLIENT SERVICES | |
| | | | 2514 | CONTRACTOR PRE-QUALIFICATION OFFICE | 102 |
| | | | 6951 | ADMINISTRATIVE BUSINESS SERVICES | 102 |
| | 6955 | DIVERSIT | 'Y & E | CONOMIC OPPORTUNITY | |
| | | | 2130 | DIVERSITY & ECONOMIC OPPORTUNITY | 103 |
| OPERAT | IONS | | | | 105 |
| 3000 | CENTRAL | OVERSIGH | IT ANI | D ANALYSIS | 107 |
| | 3001 | EXECUTI | VE OF | FICE, TRANSIT OPERATIONS | |
| | | | 3010 | EXECUTIVE OFFICE, TRANSIT OPERATIONS | 108 |
| | 3011 | CONTRAC | CT SE | RVICES | |
| | | | 3590 | CONTRACT SERVICES | 109 |
| 3013 | BUS MAIN | TENANCE | | | 111 |
| | 3364 | EXECUTI\ | VE DIF | RECTOR, MAINTENANCE | |
| | | | 3306 | EXECUTIVE DIRECTOR, MAINTENANCE | 112 |
| | 3365 | DIVISION | | - | 113 |
| | | | 3503 | MAINTENANCE DIVISION 3 | 114 |
| | | | | MAINTENANCE DIVISION 8 | 115 |
| | | | 3513 | MAINTENANCE DIVISION 13 | 116 |
| | | | | MAINTENANCE DIVISION 15 | 117 |
| | | | 3601 | MAINTENANCE DIVISION 1 | 118 |
| | | | 3609 | MAINTENANCE DIVISION 9 | 119 |
| | | | 3707 | MAINTENANCE DIVISION 7 | 120 |
| | | | 3710 | MAINTENANCE DIVISION 10 | 121 |
| | | | | MAINTENANCE DIVISION 2 | 122 |
| | | | 3805 | MAINTENANCE DIVISION 5 | 123 |
| | | | | MAINTENANCE DIVISION 18 | 124 |
| | 3368 | | | INSTRUCTION | |
| | | | 3250 | MAINTENANCE INSTRUCTION | 125 |

| EO | Depa | rtment | Cost Center | Pg # |
|------|-----------|----------|---|------|
| | 3500 | CENTRAL | _ MAINTENANCE | 126 |
| | | | 3110 FLEET MGMT & SUPPORT SVCS | 127 |
| | | | 3120 QUALITY ASSURANCE | 128 |
| | | | 3366 CMS | 129 |
| | | | 3790 MAINTENANCE ADMINISTRATION | 130 |
| | | | 5430 CENTRAL ELECTRONIC MAINTENANCE SHOPS | 131 |
| 3015 | SERVICE I | DEVELOPI | 1ENT | 133 |
| | 3100 | SERVICE | DEVELOPMENT PERFORMANCE ANALYSIS | |
| | | | 3151 SERVICE PLANNING & SCHEDULING | 134 |
| | | | 3152 DATA COLLECTION | 135 |
| | | | 7012 REGIONAL SERVICE COUNCIL | 136 |
| 3017 | BUS TRAN | | | 138 |
| | 3233 | DIVISION | TRANSPORTATION | 139 |
| | | | 3201 TRANSPORTATION DIVISION 1 | 140 |
| | | | 3202 TRANSPORTATION DIVISION 2 | 141 |
| | | | 3203 TRANSPORTATION DIVISION 3 | 142 |
| | | | 3205 TRANSPORTATION DIVISION 5 | 143 |
| | | | 3207 TRANSPORTATION DIVISION 7 | 144 |
| | | | 3208 TRANSPORTATION DIVISION 8 | 145 |
| | | | 3209 TRANSPORTATION DIVISION 9 | 146 |
| | | | 3210 TRANSPORTATION DIVISION 10 | 147 |
| | | | 3213 TRANSPORTATION DIVISION 13 | 148 |
| | | | 3215 TRANSPORTATION DIVISION 15 | 149 |
| | | | 3218 TRANSPORTATION DIVISION 18 | 150 |
| | 3909 | BOC | 3240 OPERATIONS CENTRAL INSTRUCTION | 151 |
| | 3909 | BOC | 3230 BUS OPERATIONS CONTROL | 152 |
| | 3231 | EVECUTI | VE DIRECTOR, TRANSPORTATION | IJZ |
| | 5251 | LALCOII | 3232 EXECUTIVE DIRECTOR, TRANSPORTATION | 153 |
| | | | 3234 VEHICLE OPERATIONS | 100 |
| 3018 | RAIL TRAN | NSPORTAT | | 156 |
| 0010 | | | NSIT OPS OPERATIONS | 150 |
| | 0000 | | 3936 RAIL TRANSIT OPS INSTRUCTION | 157 |
| | | | 3952 RAIL TRANSIT OPS BLUE LINE | 158 |
| | | | | 100 |

| EO | Depa | rtment Co | ost Center | Pg # |
|------|-----------|-------------|--|------|
| | | 39 | 53 RAIL TRANSIT OPS GREEN LINE | 159 |
| | | 39 | 54 RAIL TRANSIT OPS RED LINE | 160 |
| | | 39 | 55 RAIL TRANSIT OPS GOLD DIVISION 21 | 161 |
| | | 39 | 58 RAIL TRANSIT OPS GOLD LINE DIVISION 24 | 161 |
| | | 39 | 59 RAIL TRANSIT OPS EXPO LINE DIVISION 14 | 162 |
| | | 39 | 32 RAIL OPERATIONS CONTROL | 163 |
| 3019 | RAIL FLEE | ET SERVICES | ENGINEERING & MAINTENANCE | 165 |
| | 3903 | RAIL FLEET | SERVICES MAINTENANCE | |
| | | 39 | 40 EXECUTIVE DIRECTOR, RAIL MAINTENANCE | 166 |
| | | 39 | 41 RAIL FLEET SERVICES MAINTENANCE BLUE LINE | 167 |
| | | 39 | 42 RAIL FLEET SERVICES MAINTENANCE RED LINE | 168 |
| | | 39 | 43 RAIL FLEET SERVICES MAINTENANCE GREEN LINE | 169 |
| | | | 44 RAIL FLEET SERVICES MAINTENANCE GOLD LINE | 170 |
| | | 39 | 45 RAIL FLEET SERVICES MAINTENANCE ADMINISTRATION | 171 |
| | | 39 | 47 RAIL FLEET SERVICES MAINTENANCE EXPO LINE | 172 |
| | | | 48 RAIL FLEET SERVICES MONROVIA | 173 |
| 3040 | | | & ACQUISITION | 175 |
| | 3041 | | GINEERING & ACQUISITION | |
| | | | 42 VEHICLE ENGINEERING & ACQUISITION | 176 |
| | | | 43 RAIL VEHICLE ACQUISITION | 177 |
| | | | 44 RAIL VEHICLE WARRANTY | 178 |
| | | | 47 RAIL VEHICLE ENGINEERING | 179 |
| | | | 20 VEHICLE TECHNOLOGY & ACQUISITION | 180 |
| | | | 21 BUS WARRANTY | 181 |
| 3900 | | ANCE AND EN | | 183 |
| | 3045 | | DIRECTOR, MAINTENANCE AND ENGINEERING | |
| | | | 10 EXECUTIVE DIRECTOR, MAINTENANCE AND ENGINEERING | 184 |
| | 3300 | | | 185 |
| | | | 67 FACILITIES/PROPERTY MAINTENANCE | 186 |
| | | | 30 STOPS & ZONES | 187 |
| | 3902 | | ENANCE OF WAY & MOW ENGINEERING | 188 |
| | | | 20 RAIL MOW ADMINISTRATION | 189 |
| | | | 22 RAIL TRANSIT COMMUNICATION SYSTEMS | 190 |
| | | 39 | 24 RAIL TRANSIT FACILITIES MAINTENANCE | 191 |

| EO | Department | Cost Center | Pg # |
|----|------------|--|------|
| | | 3925 RAIL TRANSIT CUSTODIAL SERVICES | 191 |
| | | 3926 RAIL MOW SIGNAL SYSTEMS | 192 |
| | | 3927 RAIL MOW TRACK SYSTEMS | 193 |
| | | 3928 RAIL MOW TRACTION POWER SYSTEMS | 194 |
| | | 3962 SCADA SYSTEMS ENGINEERING & MAINTENANCE | 195 |

Metro Organization Chart



| FTEs by Union | Board of Directors* | Chief Executive Office** | Communications | Congestion Reduction | Finance and Budget | Information Technology | Unerations | Planning and Development | Management | Vendor/ Contract Management | Agency Total |
|------------------|------------------------|--------------------------------|----------------|-------------------------|--------------------------|---------------------------|------------|-----------------------------|------------|-----------------------------------|-----------------|
| Non-Contract | 38 | 236 | 101 | 20 | 166 | 92 | 275 | 163 | 234 | 158 | 1,483 |
| ATU | | 25 | | | | 36 | 2,323 | | | 3 | 2,387 |
| TCU | | 74 | 172 | | 65 | 11 | 390 | | | 144 | 856 |
| AFSCME | | 22 | 12 | | 3 | 4 | 718 | | | 15 | 774 |
| Teamsters | | 175 | | | | | | | | | 175 |
| SMART | | | | | | | 4,101 | | | | 4,101 |
| Grand Total | 38 | 532 | 285 | 20 | 234 | 143 | 7,807 | 163 | 234 | 320 | 9,776 |

FY17 Metro Board Authorized FTE's

*Board of Directors Dept includes Office of Board Secretary, County Counsel, Ethics Office, and Inspector General **Chief Executive Office includes Office of Extraordinary Innovation, Office of Civil Rights, Management Audit Services, Labor/Employee Relations, Chief Policy Office, System Security/Law Enforcement, and Risk/Safety and Asset Management

1. Amalgamated Transit Union (ATU): Represents Metro's specialized technicians, mechanics, service attendants and other similar positions

2. Transportation Communications Union (TCU): Represents Metro's clerical and custodial staff

3. American Federation of State, County and Municipal Employees (AFSCME): Represents Metro's contract position supervisors

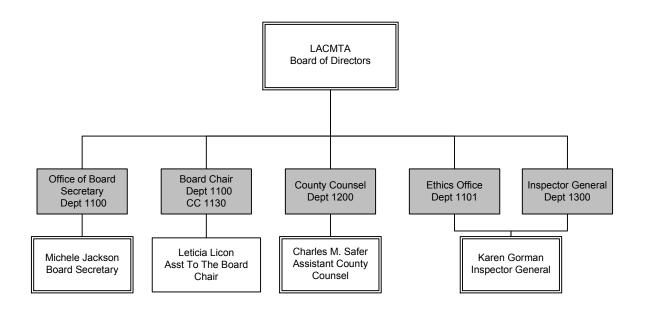
4. Teamsters: Represents Metro's Transit Security Officers

5. Sheet Metal/Air/Rail/Transportation (SMART): Represents Metro's Bus and Rail operators and schedule makers/checkers

BOARD OF DIRECTORS

Board of Directors

Overview



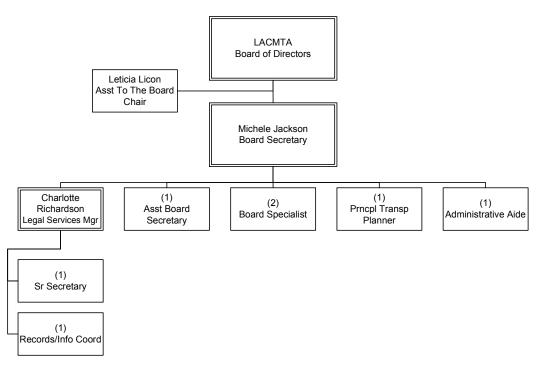
BOARD OF DIRECTORS Overview

| Board | of Directors | FTE's |
|-------|--------------|-------|
|-------|--------------|-------|

| | Office of the Board Secretary | | Ethics Office | | Department Total | |
|--------------|----------------------------------|---|------------------|----|---------------------|--|
| Non-Contract | 10 | 3 | 4 | 21 | 38 | |

Office of the Board Secretary

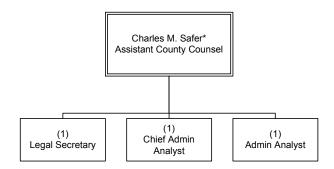
Department 1100 - Cost Centers 1110 & 1130



BOARD OF DIRECTORS Office of the Board Secretary

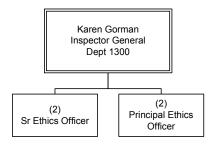
County Counsel

Department 1200 - Cost Center 1210



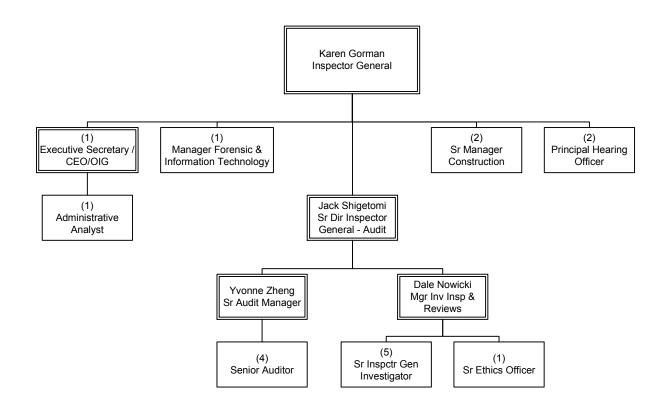
BOARD OF DIRECTORS County Counsel *LACMTA legal staff are contracted LA County employees, not included in FY17 FTE count

Ethics Department 1101 – Cost Center 1120



BOARD OF DIRECTORS Ethics

Office of the Inspector General Department 1300 – Cost Center 1310

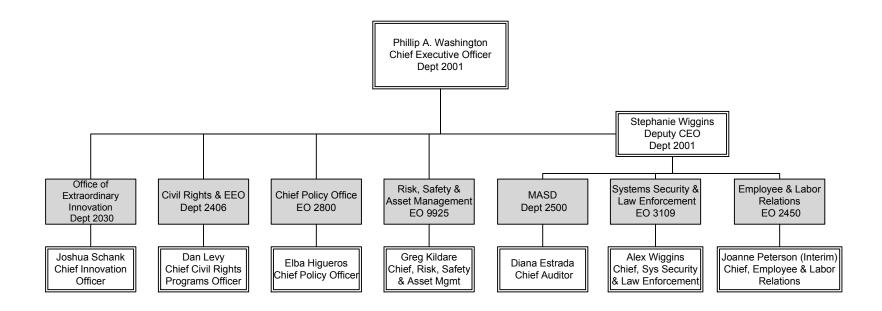


BOARD OF DIRECTORS Inspector General

CHIEF EXECUTIVE OFFICE

Chief Executive Office

Overview

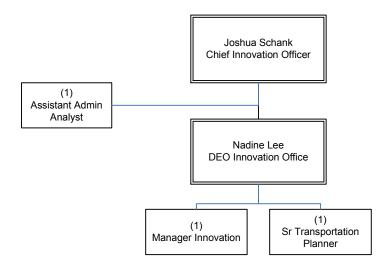


Chief Executive Office FTE's

| | | | | | Labor/Employee Relations | | | | | | |
|------------------|-----|--|------------------------------|------------------------------|---------------------------------|-----------------------|----------------------|---------------------------|---|--|---------------------|
| FTEs by Union | CEO | Office of Extraordinary Innovation | Office of Civil Rights | Management Audit Services | Labor/ Employee Relations | Workforce Services | Talent Management | Chief Policy Office | System Security / Law Enforcement | Risk/Safety and Asset Management | Department Total |
| Non-Contract | 2 | 5 | 13 | 21 | 14 | 21 | 41 | 5 | 13 | 101 | 236 |
| ATU | | | | | | 25 | | | | | 25 |
| TCU | | | | | | 65 | 9 | | | | 74 |
| AFSCME | | | | | | 8 | | | 14 | | 22 |
| TEAMS | | | | | | | | | 175 | | 175 |
| Grand Total | 2 | 5 | 13 | 21 | 14 | 119 | 50 | 5 | 202 | 101 | 532 |

Office of Extraordinary Innovation

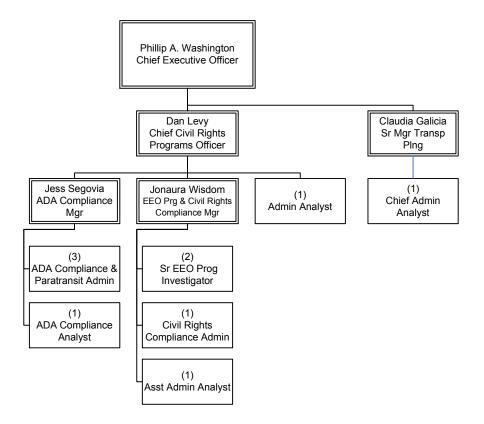
Department 2030 - Cost Center 2031



CHIEF EXECUTIVE OFFICE Office of Extraordinary Innovation

Office of Civil Rights

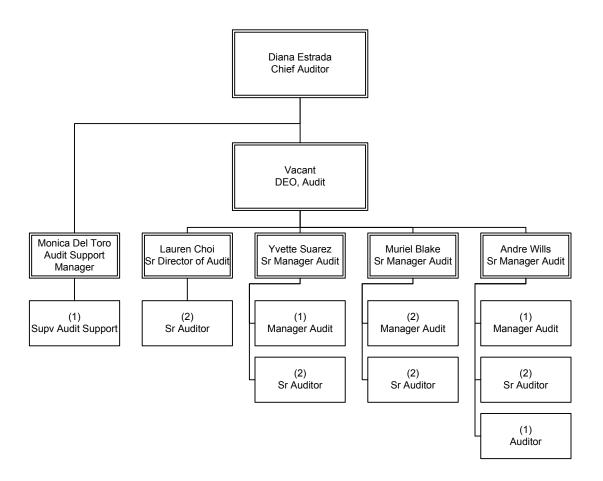
Department 2406 - Cost Centers 2413



CHIEF EXECUTIVE OFFICE Office of Civil Rights *Note: 2 Executive Secretaries and one Transportation Planner I are included in FTE total but are shown on different charts to reflect reporting hierarchy.

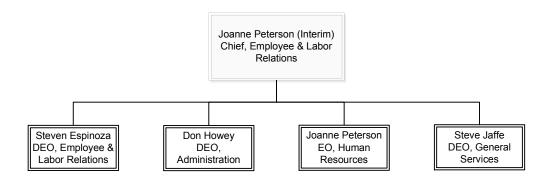
Management Audit Services

Department 2500 - Cost Centers 2510

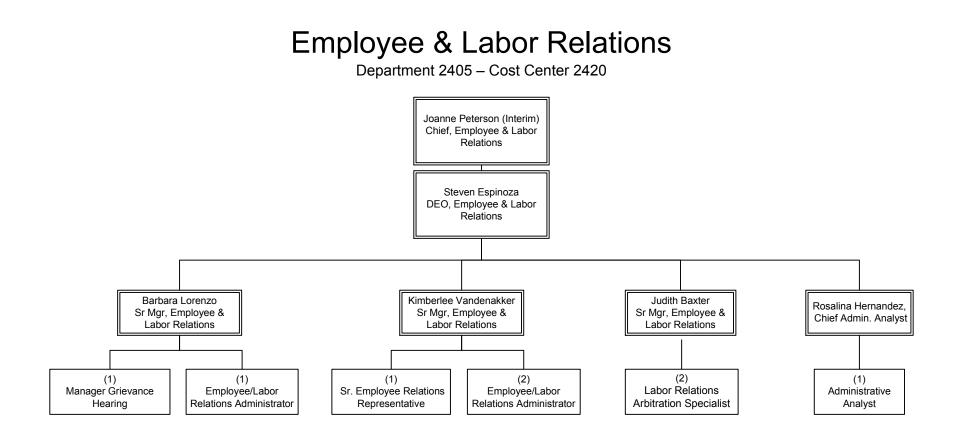


CHIEF EXECUTIVE OFFICE Management Audit Services **Employee & Labor Relations**

EO 2450 Overview

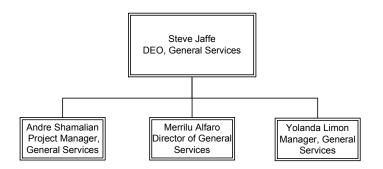


CHIEF EXECUTIVE OFFICE Employee & Labor Relations



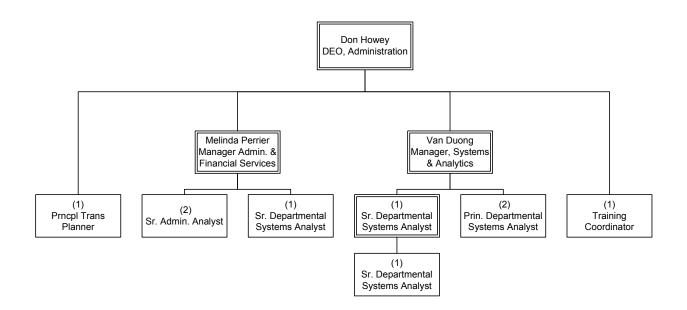
General Services

Department 6001 Overview



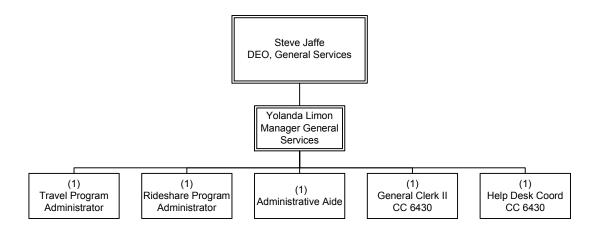
Workforce Services

Department 6001 - Cost Center 6010



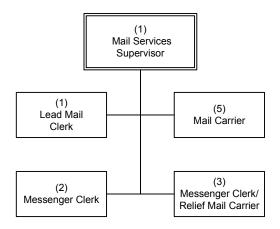
General Services Administration

Department 6001 – Cost Center 6410

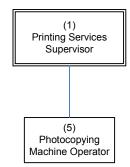


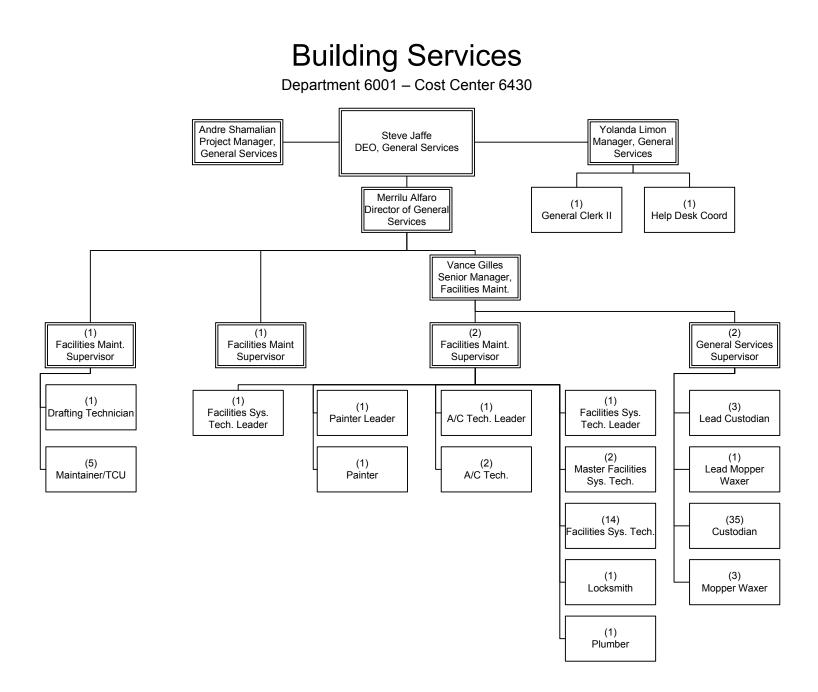
Mail Services

Department 6001 - Cost Center 6415



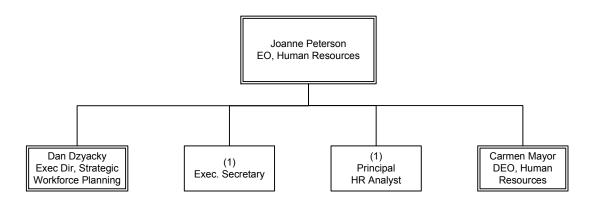
Copy Services Department 6001 – Cost Center 6420





Talent Management

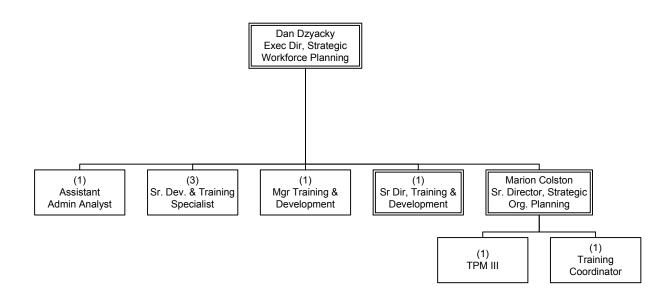
Department 6200 Summary



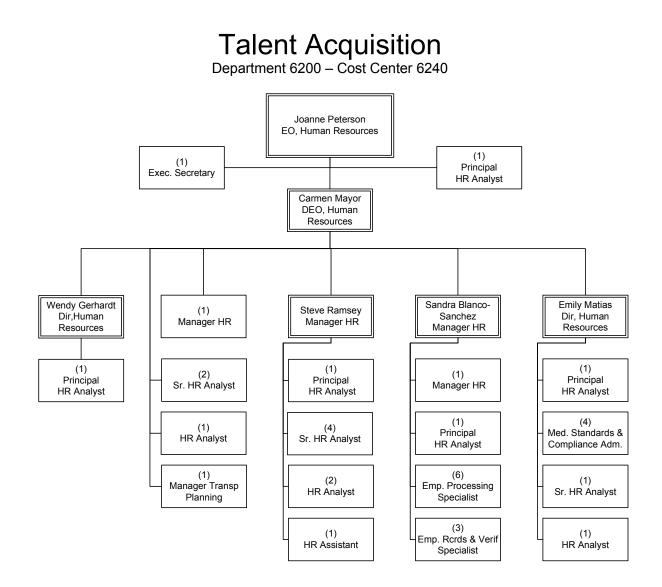
CHIEF EXECUTIVE OFFICE Talent Management

Talent Development

Department 6200 - Cost Center 6220



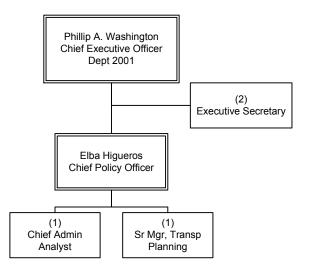
CHIEF EXECUTIVE OFFICE Talent Management



CHIEF EXECUTIVE OFFICE Talent Management

Chief Policy Office

Department 2401 - Cost Centers 2410



CHIEF EXECUTIVE OFFICE Chief Policy Office **Transit Security*** EO 3109 - Department 3009 – Cost Center 2610

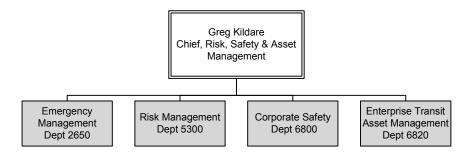
Alex Wiggins Chief, System Security & Law Enforcement Sandra Solis Vacant **Rivers Jacques** Jennifer Brogin Director of Transit Special Projects DEO, Project Mgr Transit Sec & Law Management Manager Enforcement Perf Compliance Security Helen Valenzuela Tinh Quach (1) (5) (1) Mgr Citation Mgr Transit Sec Chief Admin Transit Security Community Liason Tech Grants Prg Enforcement Analyst Lieutenant Shahriar Khodadadi Stephanie Burke (9) Citation Prg Senior Admin Transit Security Support Admin Analyst Sergeants Brandon Wong (15) Administrative Senior Transit Security Officer Analyst (75) (1) Transit Security Administrative Aide Officer 2 (85) Transit Security Officer 1

> CHIEF EXECUTIVE OFFICE System Security & Law Enforcement

*Excludes L.A. County Sheriff's employees ** Position funded through Sheriff Contract, not included in FY17 FTE count

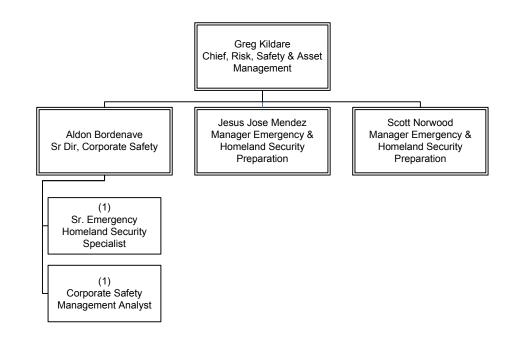
Risk/Safety and Asset Management

EO 9925 Overview

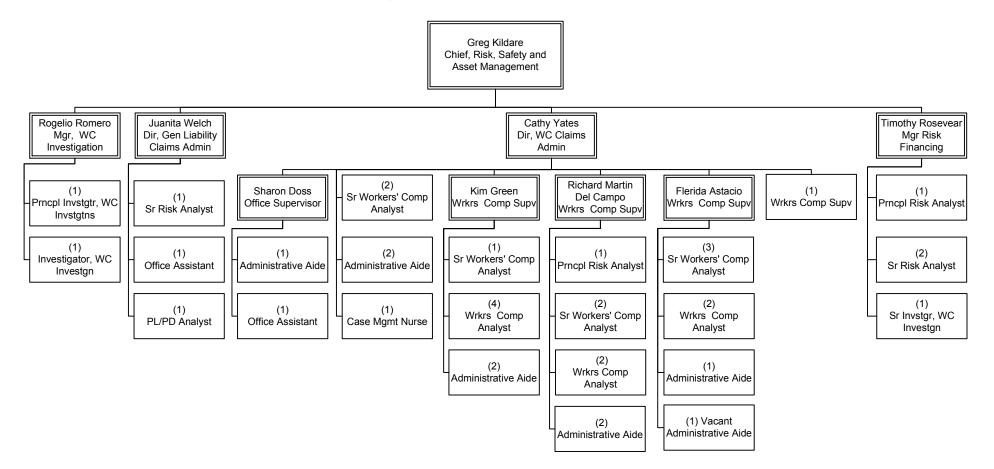


Emergency Management

Department 2650 - Cost Center 2611

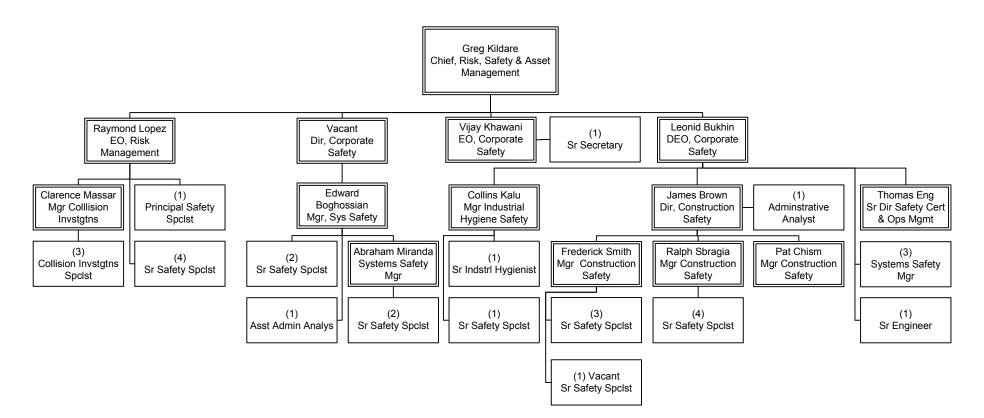


Risk Management Department 5300 – Cost Center 5310



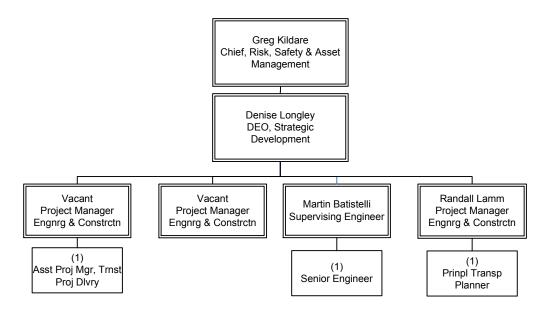
Corporate Safety

Department 6800 - Cost Center 6810



Enterprise Transit Asset Management

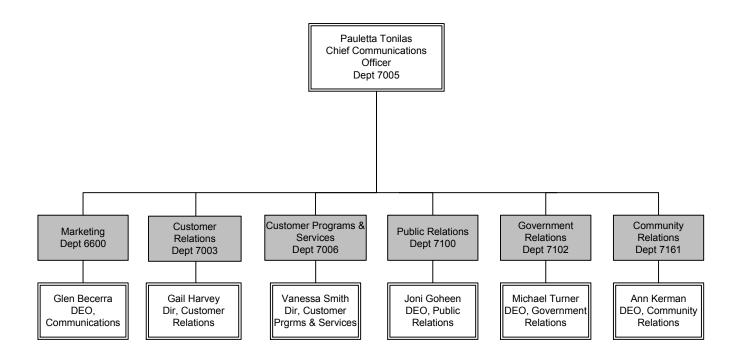
Department 6820 – Cost Center 6821



COMMUNICATIONS

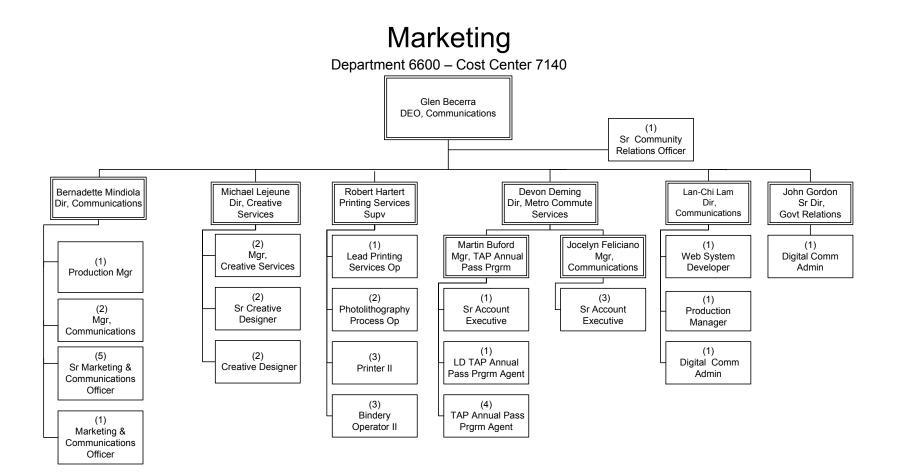
Communications

Overview



Communications FTE's

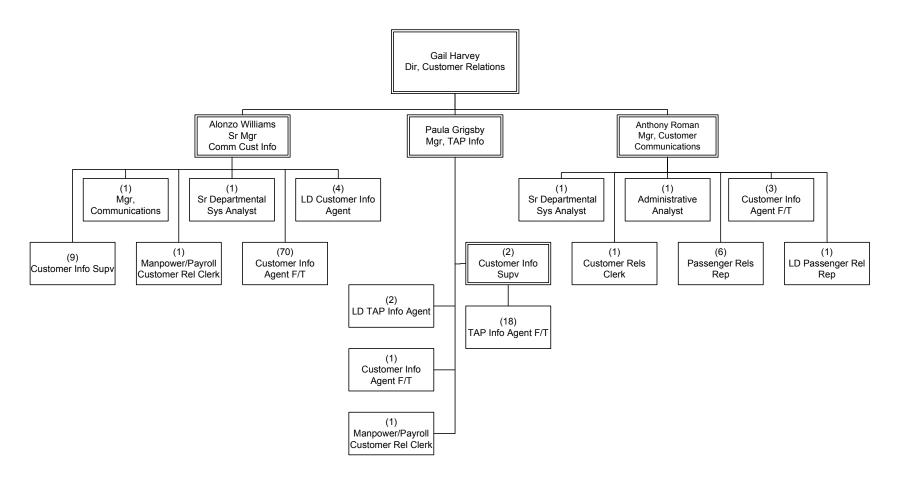
| FTEs by Union | Marketing | | Executive Office, Communications | Customer Programs & Services | Public Relations | Government Relations | Community Relations | Department Total |
|------------------|-----------|-----|-------------------------------------|------------------------------------|---------------------|-------------------------|------------------------|---------------------|
| Non-Contract | 32 | 8 | 4 | 4 | 13 | 6 | 34 | 101 |
| TCU | 14 | 108 | | 50 | | | | 172 |
| AFSCME | 1 | 11 | | | | | | 12 |
| Grand Total | 47 | 127 | 4 | 54 | 13 | 6 | 34 | 285 |



COMMUNICATIONS Marketing

Customer Relations

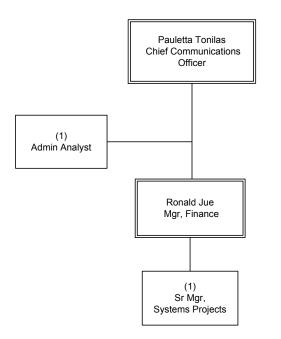
Department 7003 – Cost Center 7170



COMMUNICATIONS Customer Relations

Executive Office, Communications

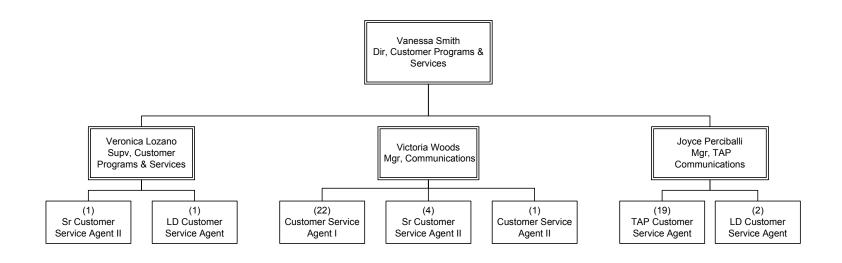
Department 7005 – Cost Center 7010



COMMUNICATIONS Executive Office, Communications

Customer Programs & Services

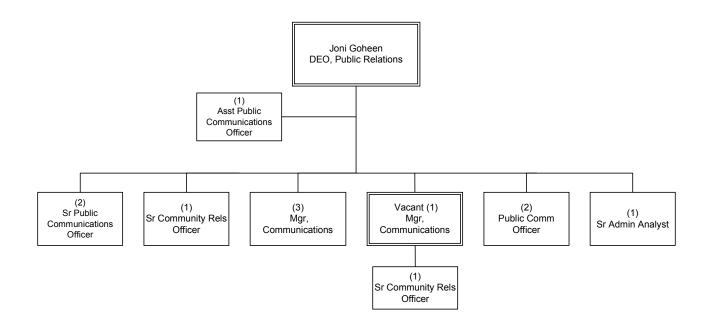
Department 7006 - Cost Center 5420



COMMUNICATIONS Customer Programs & Services

Public Relations

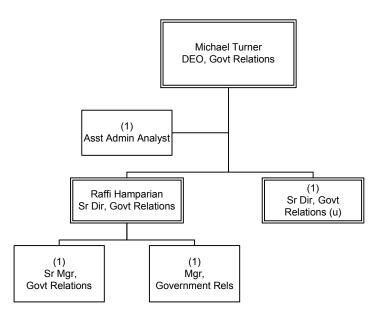
Department 7100 - Cost Center 7110



COMMUNICATIONS Public Relations

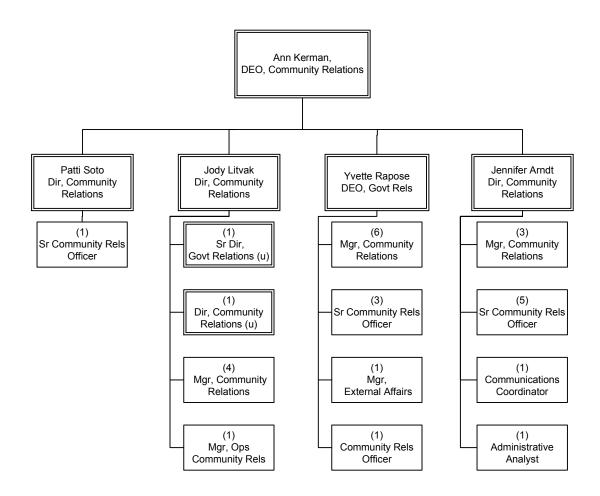
Government Relations

Department 7102 - Cost Center 7130

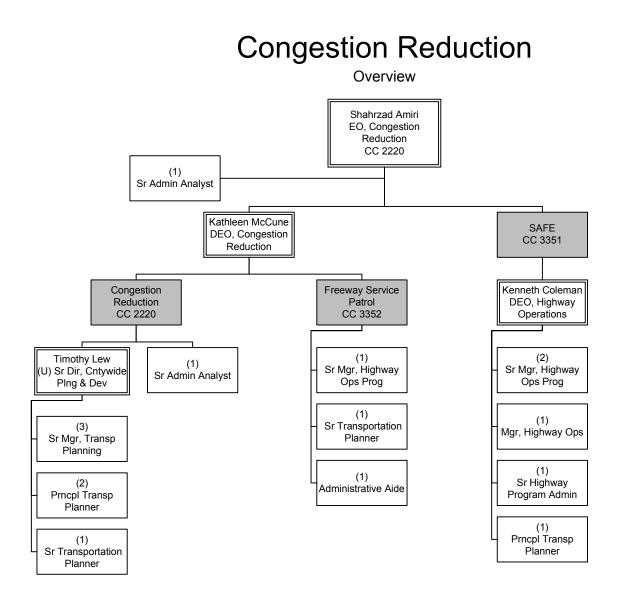


Community Relations

Department 7161 - Cost Center 7160



CONGESTION REDUCTION



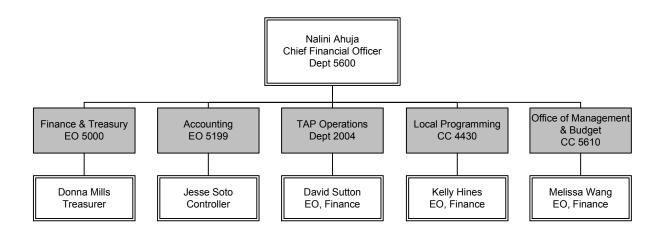
Congestion Reduction FTE's

| 2 | Congestion Reduction Demonstration Project | | |
|--------------|---|---|----|
| Non-Contract | 11 | 9 | 20 |

FINANCE & BUDGET

Finance & Budget

Overview

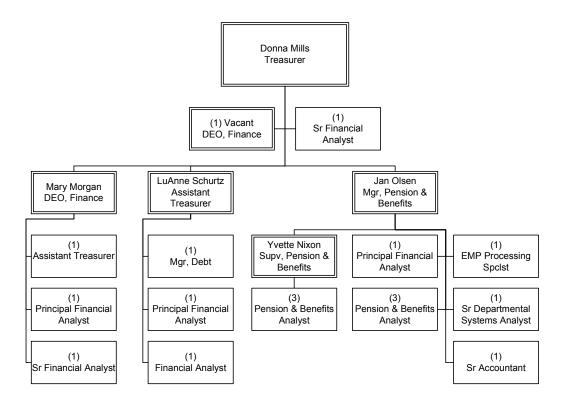


FINANCE & BUDGET Overview

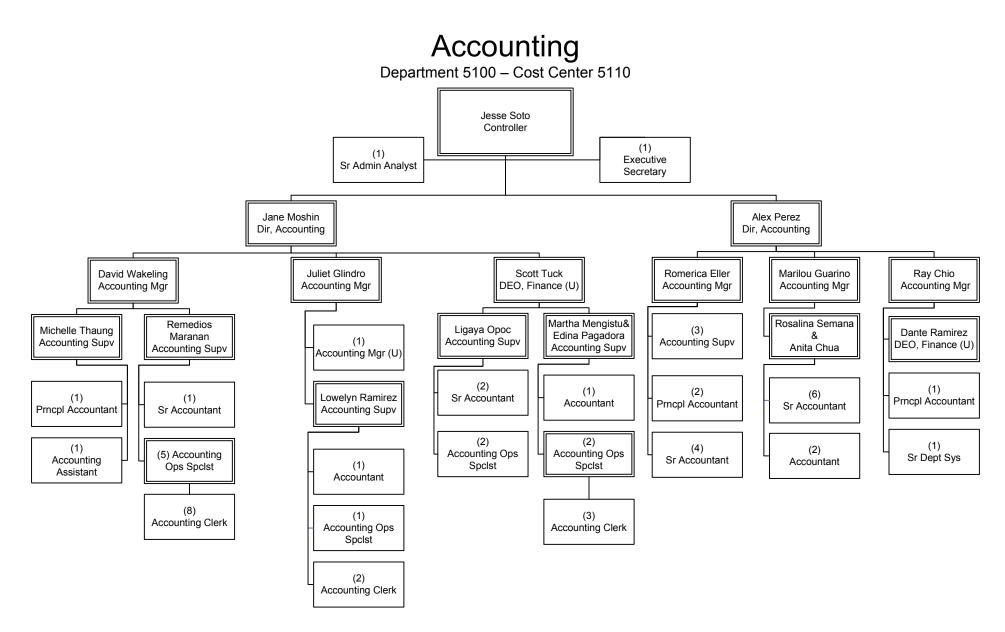
| | | | Office of Management & Budget | | | |
|------------------|-----------------------|------------|-------------------------------|----------------------|-----|---------------------|
| FTEs by Union | Finance & Treasury | Accounting | TAP Operations | Local Programming | OMB | Department Total |
| Non-Contract | 28 | 47 | 26 | 17 | 34 | 166 |
| TCU | 1 | 23 | 41 | | | 65 |
| AFSCME | | | 3 | | | 3 |
| Grand Total | 29 | 70 | 84 | 17 | 34 | 234 |

Finance and Budget FTE's

Treasury Department 5200 – Cost Centers 5210, 5211

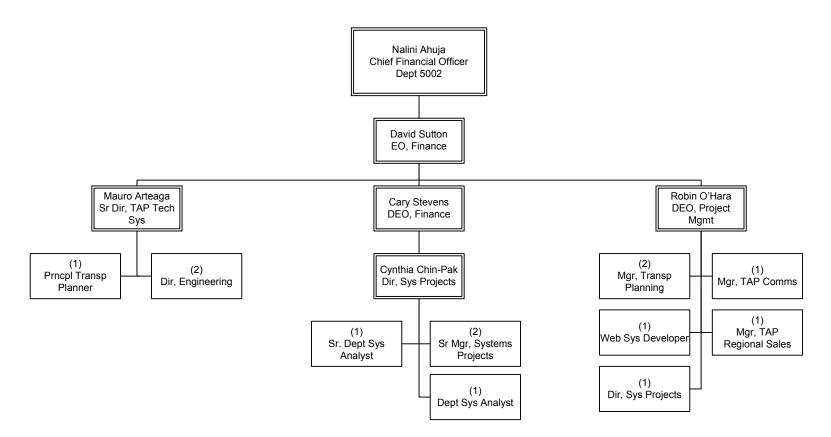


FINANCE & BUDGET Finance & Treasury



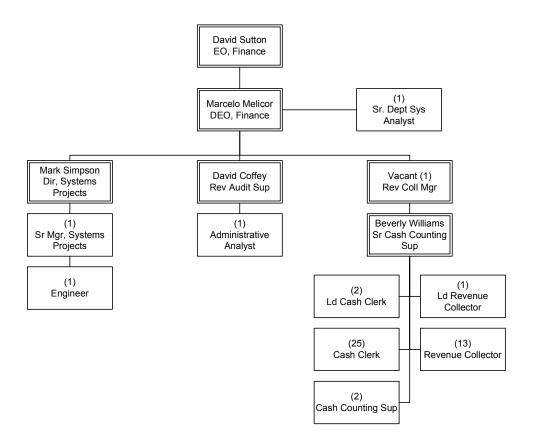
(U)=Underfill





Revenue Collection

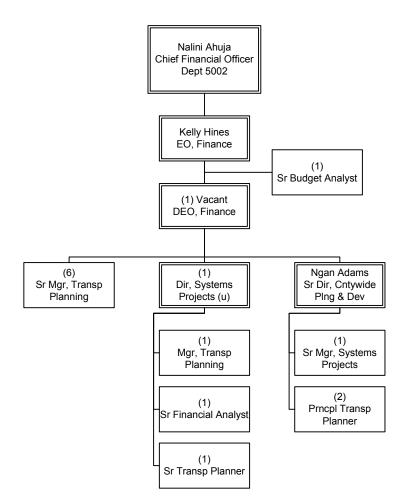
Department 2004 – Cost Center 5440



FINANCE & BUDGET TAP Operations `

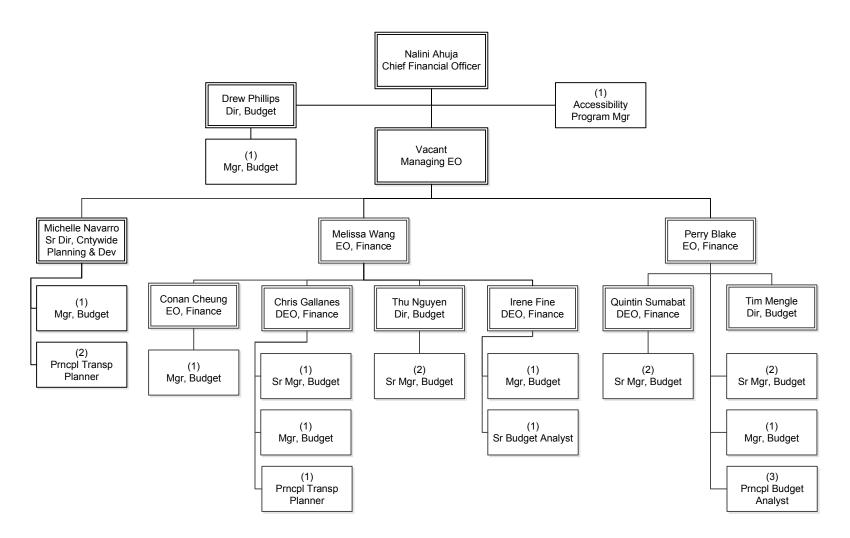
Local Programming

Department 5600 - Cost Center 4430



Office of Management & Budget

Department 5600 - Cost Center 5610

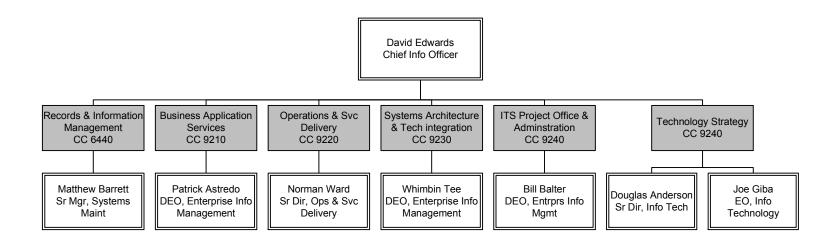


FINANCE & BUDGET Office of Management & Budget

INFORMATION TECHNOLOGY

Information & Technology Services

Overview



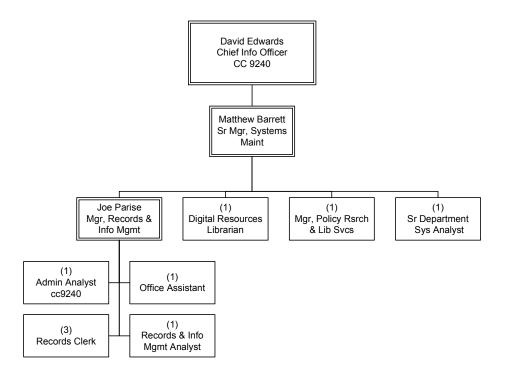
INFORMATION TECHNOLOGY SERVICES Overview

Information Technology Services FTE's

| FTEs by Union | Department Total |
|---------------|------------------|
| Non-Contract | 92 |
| ATU | 36 |
| TCU | 11 |
| AFSCME | 4 |
| Grand Total | 143 |

Research & Records Information Management

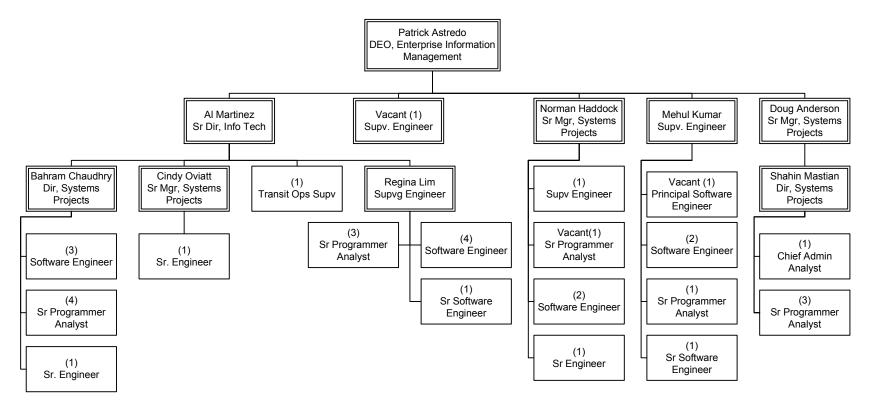
Department 9200 - Cost Center 6440



INFORMATION TECHNOLOGY SERVICES Research & Records Information Management

Information Management

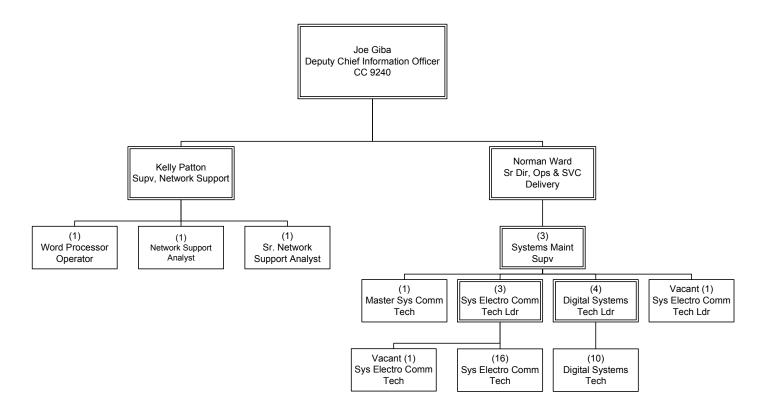
Department 9200 – Cost Center 9210



INFORMATION TECHNOLOGY SERVICES Information Management

Operations and Service Delivery

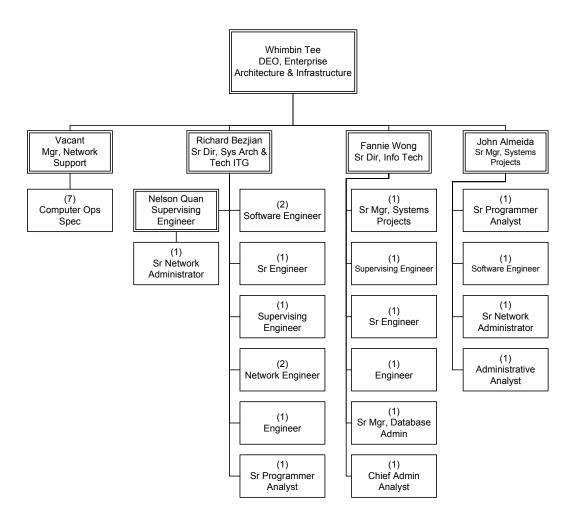
Department 9200 - Cost Center 9220



INFORMATION TECHNOLOGY SERVICES Operations and Service Delivery

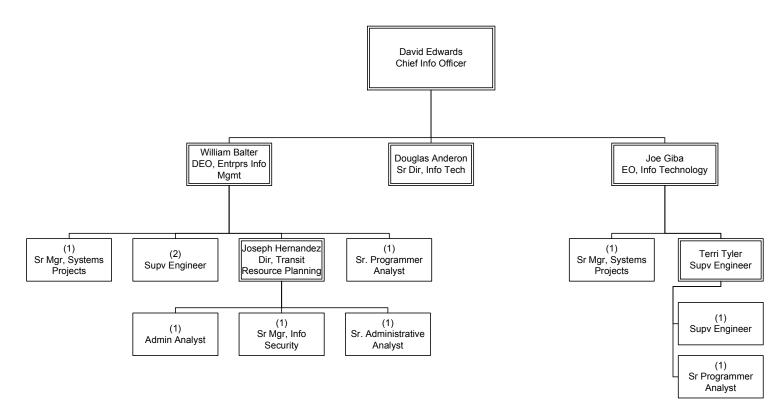
Systems Architecture and Technology Integration

Department 9200 - Cost Center 9230



INFORMATION TECHNOLOGY SERVICES Systems Architecture and Technology Integration

ITS Project Office & Administration Department 9200 – Cost Center 9240

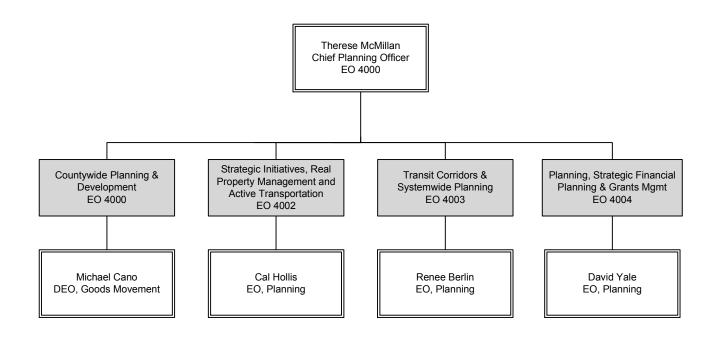


INFORMATION TECHNOLOGY SERVICES **ITS Project Office & Administration**

PLANNING AND DEVELOPMENT

Countywide Planning & Development

Department Overview



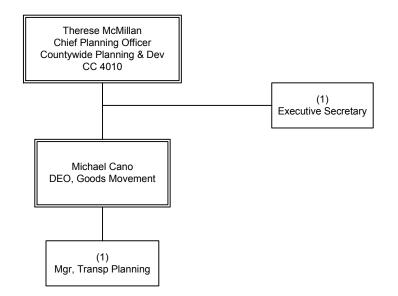
COUNTYWIDE PLANNING & DEVELOPMENT Overview

Planning & Development FTE's

| FTEs by Union | Countywide Planning & Development | Strategic Initiatives & Real Property Management and Active Transportation | Transit Corridors & Systemwide Planning | Planning, Strategic Financial Planning, & Grants Management | Department Total |
|---------------|---|--|---|---|---------------------|
| Non-Contract | 4 | 64 | 45 | 50 | 163 |

Executive Office Countywide Planning & Development

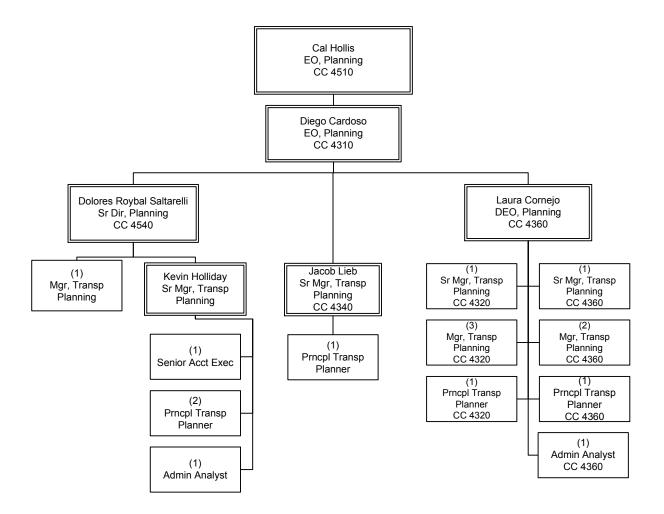
Department 4001 - Cost Center 4010



COUNTYWIDE PLANNING & DEVELOPMENT Countywide Planning & Development

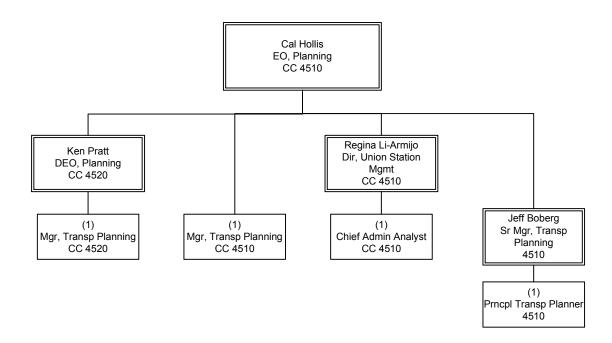
Active Transportation, Sustainability & Shared Mobility

Department 4300 - Cost Centers 4310, 4320, 4340, 4360, 4540



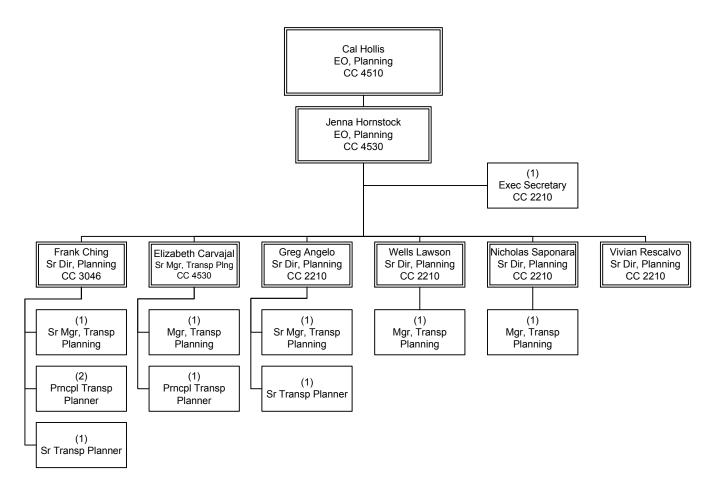
Strategic Initiatives Department

Department 4500 - Cost Centers 4510, 4520



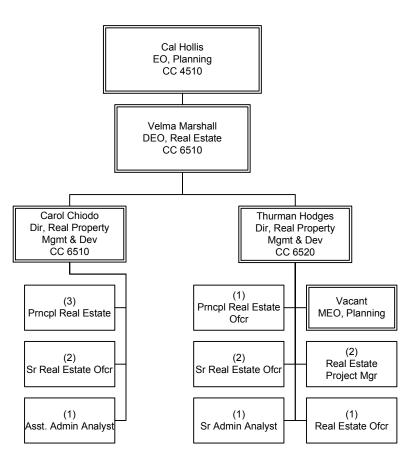
Joint Development and Real Estate

Department 4800 - Cost Centers 2210, 3046, 4530



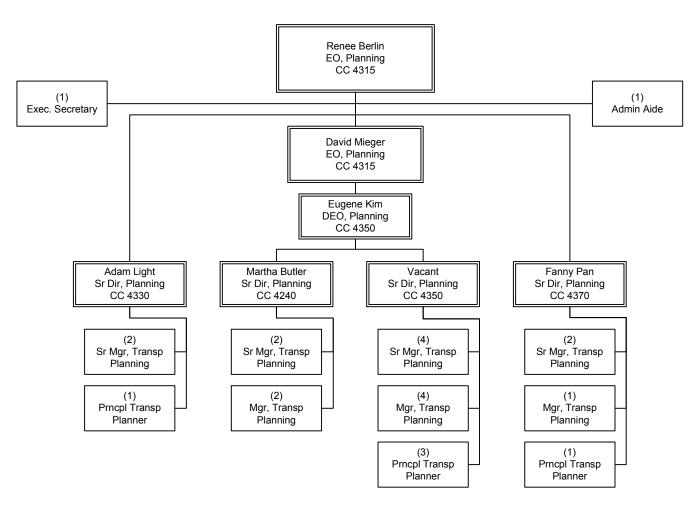
Joint Development and Real Estate

Department 4800 - Cost Centers 6510 & 6520



Transit Corridors and Systemwide Planning

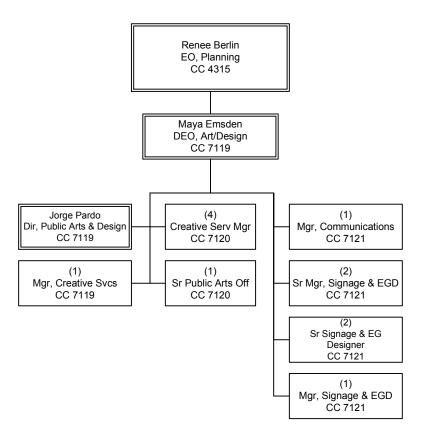
Department 4301 - Cost Centers 4240, 4315, 4330, 4350, 4370



COUNTYWIDE PLANNING & DEVELOPMENT Transit Corridors & Systemwide Planning

Transit Corridors and Systemwide Planning

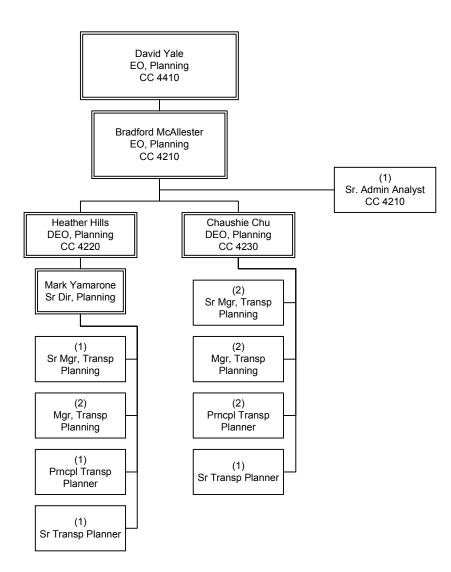
Department 4301 - Cost Centers 7119, 7120, 7121



COUNTYWIDE PLANNING & DEVELOPMENT Transit Corridors & Systemwide Planning

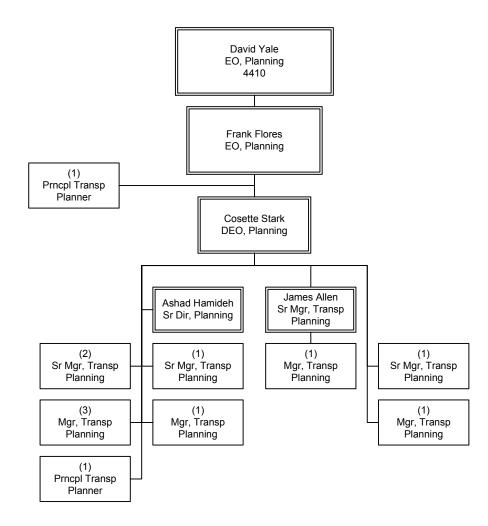
Long Range Planning & Coordination

Department 4200 - Cost Centers 4210, 4220, 4230



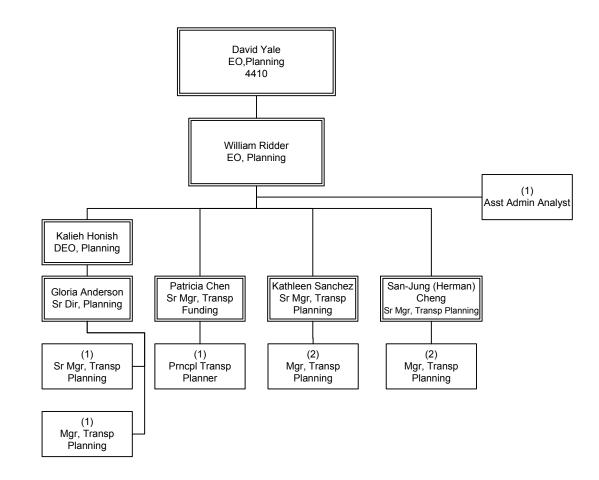
Regional Grants Management

Department 4400 - Cost Center 4440



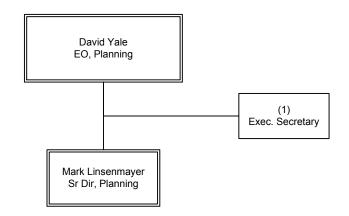
Strategic Financial Planning & Programming

Department 4401 – Cost Center 4420

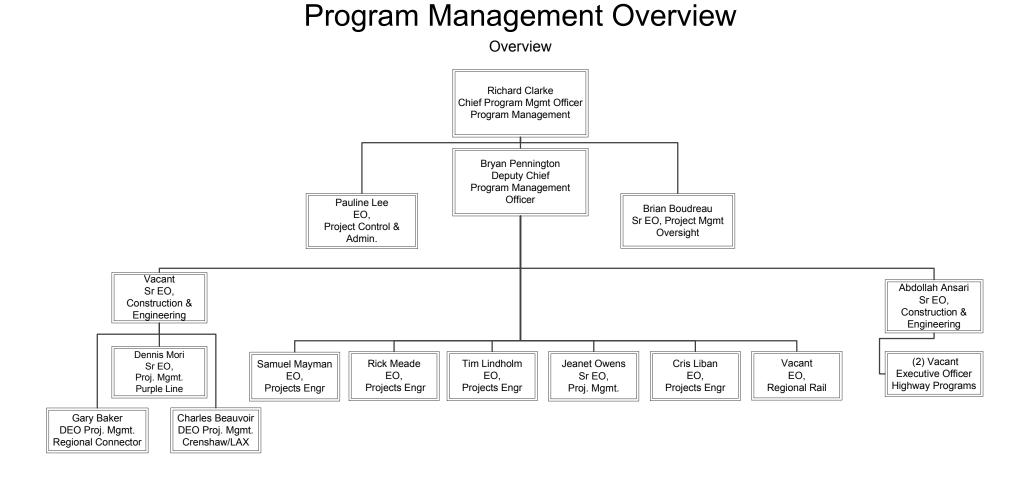


Executive Office, Planning/Strategic Financial Planning/ Grants Management

Department 4402 – Cost Center 4410



PROGRAM MANAGEMENT



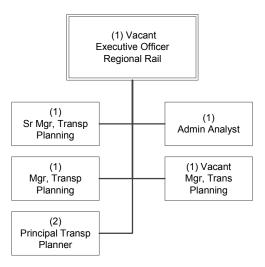
PROGRAM MANAGEMENT Overview

| | FTEs by Union | Regional Rail | Highway Program Project Managemer Delivery Transit | | Program Control | Department Total | |
|---|------------------|------------------|--|-----|--------------------|---------------------|--|
| ٢ | Non-Contract | 7 | 25 | 157 | 45 | 234 | |

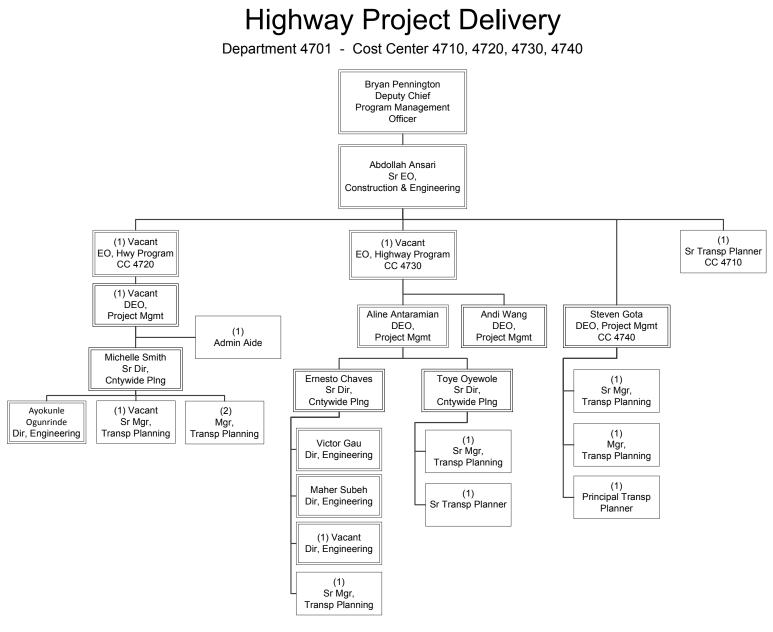
Program Management FTE's

Regional Rail

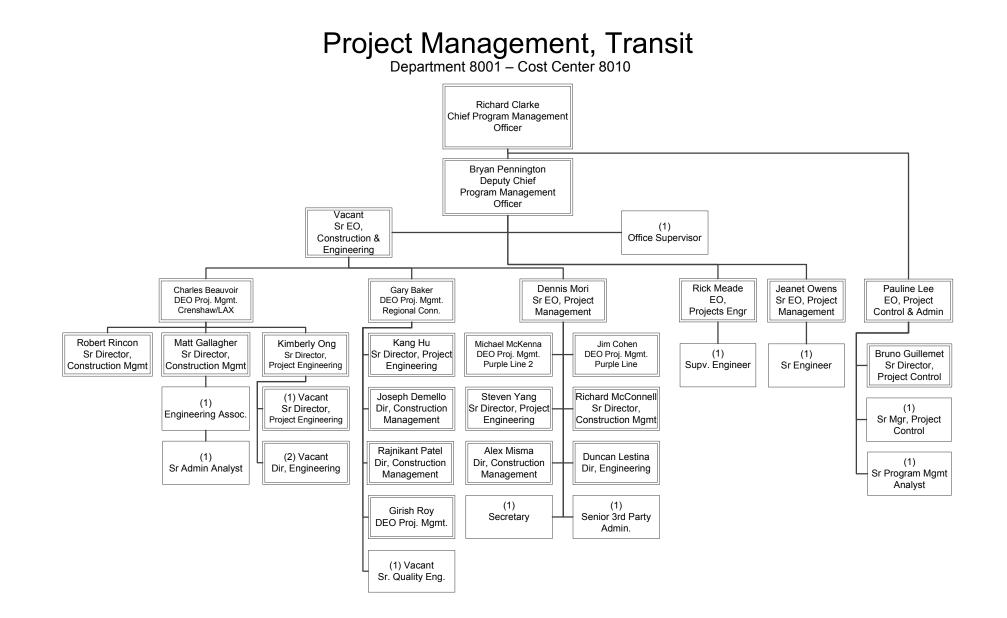
Department 2402 - Cost Center 2415



PROGRAM MANAGEMENT Regional Rail

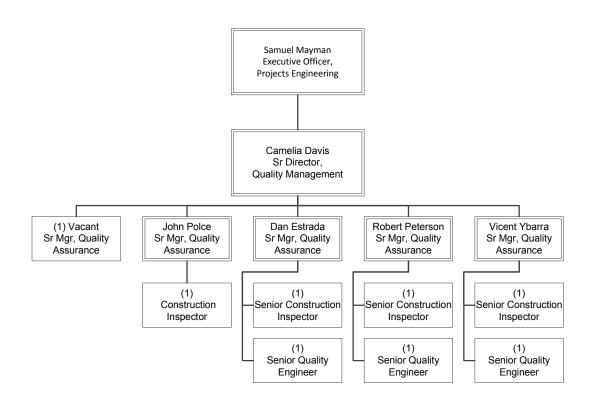


Program Management Highway Project Delivery



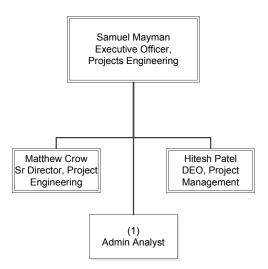
Quality Management

Department 8100 – Cost Center 8110



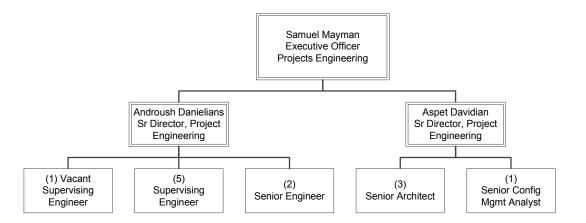
Engineering Management

Department 8300 - Cost Center 8310



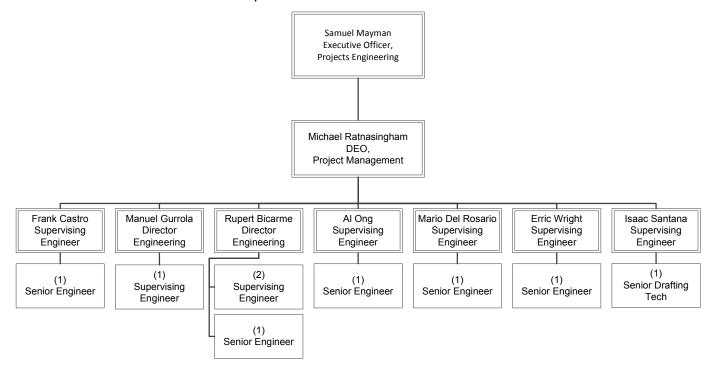
Major Capital Project Engineering

Department 8300 – Cost Center 8320



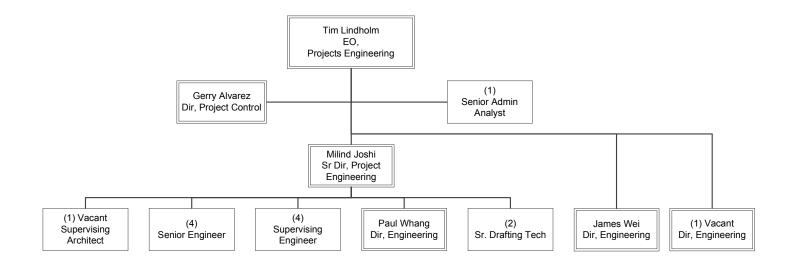
Systems Engineering

Department 8300 - Cost Center 8330



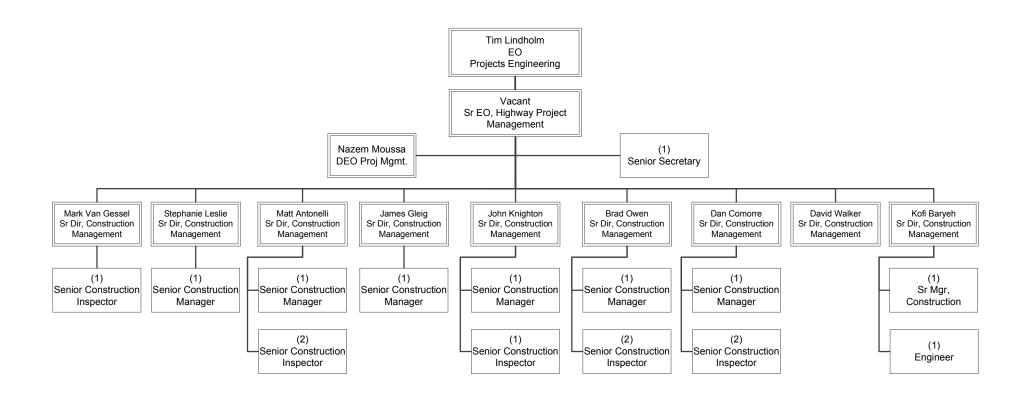
Facilities Engineering - Operations

Department 8300 - Cost Center 8380



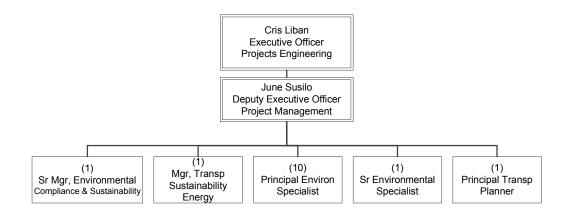
Construction Management

Department 8400 - Cost Center 8410



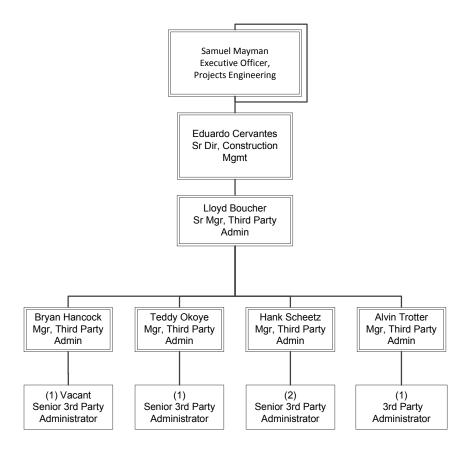
Environmental Compliance & Sustainability

Department 8400 – Cost Center 8420



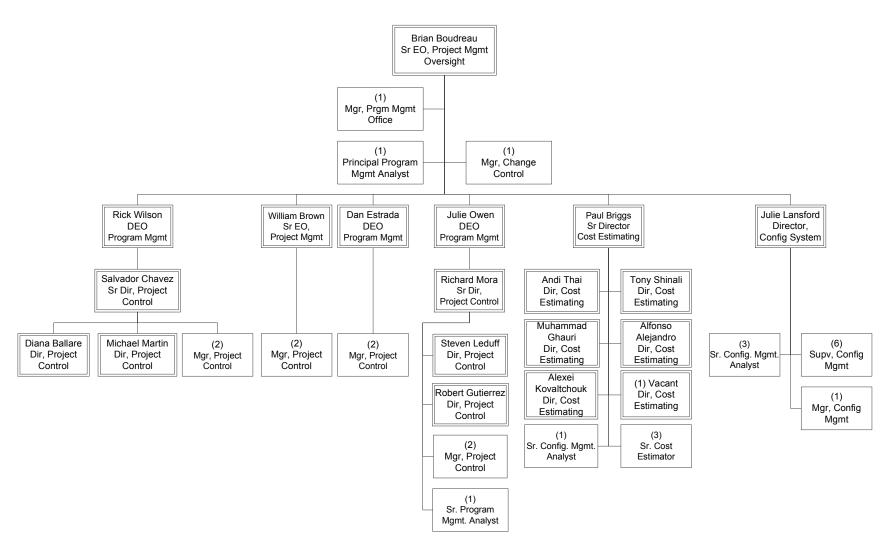
Third Party Administration

Department 8400 - Cost Center 8430



Program Control

Department 8600 – Cost Center 8610

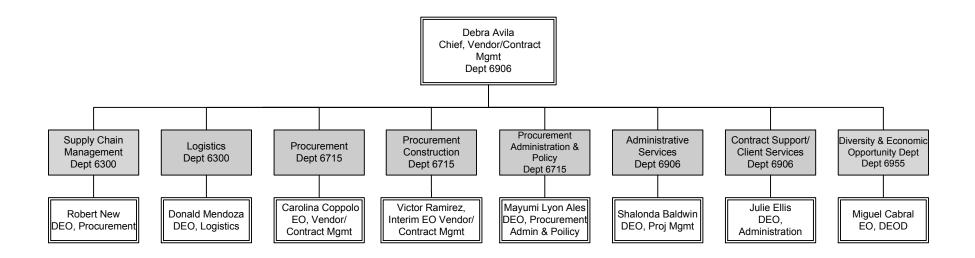


PROGRAM MANAGEMENT Program Control

VENDOR/ CONTRACT MANAGEMENT

Vendor Contract Management

Overview

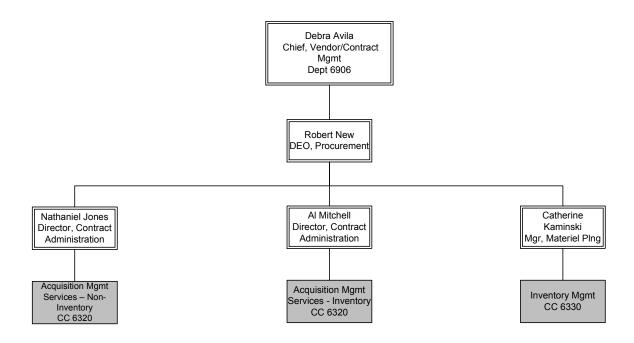


VENDOR/CONTRACT MANAGEMENT Overview

| FTEs by Union | Supply Chain Management | Procurement | Administrative Services | Contract Support/ Client Services | Diversity & Economic Opportunity | Department Total |
|---------------|----------------------------|-------------|----------------------------|--------------------------------------|--|---------------------|
| Non-Contract | 51 | 67 | 6 | 9 | 25 | 158 |
| ATU | 3 | | | | | 3 |
| TCU | 139 | | | 5 | | 144 |
| AFSCME | 15 | | | | | 15 |
| Grand Total | 208 | 67 | 6 | 14 | 25 | 320 |

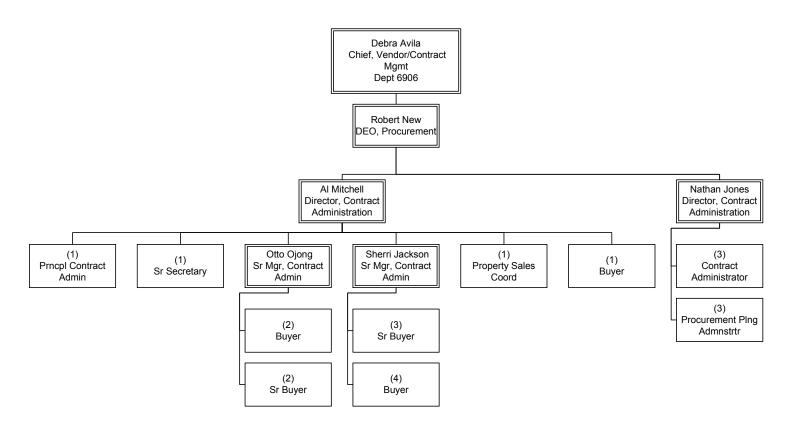
Supply Chain Management

EO 6900 - Department 6300 Overview



VENDOR/CONTRACT MANAGEMENT Supply Chain Management **Acquisition Management Services**

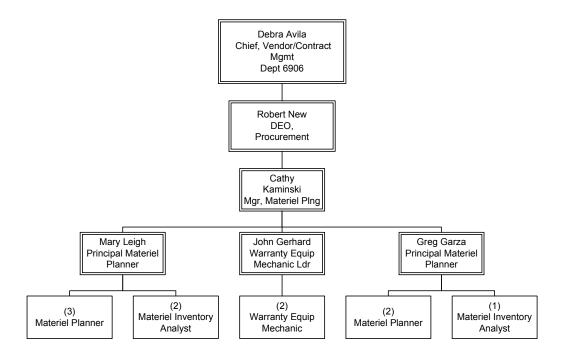
Department 6300 - Cost Center 6320



VENDOR/CONTRACT MANAGEMENT Supply Chain Management

Inventory Management

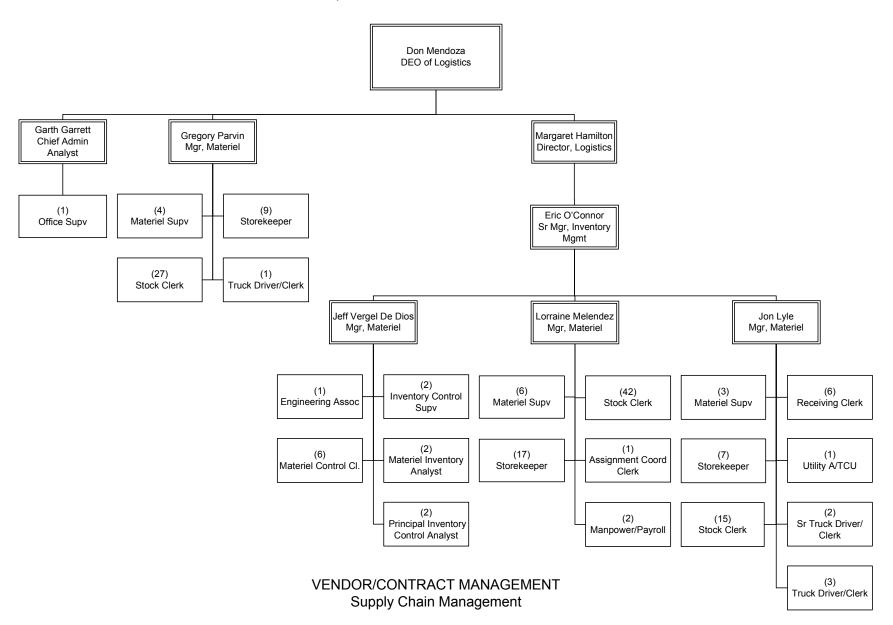
Department 6300 - Cost Center 6330



VENDOR/CONTRACT MANAGEMENT Supply Chain Management

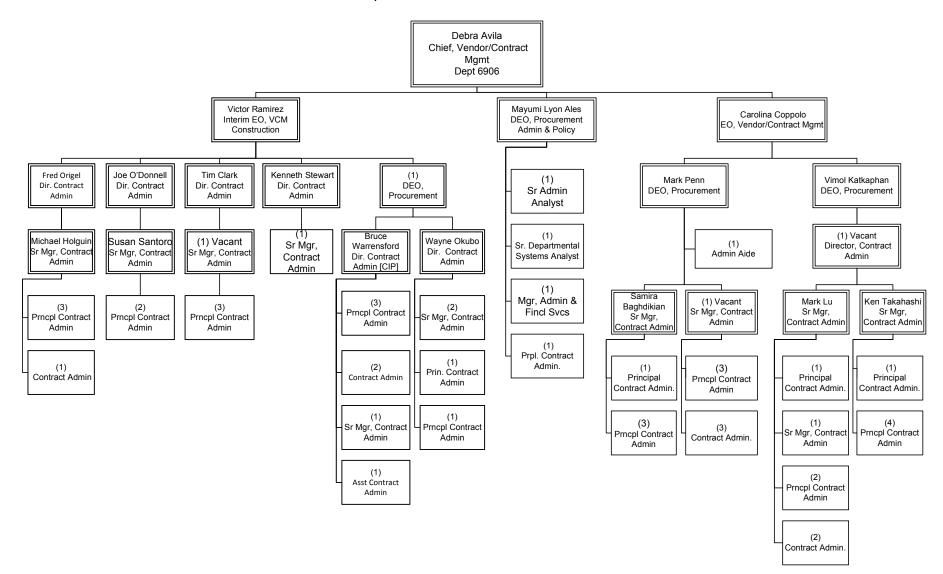
Logistics

Department 6300 - Cost Center 6350



Procurement

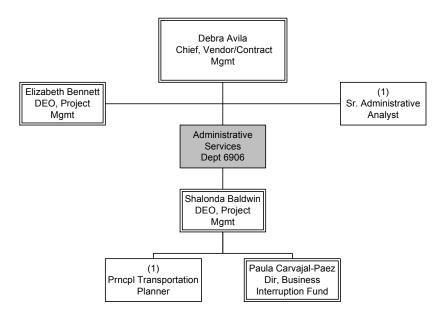
Department 6715 - Cost Center 6940



VENDOR/CONTRACT MANAGEMENT Procurement

Administrative Services

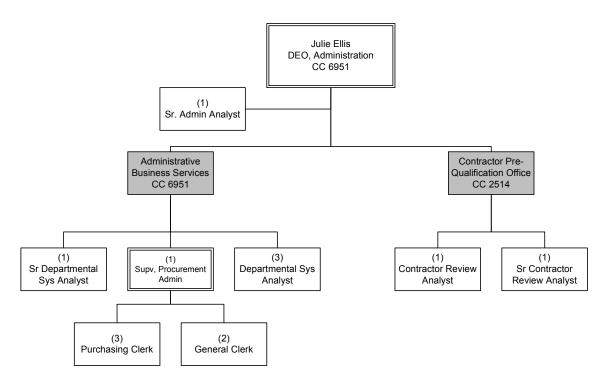
Department 6906 – Cost Center 6915



VENDOR/CONTRACT MANAGEMENT Administrative Services

Contract Support/Client Services

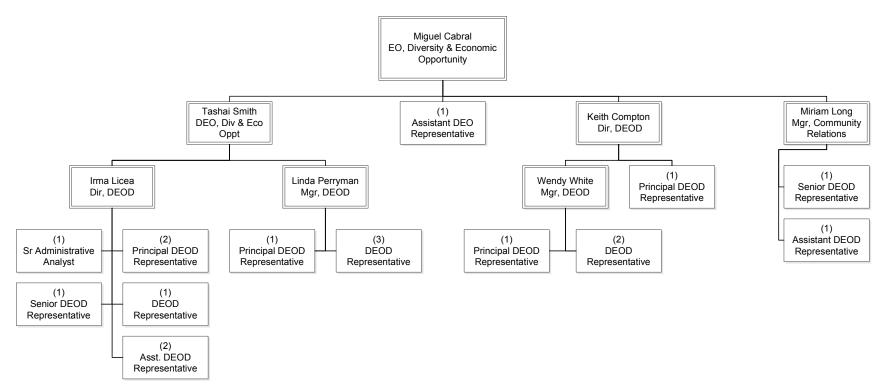
Department 6950 - Cost Centers 2514 & 6951



VENDOR/CONTRACT MANAGEMENT Contract Support/Client Services

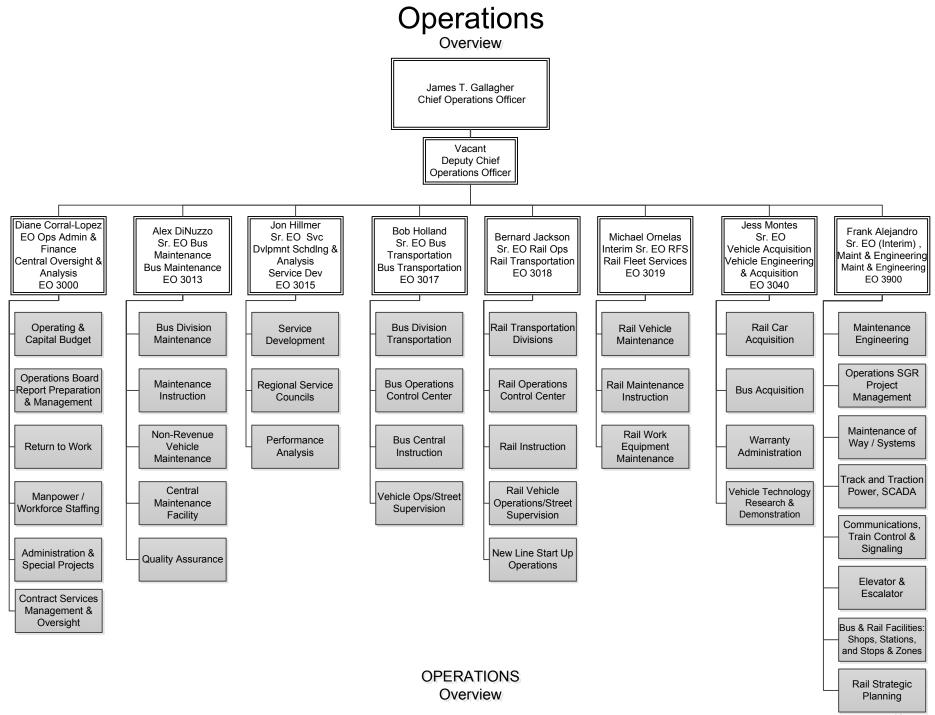
Diversity & Economic Opportunity Department

Department 6955 – Cost Center 2130



VENDOR/CONTRACT MANAGEMENT Diversity & Economic Opportunity Department

OPERATIONS



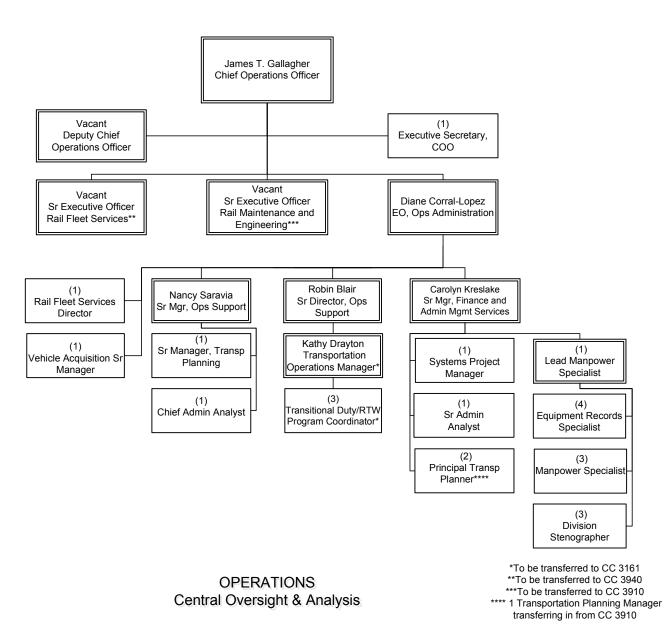
Operations FTE's

| FTEs by Union | Central Oversight & Analysis | Bus Maintenance | Service Development | Bus Transportation | Rail Transportation | Rail Fleet Svcs Engineering & Maintenance | | Maintenance and Engineering | Department Total |
|------------------|------------------------------------|--------------------|------------------------|-----------------------|------------------------|---|----|-----------------------------------|------------------|
| Non-Contract | 22 | 53 | 33 | 50 | 24 | 13 | 22 | 58 | 275 |
| ATU | | 1,468 | | | | 379 | 19 | 457 | 2,323 |
| TCU | 11 | 69 | 5 | 20 | 37 | 12 | 2 | 234 | 390 |
| AFSCME | | 105 | 8 | 317 | 158 | 43 | 4 | 83 | 718 |
| SMART | | | 45 | 3,634 | 422 | | | | 4,101 |
| Grand Total | 33 | 1,695 | 91 | 4,021 | 641 | 447 | 47 | 832 | 7,807 |

Central Oversight & Analysis

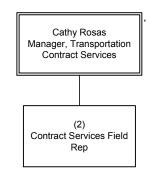
Operations - Executive Office

Department 3001 - Cost Center 3010



Contract Services

Department 3011 – Cost Center 3590

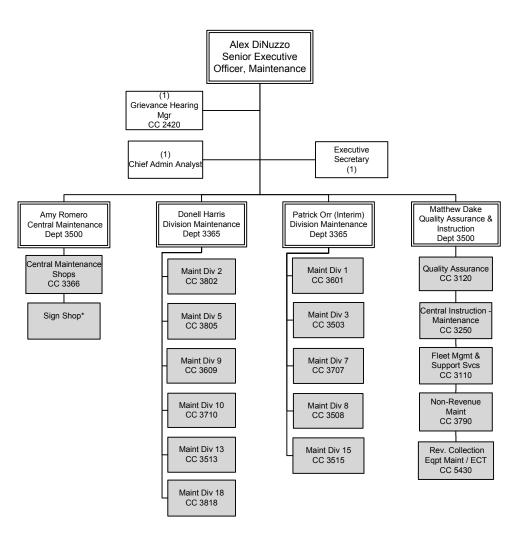


OPERATIONS Central Oversight & Analysis

Bus Maintenance

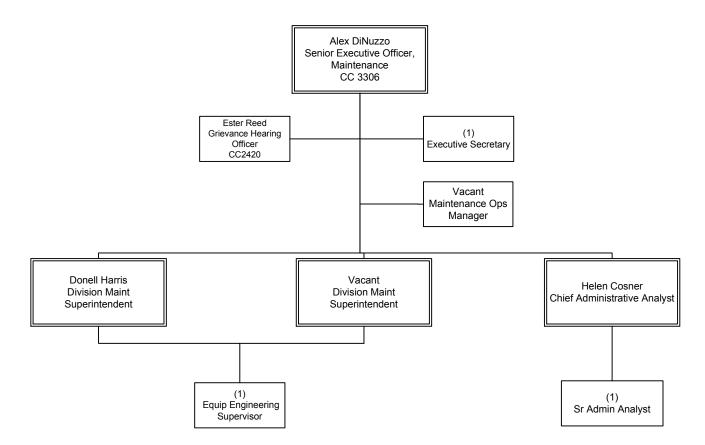
Bus Maintenance

EO 3013 Overview



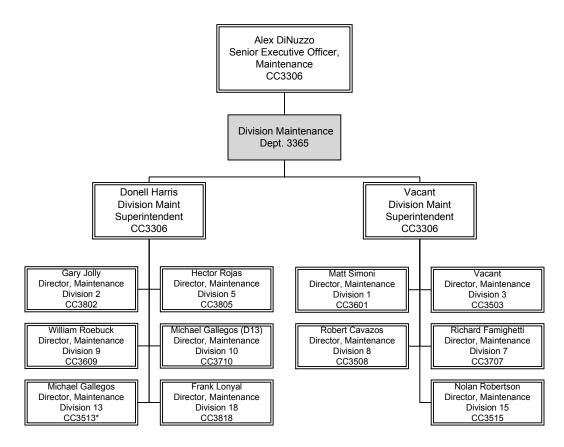
Executive Director, Bus Maintenance

Department 3364 – Cost Center 3306

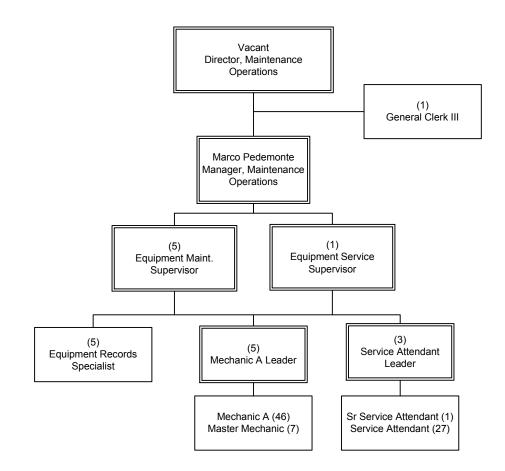


Division Maintenance

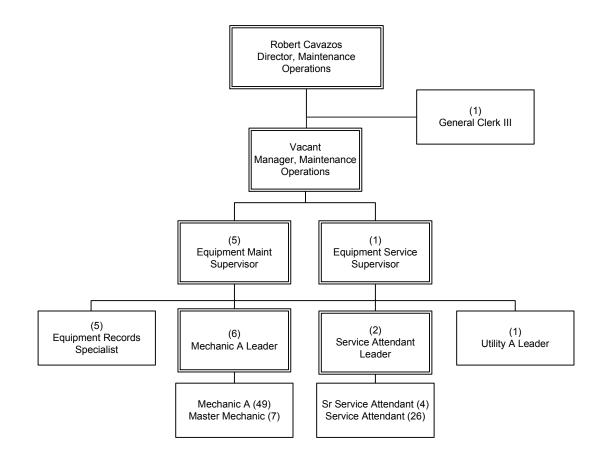
Department 3365 Overview



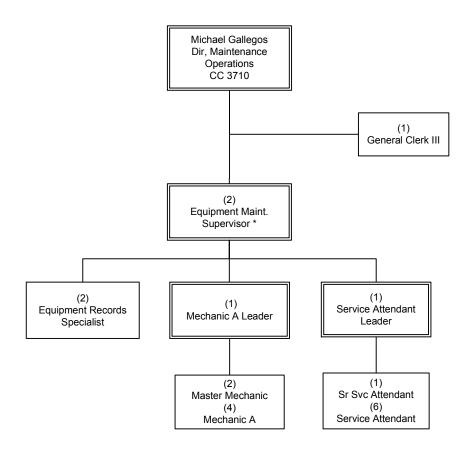
Department 3365 – Cost Center 3503



Department 3365 - Cost Center 3508

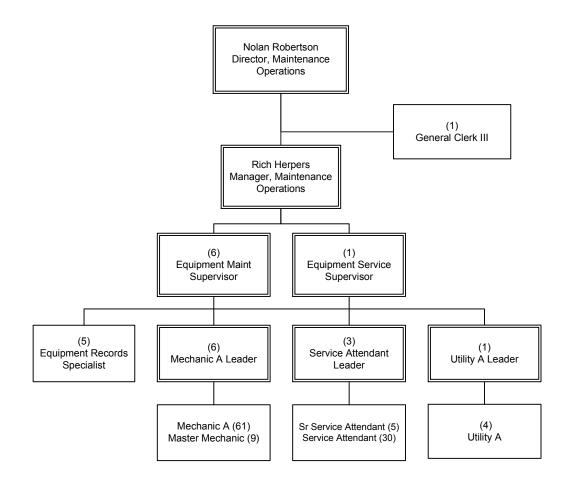


Department 3365 - Cost Center 3513

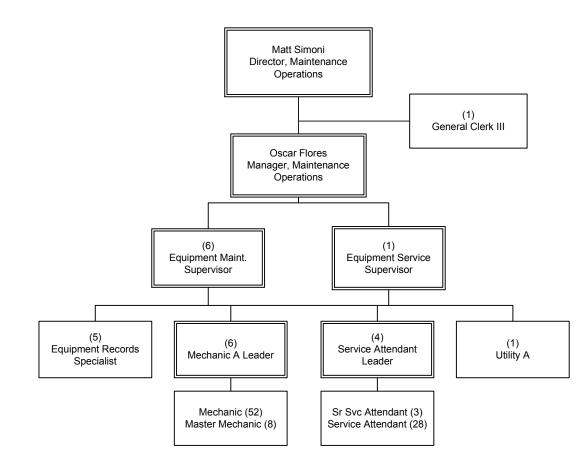


OPERATIONS Bus Maintenance * One (1) EMS position transferred from CC3250. ** Difference from budget to actual is transfer of FTEs from CC3710.

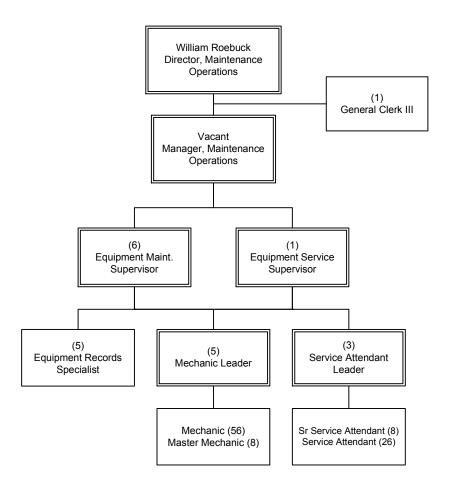
Department 3365 - Cost Center 3515



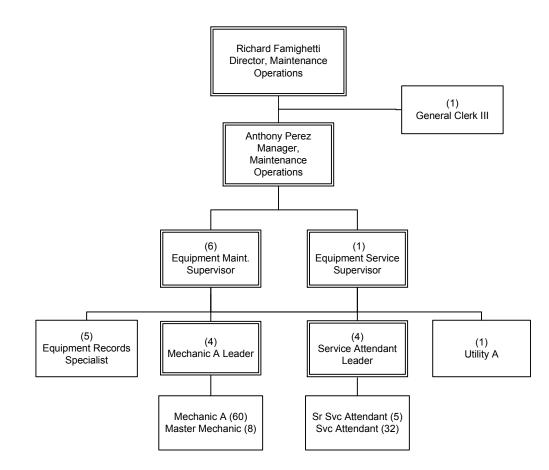
Department 3365 - Cost Center 3601



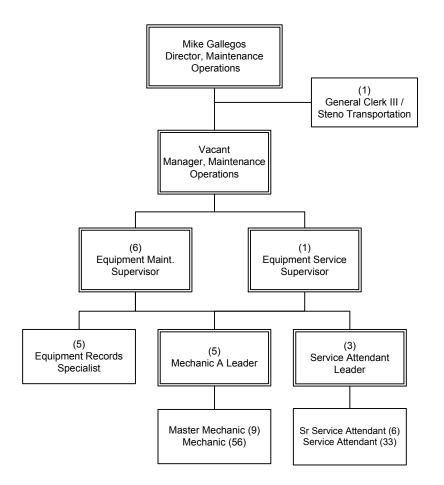
Department 3365 – Cost Center 3609



Department 3365 - Cost Center 3707

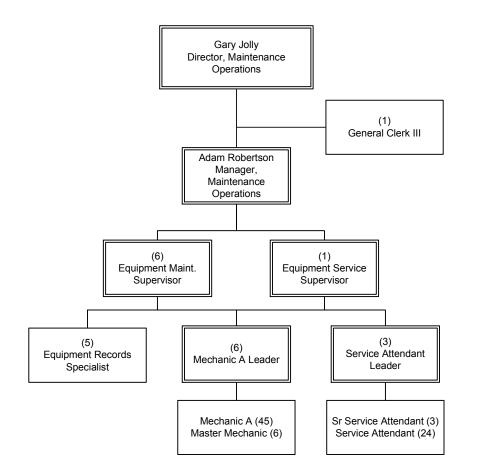


Department 3365 - Cost Center 3710

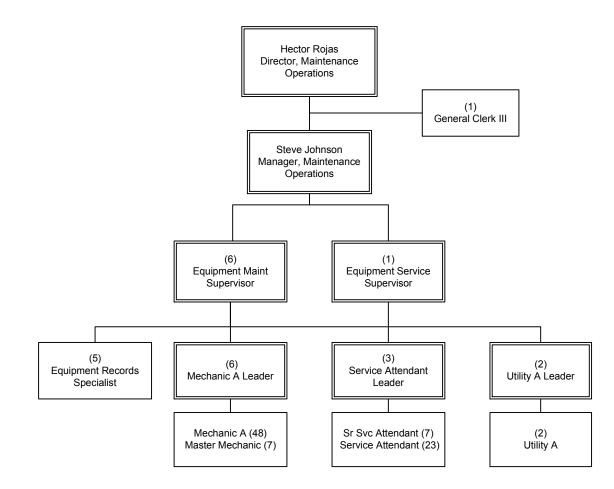


OPERATIONS Bus Maintenance $^{\ast}\,$ Difference from budget to actual is transfer of FTEs to CC 3513.

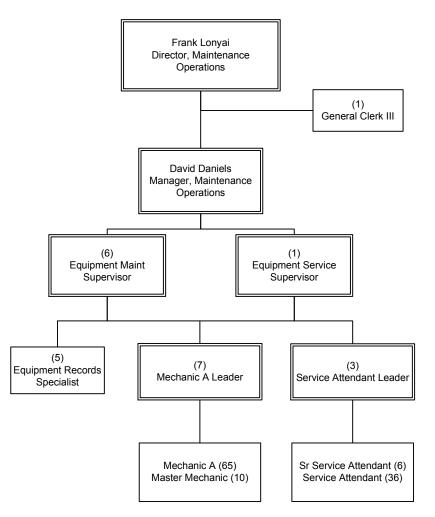
Department 3365 – Cost Center 3802



Department 3365 - Cost Center 3805

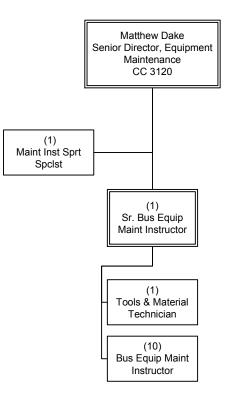


Department 3365 - Cost Center 3818



Maintenance Instruction

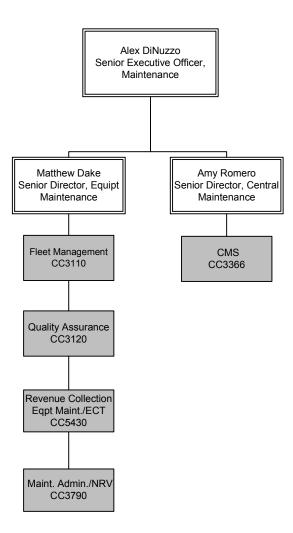
Department 3368 - Cost Center 3250



* One (1) EMS position transferred to cc 3513.

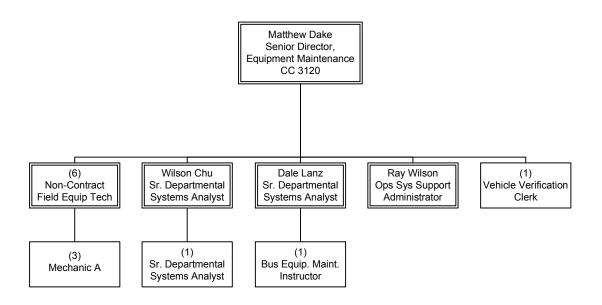
Central Maintenance

Department 3500 Overview



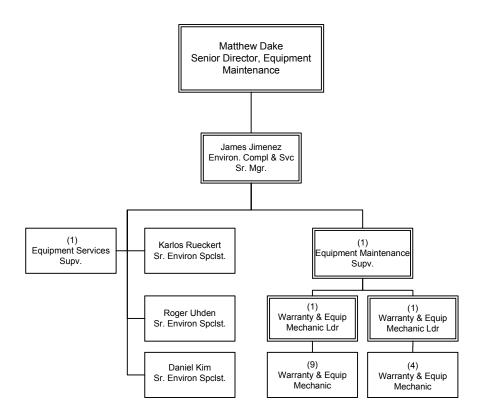
Fleet Management and Support Services

Department 3500 - Cost Center 3110



Quality Assurance

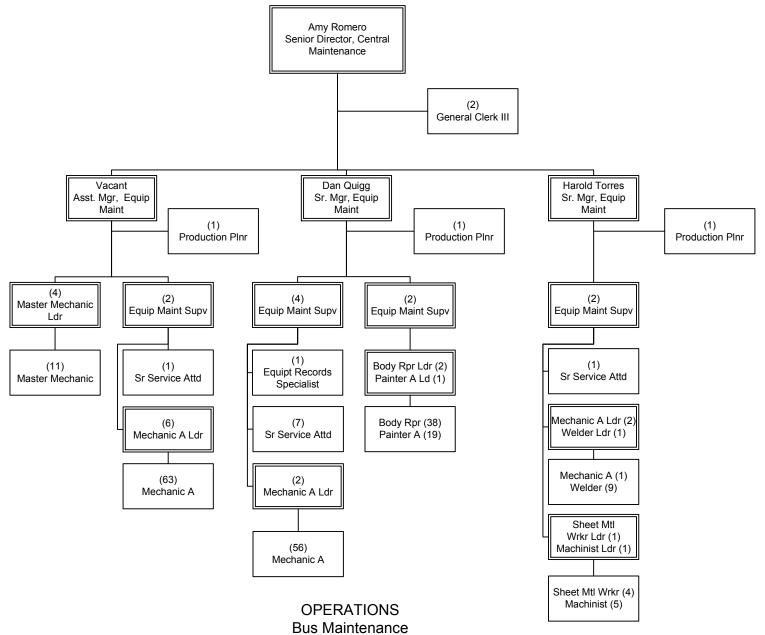
Department 3500 - Cost Center 3120



* 2 of the Mechanic A positions are filled with ATU FTEs.

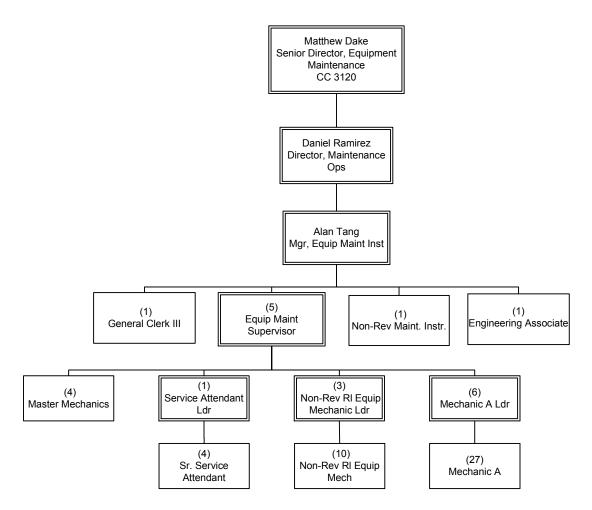
Central Maintenance Shops

Department 3500 - Cost Center 3366



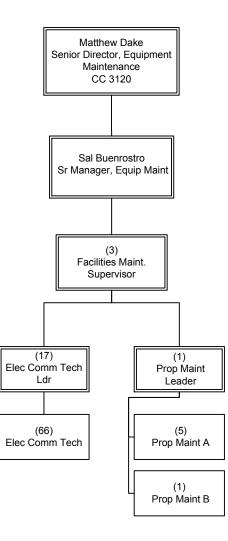
Maintenance Administration/Non-Revenue

Department 3500 - Cost Center 3790



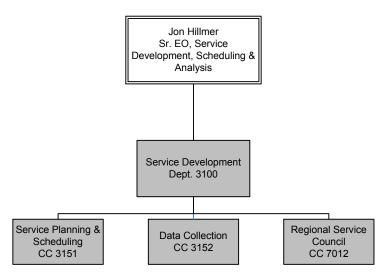
Central Electronics Maintenance Shops

Department 3500 - Cost Center 5430



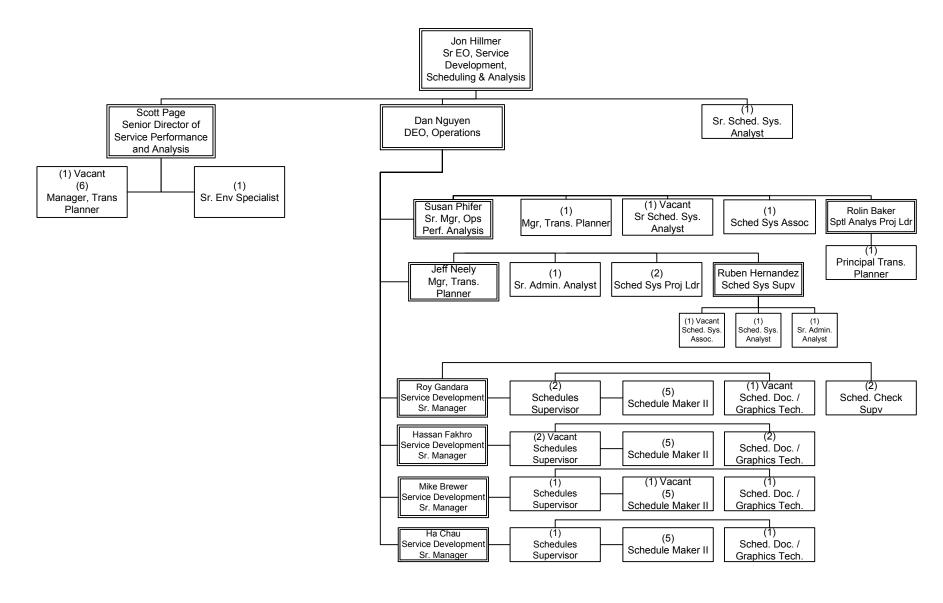
Service Development Service Development (Bus & Rail)

EO 3015 Overview



Service Planning & Scheduling

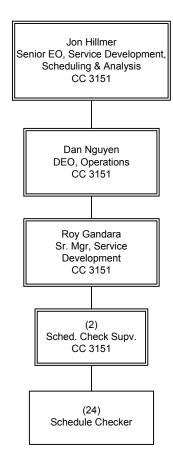
Department 3100 - Cost Center 3151



OPERATIONS Service Development

Data Collection

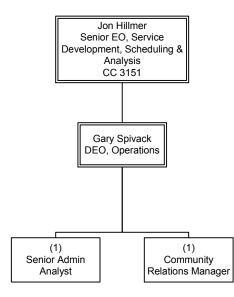
Department 3100 – Cost Center 3152



OPERATIONS Service Development

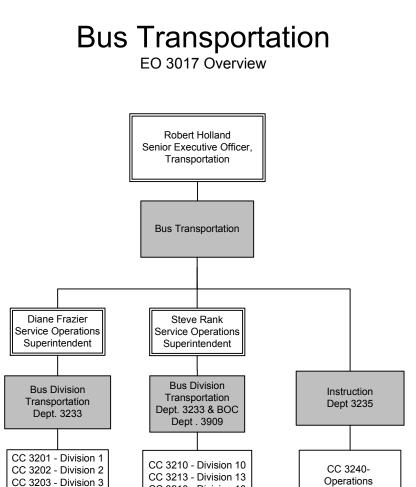
Service Councils

Department 3100 – Cost Center 7012



OPERATIONS Service Development

Bus Transportation



OPERATIONS Bus Transportation

CC 3218 - Division 18

CC 3234 – Vehicle Ops

CC 3230 Bus

Operations Control

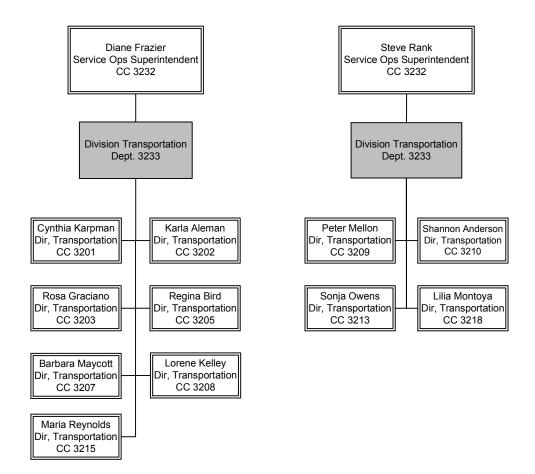
CC 3205 - Division 5

CC 3207 – Division 7

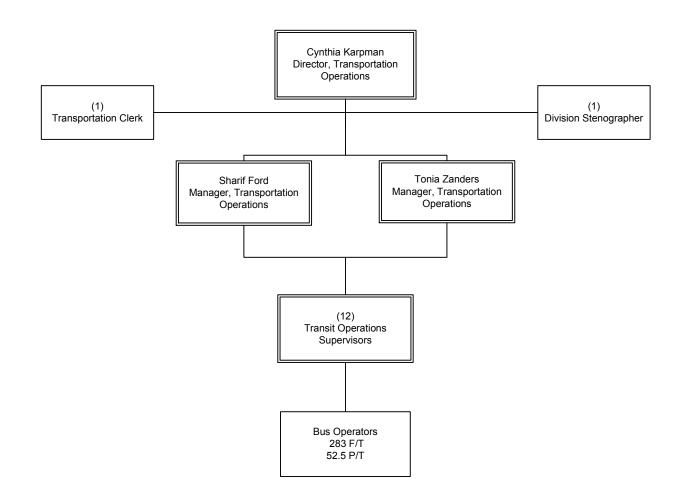
CC 3208 - Division 8

CC 3215 - Division 15

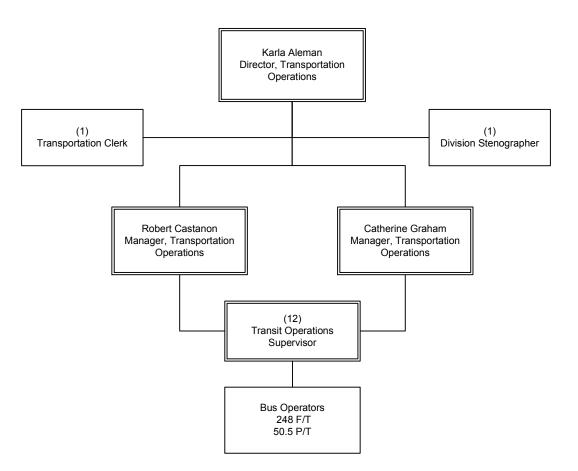
Division Transportation Department 3233 Overview



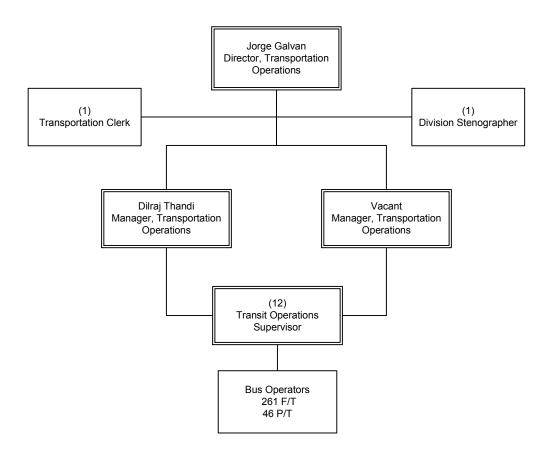
Department 3233 - Cost Center 3201



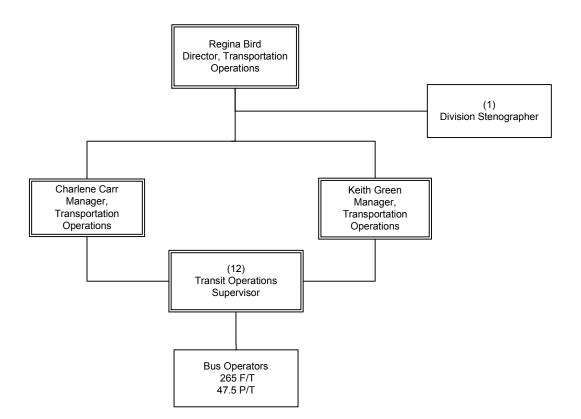
Transportation Division 2 Department 3233 – Cost Center 3202



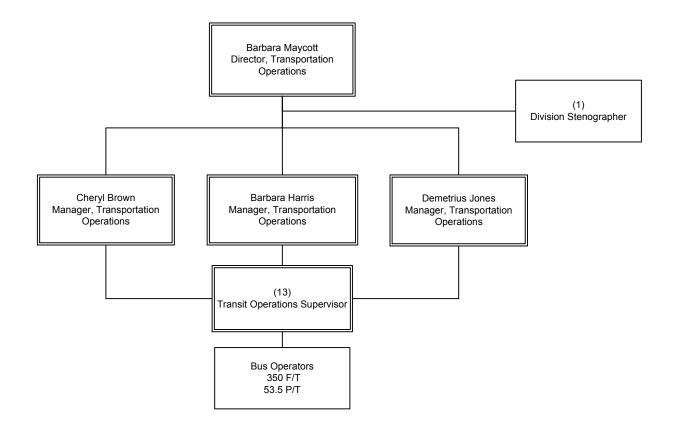
Department 3233 - Cost Center 3203



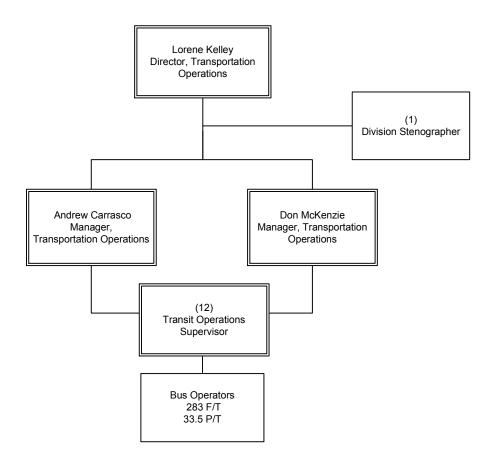
Department 3233 - Cost Center 3205



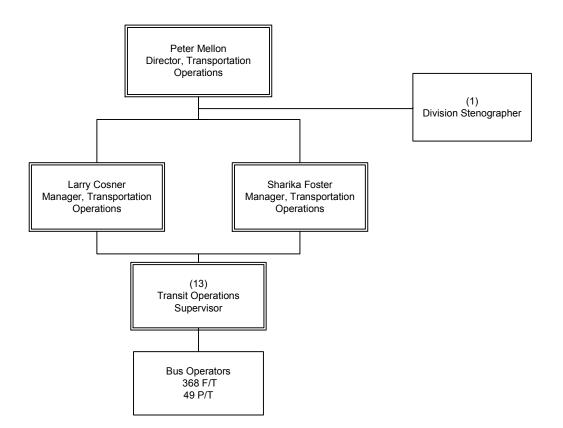
Department 3233 - Cost Center 3207



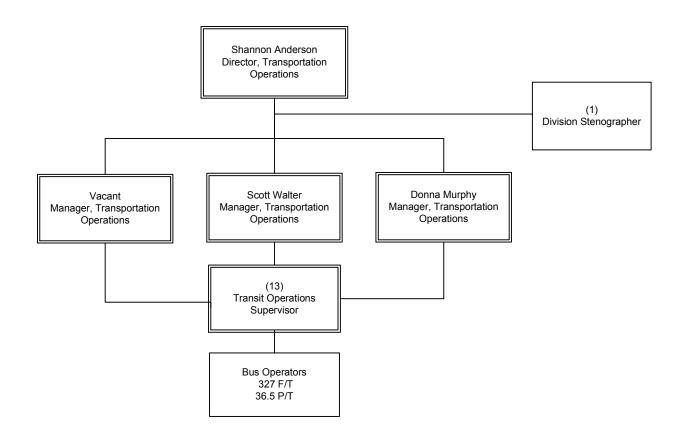
Department 3233 - Cost Center 3208



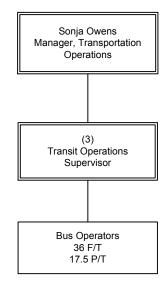
Transportation Division 9 Department 3233 – Cost Center 3209



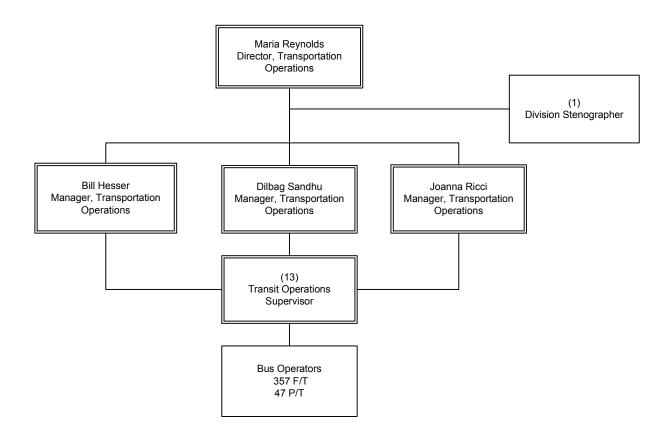
Transportation Division 10 Department 3233 – Cost Center 3210



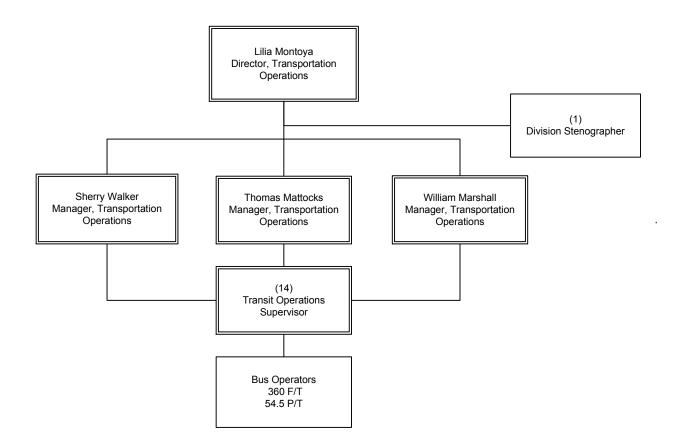
Department 3233 – Cost Center 3213



Department 3233 - Cost Center 3215

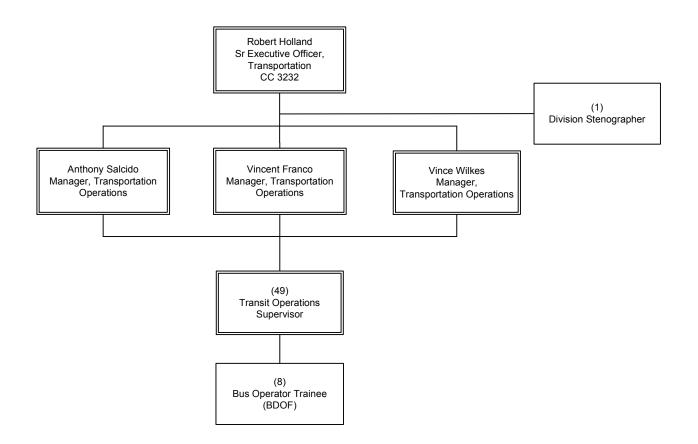


Department 3233 - Cost Center 3218



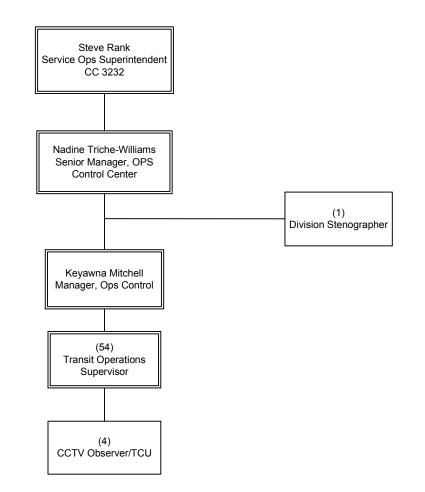
Operations Central Instruction

Department 3231 - Cost Center 3240

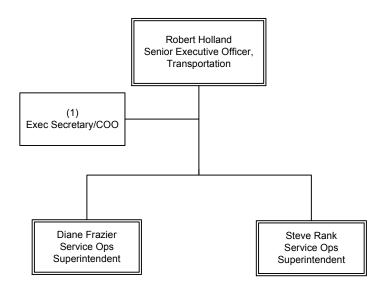


Bus Operations Control

Department 3909 - Cost Center 3230

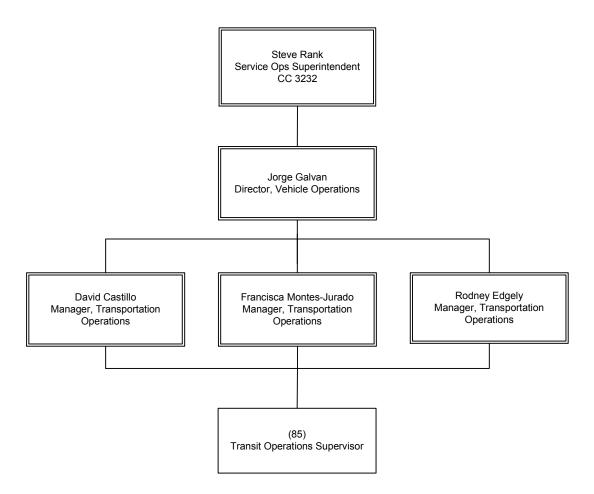


Executive Director, Transportation Department 3231 – Cost Center 3232



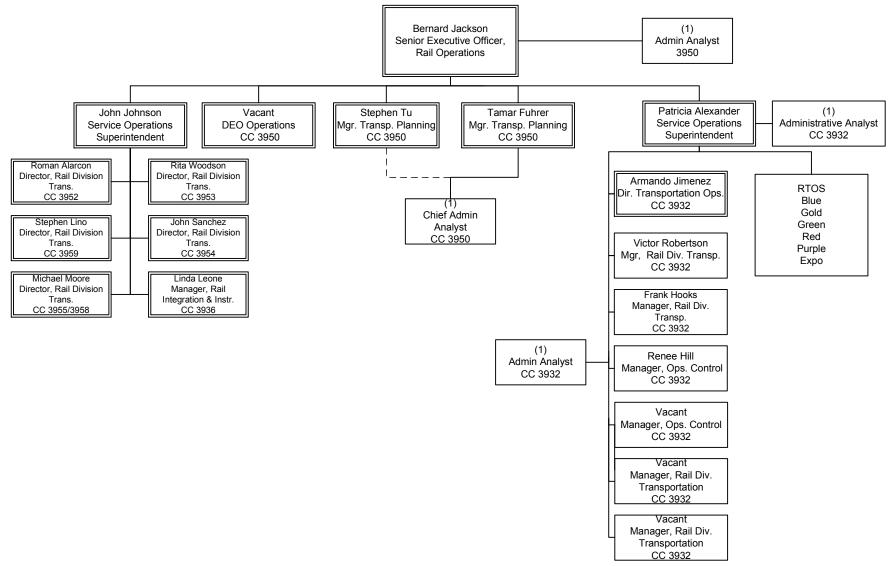
Vehicle Operations

Department 3909 - Cost Center 3234



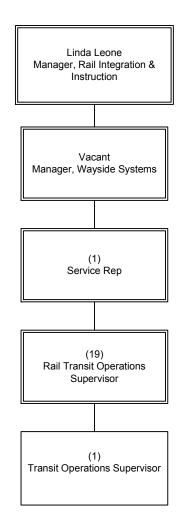
Rail Transportation

EO 3018 Overview



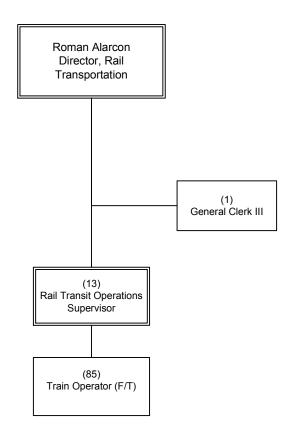
Rail Transit Operations Instruction

Department 3905 - Cost Center 3936



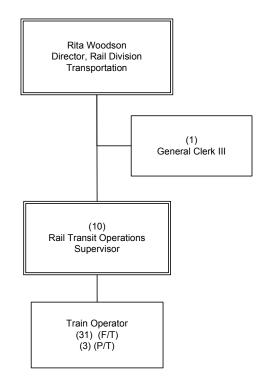
Rail Transit Operations Blue Line

Department 3905 – Cost Center 3952



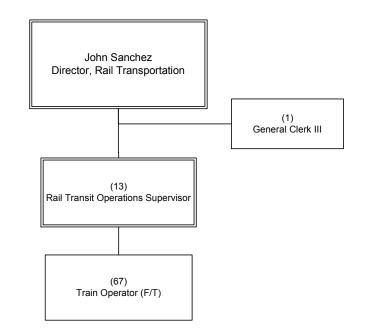
Rail Transit Operations Green Line

Department 3905 – Cost Center 3953



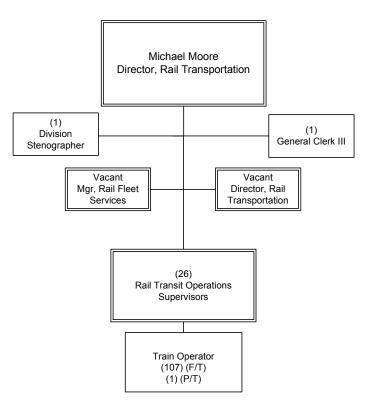
Rail Transit Operations Red Line

Department 3905 - Cost Center 3954



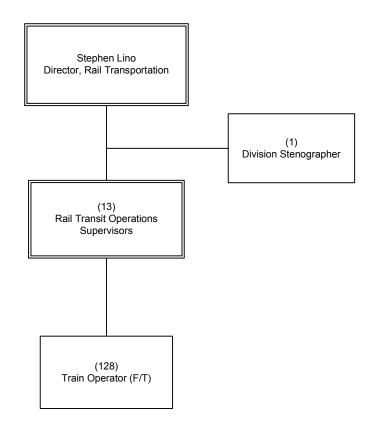
Rail Transit Operations Gold Line

Department 3905 – Cost Center 3955 and 3958



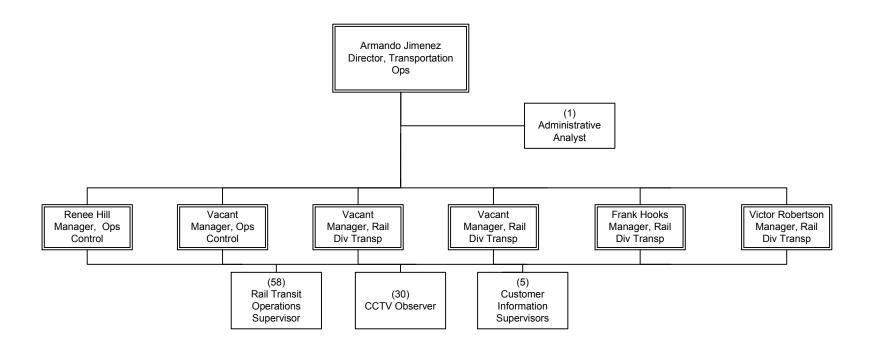
Rail Transit Operations Expo

Department 3905 - Cost Center 3959



Rail Operations Control

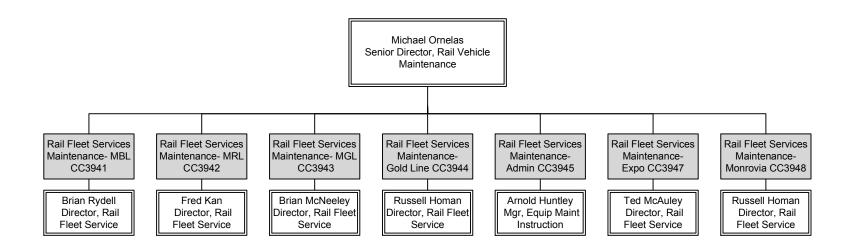
Department 3906 - Cost Center 3932



Rail Fleet Svcs Eng & Maintenance

Rail Fleet Services Engineering & Maintenance

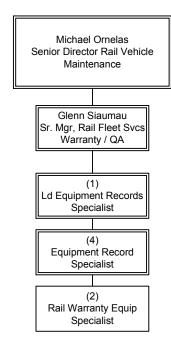
EO 3019 Overview



OPERATIONS Rail Fleet Services Engineering & Maintenance

Rail Fleet Services Acquisitions & Maintenance

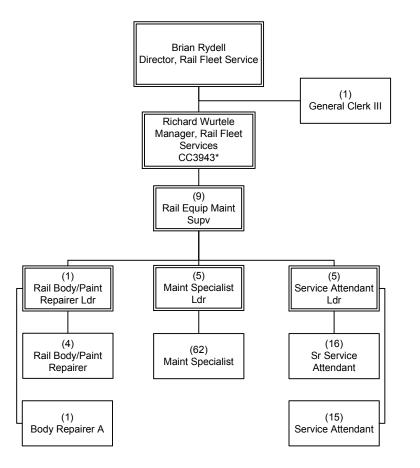
Department 3903 – Cost Center 3940



OPERATIONS Rail Fleet Services Engineering & Maintenance

Rail Fleet Services Maintenance Metro Blue Line

Department 3903 - Cost Center 3941

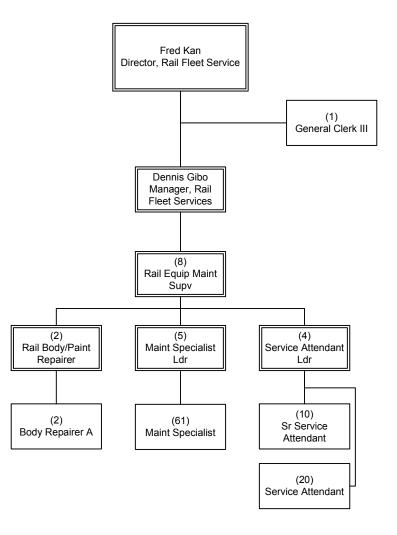


*1 NC FTE matrix to 3943

OPERATIONS Rail Fleet Services Engineering & Maintenance

Rail Fleet Services Maintenance Metro Red Line

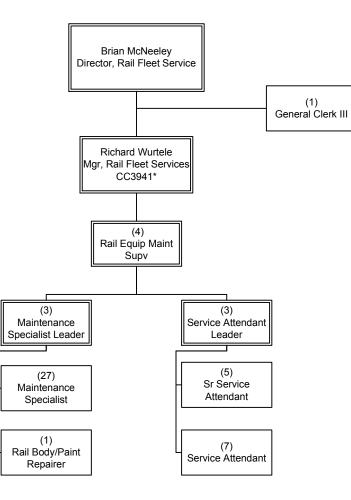
Department 3903 – Cost Center 3942



OPERATIONS Rail Fleet Services Engineering & Maintenance

Rail Fleet Services Maintenance Metro Green Line

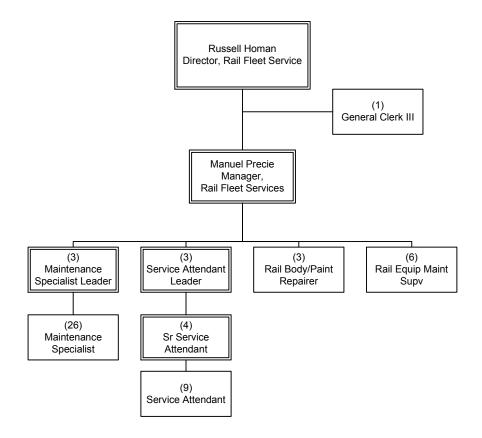
Department 3903 - Cost Center 3943



*1 NC FTE matrix from 3941

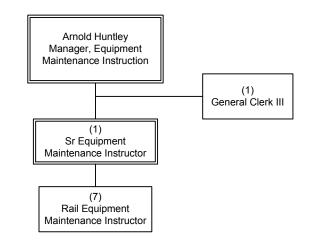
Rail Fleet Services Maintenance Metro Gold Line

Department 3903 – Cost Center 3944



Rail Fleet Services Maintenance Administration

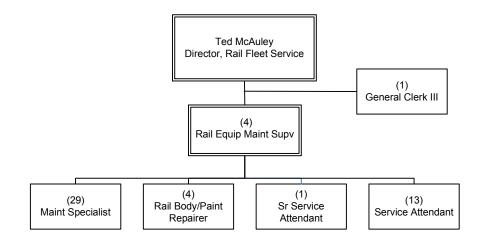
Department 3903 - Cost Center 3945



OPERATIONS Rail Fleet Services Engineering & Maintenance

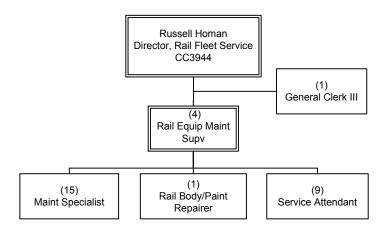
Rail Fleet Services Maintenance Metro Expo Line

Department 3903 – Cost Center 3947



Rail Fleet Services Maintenance Metro Gold Line - Monrovia

Department 3903 - Cost Center 3948

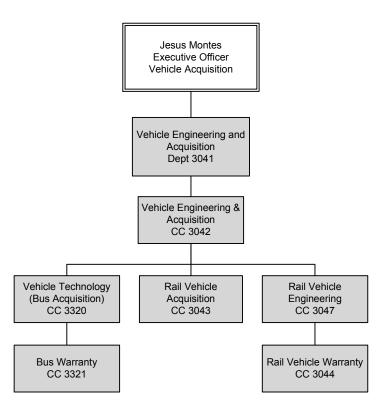


OPERATIONS Rail Fleet Services Engineering & Maintenance

Vehicle Engineering & Acquisition

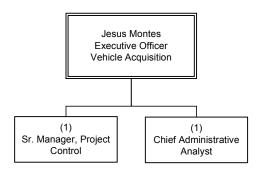
Vehicle Engineering & Acquisition

EO 3040 Overview



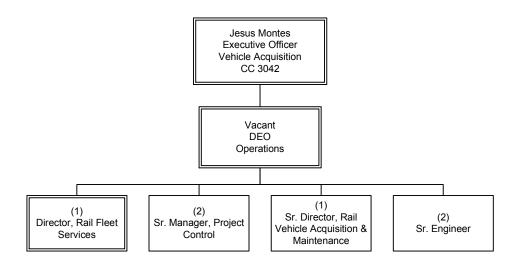
Vehicle Engineering & Acquisition

Department 3041 – Cost Center 3042



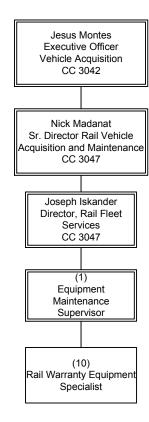
Rail Car Acquisition

Department 3041 - Cost Center 3043



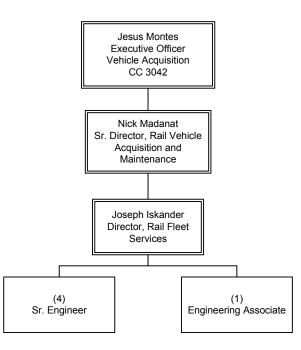
Rail Vehicle Warranty

Department 3041 - Cost Center 3044



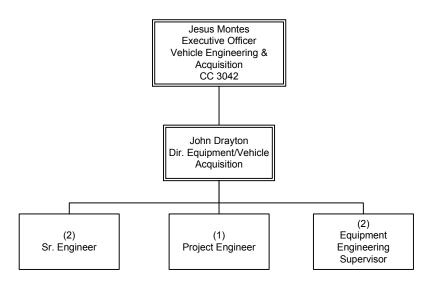
Rail Vehicle Engineering

Department 3041 - Cost Center 3047

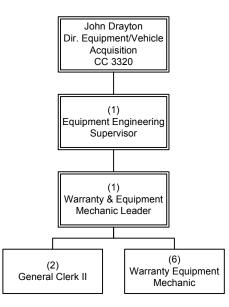


Vehicle Technology

Department 3041 - Cost Center 3320



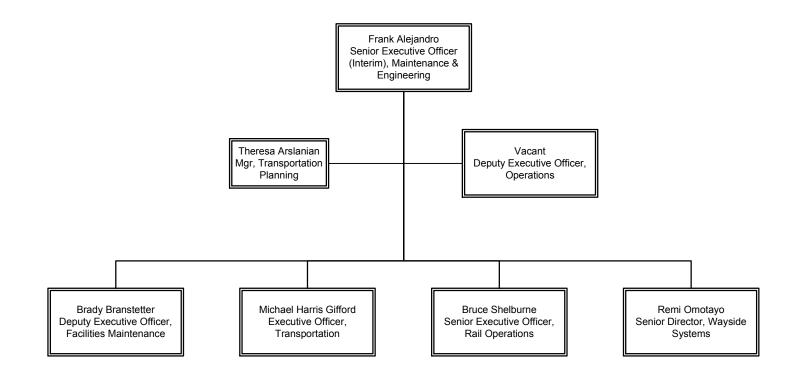
Bus Warranty Department 3041 – Cost Center 3321



Maintenance & Engineering

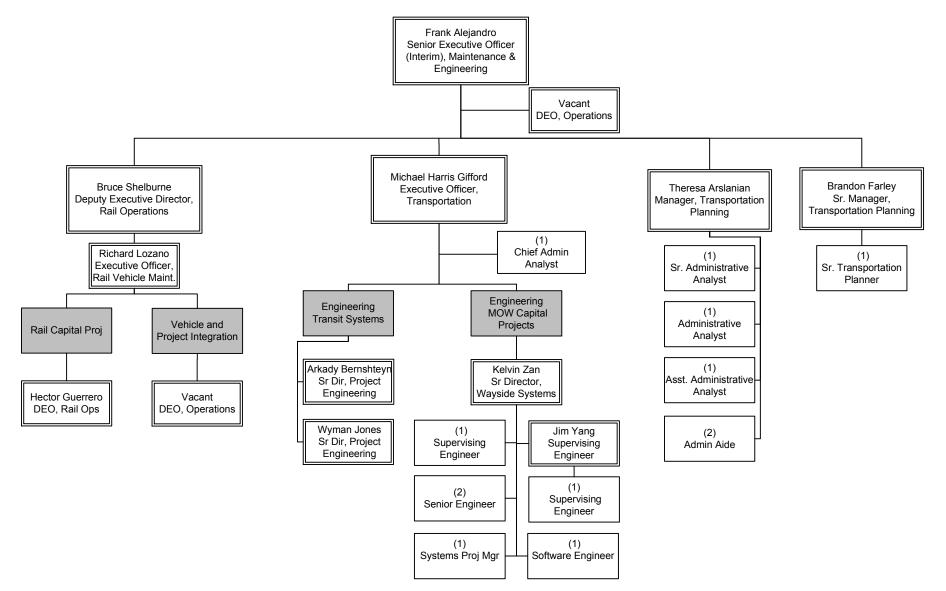
Maintenance & Engineering

EO 3900 Overview



Executive Director, Maintenance & Engineering

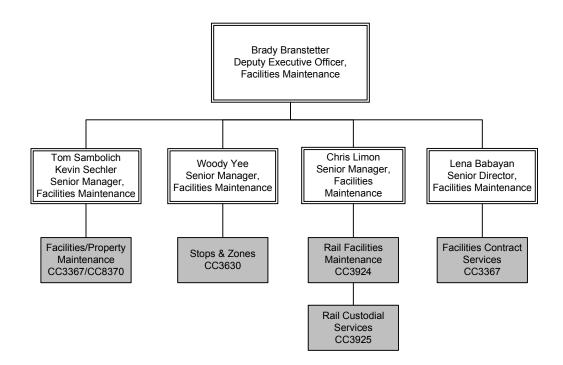
Department 3045 - Cost Center 3910



OPERATIONS Maintenance & Engineering

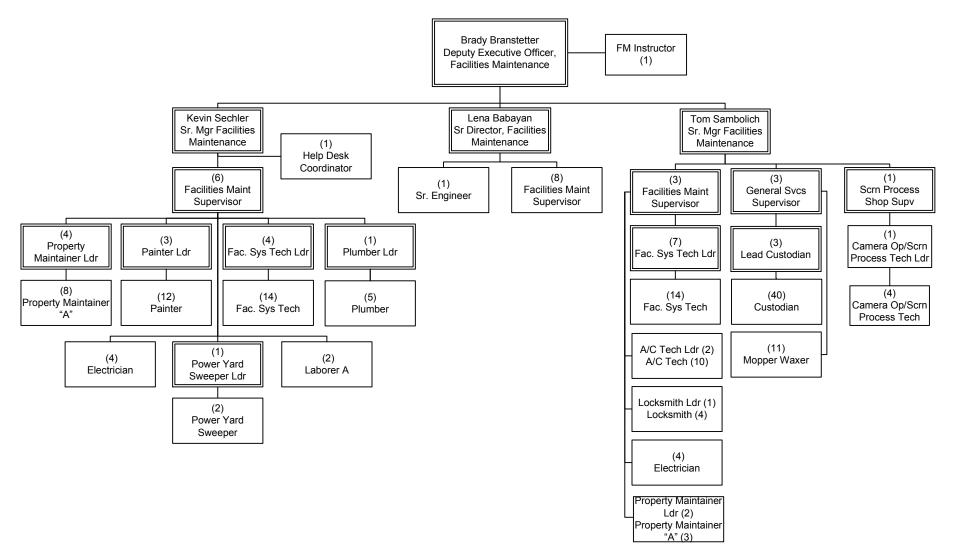
Facilities

Department 3300 Overview



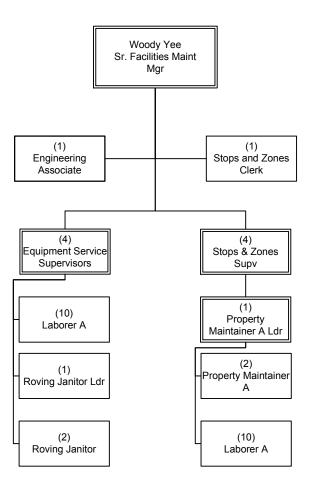
Facilities/Property Maintenance

Department 3300 - Cost Centers 3367 & 8370



Stops & Zones

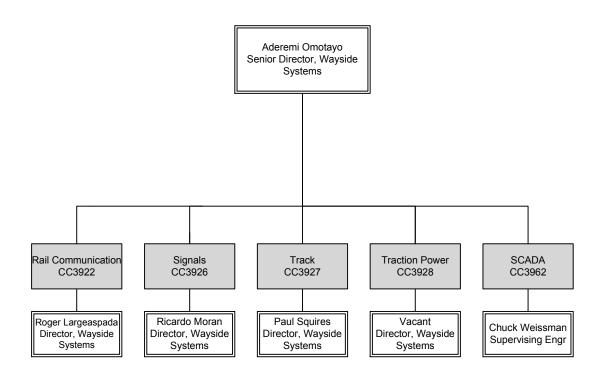
Department 3300 – Cost Center 3630



OPERATIONS Maintenance & Engineering

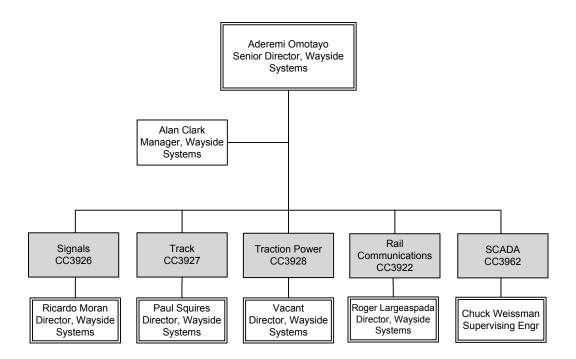
Rail Maintenance of Way

Department 3902 Overview



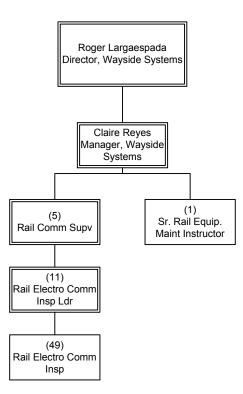
Rail Maintenance of Way

Department 3902- Cost Center 3920



Rail Communications Systems

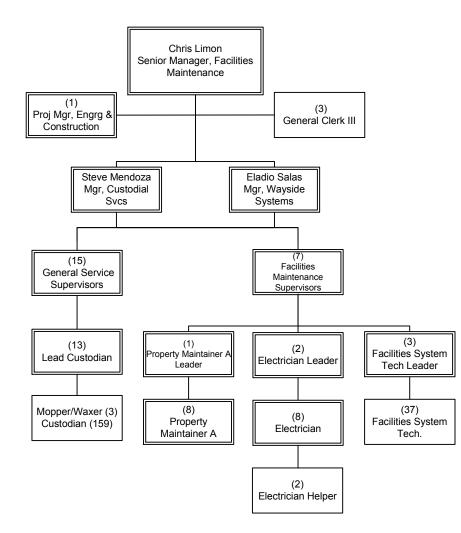
Department 3902 - Cost Center 3922



OPERATIONS Maintenance & Engineering

Rail Custodial and Facilities Maintenance

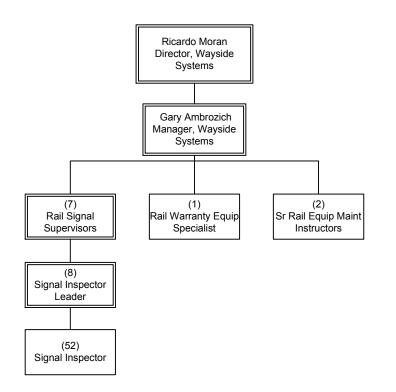
Department 3300* - Cost Centers 3924 and 3925



OPERATIONS Maintenance & Engineering

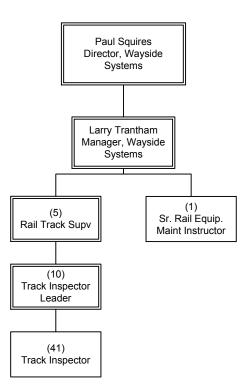
Signal System Maintenance

Department 3902 - Cost Center 3926



Track System Maintenance

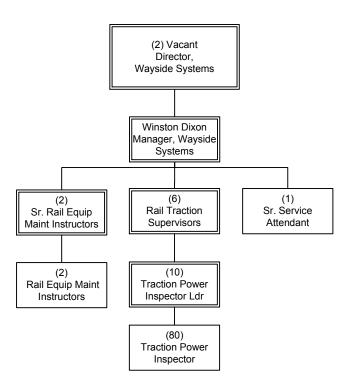
Department 3902 - Cost Center 3927



OPERATIONS Maintenance & Engineering

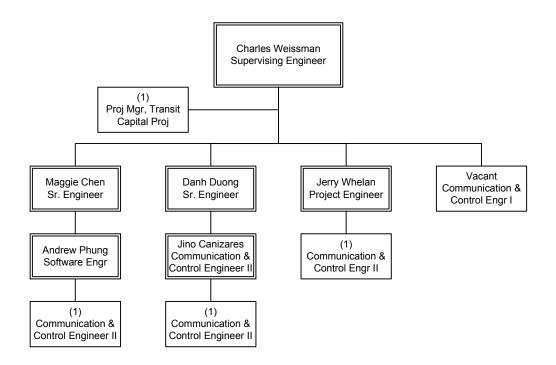
Traction Power

Department 3902 - Cost Center 3928



Rail Transit SCADA System

Department 3902 - Cost Center 3962



| X | Los Angeles County Metropolitan Transportation Authority One Gateway Plaza Los Angeles, CA 90012-2952 |
|---|--|
| C | 213.922.6000 |
| | metro.net |
| y | @metrolosangeles |



f losangelesmetro