# Organizational Charts

July 1, 2019 – June 30, 2020



#### **How to Use Metro's FY20 Organization Chart Book**

This book provides charts showing the organization of staffing for every cost center throughout the entire Los Angeles County Metropolitan Transportation Authority. The book is organized as follows:

- First, by each of Metro's Senior Leadership Teams (SLT);
- Second, by function within each SLT; and,
- Third, by cost center within each function within each SLT.

Each SLT's section in this book opens with a summary of all functions and all positions.

The number of positions and position titles shown in this Organization Chart Book tie directly to the Metro Board of Directors-approved FY20 Budget. Also, any specific positions that appear in more than one cost center in this book have their "home" budgeted cost center indicated in the position title box, in order to avoid double-counting.

We invite you to refer to the Table of Contents to quickly find your desired SLT, department function, and cost center. Should you have any questions about the content of this book or need additional information, you can email David Fisk at fiskd@metro.net.

Finally, for your reference, positions are labeled as shown below.

Symbol	Description
Named Positions	
[Name]/Vacant Job Title	> Personnel names are provided for any persons in management positions, regardless of their job classification or title. > Vacant management positions are shown as "Vacant"
<b>All Other Positions</b>	
(#) Job Title	> The number in parentheses <b>(#)</b> indicates the total number of FTEs for that job classification. > Non-management vacancies are not separately noted in the organizational charts
<b>Double Lined Boxes</b>	
Name Title	> Managers with direct reports, or of Director level and above are displayed with a double-lined border
<b>Org Hierarchy/Funct</b>	tion Boxes
CC/Dept Name CC/Dept #	> Grey boxes indicate a division by organizational hierarchy and/or function

CLT	Evenutive Office	Danautusant	Cost Courton	
SLT LACMTA Overview	<b>Executive Office</b>	Department	Cost Center	
	ovinad FTF!s			
Agency Board Auth				-
BOARD OF DIRECTO COUNTY COUNSEL				5
COUNTY COUNSEL	1000 BOARD OF DIF	DECTORS		
	1000 BOARD OF DIE	1200 COUNTY	COLINSEL	
		1200 COUNTY	1210 COUNTY COUNSEL	9
ETHICS OFFICE			1210 COUNTY COUNSEL	9
ETHICS OFFICE	1000 BOARD OF DIF	DECTORS		
	1000 BOARD OF DIE	1101 ETHICS C	NEEICE	
		1101 ETHICS C	1120 ETHICS	12
INSPECTOR GENER	RAI		TITO FILIGO	12
-INSPECTOR GENER	1399 INSPECTOR GI	ENERAL		
	TOOD INSELCTION GI	1300 INSPECT	OR GENERAL	
		1300 11131 201	1310 INSPECTOR GENERAL	15
OFFICE OF BOARD	SECRETARY		1310 M3FECTOR GENERAL	13
OTTICE OF BOARD	1000 BOARD OF DIF	RECTORS		
	1000 BOARD OF BIL		DF BOARD SECRETARY	
		1100 011102 0	1110 OFFICE OF BOARD SECRETARY	18
			1130 LEGAL SERVICES	18
CHIEF EXECUTIVE O	FFICE		130 225/12 02/11/020	
	2000 CHIEF EXECUT	IVE OFFICE		
			ECUTIVE OFFICE	
			2010 CHIEF EXECUTIVE OFFICE	21
CHIEF POLICY OFFIC	CE			
	2800 CHIEF POLICY	OFFICE		
		2401 Board Re	elation, Policy & Research Service	
			2410 BOARD RELATIONS, POLICY & RESEARCH	25
COMMUNICATIONS	;			29
	7000 COMMUNICA	TIONS		
		6600 MARKET	ING	
			7140 MARKETING	31
		7005 EXECUTI	VE OFFICE, COMMUNICATIONS	
			7010 EXECUTIVE OFFICE, COMMUNICATIONS	32
		7007 CREATIV	E SERVICES	
			7119 METRO ART AND DESIGN	33
			7120 ART PROGRAM	33
			7121 SIGNAGE AND ENVIRONMENTAL GRAPHIC DESIGN	33

SLT	<b>Executive Office</b>	Department	Cost Center	
021	Excounte office	7009 CUSTON		
		,,,,,,,,,,,,,,,,,,,,,,,,,,,,,,,,,,,,,,,	5420 CUSTOMER PROGRAMS & SERVICES	34
			7170 CUSTOMER RELATIONS	34
		7100 PUBLIC		
			7110 PUBLIC RELATIONS	35
		7102 GOVERI	NMENT RELATIONS	
			7130 GOVERNMENT RELATIONS	36
		7161 COMMI	JNITY RELATIONS	
			7160 COMMUNITY RELATIONS	37
CONGESTIO	N REDUCTION			
	2103 CONGESTION	REDUCTION		
		2003 CONGES	STION REDUCTION DEMONSTRATION PROJECT	
			2220 CONGESTION REDUCTION	40
		3355 MOTOR	IST SERVICES	
			3351 SAFE	40
			3352 FREEWAY SERVICE PATROL / MIR	40
FINANCE AN	D BUDGET			44
	5000 FINANCE & T	REASURY		
		5200 TREASU	RY	
			5210 TREASURY	46
	5199 ACCOUNTING	<b>3</b>		
		5100 ACCOU	NTING	
			5110 ACCOUNTING	47
	5601 OFFICE OF M	ANAGEMENT AN	D BUDGET	
		2004 TAP OP	ERATIONS	
			3020 TAP	48
			5440 REVENUE COLLECTION	48
		5600 OFFICE	OF MANAGEMENT & BUDGET	
			4430 LOCAL PROGRAMMING	49
			5610 OFFICE OF MANAGEMENT & BUDGET	50
HUMAN CAF	PITAL & DEVELOPMENT			
	2450 HUMAN CAP			53
		2405 LABOR/	EMPLOYEE RELATIONS	55
			2420 EMPLOYEE & LABOR RELATIONS	56
			5211 PENSION & BENEFITS	57
		2460 EO, H C		58
			2465 EO, H C & D	59
		6001 WORKE	ORCE SERVICES	

SLT	Executive Office	Department	Cost Center	
		_	6010 WORKFORCE SERVICES	60
			6410 GENERAL SERVICES-ADMINISTRATION	61
			6415 MAIL SERVICES	62
			6420 COPY SERVICES	63
			6430 BUILDING SERVICES	64
		6200 TALENT	MANAGEMENT	65
			6220 TALENT DEVELOPMENT	66
			6240 TALENT ACQUISITION	67
INFORMATI	ON TECHNOLOGY			
	9299 INFORMATIO	N TECHNOLOGY S	SERVICES	
		9200 INFORM	IATION TECHNOLOGY SERVICES	70
			3198 INFORMATION SECURITY	74
			3961 TRANSIT OPERATION SYSTEMS	73
			6440 RESEARCH & RECORDS INFORMATION MANAGEMENT	72
			9210 INFORMATION MANAGEMENT	73
			9220 OPERATIONS AND SERVICE DELIVERY	74
			9230 SYSTEMS ARCHITECTURE AND TECHNOLOGY INTEGRATION	75
			9240 ITS PROJECT OFFICE & ADMINISTRATION	76
			9250 DIGITAL STRATEGY AND INNOVATION GROUP	77
MANAGEMI	ENT AUDIT SERVICES			
	2000 CHIEF EXECU	TIVE OFFICE		
		2500 MANAG	EMENT AUDIT SERVICES	
			2510 MANAGEMENT AUDIT	80
OFFICE OF C	CIVIL RIGHTS			
	2000 CHIEF EXECU	TIVE OFFICE		
		2406 OFFICE	OF CIVIL RIGHTS	
			2413 OFFICE OF CIVIL RIGHTS	84
OFFICE OF E	XTRAORDINARY INNOVATIO	N		
	2000 CHIEF EXECU	TIVE OFFICE		
		2030 OFFICE	OF EXTRAORDINARY INNOVATION	
			2031 OFFICE OF EXTRAORDINARY INNOVATION	88
OPERATION	S			92
	3000 CENTRAL OV	ERSIGHT AND ANA	ALYSIS	
		3001 EXECUT	IVE OFFICE, TRANSIT OPERATIONS	
			3010 EXECUTIVE OFFICE, TRANSIT OPERATIONS	96
			3196 CENTRAL OVERSIGHT AND ANALYSIS	96
		3011 CONTRA	ACT SERVICES	
			3590 CONTRACT SERVICES	96

CLT		Description and Control Control	
SLT	Executive Office	Department Cost Center	
		3101 WORKFORCE MANAGEMENT	0.0
		3160 WORKFORCE STAFFING	96
		3161 RETURN TO WORK	96
	3012 OPERATIONS L		
		3103 OPERATIONS LIAISON	
		3140 OPERATIONS LIAISON AND PLANNING	99
	3013 BUS MAINTEN		102
		3364 EXECUTIVE DIRECTOR, MAINTENANCE	103
		3250 MAINTENANCE INSTRUCTION	104
		3306 EXECUTIVE DIRECTOR, MAINTENANCE	105
		3365 DIVISION MAINTENANCE	106
		3503 MAINTENANCE DIVISION 3	107
		3508 MAINTENANCE DIVISION 8	108
		3513 MAINTENANCE DIVISION 13	109
		3515 MAINTENANCE DIVISION 15	110
		3601 MAINTENANCE DIVISION 1	111
		3609 MAINTENANCE DIVISION 9	112
		3707 MAINTENANCE DIVISION 7	113
		3710 MAINTENANCE DIVISION 10	114
		3802 MAINTENANCE DIVISION 2	115
		3805 MAINTENANCE DIVISION 5	116
		3818 MAINTENANCE DIVISION 18	117
		3500 CENTRAL MAINTENANCE	118
		3110 FLEET MGMT & SUPPORT SVCS	119
		3120 QUALITY ASSURANCE	120
		3366 CMS	121
		3790 MAINTENANCE ADMINISTRATION	122
		5430 CENTRAL ELECTRONIC MAINTENANCE SHOPS	123
	3015 SERVICE DEVEL	OPMENT	126
		3100 SERVICE DEVELOPMENT & SCHEDULING	
		3151 SERVICE PLANNING & SCHEDULING	127
		3152 DATA COLLECTION	127, 128
	<b>3016 OPERATIONS E</b>	FFICIENCY & MANAGEMENT	
		3102 PERFORMANCE EFFICIENCY & ANALYSIS	
		3153 OPERATIONS PERFORMANCE ANALYSIS	127
		7012 STRATEGIC INITIATIVES	127, 129
	3017 TRANSPORTAT	ION	132
		3231 EXECUTIVE DIRECTOR, TRANSPORTATION	133

21.7				
SLT	Executive Office	Department	Cost Center	
			3230 BUS OPERATIONS CONTROL	134
			3232 EXECUTIVE DIRECTOR, TRANSPORTATION	135
			3234 VEHICLE OPERATIONS	136
			3240 OPERATIONS CENTRAL INSTRUCTION	137
		3233 DIVISION	TRANSPORTATION	138
			3201 TRANSPORTATION DIVISION 1	139
			3202 TRANSPORTATION DIVISION 2	140
			3203 TRANSPORTATION DIVISION 3	141
			3205 TRANSPORTATION DIVISION 5	142
			3207 TRANSPORTATION DIVISION 7	143
			3208 TRANSPORTATION DIVISION 8	144
			3209 TRANSPORTATION DIVISION 9	145
			3210 TRANSPORTATION DIVISION 10	146
			3213 TRANSPORTATION DIVISION 13	147
			3215 TRANSPORTATION DIVISION 15	148
			3218 TRANSPORTATION DIVISION 18	149
	3018 RAIL TRANSPO	ORTATION		152
		3905 RAIL TRA	ANSIT OPS OPERATIONS	153
			3952 RAIL TRANSIT OPS BLUE LINE	154
			3953 RAIL TRANSIT OPS GREEN LINE	155
			3954 RAIL TRANSIT OPS RED LINE	156
			3955 RAIL TRANSIT OPS GOLD DIVISION 21	157
			3958 RAIL TRANSIT OPS GOLD LINE DIVISION 24	157
			3959 RAIL TRANSIT OPS EXPO LINE DIVISION 14	158
			3970 RAIL TRANSIT OPS CRENSHAW LINE	159
		3906 EXECUTI	VE DIRECTOR, RAIL TRANSPORTATION	160
			3932 RAIL OPERATIONS CONTROL	161
			3936 RAIL TRANSIT OPS INSTRUCTION	162
			3950 EXECUTIVE DIRECTOR, RAIL TRANSPORTATION	163
	3019 RAIL MAINTEI	NANCE		166
			ET SERVICES MAINTENANCE	
			3941 RAIL FLEET SERVICES MAINTENANCE BLUE LINE	167
			3942 RAIL FLEET SERVICES MAINTENANCE RED LINE	168
			3943 RAIL FLEET SERVICES MAINTENANCE GREEN LINE	169
			3944 RAIL FLEET SERVICES MAINTENANCE GOLD LINE	170
			3947 RAIL FLEET SERVICES MAINTENANCE EXPO LINE	171
			3948 RAIL FLEET SERVICES MONROVIA	172
			3949 RAIL FLEET SERVICES CRENSHAW	173
				_ · ·

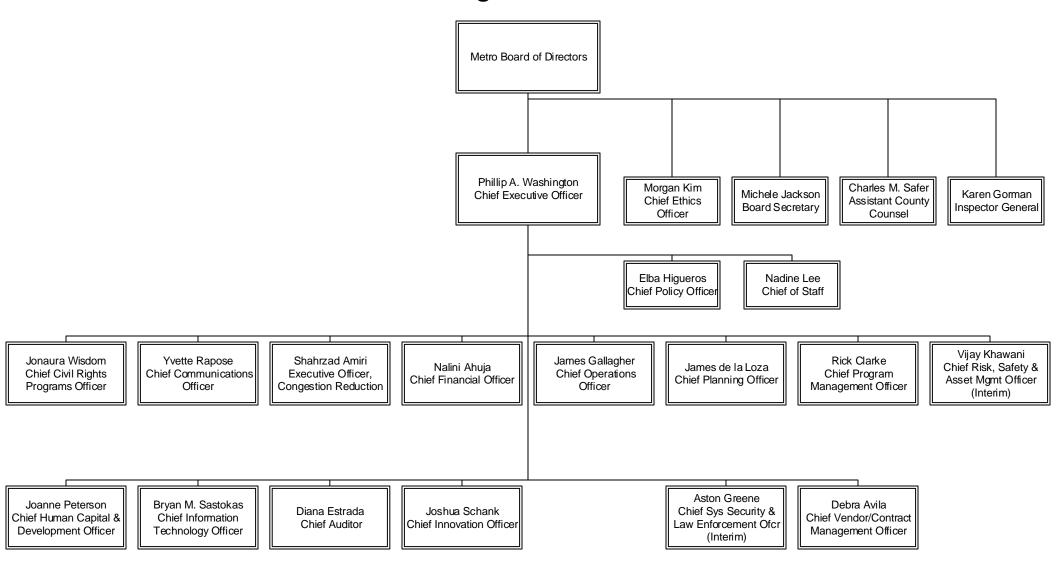
CIT	Executive Office	Donartment	Cost Contor	
SLT	Executive Office	Department	Cost Center	
		3938 EXECUTI	VE DIRECTOR, RAIL MAINTENANCE	474
			3940 EXECUTIVE DIRECTOR, RAIL MAINTENANCE	174
	2040 1/51/1015 51/0	INITEDING 9 AGG:	3945 RAIL FLEET SERVICES INSTRUCTION	175
	3040 VEHICLE ENG	`		178
		3041 VEHICLE	ENGINEERING & ACQUISITION	
			3042 VEHICLE ENGINEERING & ACQUISITION	179
			3043 RAIL VEHICLE ACQUISITION	180
			3044 RAIL VEHICLE WARRANTY	181
			3047 RAIL VEHICLE ENGINEERING	182
			3320 VEHICLE TECHNOLOGY & ACQUISITION	183
			3321 BUS WARRANTY	184
	3900 MAINTENAN			187
		3045 EXECUTI	VE DIRECTOR, MAINTENANCE AND ENGINEERING	
			3910 EXECUTIVE DIRECTOR, MAINTENANCE AND ENGINEERING	188
			3929 STRATEGIC PLANNING- OPERATIONS	189
		3300 FACILITIE	ES	190
			3367 FACILITIES/PROPERTY MAINTENANCE	191
			3630 STOPS & ZONES	192
			3924 RAIL TRANSIT FACILITIES MAINTENANCE	193
			3925 RAIL TRANSIT CUSTODIAL SERVICES	193
			8370 STRATEGIC TRANSIT ASSET MANAGEMENT	191
		3902 RAIL MA	INTENANCE OF WAY & MOW ENGINEERING	194
			3920 RAIL MOW ADMINISTRATION	194
			3922 RAIL TRANSIT COMMUNICATION SYSTEMS	195
			3926 RAIL MOW SIGNAL SYSTEMS	196
			3927 RAIL MOW TRACK SYSTEMS	197
			3928 RAIL MOW TRACTION POWER SYSTEMS	198
			3962 SCADA SYSTEMS ENGINEERING & MAINTENANCE	199
PLANNING A	ND DEVELOPMENT			202
	4000 OFFICE OF CH	HIEF PLANNING OF	FICER	
		4001 EXECUTIV	VE OFFICE COUNTYWIDE PLANNING & DEVELOPMENT	
			4010 EXECUTIVE OFFICE COUNTYWIDE PLANNING & DEVELOPMENT	204
	4002 REAL ESTATE	, TRANSIT ORIENTI	ED COMMUNITIES & TRANS.	
		,	ORTATION DEMAND MANAGEMENT	
			3046 PARKING MANAGEMENT	205
			4320 BIKE SHARE PLANNING AND IMPLEMENTATION	205
			4510 EXECUTIVE OFFICE REAL ESTATE, TRANSIT ORIENTED COM	205
			4540 TDM POLICY & REGIONAL SHARED MOBILITY	205
			to to the second and	

SLT	Executive Office	Department Cost Center		
JE I	Exceditive Office	4800 REAL ESTATE		
			ON OPERATING AND MANAGEMENT	206
		6510 RIGHT-OF-W		206
			RTY AND ASSET MANAGEMENT	206
		4801 TRANSIT ORIENTED COMMUN		200
		2210 JOINT DEVEL		207
		4330 SYSTEMWID		207
		4340 FIRST/LAST N		207
		·	ENTED COMMUNITIES	207
	4003 LONG BANGE	RANSPORTATION PLAN AND MOBILIT		207
	4003 LONG KANGE	4200 LONG RANGE TRANSPORTATION		
			E PLANNING ADMINISTRATION	208
			TRANSPORTATION PLAN TEAM 1	208
		4220 LONG RANG		208
		4300 CONNECTIVITY PROGRAMS	ERVICES TEAIN 1	208
		4240 MOBILITY CO	ADDIDODS TEAM A	209
		4360 MOBILITY CC		209
			ORRIDORS TEAM 3	209
		4301 MOBILITY CORRIDORS  4310 MOBILITY CO	ADDIDODS TEAM 1	209
				209
		4350 SPECIAL PRO	, LONG RANGE AND MOBILITY CORRIDORS	209
		4370 MOBILITY CO		209
	4004 FINIANCIAL DI	NNING, PROGRAMMING & GRANTS	TRIDORS TEAM 2	209
	4004 FINANCIAL PI	4400 GRANTS MANAGEMENT & OV	EDSIGHT	
			NAGEMENT & OVERSIGHT	210
		4401 FEDERAL/STATE POLICY AND F		210
			ATE POLICY AND PROGRAMMING	211
		4402 STRATEGIC FINANCIAL PLANN		211
			INANCIAL PLANNING	212
PROGRAM M	ANAGEMENT	4410 STRATEGIC F	INANCIAL PLANNING	215
PROGRAMINI MI	2416 REGIONAL RA			213
	2410 REGIONAL RA	2402 REGIONAL RAIL		
		2415 REGIONAL RAIL	All	217
	4700 HIGHWAY PR		NIL.	21/
	4700 NIGHWAY PK	4701 HIGHWAY PROJECT DELIVERY		
		4701 HIGHWAY PROJECT DELIVERY	DITAL	218
		4720 HIGHWAY PE		218
		4730 HIGHWAY PE	G CIVIANDO	218

	Daniel	Cont Contain	
SLT Executive Office	Department	Cost Center	242
2222 2222	4444 054 454 5	4740 HIGHWAY PROGRAM ITS	218
8000 PROGRAM N			
	8001 PROGRA	AM MANAGEMENT, TRANSIT	
		8010 PROJECT MANAGEMENT, TRANSIT	219
	8100 QUALIT	Y MANAGEMENT	
		8110 QUALITY ASSURANCE/COMPLIANCE	220
	8300 ENGINE		
		8310 ENGINEERING MANAGEMENT	221
		8320 MAJOR CAPITAL PROJECT ENGINEERING	222
		8330 SYSTEMS ENGINEERING	223
		8380 FACILITIES ENGN- OPERATIONS	224
	8400 CONSTR	RUCTION	
		8410 CONSTRUCTION MANAGEMENT	225
		8420 ENVIRONMENT COMPLIANCE/SUSTAINABILITY	226
		8430 THIRD PARTY ADMINISTRATION	227
8601 PROGRAM C	CONTROL		
	8600 PROGRA	AM CONTROL	
		8610 PROGRAM CONTROL	228
RISK/SAFETY AND ASSET MANAGEMENT	Т		231
9925 RISK/SAFETY	AND ASSET MAN	AGEMENT	
	5300 RISK MA	ANAGEMENT	
		5310 RISK MANAGEMENT	233
	6800 SAFETY		
		6810 CORPORATE SAFETY	235
	6820 ENTERP	RISE TRANSIT ASSET MANAGEMENT (ETAM)	
		6821 ASSET MANAGEMENT (AM)	234
SYSTEM SECURITY AND LAW ENFORCEM	ЛENT		
3109 SYSTEM SEC	URITY AND LAW E	NFORCEMENT	
	2650 EMERGI	ENCY MANAGEMENT	
		2611 EMERGENCY MANAGEMENT	238
	3009 SYSTEM	SECURITY AND LAW ENFORCEMENT	
		2412 TRANSIT COURT	238
		2610 SYSTEM SECURITY & LAW ENFORCEMENT	238
VENDOR/CONTRACT MANAGEMENT			242
6900 PROCUREME	ENT & SUPPLY CHA	AIN MANAGEMENT	
	6300 SUPPLY	CHAIN MANAGEMENT	
		6320 ACQUISITION MANAGEMENT SERVICES	244
		6330 INVENTORY MANAGEMENT	245

SLT	<b>Executive Office</b>	Department	Cost Center	
			6350 LOGISTICS	246
		6715 PROCUR	EMENT	
			6940 CONTRACT ADMINISTRATION	247
		6905 EXECUTI	VE OFC., PROCUREMENT	
			6925 ADMINISTRATION AND POLICY	248
		6906 ADMINIS	STRATIVE SERVICES	
			6915 EXECUTIVE ADMINISTRATION	249
		6950 CONTRA	CT SUPPORT/CLIENT SERVICES	
			2514 CONTRACTOR PRE-QUALIFICATION OFFICE	250
			6951 ADMINISTRATIVE BUSINESS SERVICES	250
		6955 DIVERSIT	TY & ECONOMIC OPPORTUNITY	
			2130 DIVERSITY & ECONOMIC OPPORTUNITY	251

## Metro Organization Chart



#### **FY20 Metro Board Authorized FTE's**

FTEs by Union	Non Contract	ATU	TCU	AFSCME	TEAMS	UTU	Grand Total
Board Of Directors							
County Counsel	3	-	-	-	-	-	3
Ethics Office	6	-	-	-		-	6
Inspector General	21	-		-	-	-	21
Office of Board Secretary	10	-	-	-	-	-	10
Board of Directors Total	40	-	-	-	-	-	40
Chief Executive Office	4	-		-	-	-	4
Chief Policy Office	7	-		-	-	-	7
Communications	149	-	183	12	-	-	344
Congestion Reduction	28	-		-	-	-	28
Finance and Budget	163	-	66	3	-	-	232
Human Capital & Development	106	28	83	8	-	-	225
Information Technology	107	37	11	3	-	-	158
Management Audit Services	27	-	-	-	-	-	27
Office of Civil Rights	16	-	-	-	-	-	16
Office of Extraordinary Innovation	17	-	-	-	-	-	17
Operations	311	2,376	424	765	-	4,127	8,003
Planning and Development	164	-	-	-	-	-	164
Program Management	291	-	-	-	-	-	291
Risk/Safety and Asset Management	105	-	2	-	-	-	107
System Security and Law Enforcement	22	-	=	14	175	-	211
Vendor/Contract Management	180	3	146	16	-	-	345
Grand Total	1,737	2,444	915	821	175	4,127	10,219

<sup>1.</sup> Amalgamated Transit Union (ATU): Represents Metro's specialized technicians, mechanics, service attendants and other similar positions

<sup>2.</sup> Transportation Communications Union (TCU): Represents Metro's clerical and custodial staff

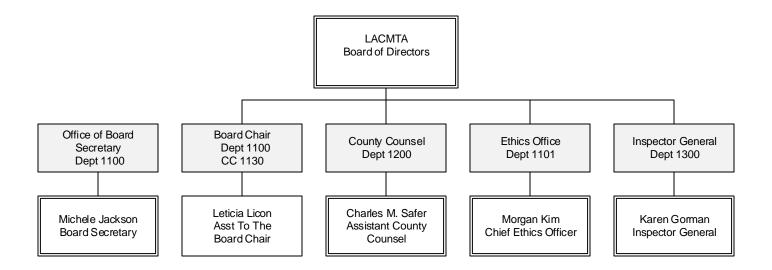
<sup>3.</sup> American Federation of State, County and Municipal Employees (AFSCME): Represents Metro's contract position supervisors

<sup>4.</sup> Teamsters: Represents Metro's Transit Security Officers

<sup>5.</sup> Sheet Metal/Air/Rail/Transportation (SMART): Represents Metro's Bus and Rail operators and schedule makers/checkers

#### **Board of Directors**

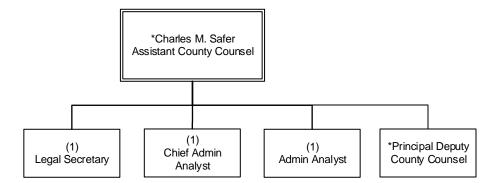
Overview



Board of Directors FTE's						
FTEs by Union	Office of the Board Secretary	Ethics Office	County Counsel	Office of the Inspector General	Department Total	
Non-Contract	10	6	3	21	40	

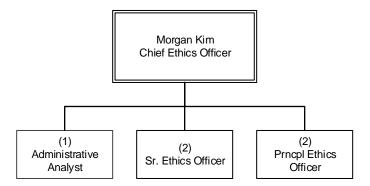
# **County Counsel**

Department 1200 - Cost Center 1210



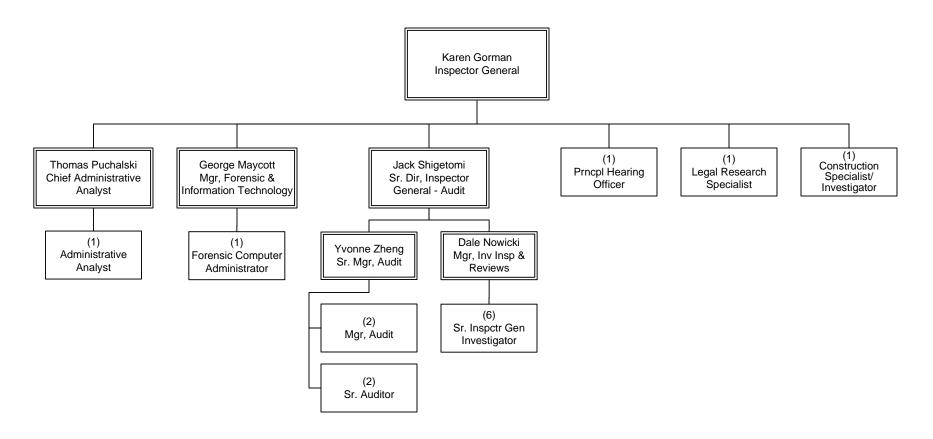
### **Ethics**

Department 1101 - Cost Center 1120



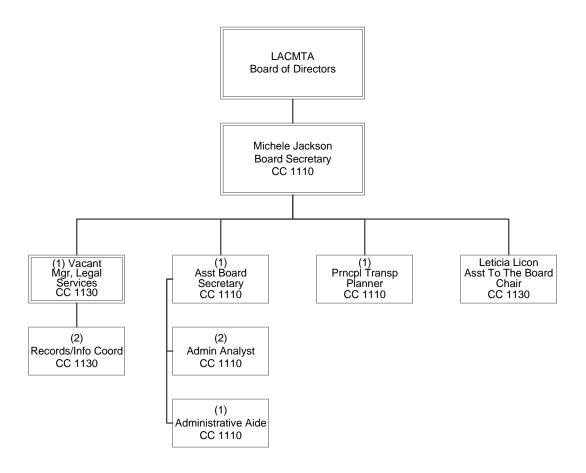
# Office of the Inspector General

Department 1300 - Cost Center 1310



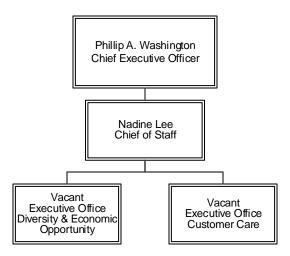
### Office of the Board Secretary

Department 1100 - Cost Centers 1110 & 1130



#### **Chief Executive Office**

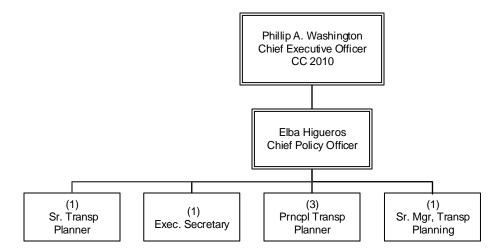
Department 2001 - Cost Center 2010



Chief Executive Office FTE's				
FTEs by Union	Chief Executive Office			
Non-Contract	4			

# **Chief Policy Office**

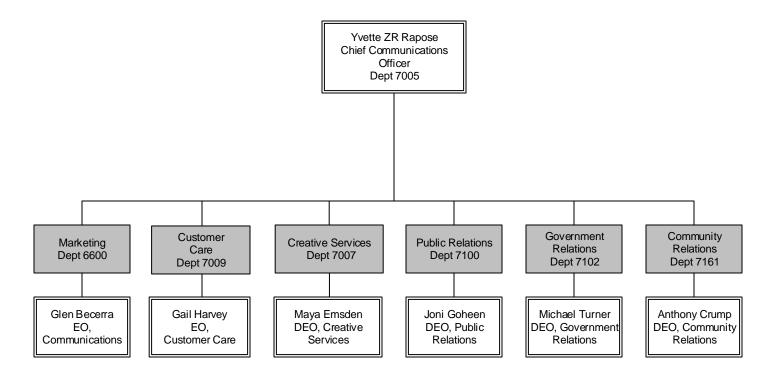
Department 2401 - Cost Centers 2410



Chief Policy Office FTE's							
FTEs by Union	<b>Chief Policy Office</b>						
Non-Contract	7						

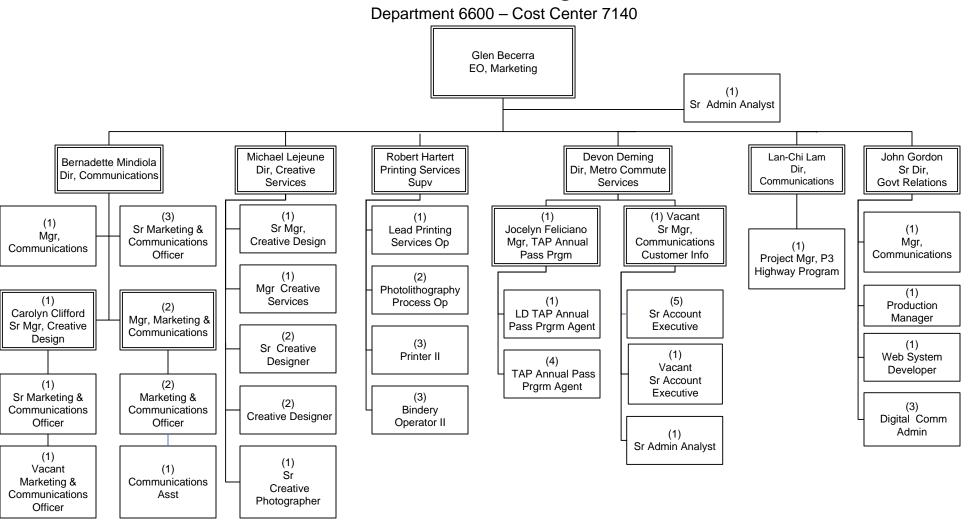
### Communications

Overview



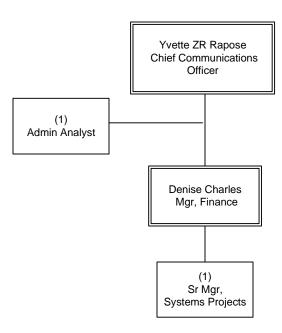
Communications FTE's								
FTEs by Union	Marketing	Customer Care	Executive Office, Communications	Public Relations	Government Relations	Community Relations	Creative Services	Department Total
Non-Contract	42	13	4	17	6	49	18	149
TCU	14	169	-	-	-	-	-	183
AFSCME	1	11	-	-	-	-	-	12
Grand Total	57	193	4	17	6	49	18	344

## Marketing



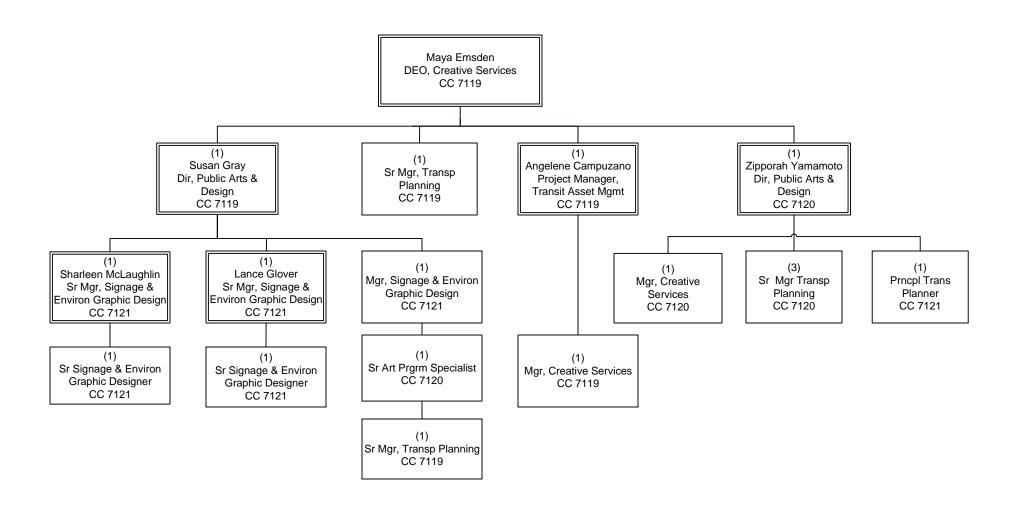
# **Executive Office, Communications**

Department 7005 - Cost Center 7010



### **Creative Services**

Department 7007 - Cost Centers 7119, 7120, 7121\*\*



\*\*

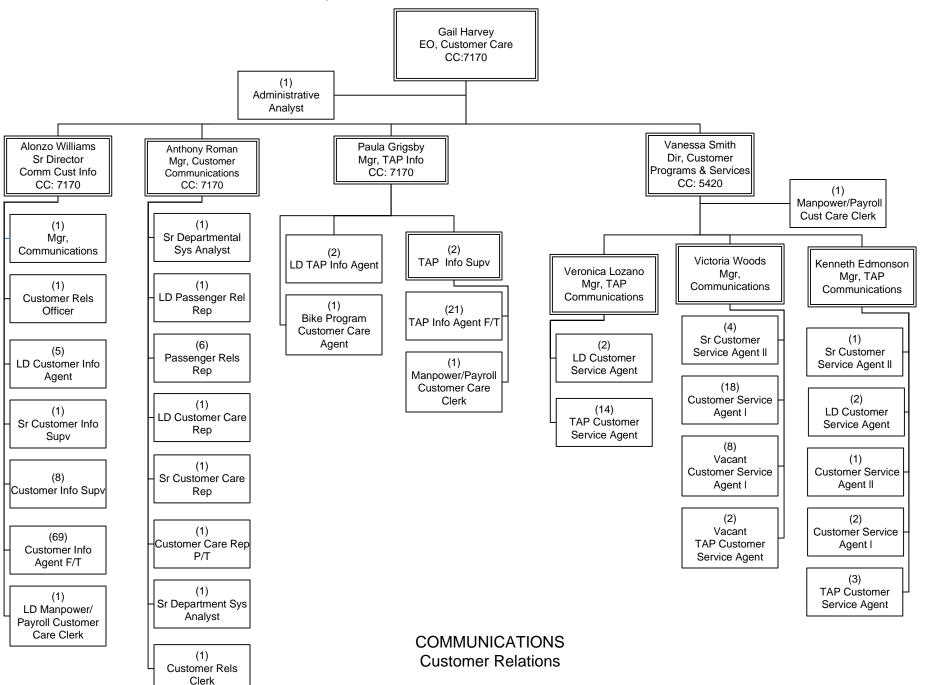
7119 - Metro Art and Design

7120 – Art Program

7121 - Signage and Environ Graphic Design

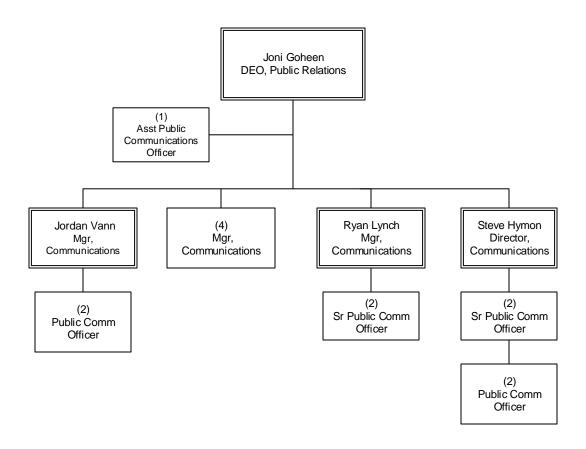
### **Customer Care**

Department 7009 - Cost Center 5420 & 7170



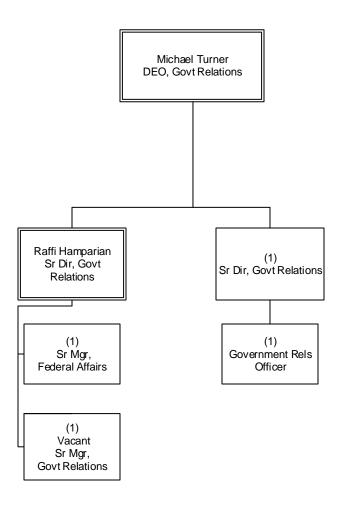
### **Public Relations**

Department 7100 - Cost Center 7110



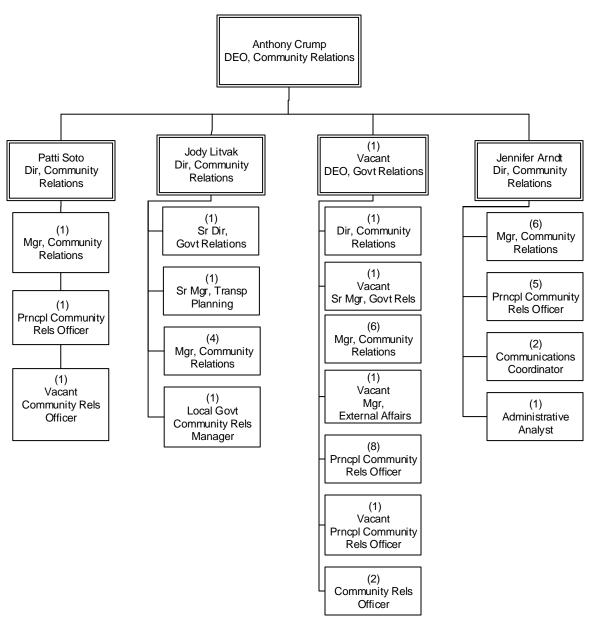
### **Government Relations**

Department 7102 - Cost Center 7130



### **Community Relations**

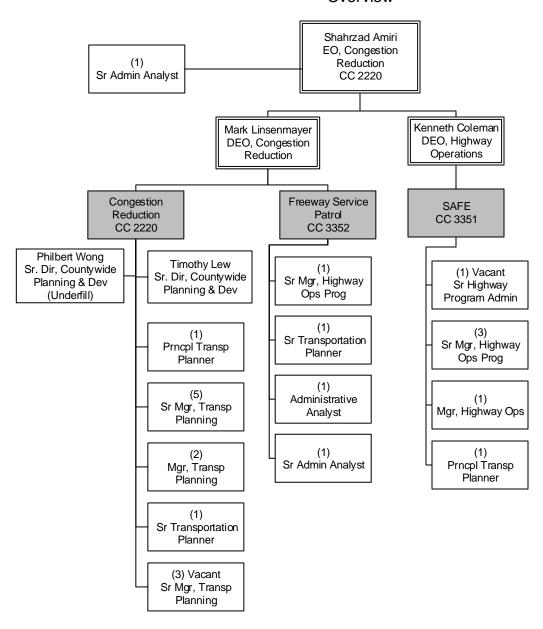
Department 7161 - Cost Center 7160



COMMUNICATIONS Community Relations

### **Congestion Reduction**

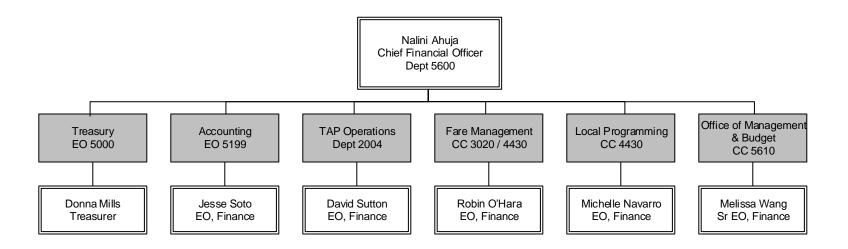
### Overview



Congestion Reduction FTE's								
FTEs by Union	Congestion Reduction Demonstration Project	Motorist Services	Department Total					
Non-Contract	17	11	28					

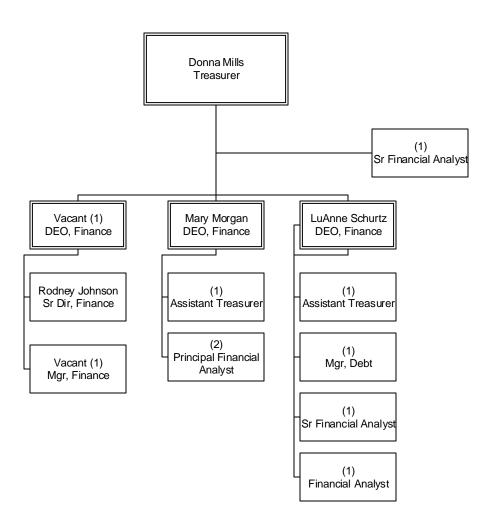
# Finance & Budget

Overview



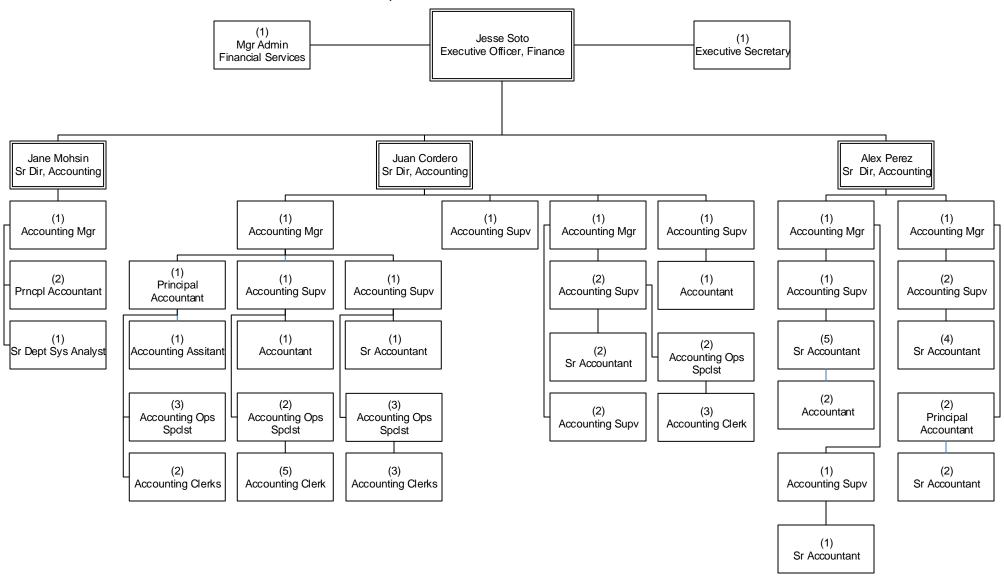
### Finance and Budget FTE's Office of Management & Budget **TAP Operations & Local Programming** FTEs by Union **Department Total** Treasury Accounting Fare Management & OMB Non-Contract 14 48 43 58 163 TCU 23 43 66 AFSCME 3 3 14 71 232 **Grand Total** 89 58

Treasury
Department 5200 – Cost Centers 5210



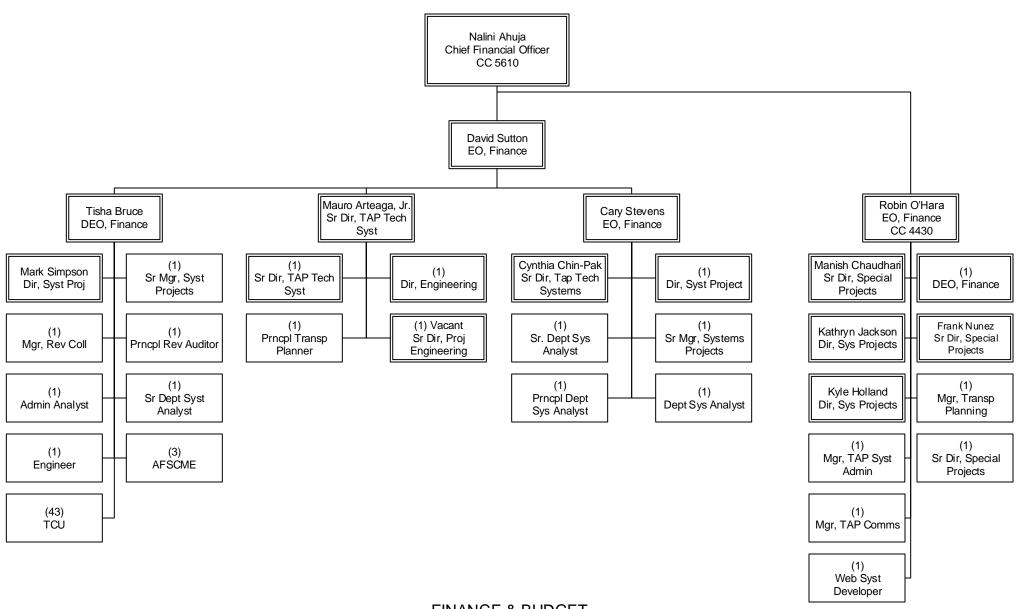
### Accounting

Department 5100 - Cost Center 5110



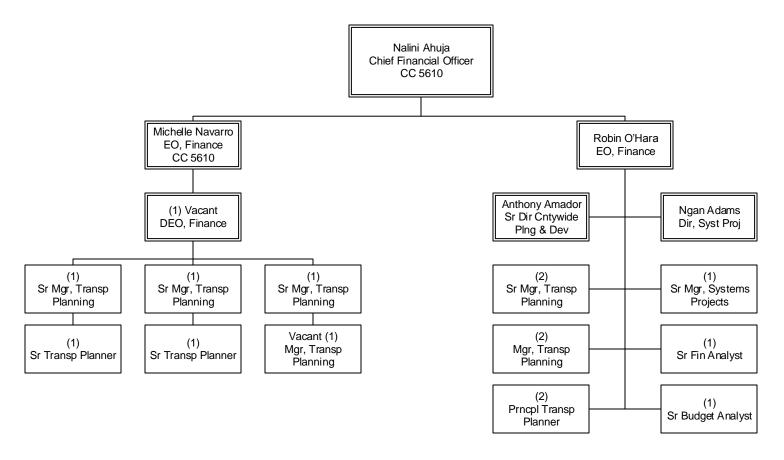
### **TAP Operations**

Department 2004 - Cost Center 3020 & 5440



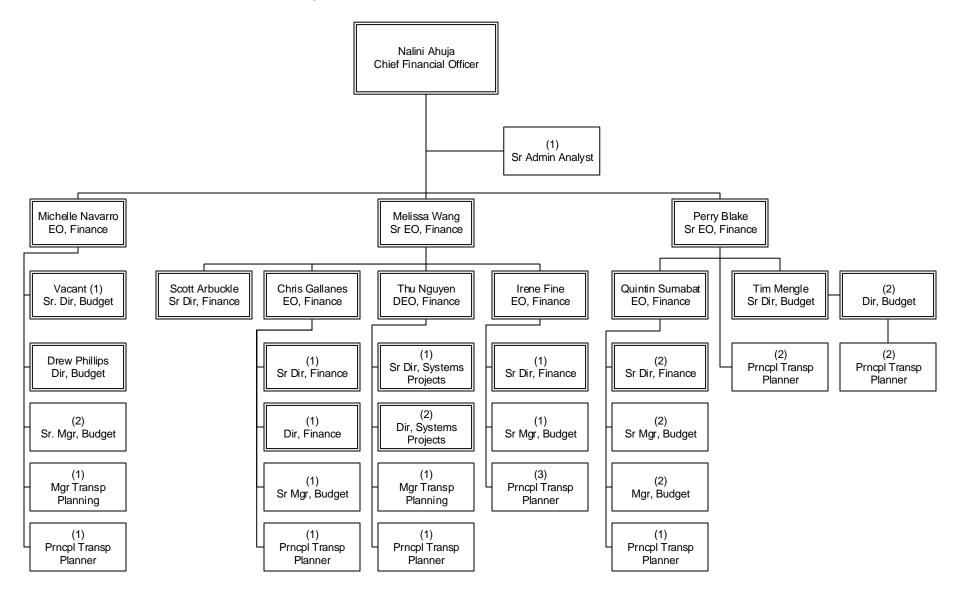
### Local Programming & Fare Management

Department 5600 - Cost Center 4430



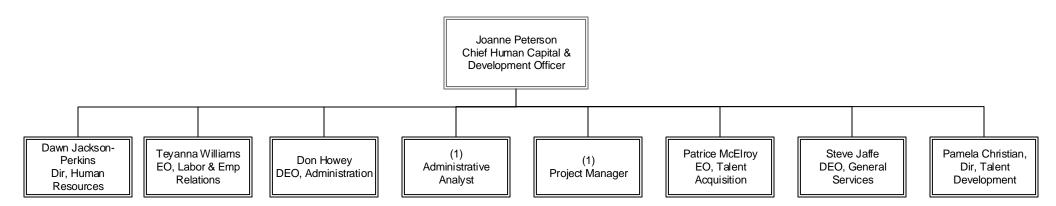
### Office of Management & Budget

Department 5600 - Cost Center 5610



## **Human Capital & Development**

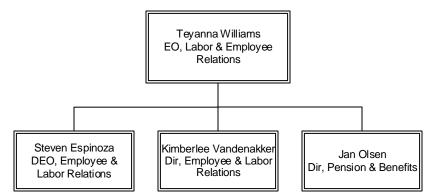
EO 2450 Overview



Human Capital & Development FTEs											
FTEs by Union	Employee & Labor Relations	Pension & Benefits	Exectuive Office HC & D	Workforce Services	General Services- Administration	Mail Services	Copy Services	Building Services	Talent Development	Talent Acquisition	Department Total
Non-Contract	14	11	9	10	6	-	-	5	11	40	106
ATU	-	-	-	-	-	-	-	28	-	-	28
TCU	-	1	-	-	-	11	5	55	-	11	83
AFSCME	-	-	-	-	-	1	1	6	-	=	8
Grand Total	14	12	9	10	6	12	6	94	11	51	225

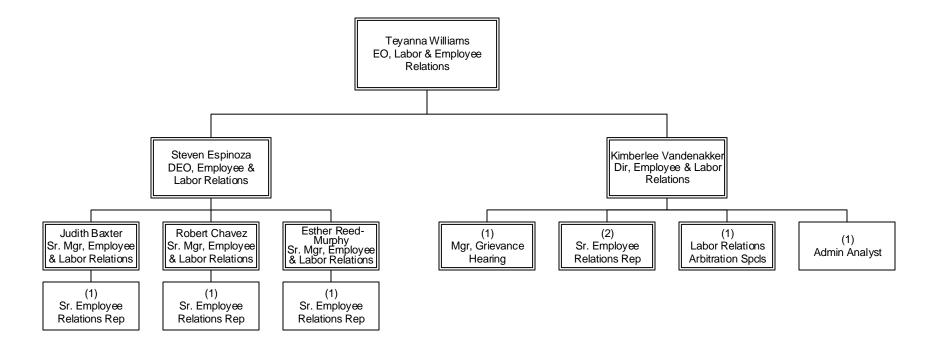
## **Employee & Labor Relations**

Department 2405 Summary



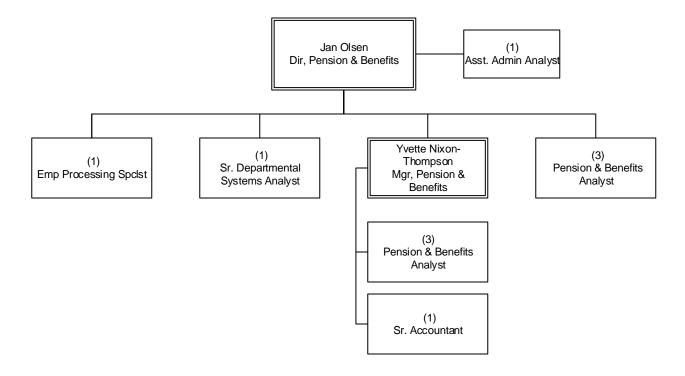
### **Employee & Labor Relations**

Department 2405 - Cost Center 2420



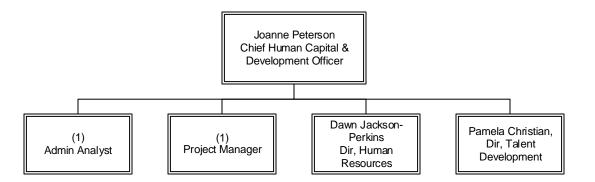
### Pension & Benefits

Department 2405 - Cost Center 5211



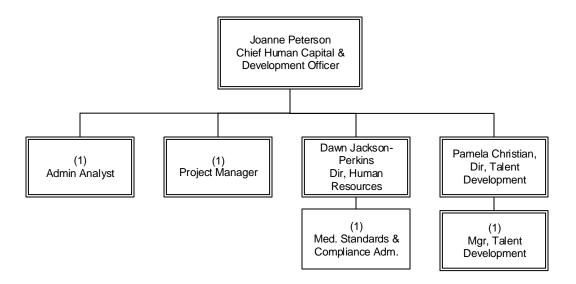
## EO, Human Capital & Development

Department 2460 Summary



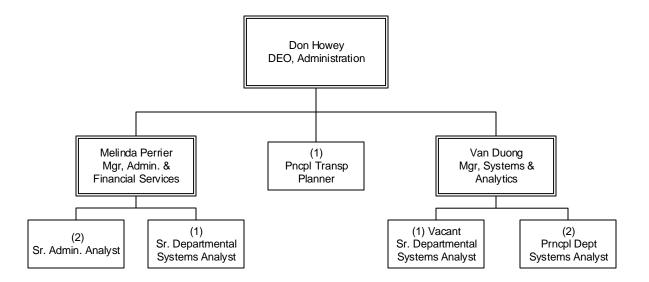
### EO, Human Capital & Development

Department 2460 - Cost Center 2465

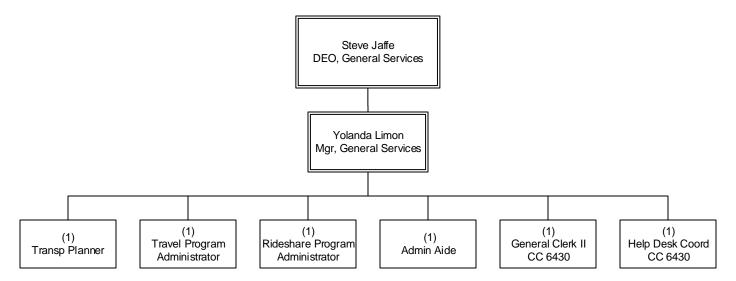


### Workforce Services

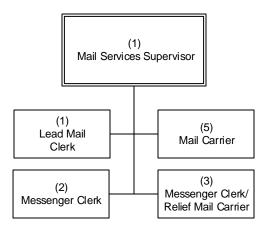
Department 6001 - Cost Center 6010



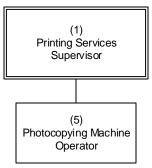
#### **General Services Administration**



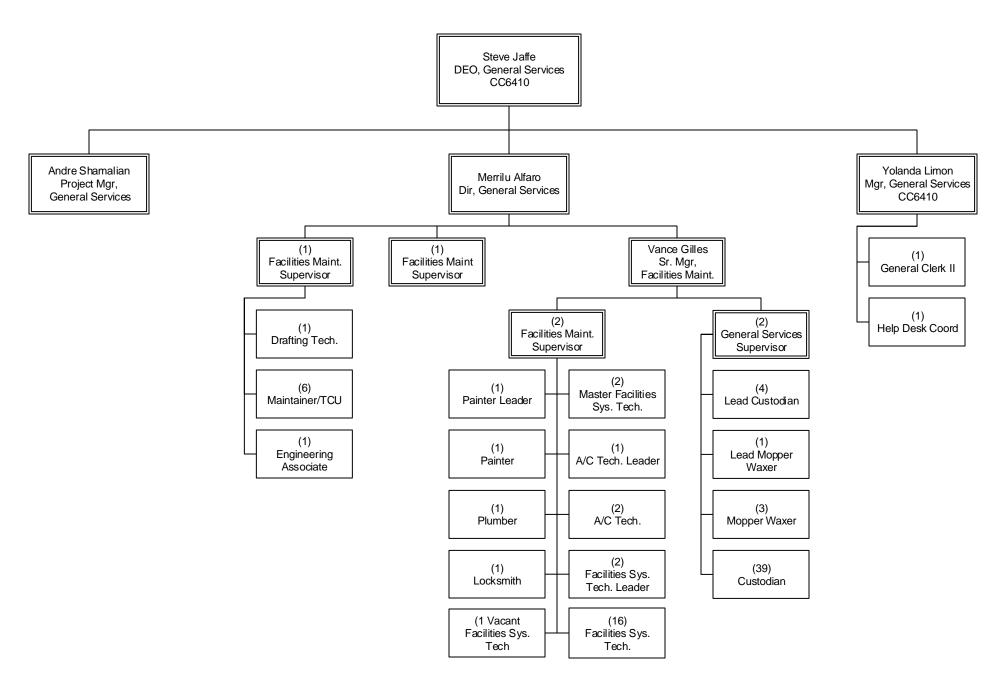
### **Mail Services**



# **Copy Services**

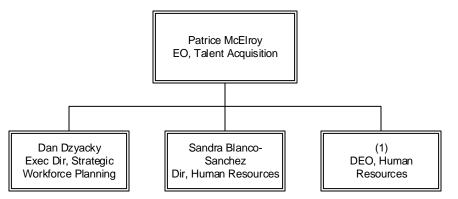


# **Building Services**

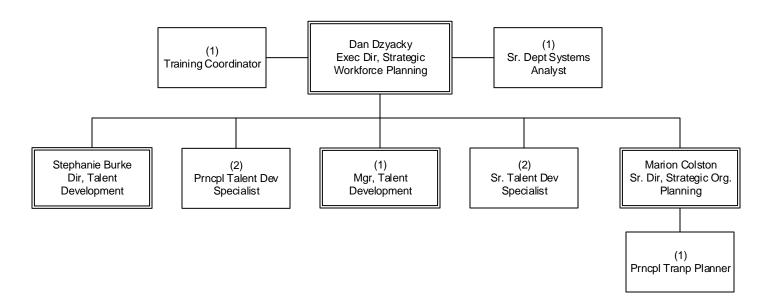


# **Talent Management**

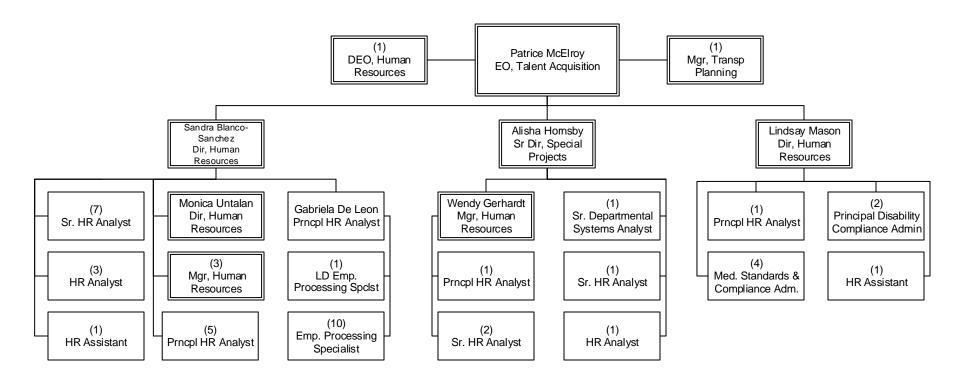
Department 6200 Summary



## **Talent Development**

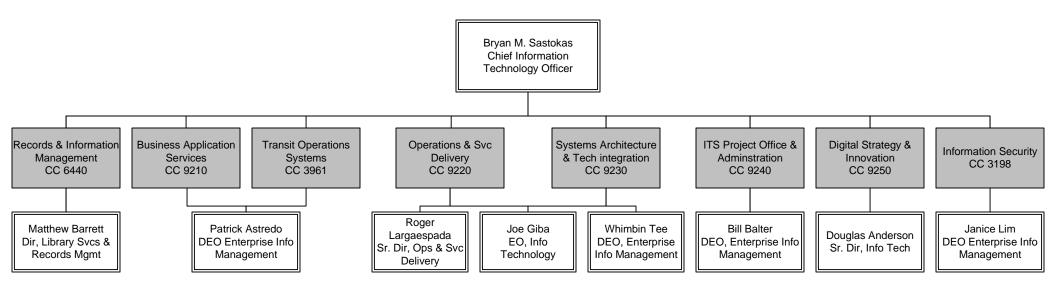


### **Talent Acquisition**



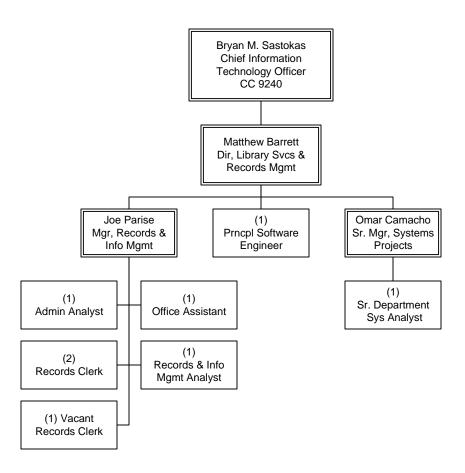
### Information & Technology Services

Overview

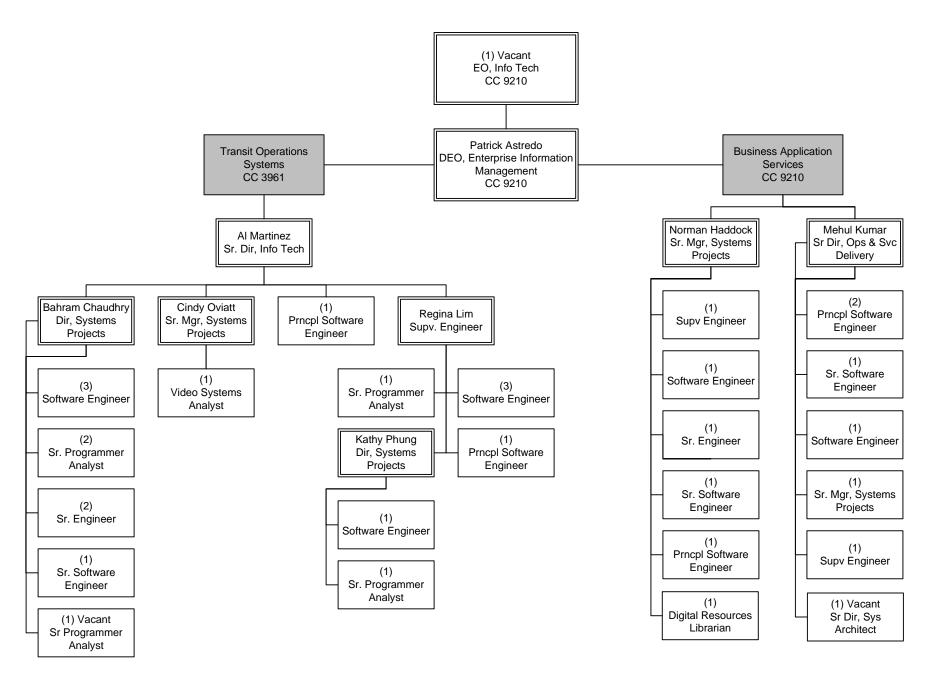


Information Technology FTE's									
FTEs by Union	Research & Records Information Management	Information Management	Operations and Service Delivery	Systems Architecture and Technology Integration	ITS Project Office & Administration	Digital Strategy and Innovation Group	Information Security	Transit Operation Systems	Department Total
Non-Contract	8	17	3	29	15	6	6	23	107
ATU	-	-	37	-	-		-	-	37
TCU	3	-	1	7	-		-	-	11
AFSCME	-	-	3	-	-		-	-	3
Grand Total	11	17	44	36	15	6	6	23	158

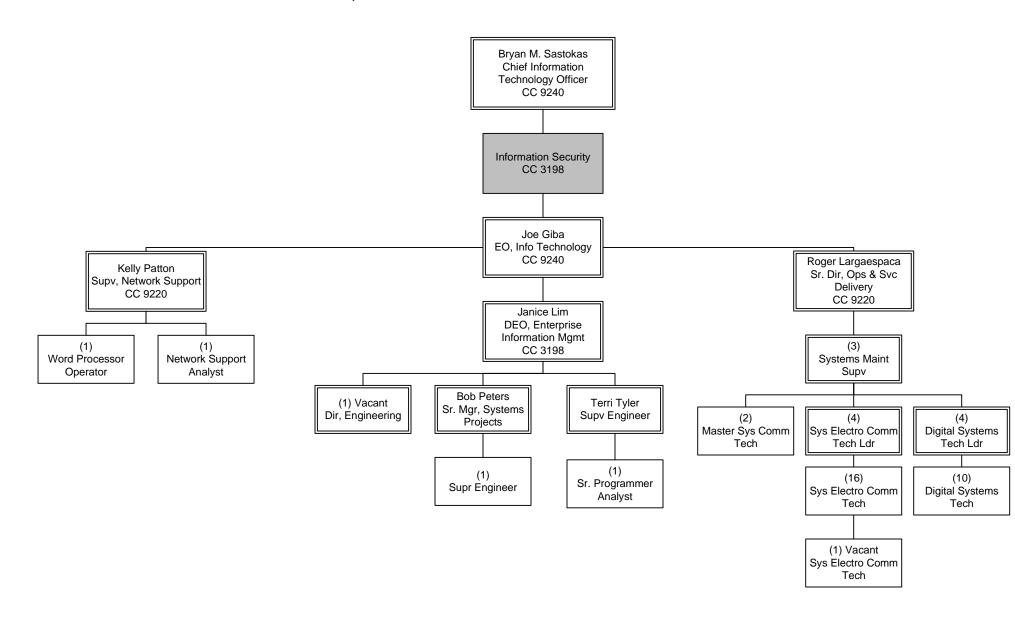
#### Research & Records Information Management



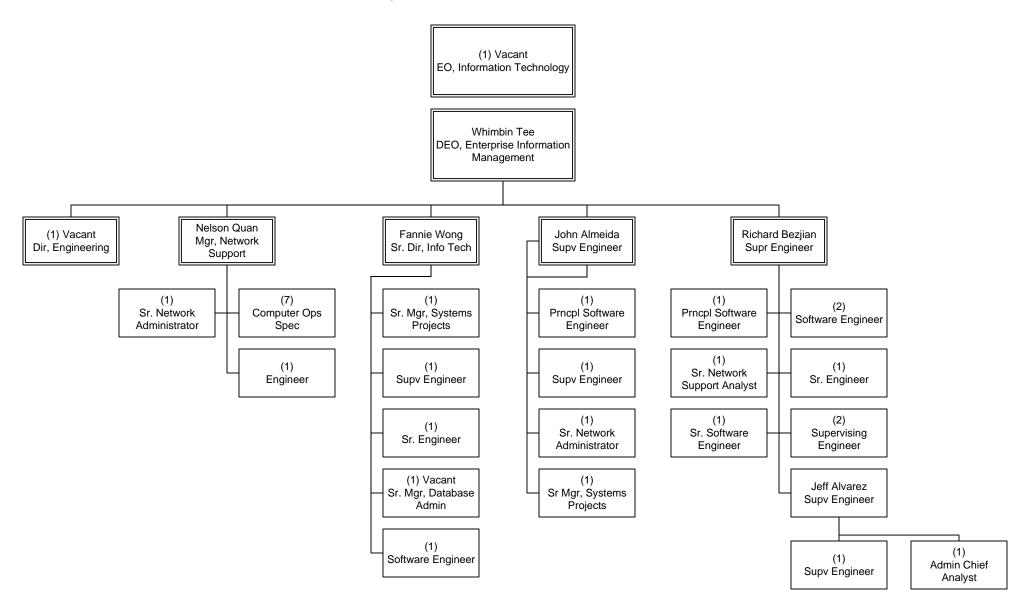
### Information Management



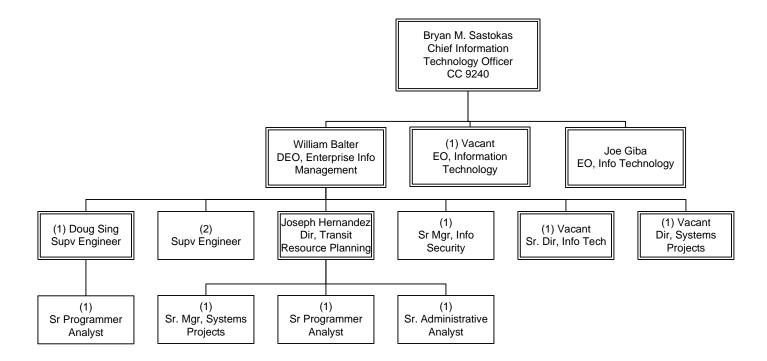
### **Information Security**



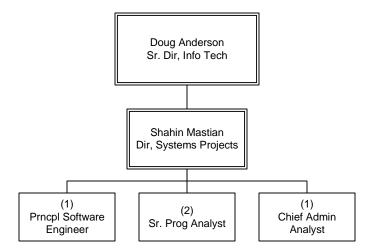
## Systems Architecture and Technology Integration



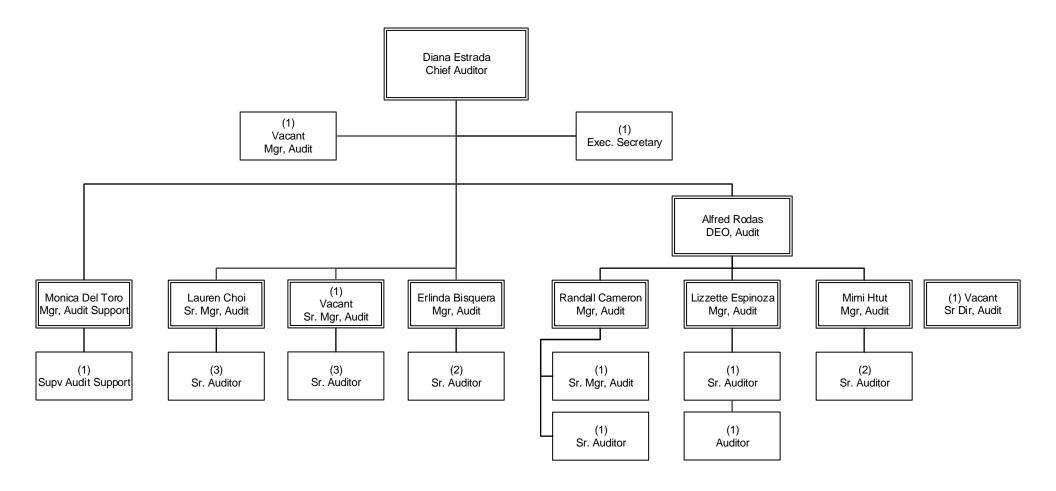
### ITS Project Office & Administration



# Digital Strategy and Innovation

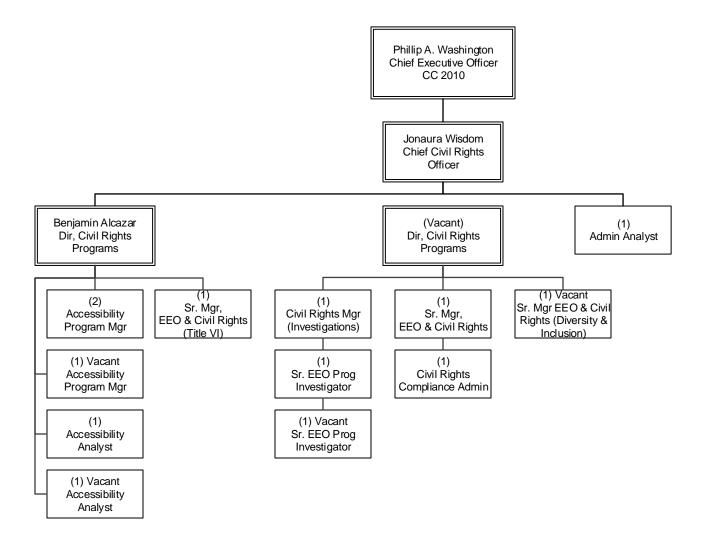


# Management Audit Services



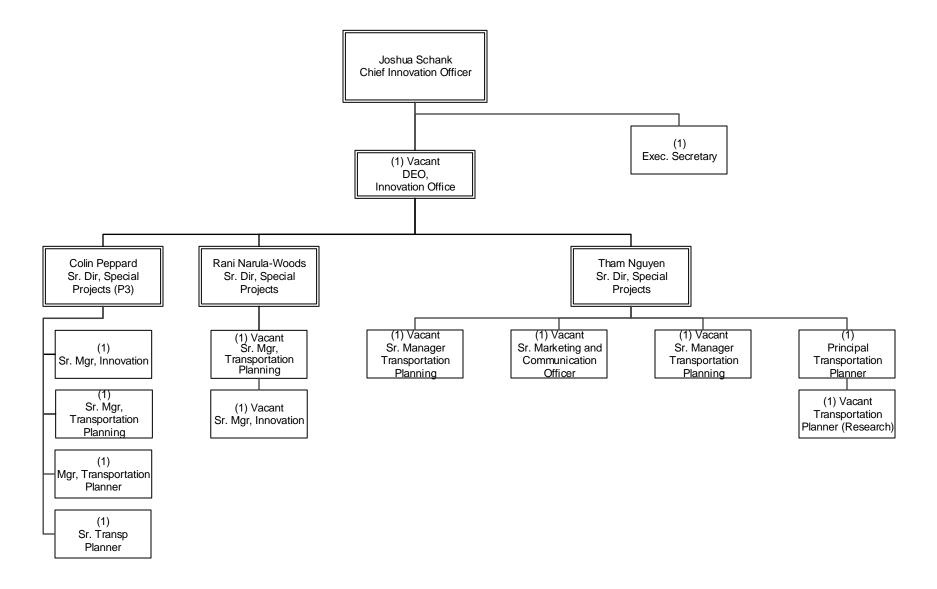
Managament Audit Services FTE's							
FTEs by Union	Management Audit Services						
Non-Contract	27						

# Office of Civil Rights



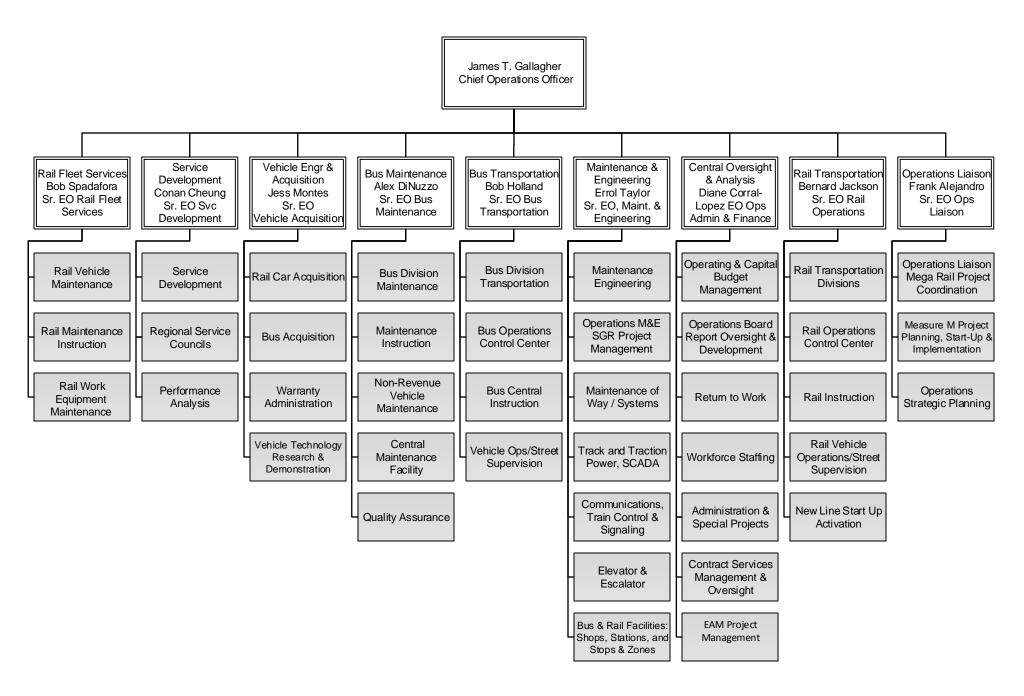
Office of Civil Rights FTEs						
FTEs by Union	Office of Civil Rights					
Non-Contract	16					

## Office of Extraordinary Innovation



Office of Extraordinary Innovation FTEs					
FTEs by Union	Office of Extraordinary Innovation				
Non-Contract	17				

#### **Operations**



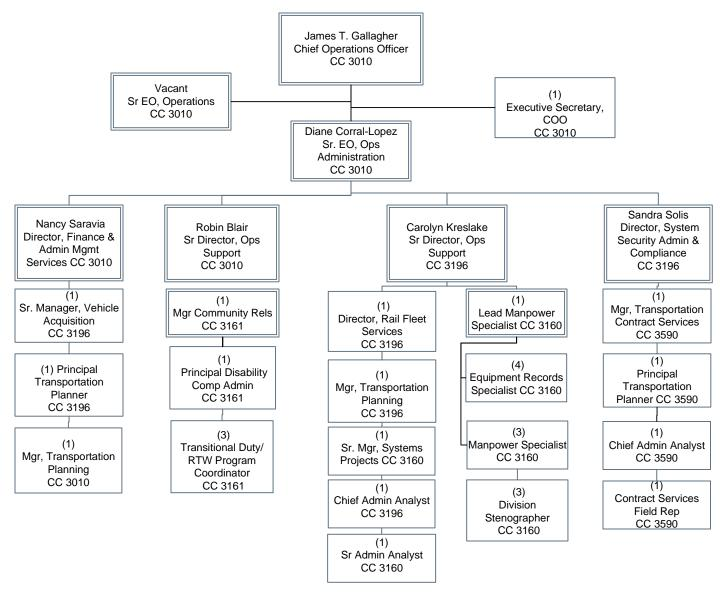
Operations FTE's										
FTEs by Union	Central Oversight & Analysis	Operations Liaison	Bus Maintenance	Service Development	Bus Transportation	Rail Transportation	Rail Fleet Services	Vehicle Engineering & Acquisition	Maintenance and Engineering	Department Total
Non-Contract	25	8	53	34	52	31	18	31	59	311
ATU	-	-	1,424	-	-	-	439	20	493	2,376
TCU	11	-	69	5	21	39	12	2	265	424
AFSCME	-	-	106	9	316	184	51	5	94	765
SMART	-	-	-	47	3,669	411	-	-	-	4,127
Grand Total	36	8	1,652	95	4,058	665	520	58	911	8,003

#### Operations - Executive Office

Department 3001 - Cost Center 3010, 3196

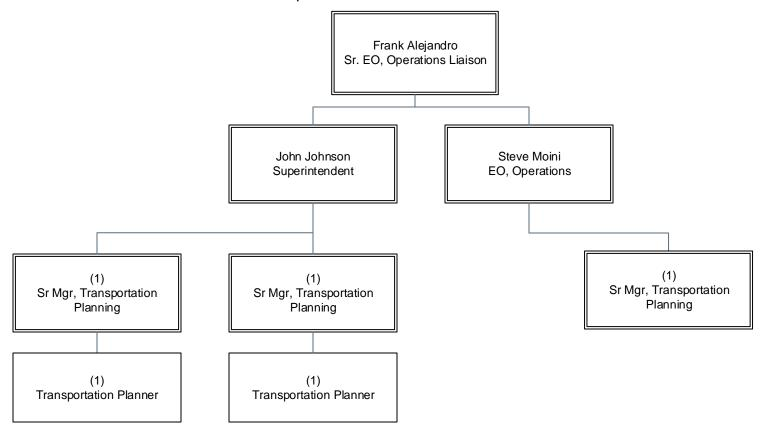
Department 3011 - Cost Center 3590

Department 3101 - Cost Center 3160, 3161



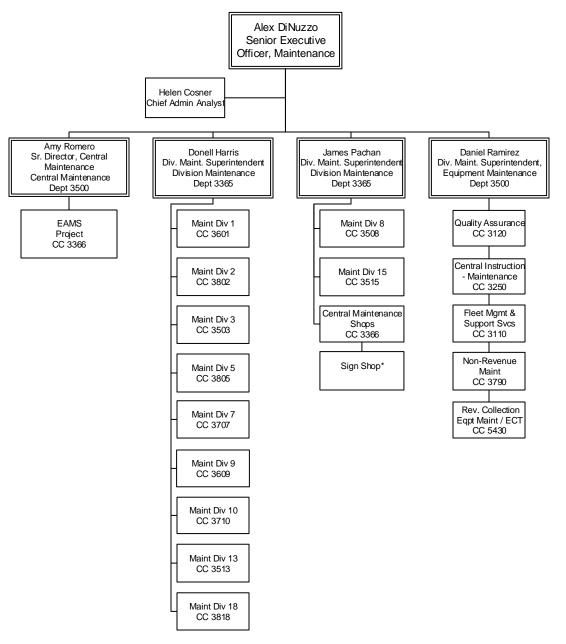
OPERATIONS
Central Oversight & Analysis

# **Operations Liaison**



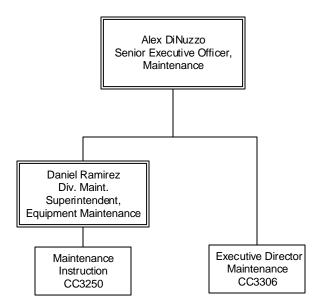
## **Bus Maintenance**

EO 3013 Overview

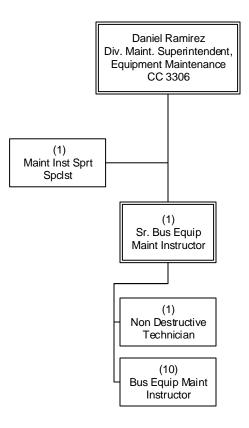


### **Executive Director Maintenance**

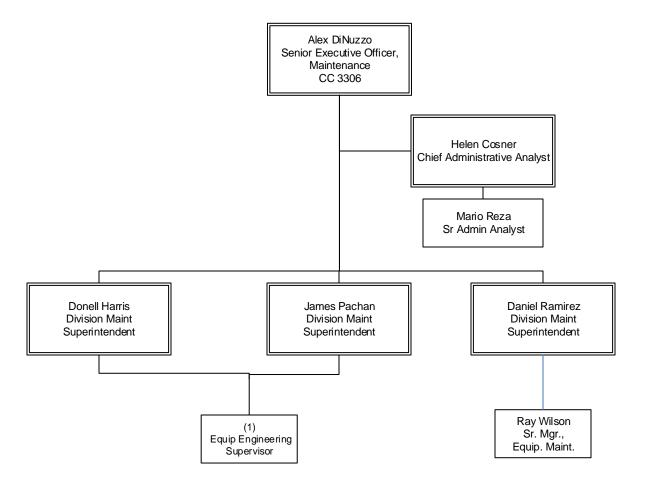
Department 3364 - Overview



### Maintenance Instruction

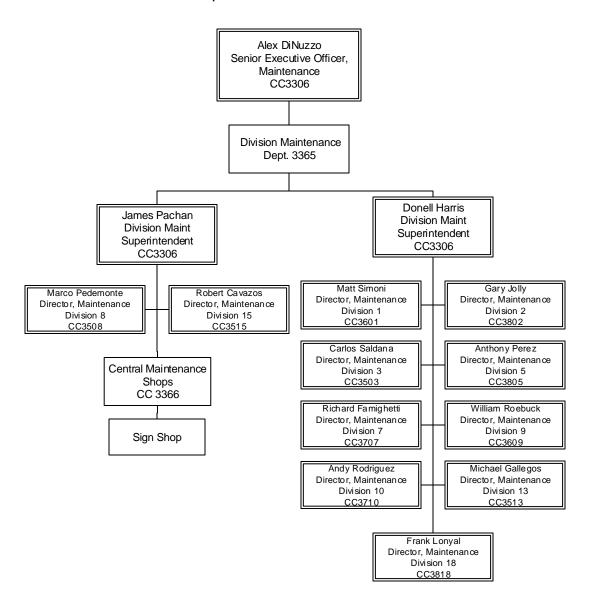


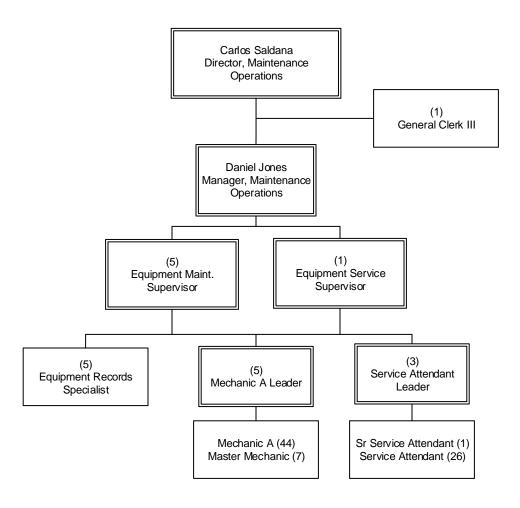
# Executive Director, Bus Maintenance

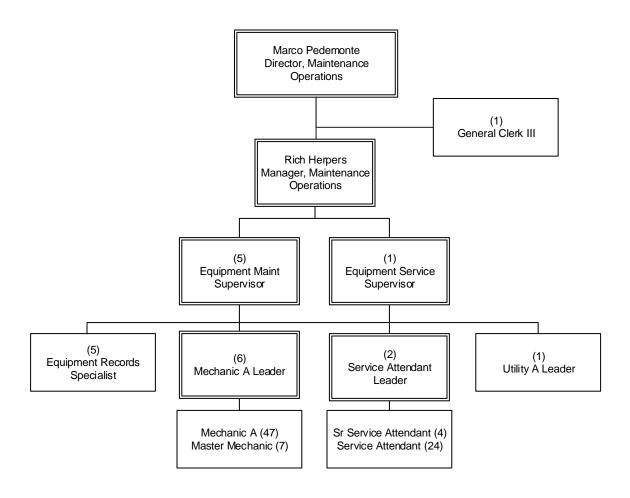


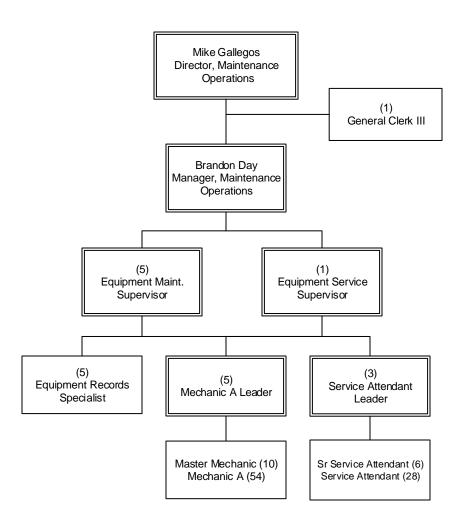
#### **Division Maintenance**

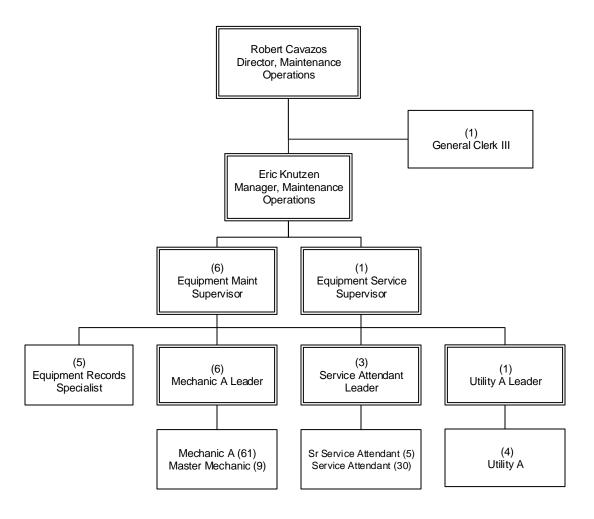
Department 3365 Overview

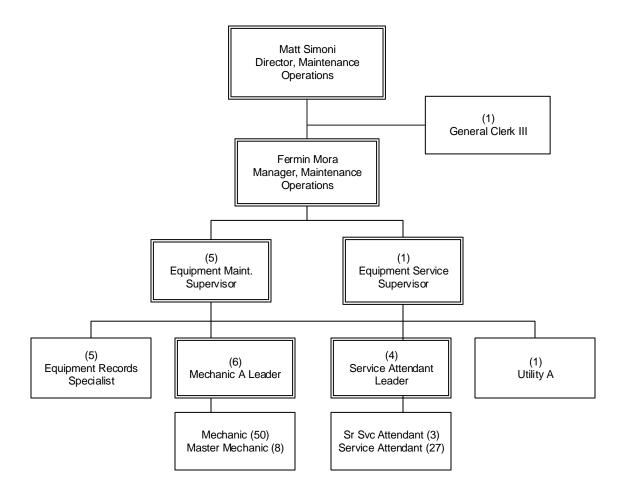


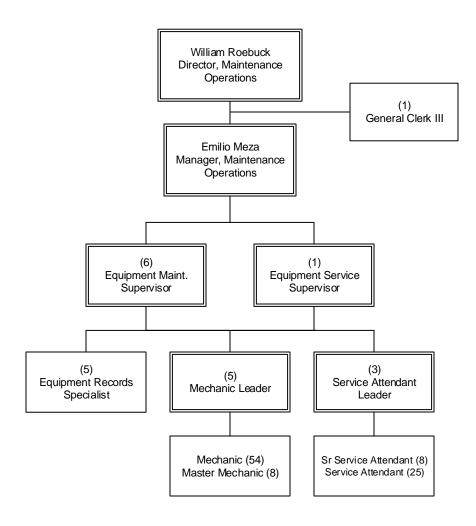


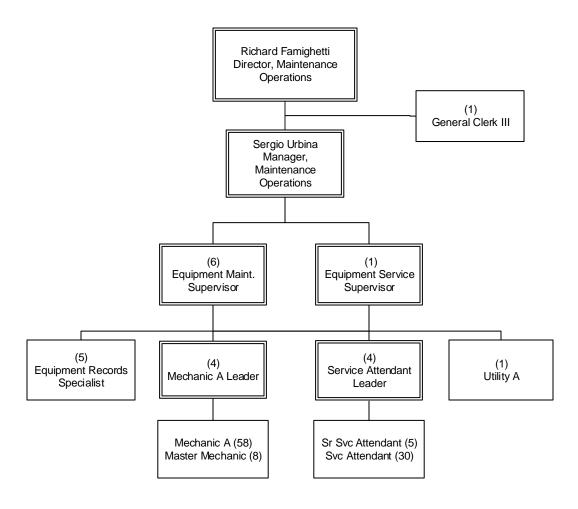


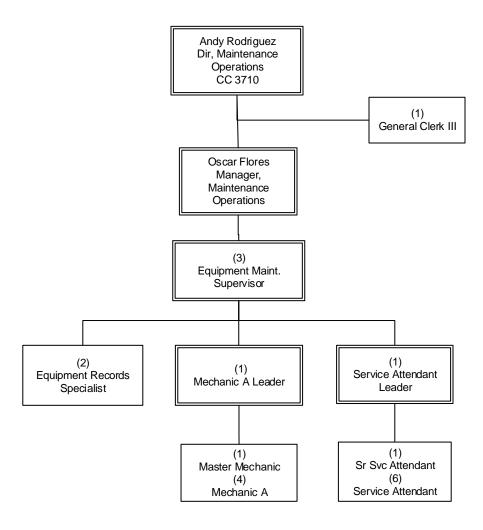


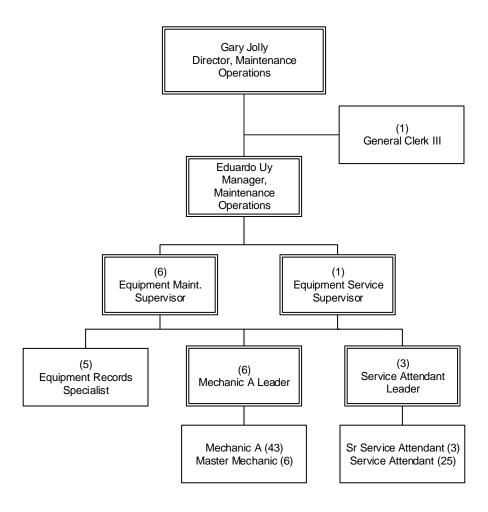


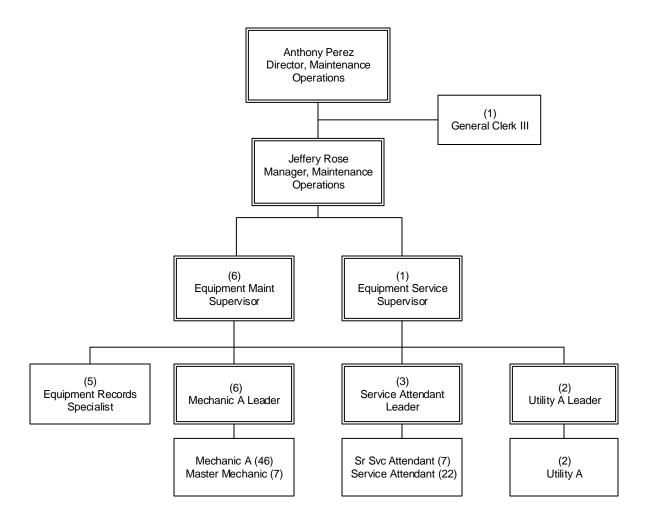


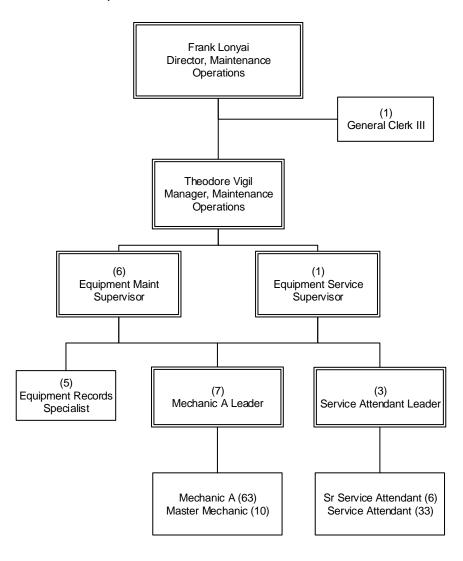






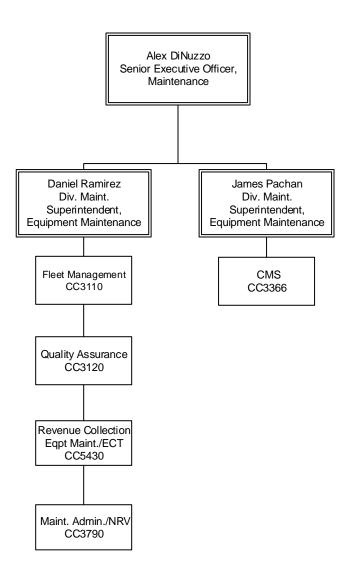




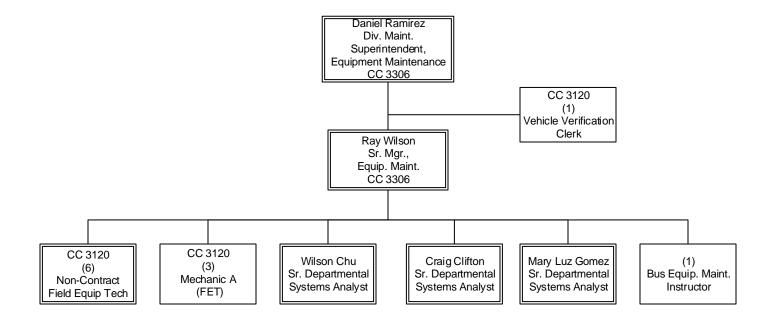


### **Central Maintenance**

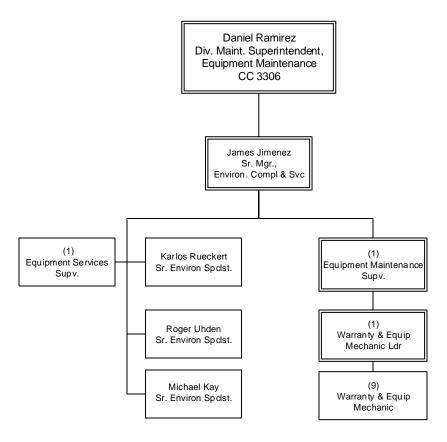
Department 3500 Overview



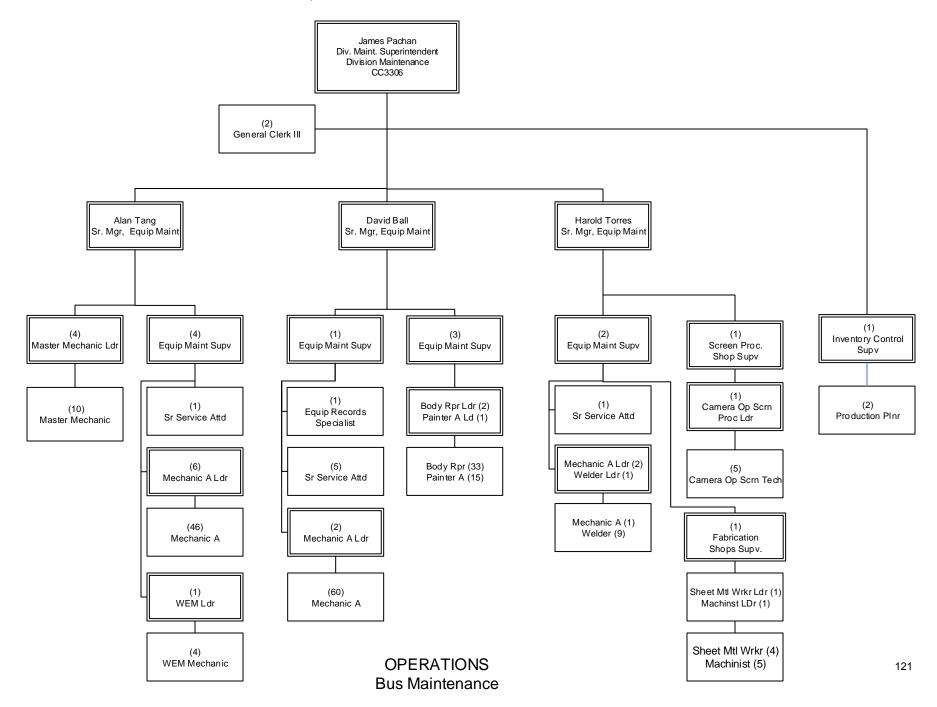
# Fleet Management and Support Services



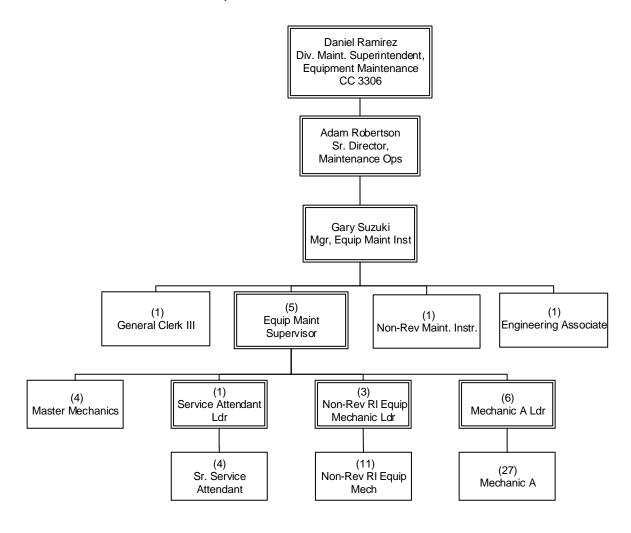
# **Quality Assurance**



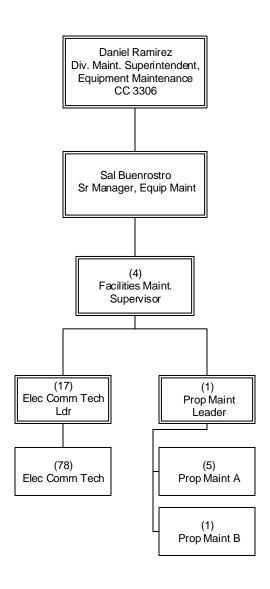
# **Central Maintenance Shops**



#### Maintenance Administration/Non-Revenue

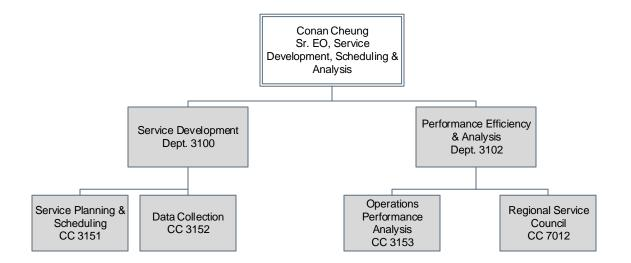


# Central Electronics Maintenance Shops

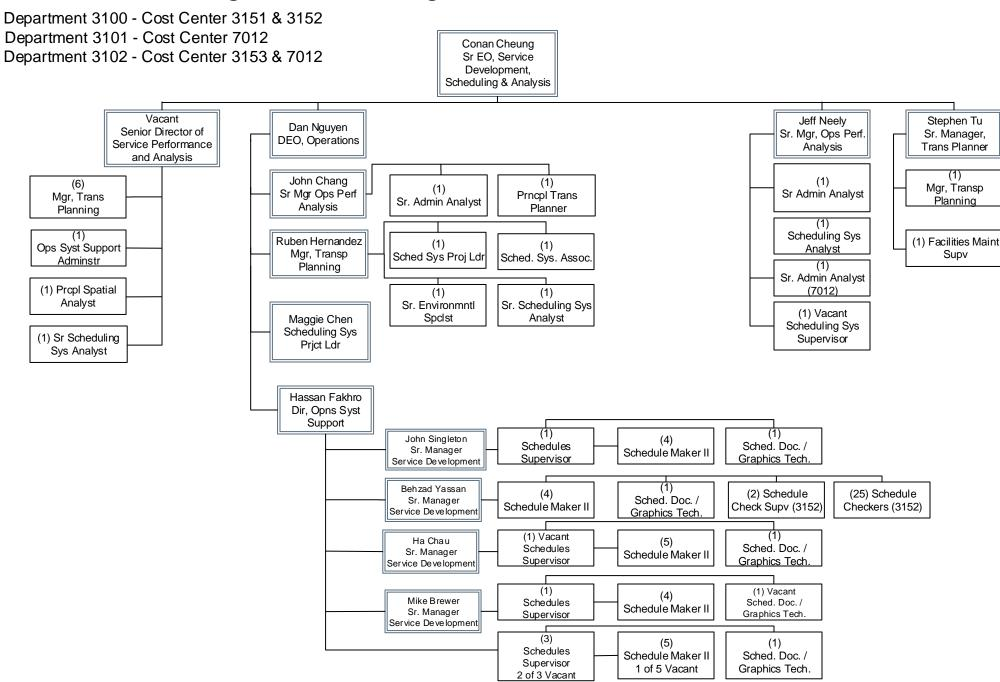


# Service Development (Bus & Rail)

EO 3015 Overview

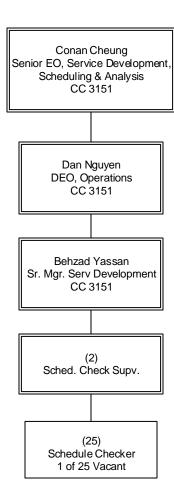


## Service Planning & Scheduling

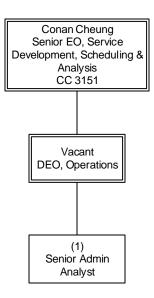


OPERATIONS
Service Development

## **Data Collection**

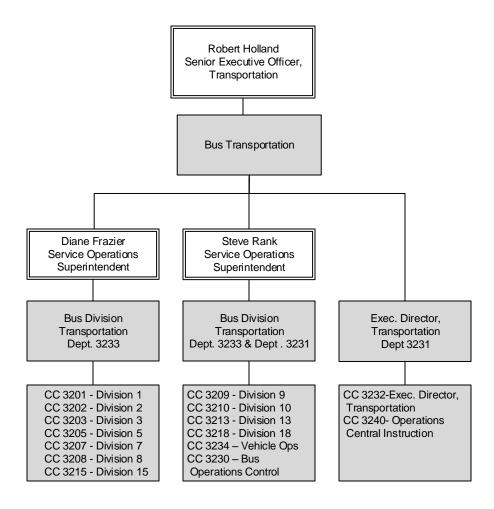


## **Service Councils**



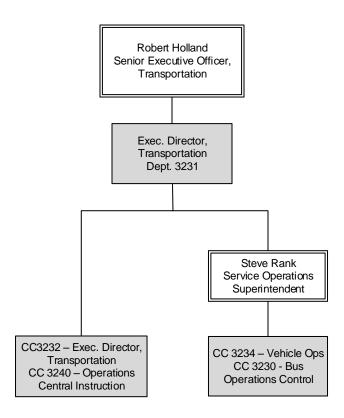
## **Bus Transportation**

EO 3017 Overview

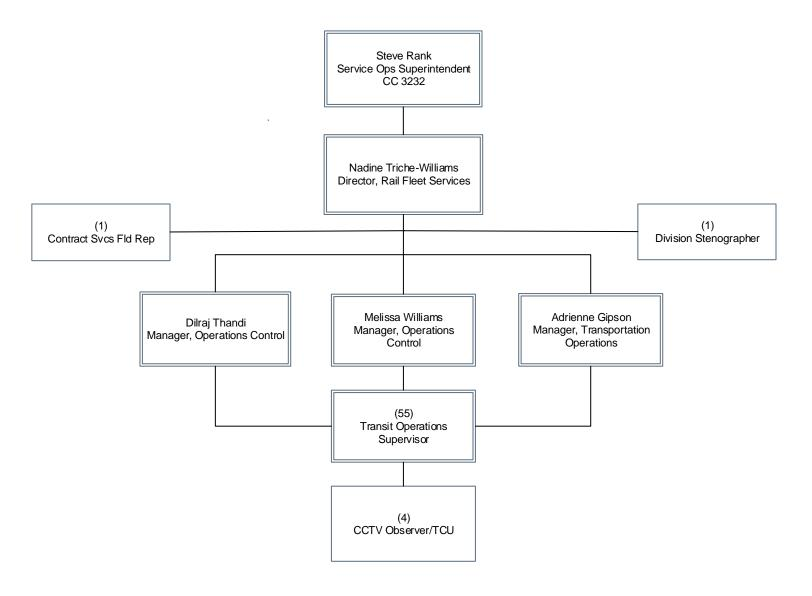


#### **Executive Director, Transportation**

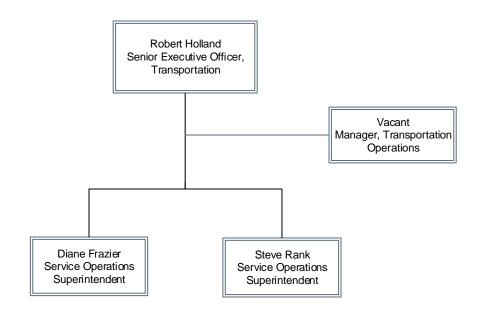
Department 3231 Overview



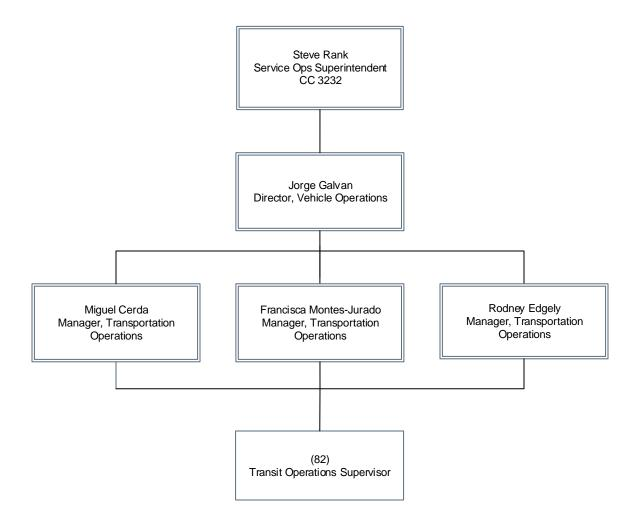
## **Bus Operations Control**



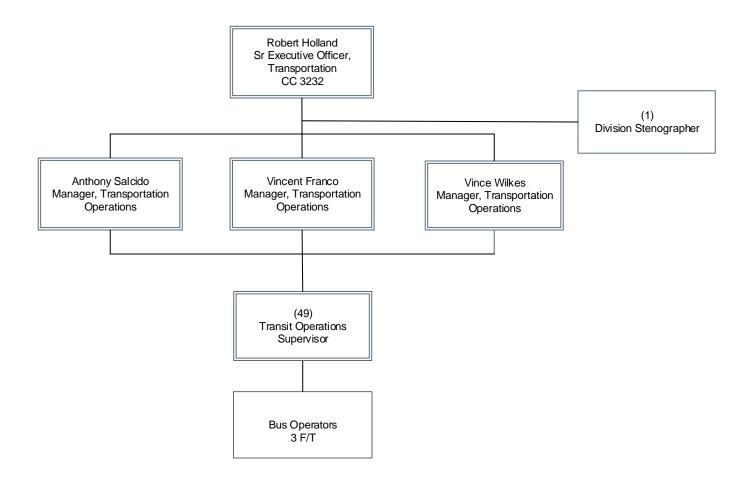
## Executive Director, Transportation Department 3231 – Cost Center 3232



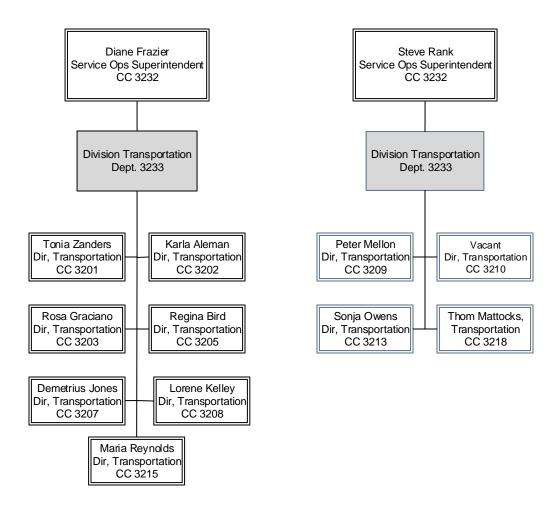
### **Vehicle Operations**

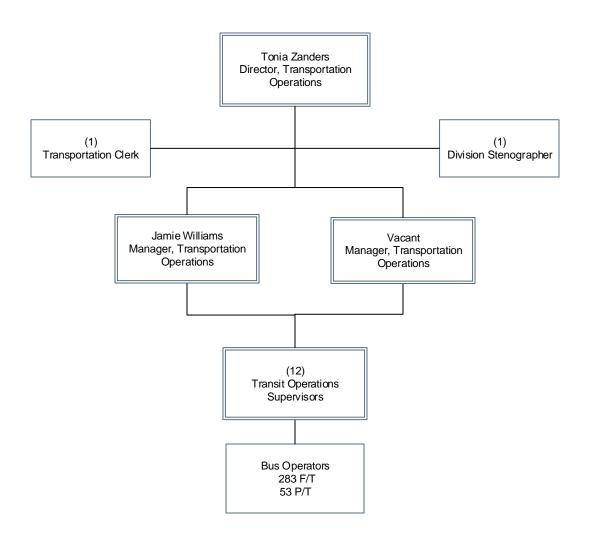


#### **Operations Central Instruction**

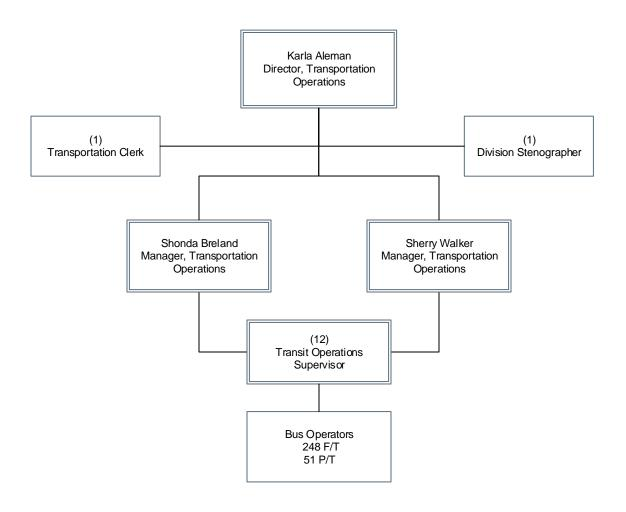


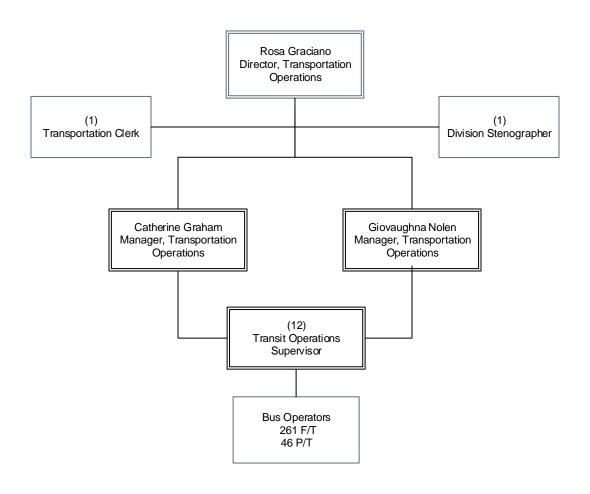
## Division Transportation Department 3233 Overview

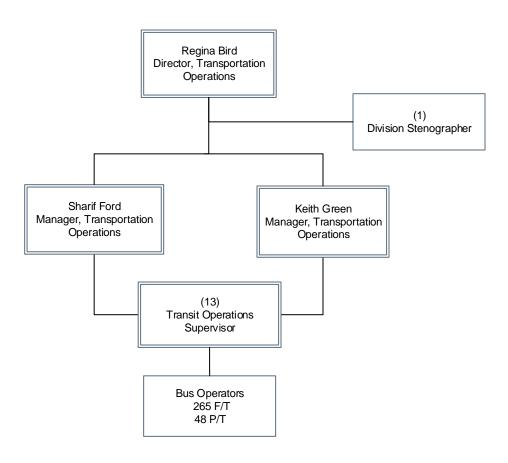


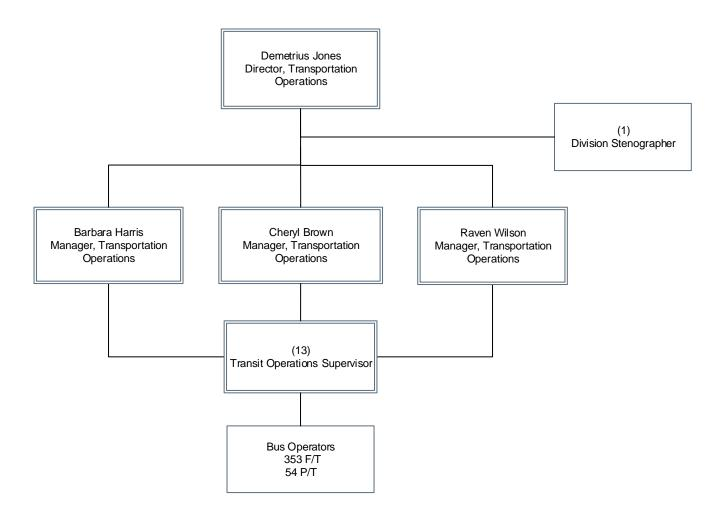


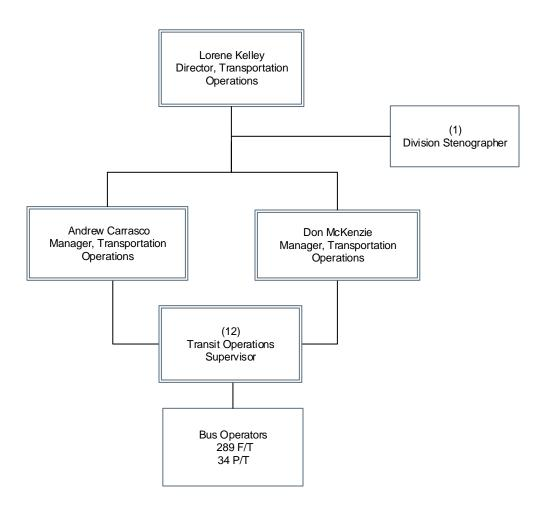
## Transportation Division 2 Department 3233 – Cost Center 3202



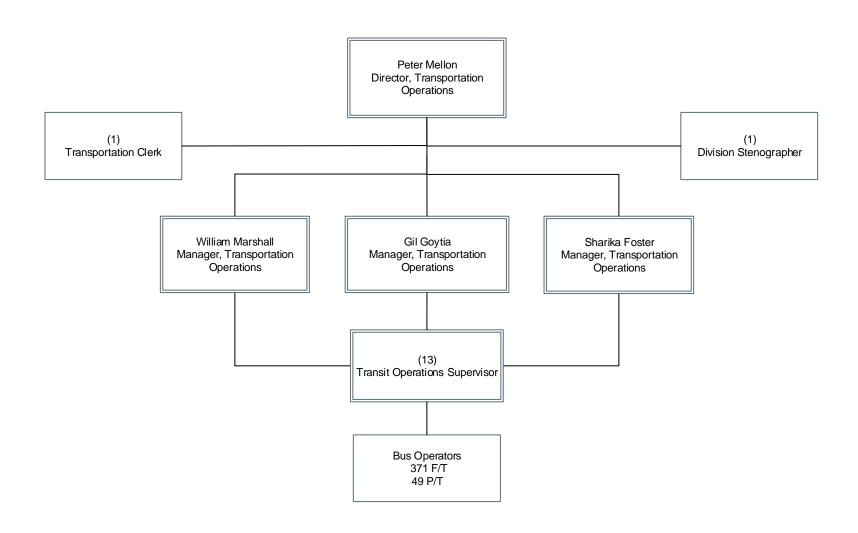


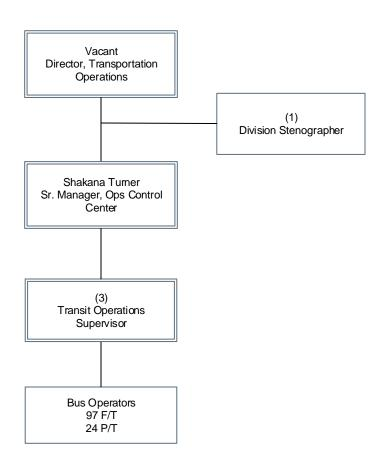




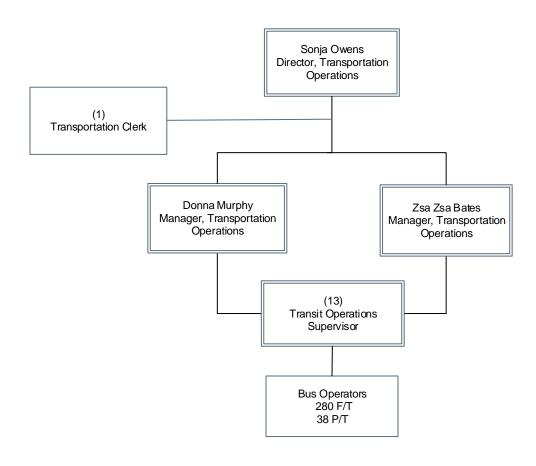


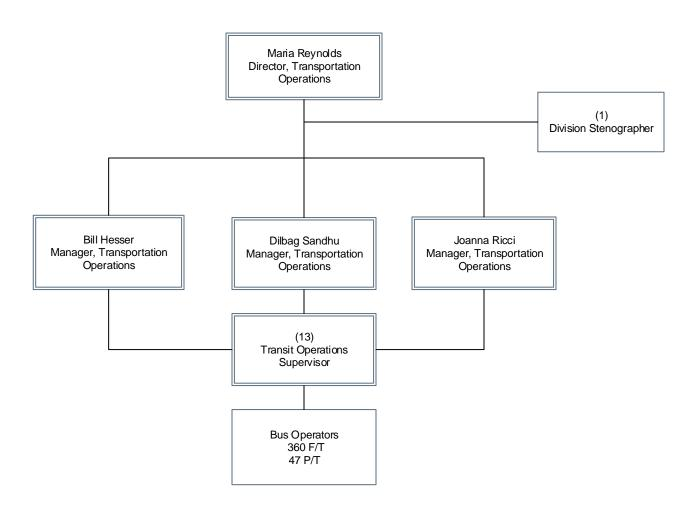
## Transportation Division 9 Department 3233 - Cost Center 3209

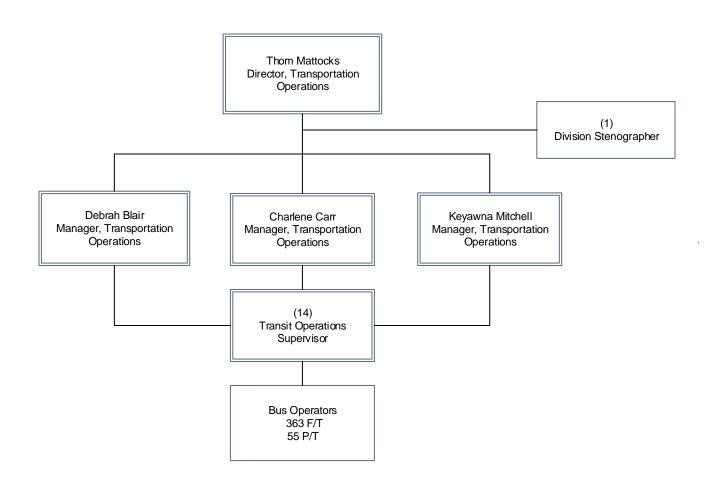




# Transportation Division 13 Department 3233 - Cost Center 3213

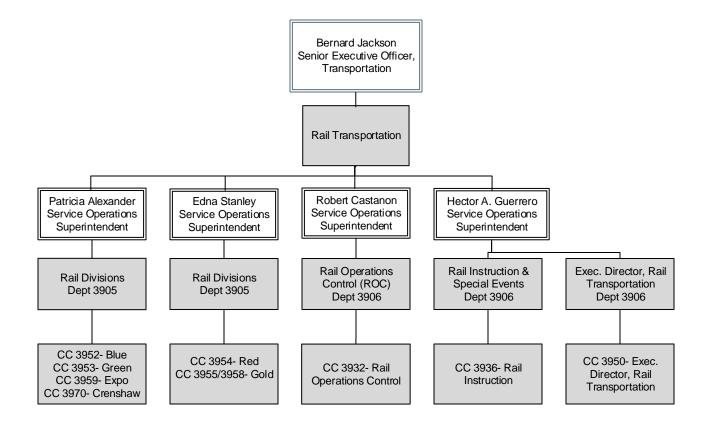




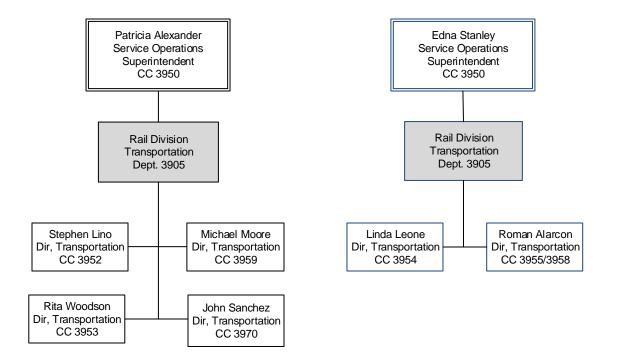


#### Rail Transportation

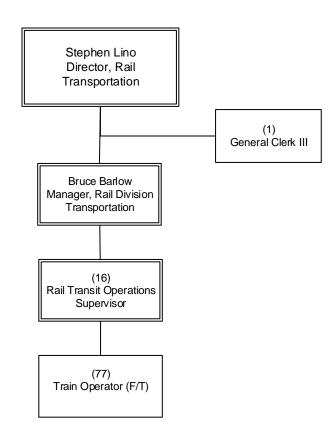
EO 3018 Overview



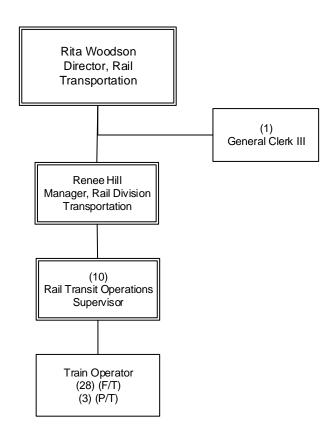
## Rail Division Transportation Department 3905 Overview



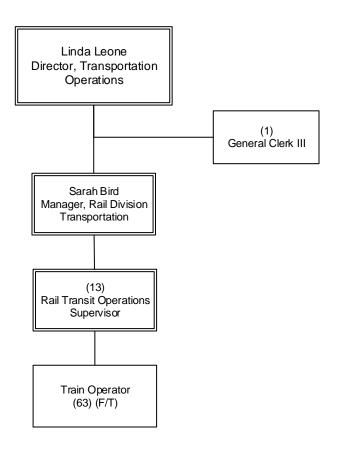
#### Rail Transit Operations Blue Line



#### Rail Transit Operations Green Line

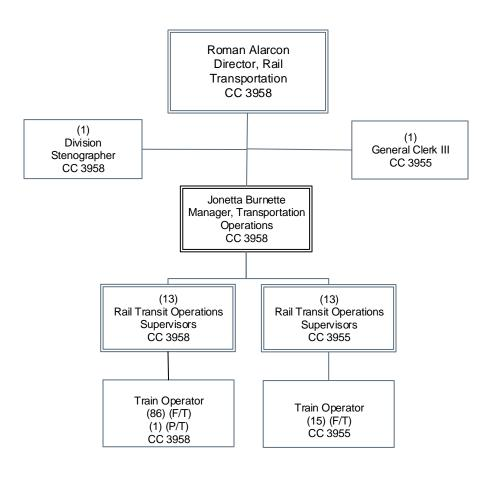


#### Rail Transit Operations Red Line

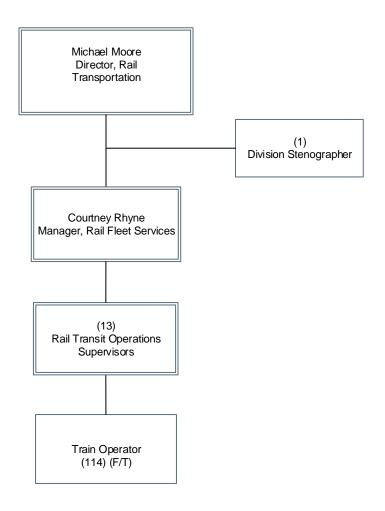


#### Rail Transit Operations Gold Line

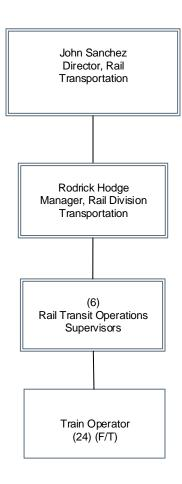
Department 3905 - Cost Center 3955 and 3958



### Rail Transit Operations Expo

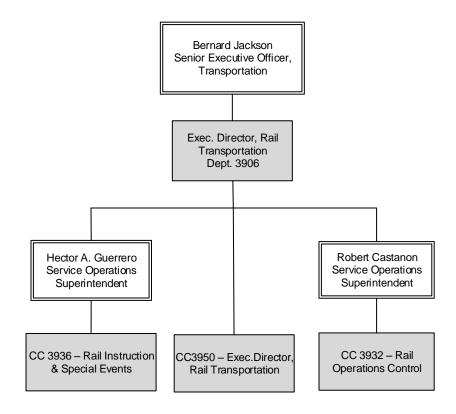


## Rail Transit Operations Crenshaw

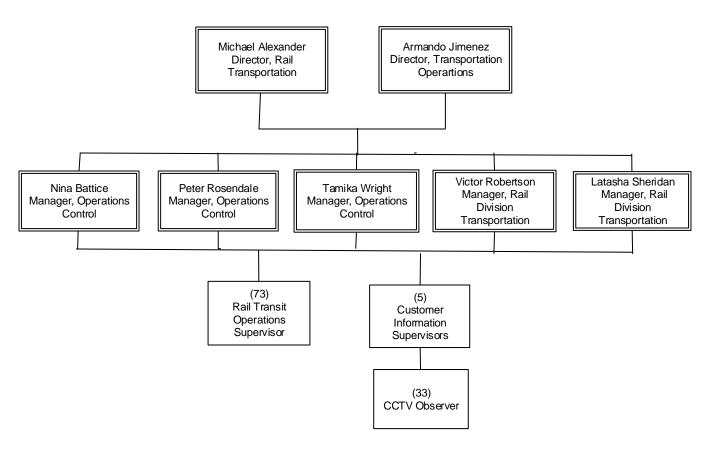


### Executive Director, Rail Transportation

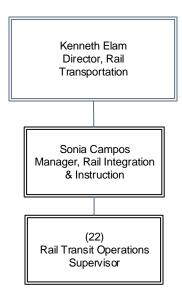
Department 3906 Overview



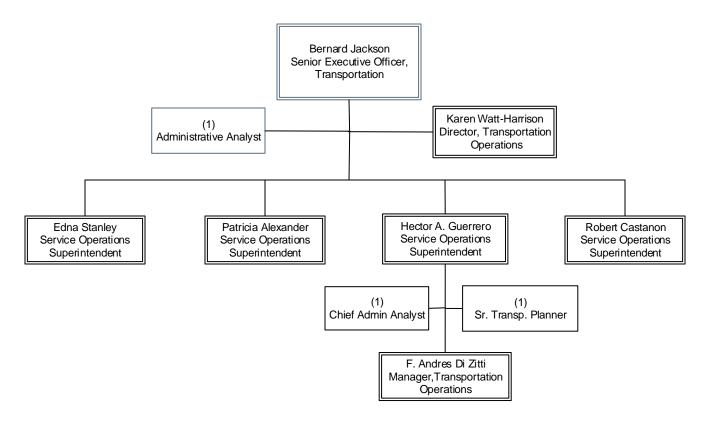
#### **Rail Operations Control**



### Rail Transit Operations Instruction

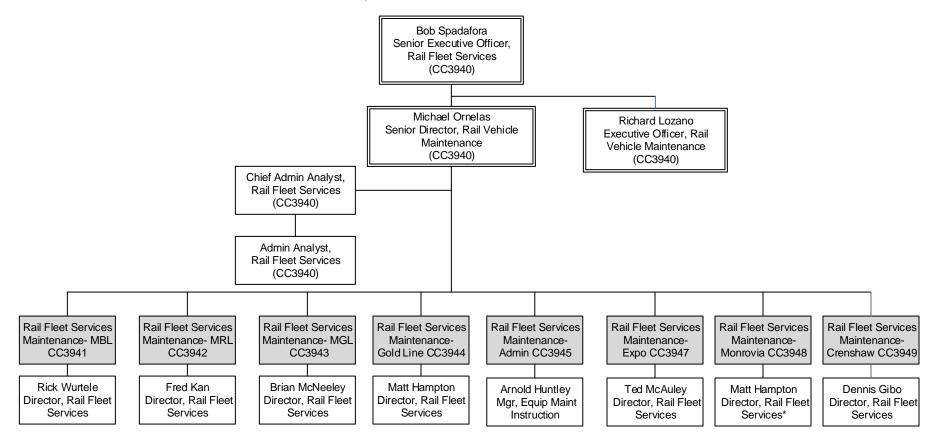


#### Executive Director, Rail Transportation

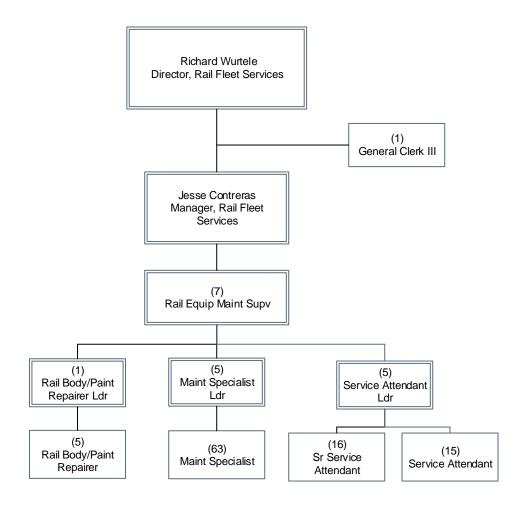


#### Rail Fleet Services

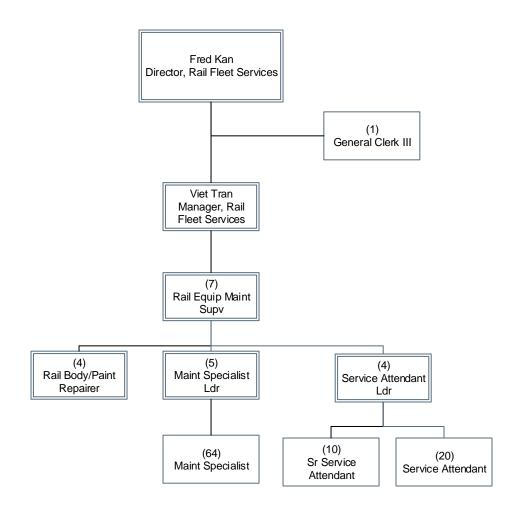
Department 3903 & 3938 Overview



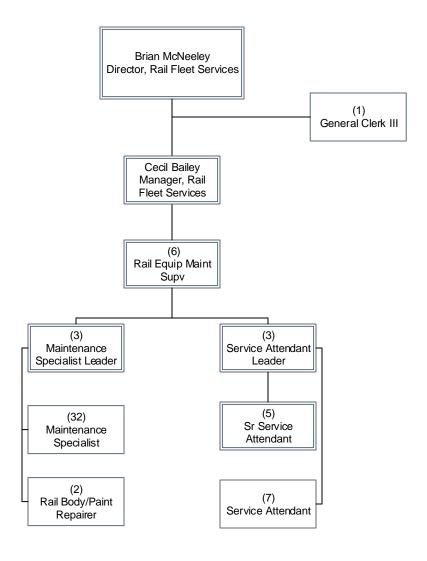
#### Rail Fleet Services Maintenance Metro Blue Line



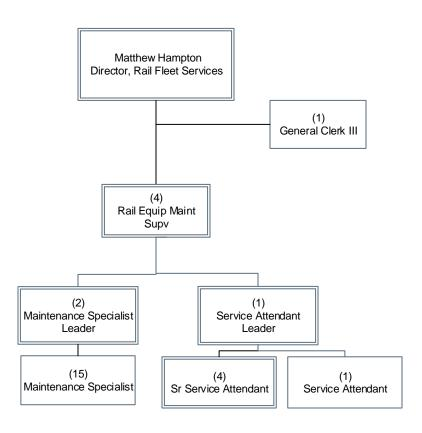
#### Rail Fleet Services Maintenance Metro Red Line



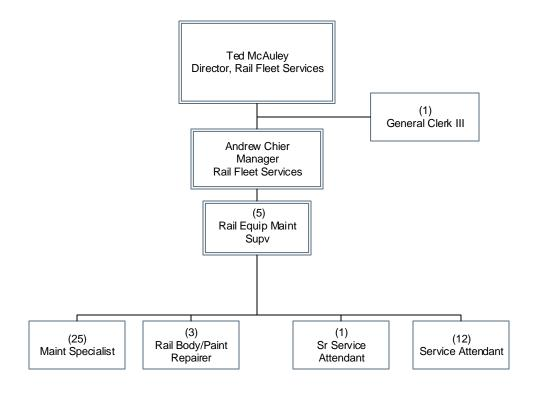
#### Rail Fleet Services Maintenance Metro Green Line



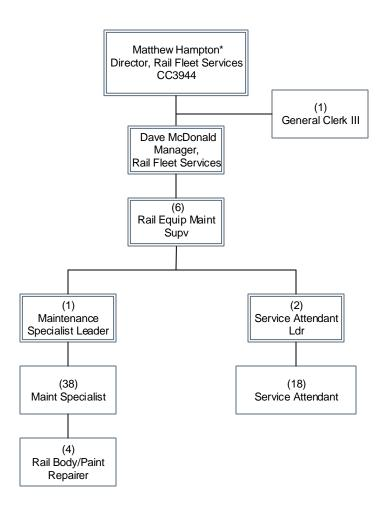
### Rail Fleet Services Maintenance Metro Gold Line



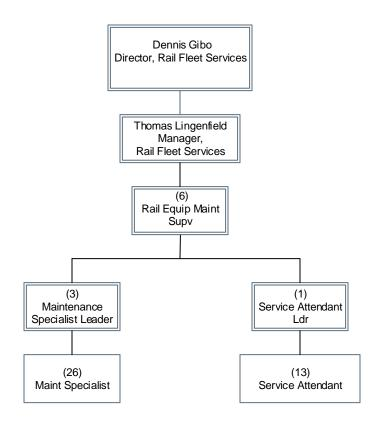
# Rail Fleet Services Maintenance Metro Expo Line



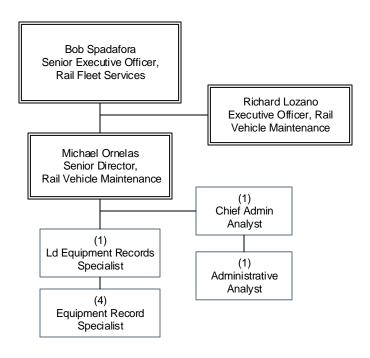
#### Rail Fleet Services Maintenance Metro Gold Line - Monrovia



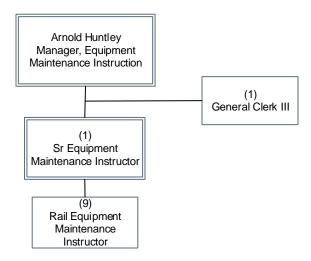
#### Rail Fleet Services Maintenance Crenshaw Line



### Executive Director, Rail Maintenance

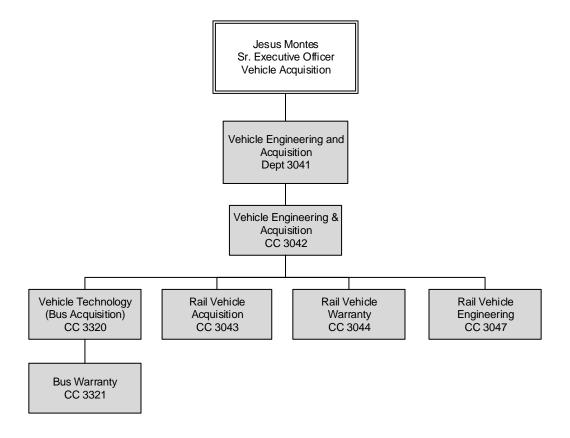


#### Rail Fleet Services Instruction

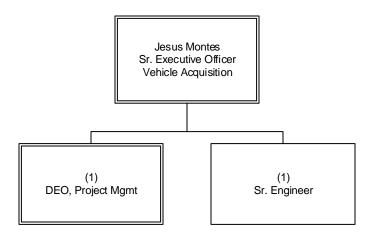


#### Vehicle Engineering & Acquisition

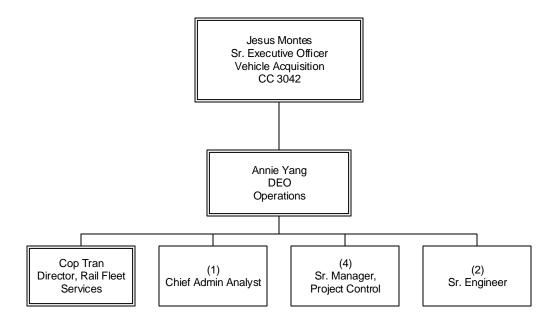
EO 3040 Overview



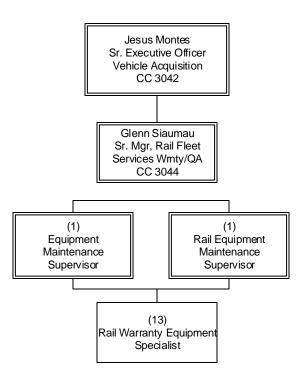
# Vehicle Engineering & Acquisition



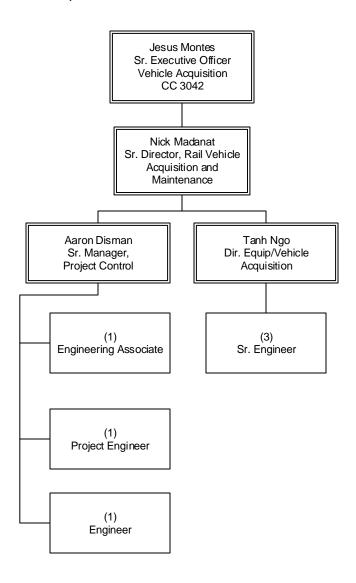
# Rail Vehicle Acquisition



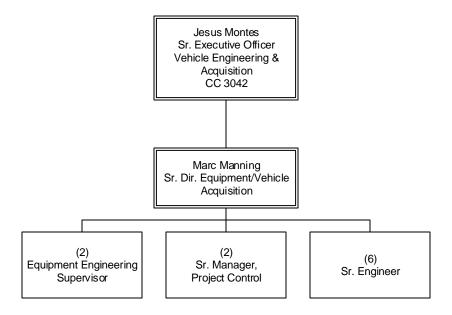
#### Rail Vehicle Warranty



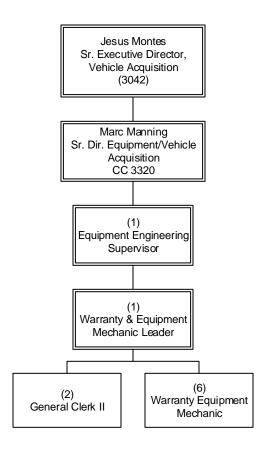
### Rail Vehicle Engineering



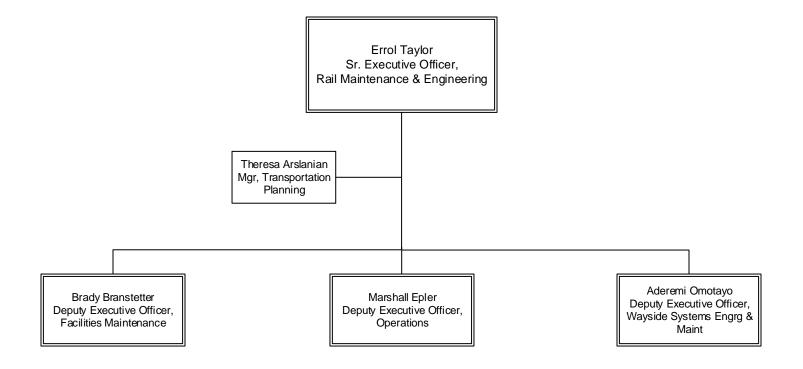
## **Bus Acquisition & Engineering**



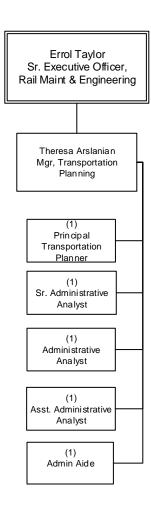
### **Bus Warranty**



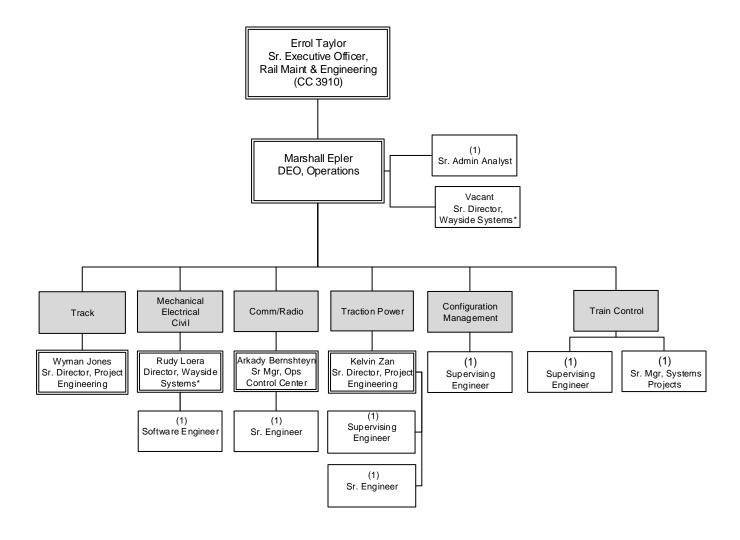
# Maintenance & Engineering EO 3900 Overview



# Executive Director, Maintenance & Engineering

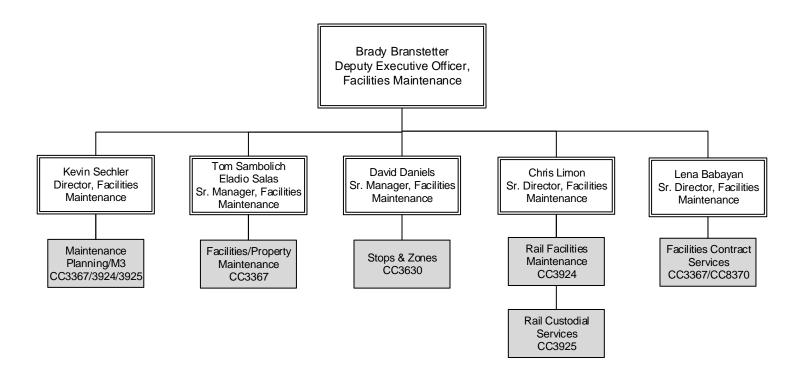


#### **MOW Engineering**



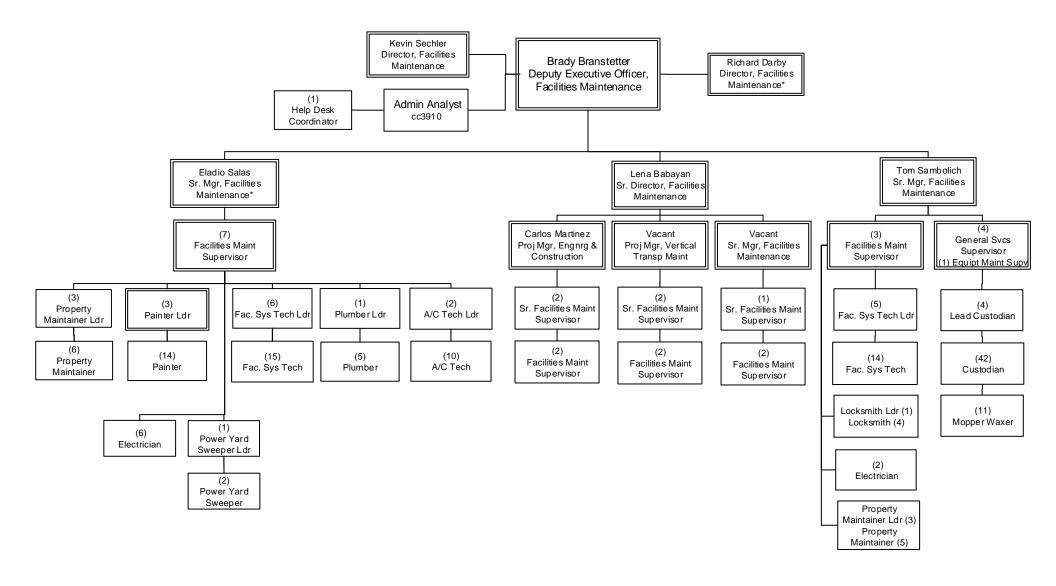
#### **Facilities**

#### Department 3300 Overview

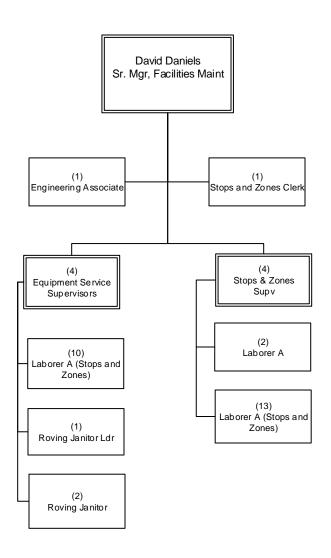


#### Facilities/Property Maintenance

Department 3300 - Cost Centers 3367 & 8370

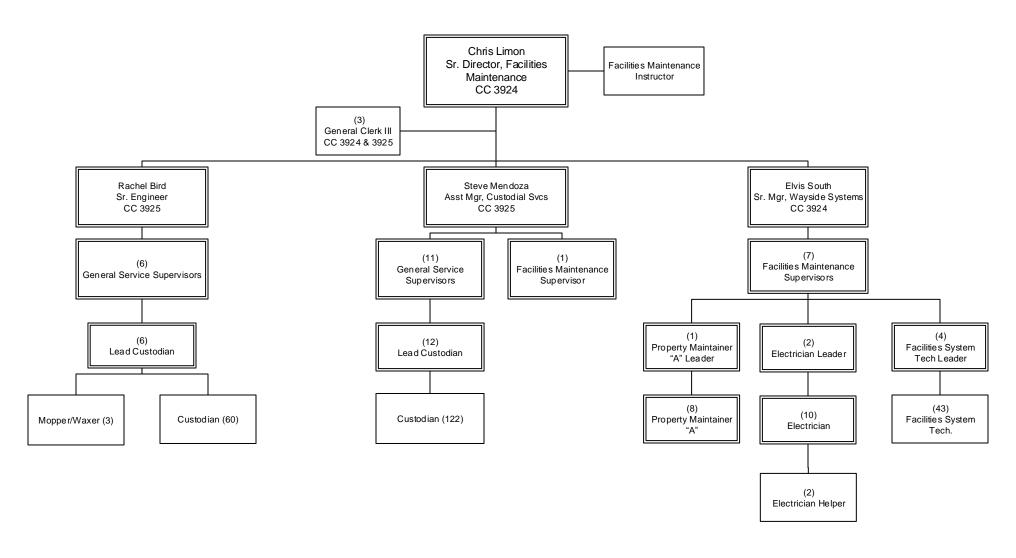


# Stops & Zones



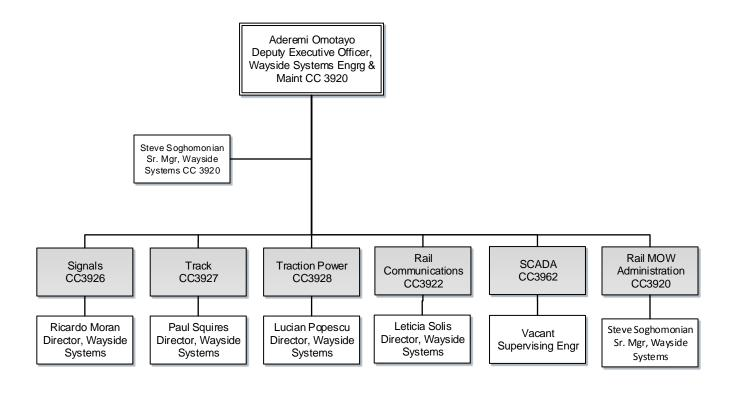
#### Rail Custodial and Facilities Maintenance

Department 3300 - Cost Centers 3924 and 3925

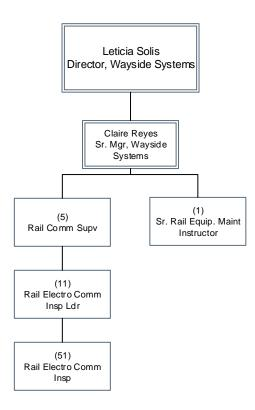


#### Rail Maintenance of Way

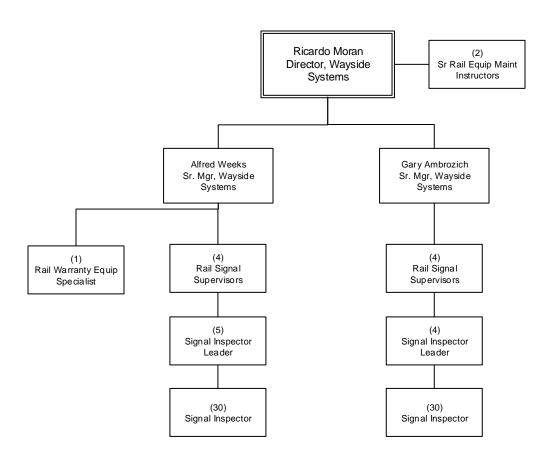
Dept 3902 Overview



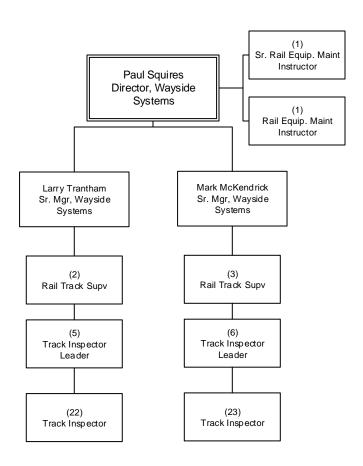
# Rail Communications Systems



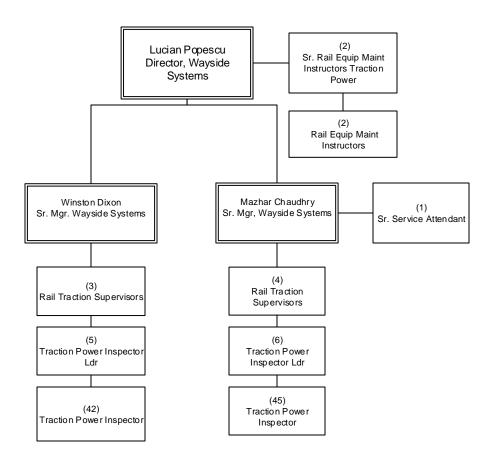
# Signal System Maintenance



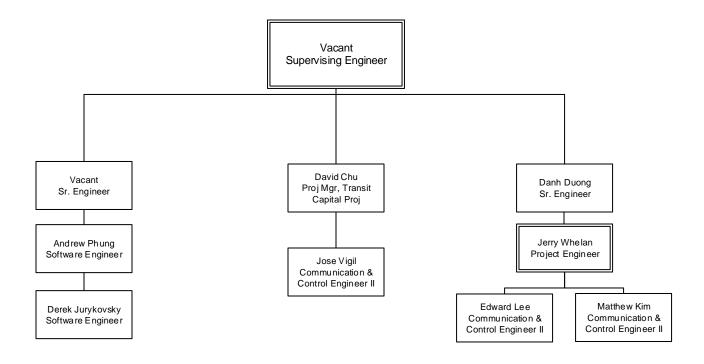
# Track System Maintenance



#### **Traction Power**

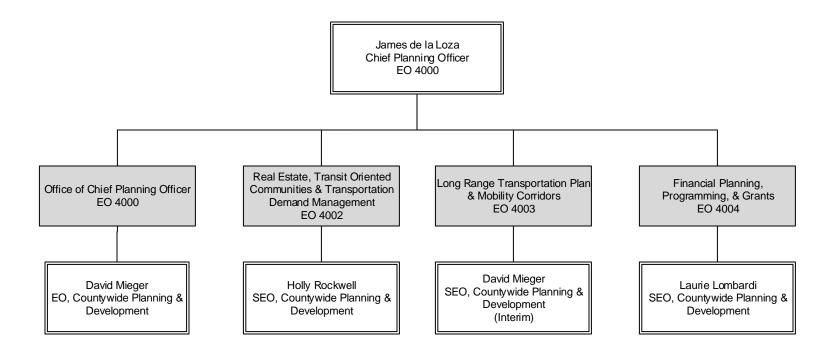


# Rail Transit SCADA System



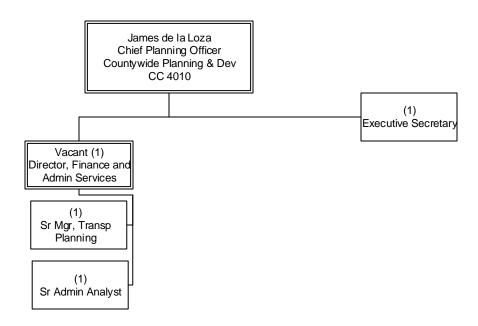
#### Countywide Planning & Development

Overview



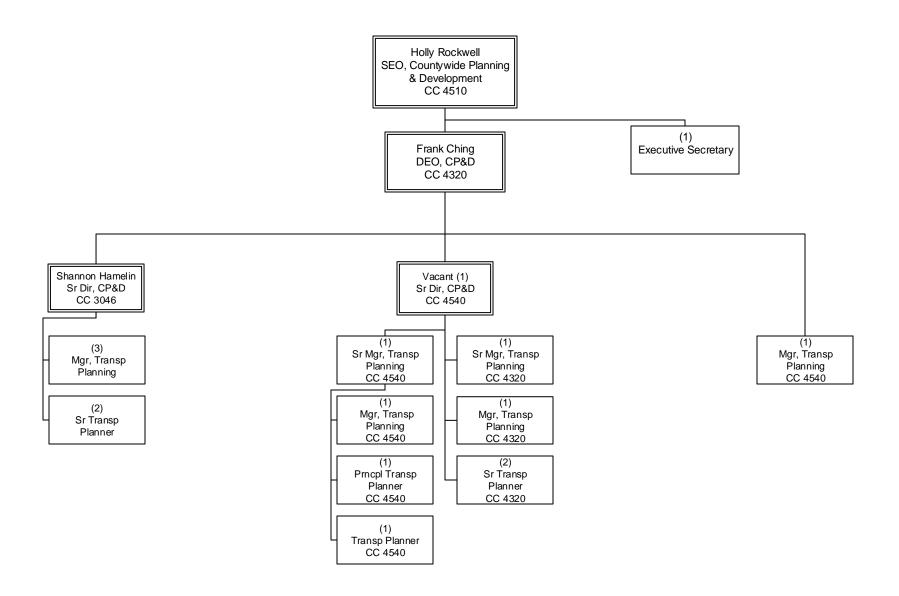
Countywide Planning & Development FTE's					
FTEs by Union	Office of Chief Planning Officer	Community Mobility Planning	Long Range Transportation Plan & Mobility Corridors	Financial Planning, Programming & Grants	Department Total
Non-Contract	5	61	59	39	164

# Executive Office, Countywide Planning & Development



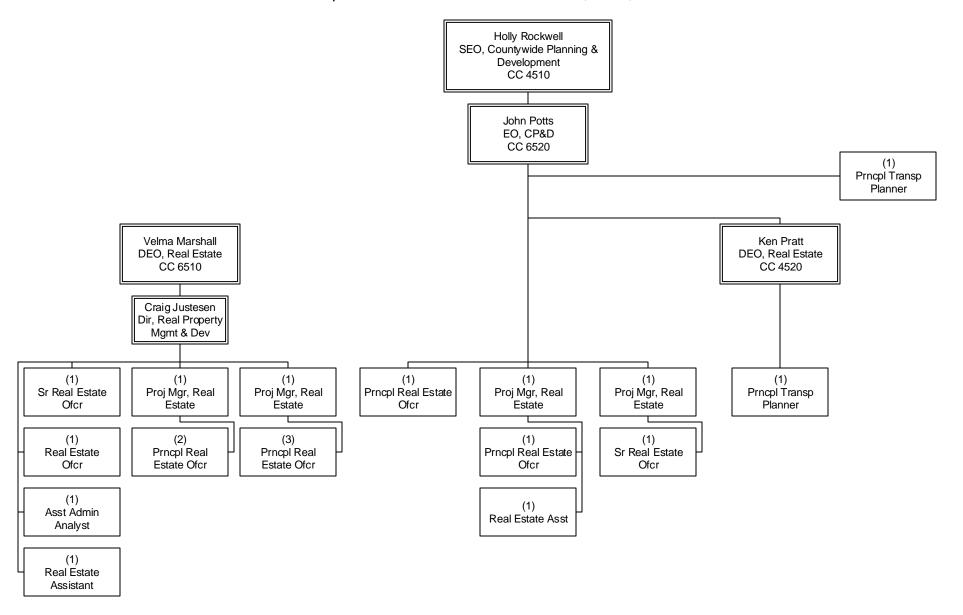
## **Transportation Demand Management**

Department 4500 - Cost Centers 3046, 4320, 4510, 4540



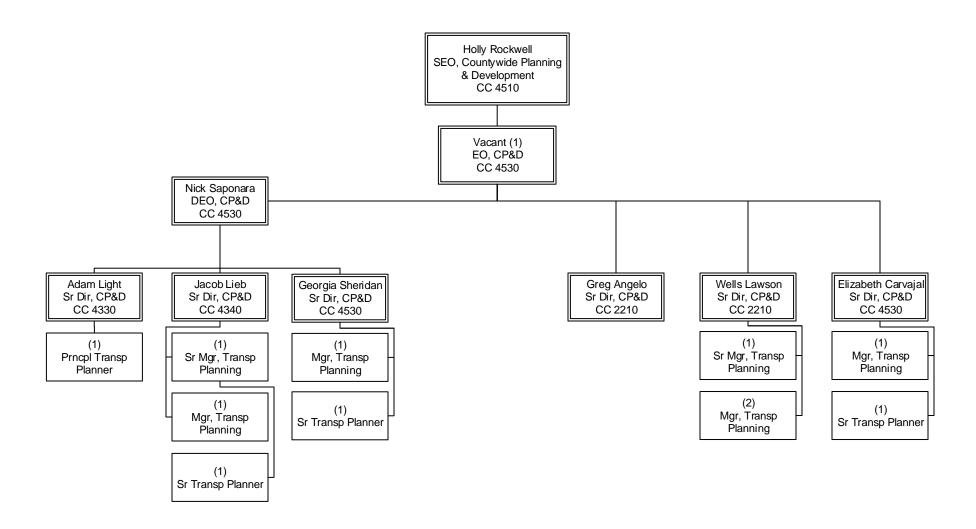
## Real Estate, Asset Mgmt, Union Station

Department 4800 - Cost Centers 4520, 6510, 6520



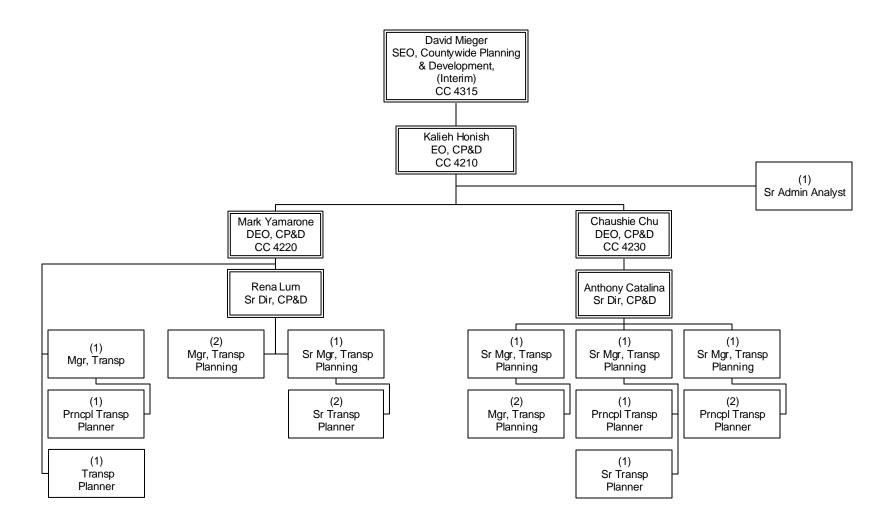
#### **Transit Oriented Communities**

Department 4801 - Cost Centers 2210, 4330, 4340, 4530

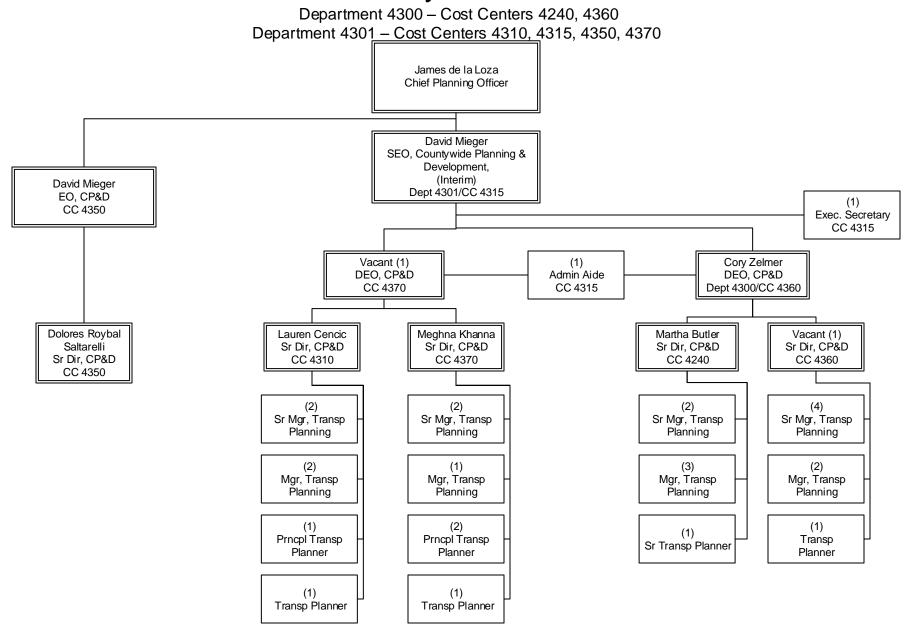


#### Long Range Transportation Plan

Department 4200 - Cost Centers 4210, 4220, 4230

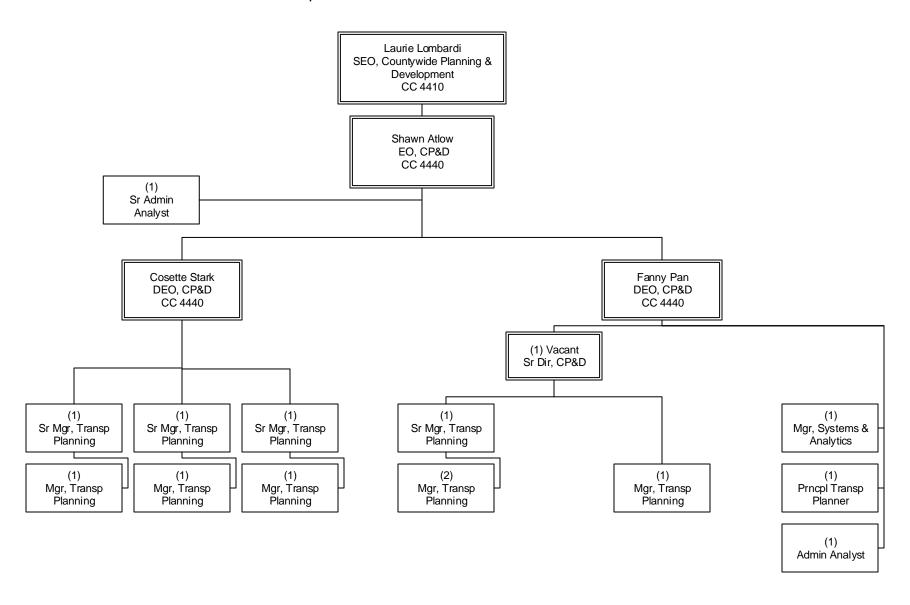


#### **Mobility Corridors**



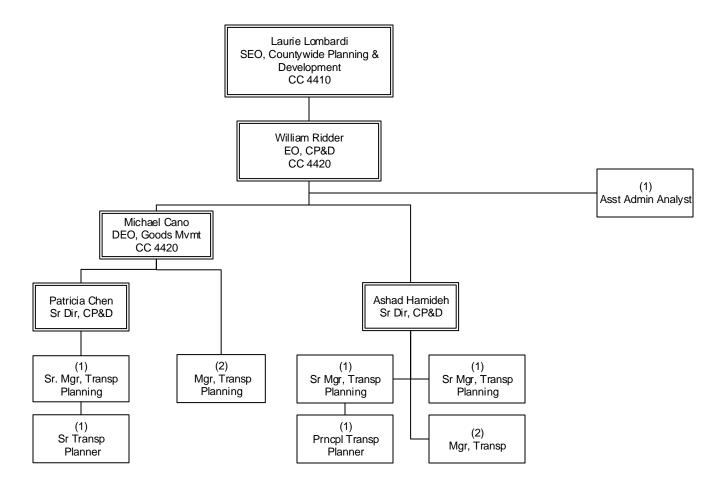
## Grants Management & Oversight

Department 4400 - Cost Center 4440



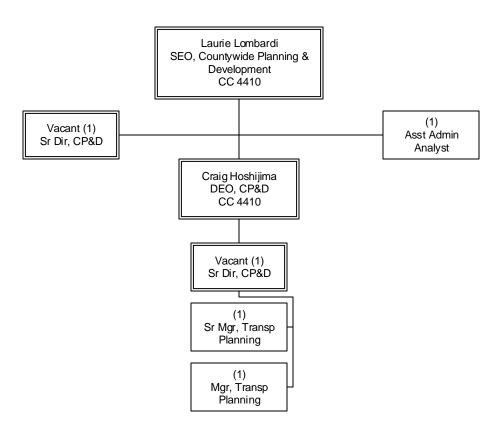
# Federal/State Policy & Programming

Department 4401 - Cost Center 4420

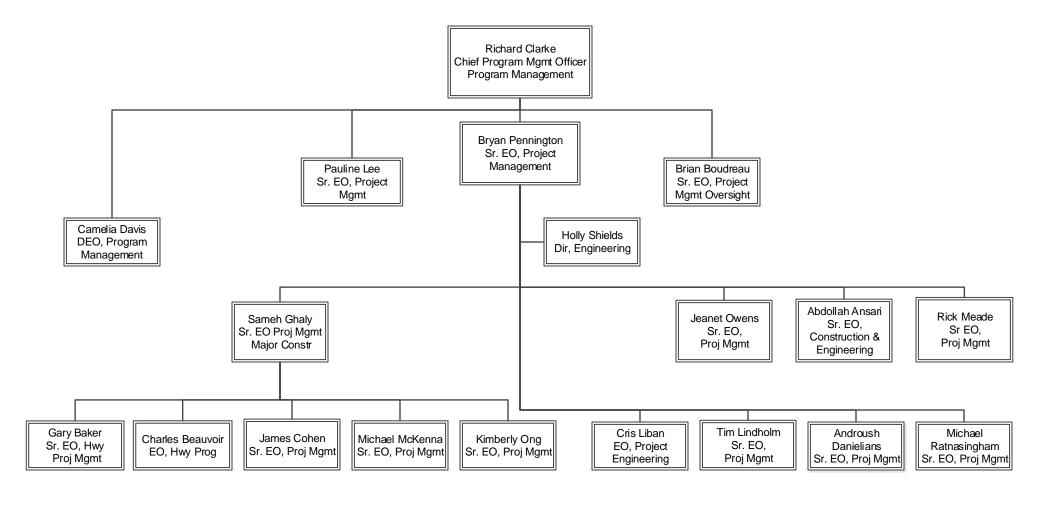


## Strategic Financial Planning

Department 4402 - Cost Center 4410



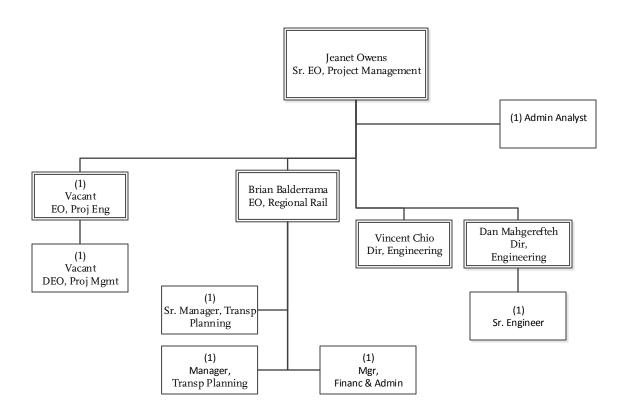
## **Program Management Overview**



Program Management FTE's						
FTEs by Union	Program Management, Transit	Program Control	Regional Rail	Highway Project Delivery	Department Total	
Non-Contract	196	58	11	26	291	

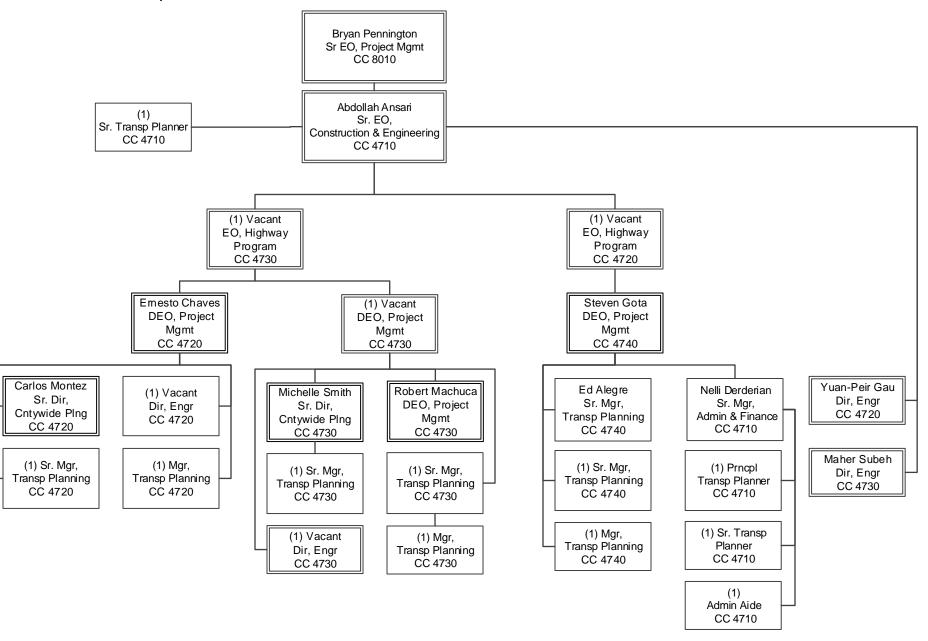
## Regional Rail

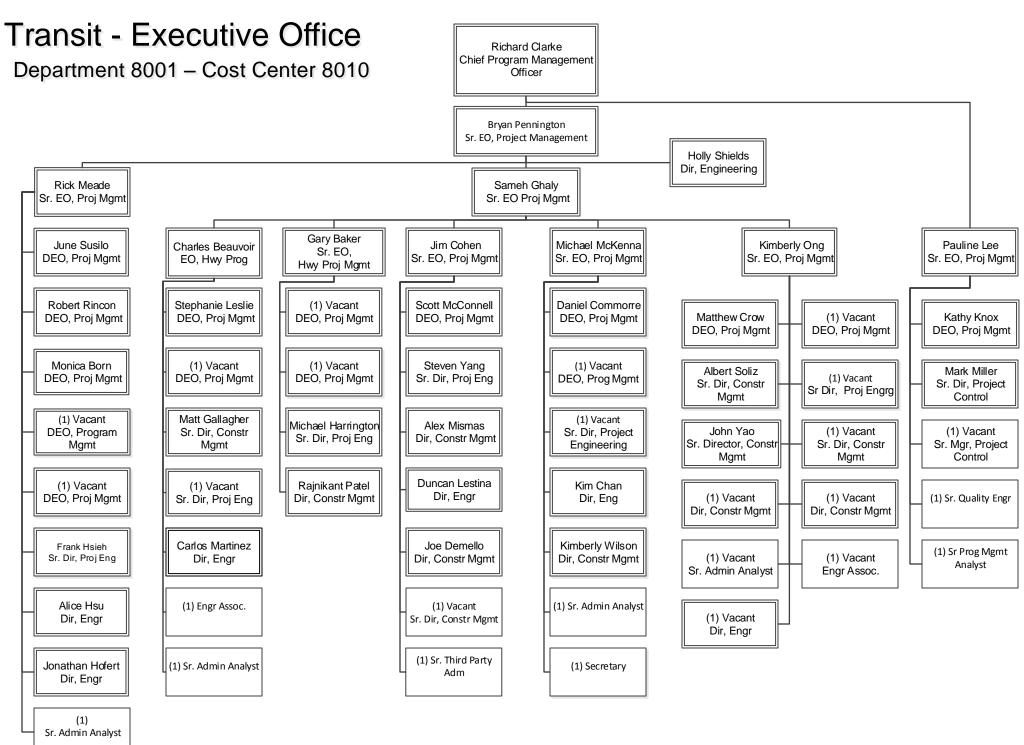
#### Department 2402 - Cost Center 2415



## Highway Project Delivery

Department 4701 - Cost Centers 4710, 4720, 4730, 4740

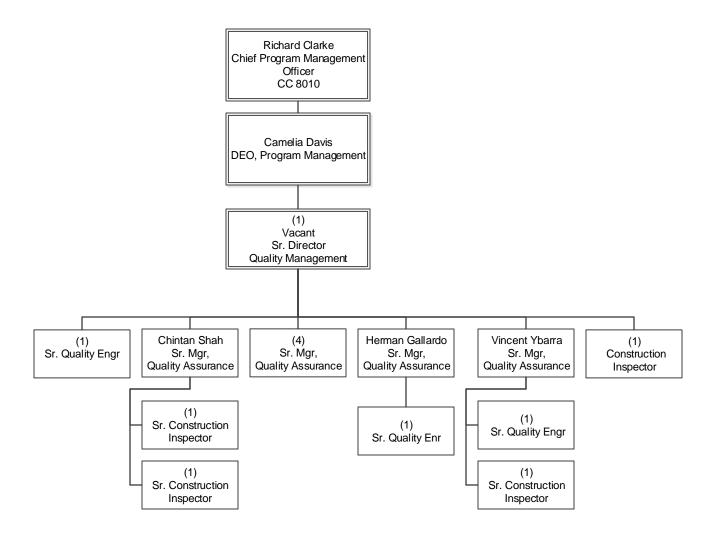




PROGRAM MANAGEMENT Program Management, Transit

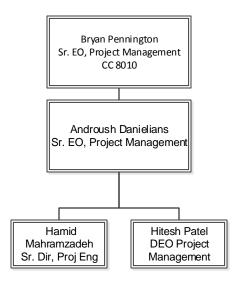
## **Quality Management**

#### Department 8100 - Cost Center 8110



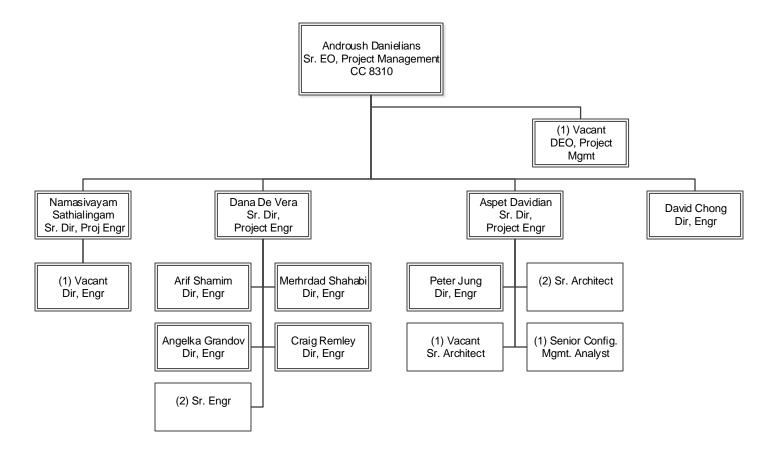
## Project Engineering – Management

Department 8300 - Cost Center 8310

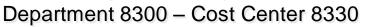


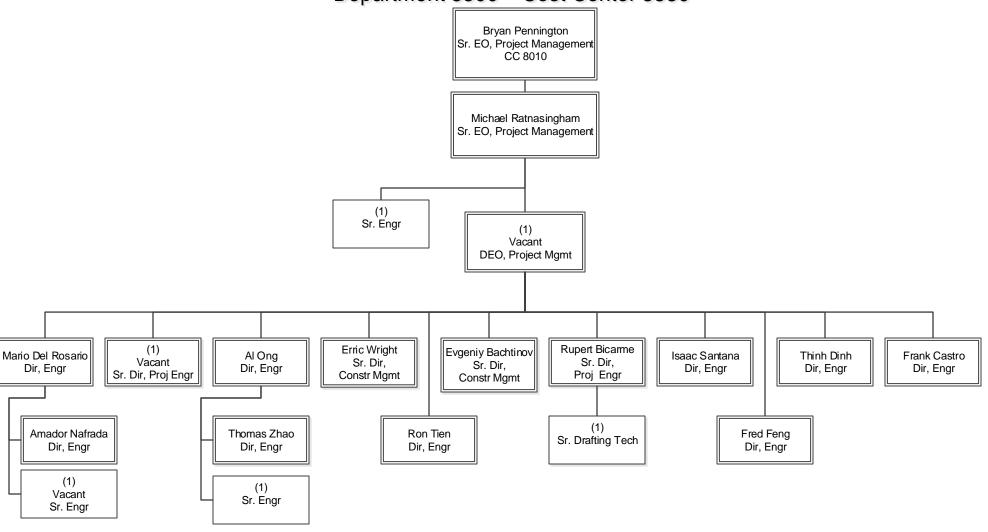
# Project Engineering - Facilities

Department 8300 - Cost Center 8320



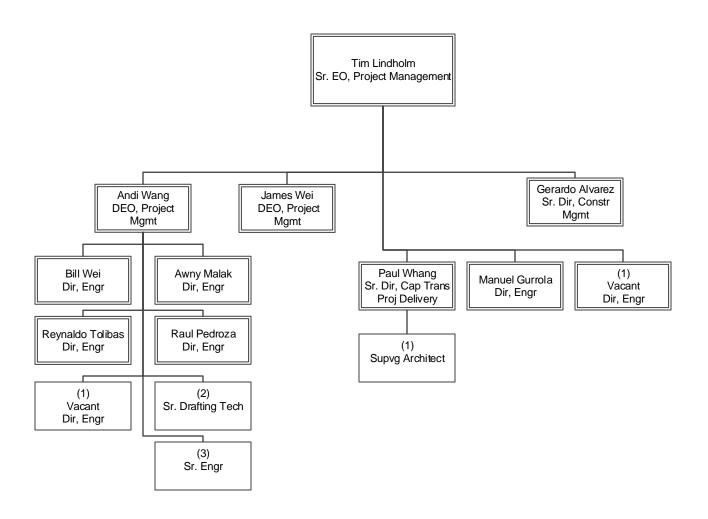
## Project Engineering - Systems





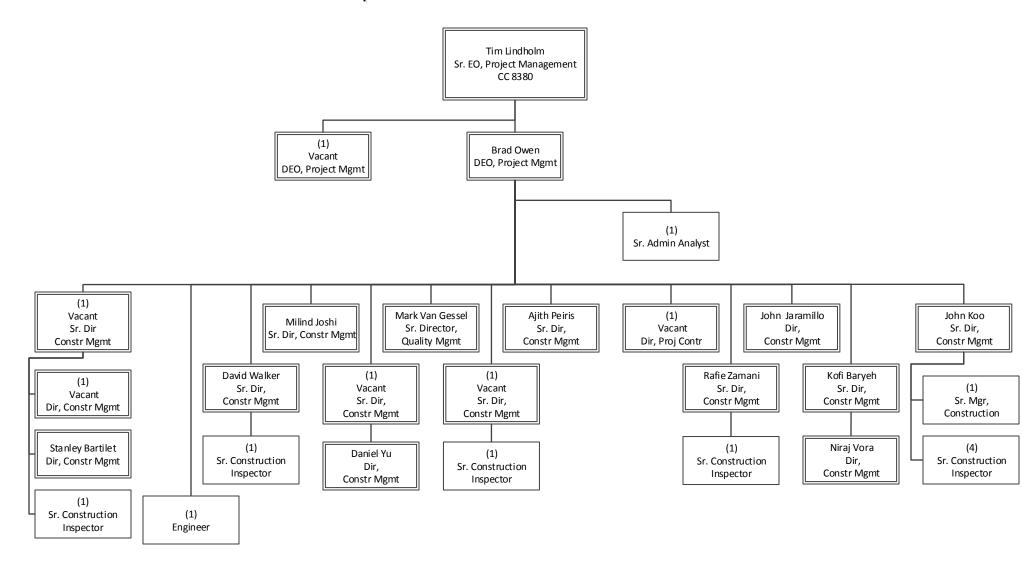
# **Bus Capital Facilities Engineering**

Department 8300 - Cost Center 8380



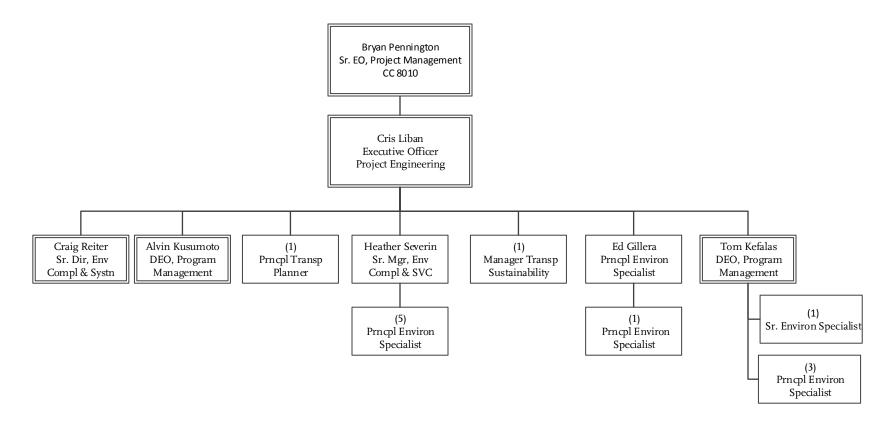
## **Construction Management**

#### Department 8400 - Cost Center 8410



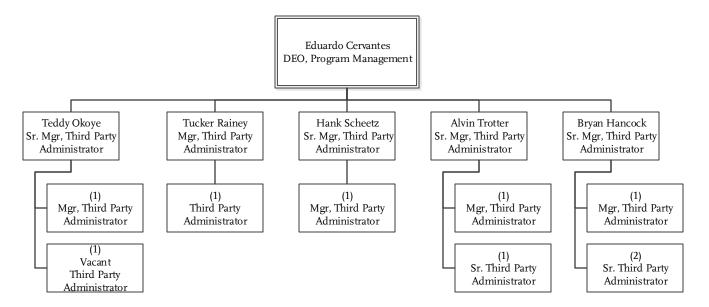
# Environmental Compliance & Sustainability

Department 8400 - Cost Center 8420



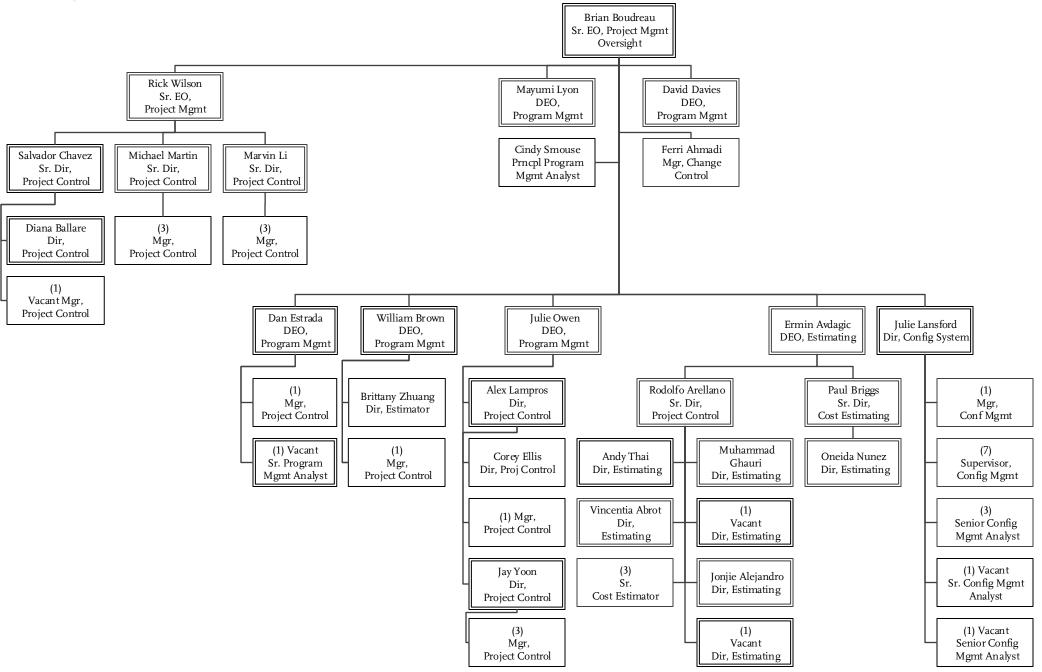
## **Third Party Coordination**

Department 8400 - Cost Center 8430



## Program Management – Program Control

Department 8600 – Cost Center 8610

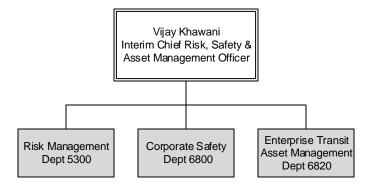


PROGRAM MANAGEMENT

Program Management, Transit

# Risk/Safety and Asset Management

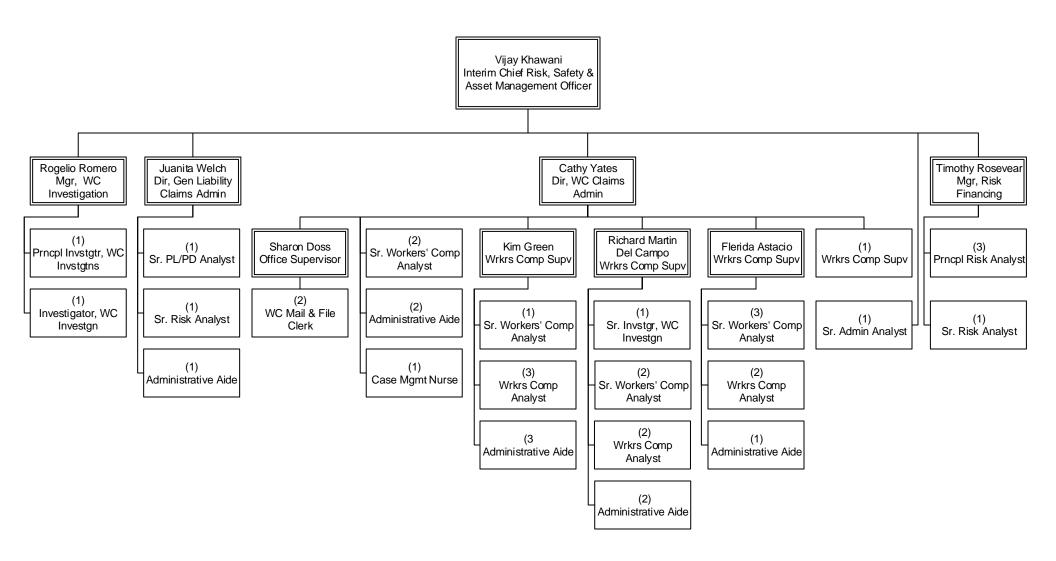
EO 9925 Overview



Risk/Safety and Asset Management FTEs						
FTEs by Union	Asset Management	Corporate Safety	Emergency Management	Risk Management	Department Total	
Non-Contract	10	45	5	45	105	
TCU	-	•	•	2	2	
<b>Grand Total</b>	10	45	5	47	107	

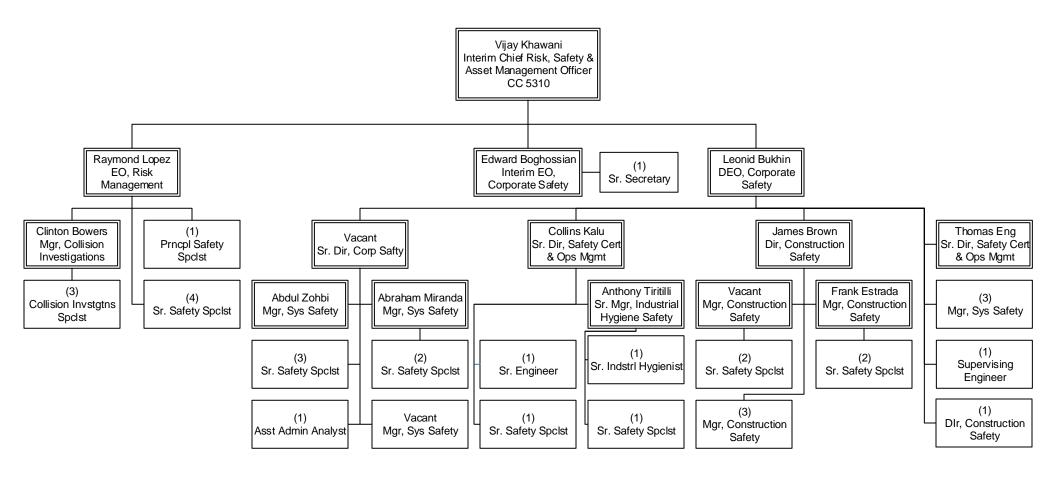
#### Risk Management

Department 5300 - Cost Center 5310



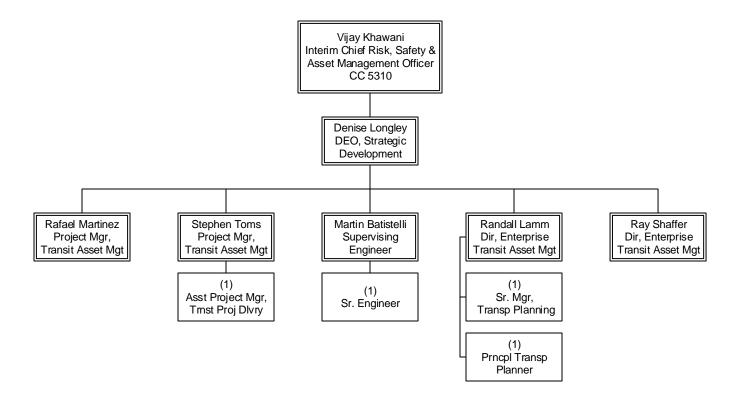
#### **Corporate Safety**

Department 6800 - Cost Center 6810



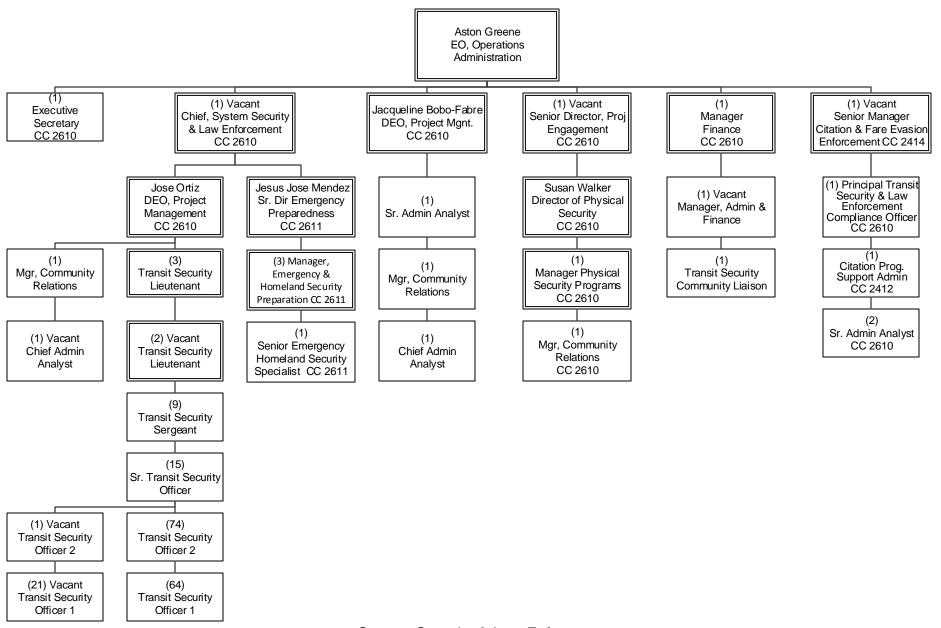
#### **Enterprise Transit Asset Management**

Department 6820 - Cost Center 6821



#### System Security & Law Enforcement

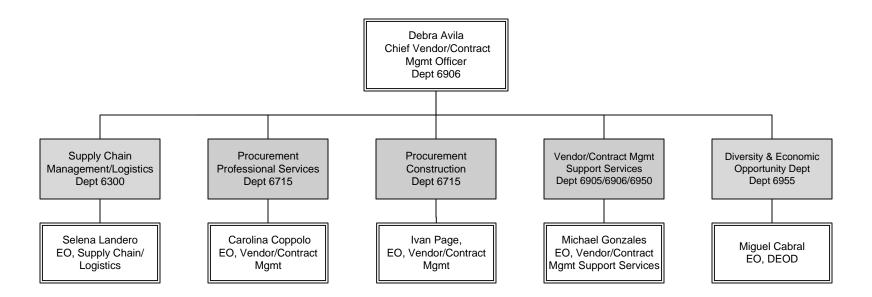
Dept 3009 – Cost Center 2412, 2610 Dept 2650 – Cost Center 2611



System Security and Law Enforcement FTEs				
FTEs by Union	System Security and Law Enforcement			
Non-Contract	22			
AFSCME	14			
TEAMS	175			
Grand Total	211			

### **Vendor Contract Management**

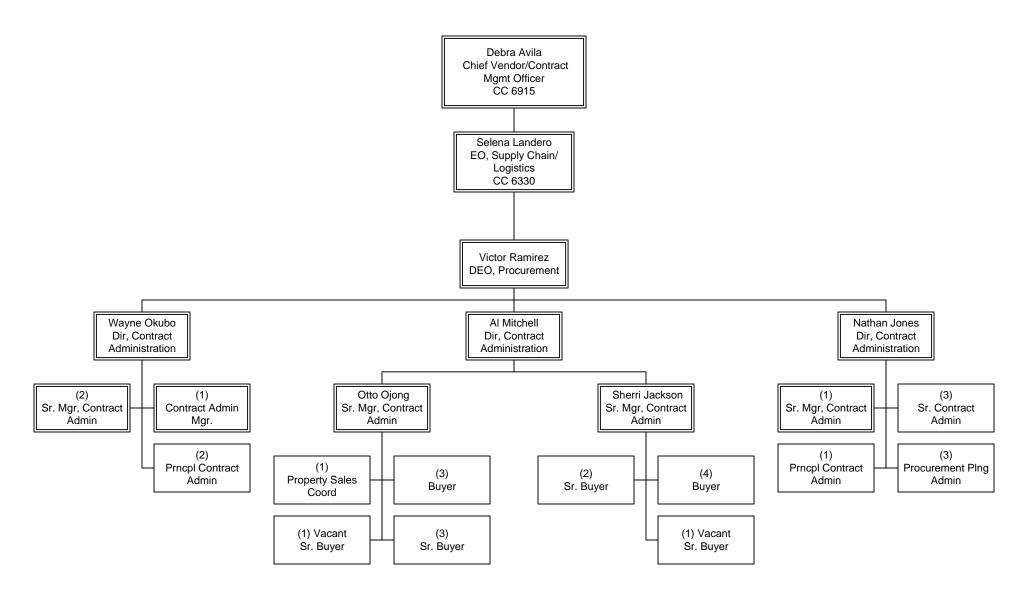
Overview



Vendor/Contract Management FTE's							
FTEs by Union	Supply Chain Management	Procurement	Administration & Policy	Administrative Services	Contract Support/ Client Services	Diversity & Economic Opportunity	Department Total
Non-Contract	63	62	5	5	13	32	180
ATU	3	-	-	-	-	-	3
TCU	141	-	-	-	5	-	146
AFSCME	16	-	-	-	-	-	16
Grand Total	223	62	5	5	18	32	345

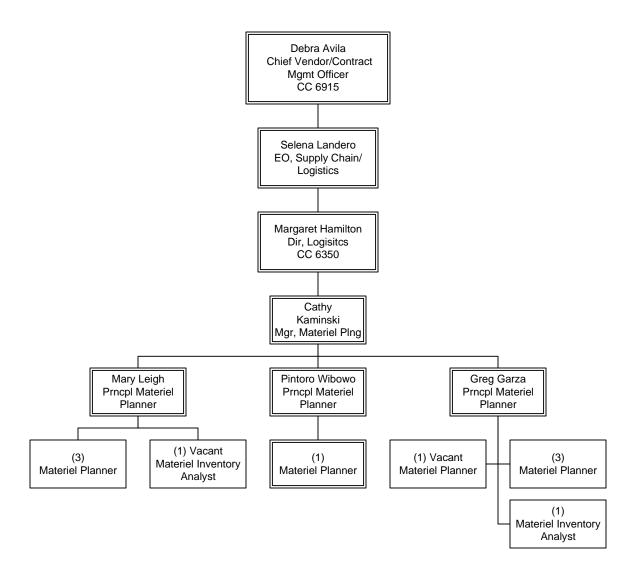
# **Acquisition Management Services**

Department 6300 - Cost Center 6320



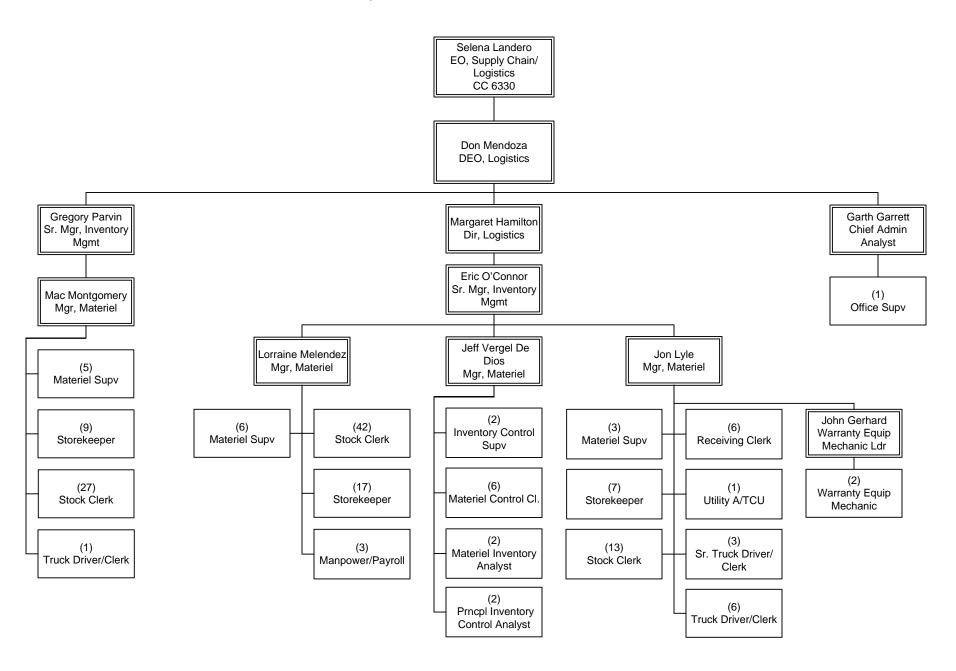
# **Inventory Management**

Department 6300 - Cost Center 6330



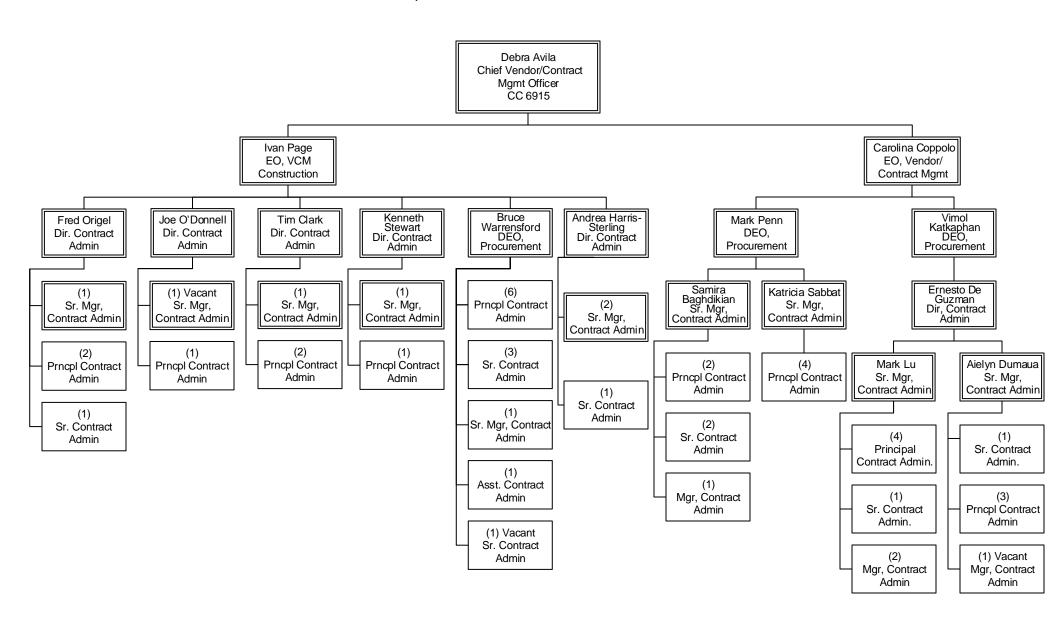
# Logistics

Department 6300 - Cost Center 6350



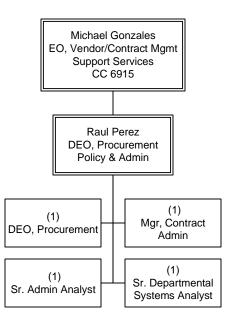
#### **Procurement**

Department 6715 - Cost Center 6940



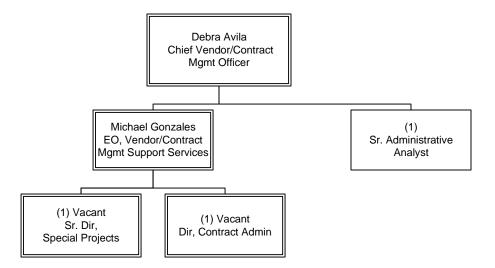
# **Administration & Policy**

Department 6905 - Cost Center 6925



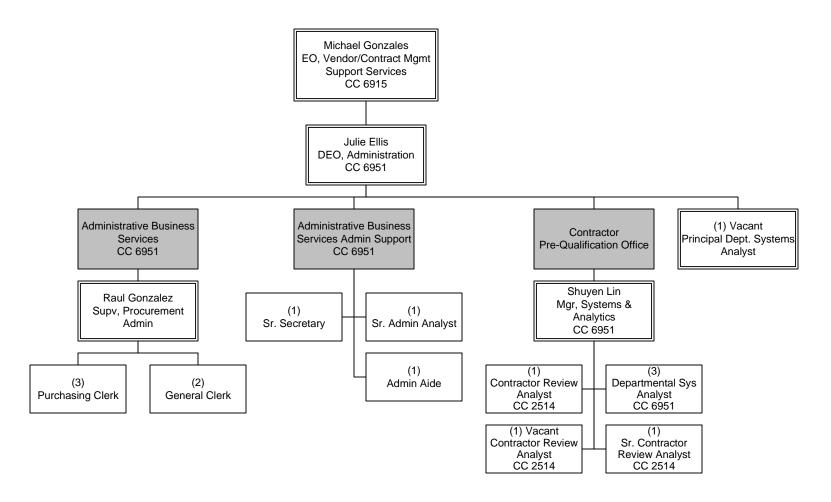
### **Administrative Services**

Department 6906 - Cost Center 6915



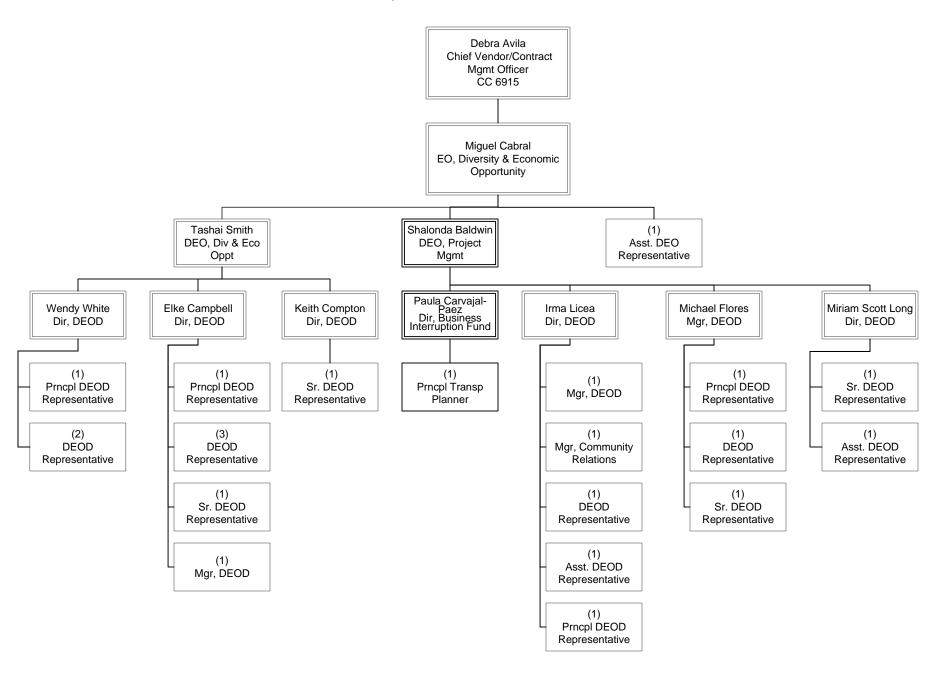
# Contract Support/Client Services

Department 6950 - Cost Centers 2514 & 6951



# Diversity & Economic Opportunity Department

Department 6955 - Cost Center 2130



Los Angeles County

Metropolitan Transportation Authority
One Gateway Plaza
Los Angeles, CA 90012-2952

213.922.6000

metro.net

@metrolosangeles

f losangelesmetro

