# ExpressLanes

# CONGESTION REDUCTION DEMONSTRATION PROGRAM



# **TABLE OF CONTENTS**

	Page No
Program Overview & Status	1-4
Management Issues	5-6
Program Status	
Program Scope	7-10
Schedule	
o Key Milestones Six-Month Lookahead	11
o Program Summary Schedule	12
o Critical Path Narrative	13-14
Program Cost Status/Financial Grant Status	15-18
Staffing	19
Real Estate	20
Environmental	21
Community/Media Relations	22
Quality Assurance	22
Safety	23
Third Party	24-28
Chronology of Events	29-30
"Go Live" Deployment Schedule	31
LA CRD Pre-Deployment Data Collection	32-37
	0 <u>2</u> 01
Appendices	38-41

## **PROGRAM OVERVIEW & STATUS**

Metro, Caltrans, and other mobility partners are working together to develop a package of solutions that will increase traffic flow and provide better travel options on I-10 and I-110 in Los Angeles County. ExpressLanes is a one-year demonstration program that will test innovations to improve existing transportation systems in three sub-regions: the San Gabriel Valley, Central Los Angeles and the South Bay Cities. These three sub-regions represent nearly 50 percent of both population and employment in LA County.

The Program Goal is to improve mobility and provide congestion relief on I-10 and I-110 corridors through the introduction of congestion pricing by converting High Occupancy Vehicle (HOV) lanes to High Occupancy Toll (HOT) lanes, improvement of transit service and other alternatives to driving, improvements to transit facilities, and the implementation of an intelligent parking management system in downtown Los Angeles.

This program offers improved transportation options and a choice for drivers of single occupant vehicles (SOV) to pay to travel in a high occupancy lane. The minimum toll per mile is \$0.25 and the maximum toll per mile is \$1.40. The general purpose lanes will not be tolled. An additional aim of the program is to foster incentives for sustainable change that creates travel time savings, increased trip reliability, cost savings, improves air quality and effectively manages our current roadway network.

The federal grant name for this Program is the Los Angeles County Congestion Reduction Demonstration (LA CRD). It is estimated that more than 2,400 construction-related jobs will be generated by this program.

#### PROJECT MANAGEMENT

Based upon percent expended, the Program is **21.0%** complete. Staff continues to work with Caltrans to address potential issues of conflict which may arise as a result of work they are currently performing related to the I-10 Rehab project. Staff is reviewing existing contracts and their status in order to manage any risk to our ExpressLanes program.

#### TOLL INFRASTRUCTURE AND FREEWAY/ROADWAY IMPROVEMENTS

This element has completed the Environmental and Preliminary Design phases. Caltrans is the lead agency for the NEPA and CEQA Environmental Documents. On April 28, 2010, the Final EIR/FONSI for the I-10 and I-110 HOT Lanes was approved. On May 14, 2010 the Environmental Assessment was approved. Upon concurrence from FHWA, the Design-Build-Operate-Maintain (DBOM) RFP was released on June 7, 2010. Five addenda were issued to the RFP. Three proposals were received on August 31, 2010. The DBOM Contract was awarded to Atkinson Contractors, LP on December 16, 2010. *The Notice to Proceed (NTP) was given to the contractor on January 11, 2011.* 

Staff continues to work with FTA/FHWA partners regarding the need for a schedule extension to ensure all roadway and tolling installations are completed prior to opening the HOT Lanes.

## **PROGRAM OVERVIEW & STATUS (Contd)**

Due to the high risk posed by the ongoing work being performed by the Caltrans I-10 Rehab contractor on the I-10 corridor, Metro is in discussions with FHWA to have the I-110 tolling operation open before the I-10 tolling operation.

The projected date for the start of revenue operations on the I-110 Hot Lanes is Oct. 1, 2012 and the projected date for the start of revenue operations on the I-10 Hot Lanes is Feb. 1, 2013. The actual date for the start of the one-year Demo period is currently scheduled for December 2012 on the I-110 and April 2013 on the I-10.

#### TRANSIT SERVICE IMPROVEMENTS

59 new clean-fuel buses will be operated to support the demonstration program. Metro continues to operate its new Silver Line service connecting passengers to the El Monte and Artesia Transit Centers. Revenue Operations have been pushed back to December 2011 to reflect the projected opening of the I-110 Express Lanes in 2012. For the month of **January**, the Silver Line weekday boardings total was **8,049** which represents a **21.73%** increase in ridership since the Silver Line started service in December 2009.

All of our municipal transit partners – Gardena, Foothill and Torrance have placed the order for their buses. Gardena has received its 2 buses and has completed the Post Delivery Inspection (PDI) process. They are in the process of purchasing and installing bike racks on the buses. All 12 NABI 42 ft. CNG buses for Foothill Transit have been procured and accepted into their fleet. Foothill has been informed by FTA that the spare ratio threshold is no longer a concern. Torrance Transit has met with New Flyer and decided to cancel its order for hybrid buses, due to the propulsion company declaring Chapter 11 bankruptcy, and instead purchase CNG buses. The order will be placed in March 2011 with delivery in November 2011.

LADOT completed the signal design plans of 19 intersections in February 2010. The project was advertised on November 24, 2010 and a pre-bid meeting was held on November 30, 2010. *City of Los Angeles Board of Public Works opened bids January 5, 2011. Bids came in well under LADOT's estimate. Notice to Proceed is expected to be given in March 2011.* Projected start date for construction is April 2011 and completion is scheduled for August 2011. The project schedule has been delayed by up to 8 months due to budget cuts at both Bureau of Engineering and LADOT, a change in project management staffing and a delay in receiving the E-76 approval.

## **PROGRAM OVERVIEW & STATUS (Contd)**

#### TRANSIT FACILITY IMPROVEMENTS

*El Monte Transit Center* – Completed construction for Contract C0934R for Demo, Repave and Lighting Installation over the former Old Transportation Bldg. Completed construction at Power Chevrolet; Completed demolition of the Metro Transportation Building and completed paving at the site. Contract C0959 for the temporary terminal was awarded to S.H.E. for \$657K with NTP issued April 20, 2010; construction was completed on September 3<sup>rd</sup> and the transition to the temporary terminal took place in early September.

The Gas Co. 20" gas main connection and relocation tasks were substantially completed in January 2011. Contract for \$39 million was awarded on June 18, 2010 to KPRS Construction Services, Inc. Notice to Proceed was issued 8/13/2010. A formal groundbreaking ceremony for the new El Monte Transit Center was held on September 22, 2010. Demolition of existing bus facility commenced a couple of weeks following the groundbreaking ceremony. In November during initial excavation of the north roadway and former station area, contaminated soil impacted with lead and total petroleum hydrocarbons (TPH) was discovered. Additional soil investigation has identified significant contamination. North Access Road construction commenced in January 2011 which will allow for the smoother flow of bus operations into the Temporary Terminal and will also allow for commencement of major excavation activities of the station site. Projected date for completion of Construction for the new El Monte Transit Center will be impacted by this issue.

Patsaouras Plaza – Submitted final PR/PSR to Caltrans. Approval expected in February. 100% Advanced Conceptual Engineering was submitted to Metro in June 2010. Metro staff is reviewing 100% ACE design and submitted comments on Sept. 14, 2010. Advertisement for the Design-Build procurement is scheduled for April 1, 2011. Construction is scheduled to be completed in February 2013. This has a potential impact to the I-10 ExpressLanes schedule. On-going coordination with High Speed Rail project to reduce potential future design and construction conflicts.

Harbor Transitway – This project will have at least 5 procurements. The low bid at \$547K was awarded to Minco Construction for the Artesia Law Enforcement substation & CCTVs with NTP issued March 2010 and construction was completed in October 2010. The low bid at \$443K was awarded to Lime Inc. for the Station lighting & UPS with NTP issued June 2010. Construction was completed in December 2010. Two bids were submitted for the sound attenuation pilot test project at a greater value than originally estimated. Contract of \$912,500 awarded to low bidder, Peterson Chase, on August 18, 2010. NTP was issued in October 2010. Construction is scheduled to be completed by June 2011. Project management is coordinating with staff for the system-wide CCTVs and signage/way-finding work scope. Procurement package for CCTV work scope was submitted to Procurement for evaluation/processing.

## **PROGRAM OVERVIEW & STATUS (Contd)**

However, CCTV technical review by Metro ITS has been delayed, resulting in a projected delay to contract completion, with completion date still to be determined. The RFP is being prepared by Procurement staff for the bus stop cutouts. Construction is expected to start in March 2011 and be completed by August 2011.

**Division 13 Facility** - The 100% design which incorporated the final 100% Metro design comments was approved on October 22, 2010 reflecting a 4 month delay from the July 2010 due date. Staff plans for completion of the procurement package for a **March 2011** advertisement. Project was awarded a USDOT discretionary grant of \$47.75 million in October. **Construction is currently scheduled to be completed by July 2013.** 

**Pomona Metrolink Station** – In May, 143 new parking spaces were opened for use east of the existing parking spaces. Construction of the temporary platform to board passengers on Main Track 2 (MT-2) traveling toward San Bernardino was completed and put into Service on June 20, 2010. In December the contractor completed widening of the platform and construction of the new east entrance. The platform was accepted for beneficial occupancy and put into service on December 15, 2010, along with the new east entrance with new pedestrian crossings. The MOU milestone of completion (beneficial occupancy) by December 30, 2010 has been achieved. *In January, the contractor completed punchlist items and some minor change orders and began demobilizing.* 

#### DEMAND-BASED PARKING PRICING (EXPRESSPARK)

On August 31, 2010, Caltrans approved the E-76 for the PE 2 Phase of ExpressPark. Two qualified proposals were received on December 17, 2010. Because both proposals received exceeded the project budget, LADOT prepared additional guidance and a revised scope to be sent to the proposers. These documents are currently being reviewed internally and are anticipated to be issued on February 14, 2011, with responses due back on February 28, 2011. LADOT will then reconvene the evaluation panel and proceed with the selection process. In January, LADOT attended the TRB Annual Meeting and displayed ExpressPark in the poster session "Road Pricing and Managed Lane Showcase."

## **MANAGEMENT ISSUES**

## Concern No. 1: Program Risk Register

Status/Action The DBOM RFP was issued on June 7<sup>th</sup> and the last addendum was issued on August 24<sup>th</sup>. Proposals were received on August 31<sup>st</sup>. The mandatory Fact Sheets were approved by Caltrans on August 3, 2010. Some of the Pre-Construction Risks have materialized and have impacted the schedule adversely. These risks have not only delayed the award of the contract but have also increased the duration of the construction phase of the Project. The Risk Register will be updated and delays in the issuance of the Addenda to the RFP will be incorporated as will actual delays to the project be incorporated into the project Baseline Schedule. The Risk Register was completed in January 2011 to reflect the issues faced during the procurement phase and impacts to schedule.

## Concern No. 2: Tolling Agreement

**Status/Action** Tolling agreement with USDOT has not been finalized. Revised draft language from USDOT was reviewed by Metro and Caltrans in June. Anticipate execution of the agreement by the end of *June 2011*.

## Concern No. 3: **Project Management Plan (PMP)**

**Status/Action** The Project Management Plan (PMP) has not been finalized. The PMP is under internal review by Executive staff. The document is expected to be finalized by *March 2011*.

#### Concern No. 4: Patsaouras Plaza Connector Business Case Review

Status/Action Metro is currently reviewing the business case for the Patsaouras Plaza Improvements. Management wants to ensure there is still a benefit to the project given that the proposed location of the station has shifted to the west of the Patsaouras Plaza/Union Station. In addition the cost increase, for the El Monte Station due to the removal of soil contamination, reduces the funds available to build the Patsaouras Plaza Connector. The final determination as to whether the project continues to move forward would be determined by the Metro Board in April or May 2011.

## **MANAGEMENT ISSUES (Contd)**

#### Concern No. 5: Torrance Transit Bus Procurement

Status/Action CLOSED: Delivery of buses will be delayed as ISE, the propulsion company, has declared Chapter 11 and is re-organizing. Torrance Transit has met with New Flyer and decided to cancel its order for hybrid buses, due to ISE (the propulsion company) declaring Chapter 11 bankruptcy, and instead purchase CNG buses. The revised bus order will be placed in March 2011 with delivery in November 2011. Even with the delay in getting the buses delivered, this issue is not expected to impact the ExpressLanes implementation schedule.

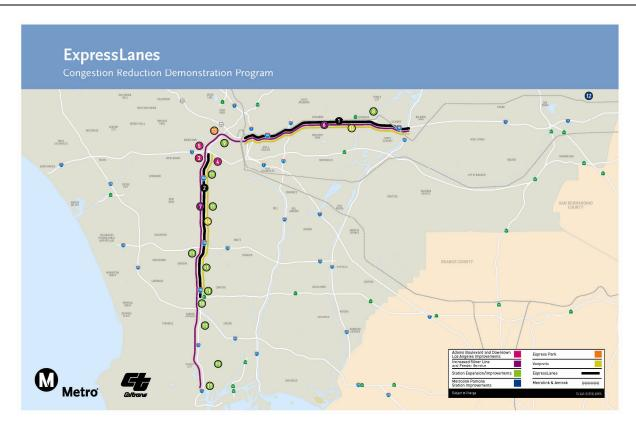
#### Concern No. 6: El Monte Station Soil Contamination

Status/Action In November 2010, a pocket of soil contamination was discovered during initial excavation of the north roadway and former station area. In order to further assess the extent of soil contamination, Metro collected over 180 soil samples at the site to gain a complete and thorough understanding of the extent and type of soil contamination, both laterally and vertically. All excavated soil must be disposed of at specially licensed facilities. The cost to remove the contaminated soil is estimated at \$6 million. Excavation of the contaminated soil will start in the third week of February 2011. The extent of the schedule impacts related to the contaminated soil is currently being evaluated.

#### Concern No. 7: ExpressPark Proposals Exceed Program Budget

**Status/Action** Proposals received for the RFP exceeded program budget. LADOT will be adjusting the Project Scope and proposers will be asked to submit new pricing schedules for the revised scope. LADOT has indicated there will be a schedule delay of 1 month to deal with the budget shortfall issue.

## **PROGRAM SCOPE**



Los Angeles County Metropolitan Transportation Authority and Caltrans have partnered with Foothill Transit, Gardena Municipal Bus Lines, Los Angeles Department of Transportation, Southern California Regional Rail Authority (Metrolink) and Torrance Transit, to develop a package of solutions to increase traffic flow and provide travel options on the I-10 and I-110 freeways in Los Angeles County. These solutions will be incorporated into a one-year demonstration that will test new technologies to improve the existing transportation system called ExpressLanes.

The program goal is to improve mobility and provide congestion relief on the I-10 and I-110 freeways through the introduction of congestion pricing by converting High Occupancy Vehicle (HOV) Lanes to High Occupancy Toll (HOT) Lanes, improvements to the transit service along the freeways, transit facility improvements, increased funding for vanpools and the introduction of an intelligent parking management program, called ExpressPark, in downtown Los Angeles.

This program offers improved transportation options and a choice for drivers of single occupant vehicles (SOV) to pay to travel in a high occupancy lane. The general purpose lanes will not be tolled. The aim of the program is to foster incentives for sustainable change that creates travel time savings, increased trip reliability, cost savings, improved air quality and effectively manages our current roadway network.

## **PROGRAM SCOPE (Contd)**

The features of the ExpressLanes program include:

#### 1) TOLL INFRASTRUCTURE AND FREEWAY/ROADWAY IMPROVEMENTS

- I-10 HOV Conversion to HOT Lanes (I-605 to Alameda St./Union Station) and I-110 HOV Conversion to HOT Lanes (Artesia Transit Center to Adams Blvd.) an electronic toll collection system will be constructed that includes toll infrastructure, changeable message and static signage, transponders, cameras, back-office administration and management, CHP enforcement, and incident management response.
- Add 2<sup>nd</sup> HOT Lane on I-10 (between I-605 and I-1710) a 2<sup>nd</sup> HOT lane will be added on the I-10 between I-605 and I-710 in both the eastbound and westbound directions. This will be accomplished by re-striping the existing enforcement zone buffer and minor roadway widening.
- Widen Adams Blvd. and Lane Modifications to Adams Blvd Off-Ramp —
  modifications at Adams Blvd. include re-configuration to include two dedicated left
  turn lanes and one dedicated right turn lane. Widening of Adams Blvd. will require
  the sidewalk to be taken to add an additional dedicated right turn in the westbound
  direction. To replace the sidewalk, a pedestrian over-crossing will be constructed
  over the I-110 freeway on the north side of Adams Blvd.
- Project Study Report (PSR): Adams Blvd.-Figueroa St. HOT Lane Flyover –
  funding will be provided to Caltrans to perform a PSR to identify alternatives to
  connect from the northbound I-110 HOT Lanes to Figueroa St. The PSR will be
  coordinated with the Harbor Freeway Cap Park Feasibility Study lead by the City of
  Los Angeles.

#### 2) TRANSIT SERVICE IMPROVEMENTS

- Enhanced Silver Line BRT and Feeder Services Funding will be provided to Metro for 41 new CNG buses to enhance service on the I-10 and I-110 and create a new dual-hub BRT. In addition, Foothill Transit will deploy 12 new buses, Gardena Transit will deploy 2 new gas-hybrid buses and Torrance Transit will deploy 4 new buses to improve additional commuter bus service on both the I-10 and I-110. During the 1-year Demonstration period, Foothill, Torrance and Gardena will also receive an operating subsidy for their expanded service.
- Transit Signal Priority in Downtown Los Angeles The LADOT will install bus signal priority technology on Figueroa St. between Wilshire Blvd. and Adams Blvd. (15 signals) and Flower St. between Wilshire Blvd. and Olympic Blvd. (5 signals) to enhance transit operations. This project will also extend the existing AM peakperiod northbound bus-only lane on Figueroa St. to cover the PM peak-period.

Metro LA CRD (ExpressLanes) Program
Monthly Project Status Report

January 2011 (Revised)

# PROGRAM SCOPE (Contd)

Vanpools – Activities to support the formation of 100 new vanpools include
marketing and vanpool start-up costs such as training community groups to form
commuter vanpools and ensure that vanpools are created and retained, ridematching software, driver (or other empty seat subsidies), back-up driver training
exams and parking lot leases.

#### 3) TRANSIT FACILITY IMPROVEMENTS

- El Monte Transit Center Improvements a new 30-bay bus terminal will be constructed at the current El Monte Transit Center location to accommodate service improvements and expansion. This will add capacity for Metro's dual-hub BRT service and Foothill's Silver Streak service and will be LEED Gold Certified.
- Patsaouras Plaza Connector to the El Monte Busway the existing passenger boarding/alighting areas located at the corner of Alameda St. and the Busway entrance will be relocated to the south side of Patsouras Plaza to allow direct pedestrian access to the Plaza and Union Station.
- **Division 13 (formerly Union Division)** a new bus operations and maintenance facility will be constructed adjacent to Metro headquarters. This new facility will house and operate a mixed fleet of approximately 200 CNG buses and will be built to accommodate 40-foot, 45-foot and 60-foot articulated buses. It will also include bus and automobile parking, administrative offices, a maintenance shop and all associated maintenance equipment and will be LEED Silver Certified.
- Harbor Transitway Park and Ride Improvements improvements will include enhanced signage, lighting and security at 8 Park and Ride lots. A Sherriff's Substation will be constructed at Artesia Transit Center. New bike lockers will be installed and bus stops will be re-located for lines 108 and 115 so that they are under the Slauson and Manchester Transitway stations. And at the 37<sup>th</sup> Street Station translucent and architectural sound attenuation panels will be installed to reduce noise levels for waiting customers on the Harbor Transitway. Design of the panels is based on noise testing and analyses conducted by noise experts, the architecture of the station and Caltrans requirements. Before and after noise data will be collected to evaluate whether or not additional sound attenuation projects are implemented in the future at other freeway adjacent stations.
- Pomona Metrolink Station Expansion this project consists of new pedestrian access improvements, 143 new parking spaces and the extension of the platform to accommodate additional rail cars at the Pomona (North) Metrolink Station that serves the San Bernardino Line. Operation of extended trains is projected to begin sometime in early 2011 on the San Bernardino Line.

#### 4) DEMAND-BASED PARKING PRICING

• ExpressPark – the LADOT will deploy new parking meter technology to 5,500 onstreet metered parking spaces in the Central Business District, Chinatown, Civic Center, East Downtown, Little Tokyo and Washington/Broadway. These new meters

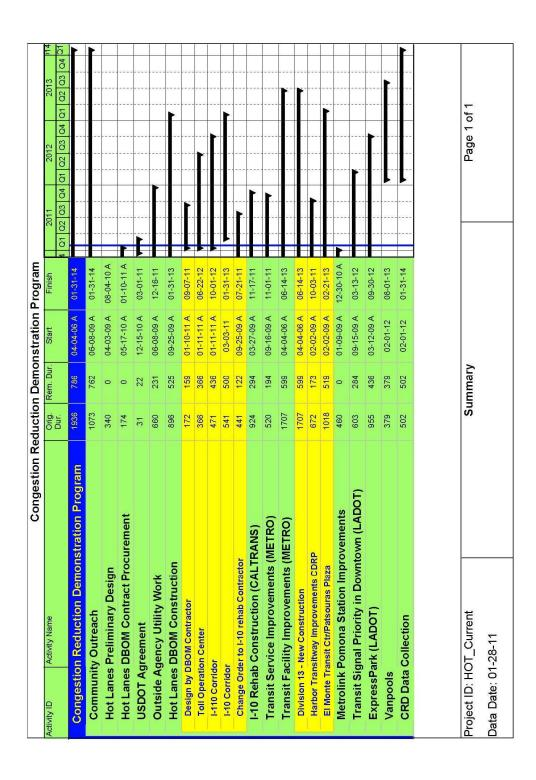
# **PROGRAM SCOPE (Contd)**

will charge demand-based parking rates depending on the time of day and length of stay. They will also provide alternative payment options (i.e. credit card, cell phone). In addition to the on-street meters, occupancy reporting systems will also be implemented for the major City-owned off-street parking facilities (approx 7,500). Real-time parking information for 13,000 public on- and off-street parking spaces will be provided through various media including: websites, mobile phones, and on-street dynamic message signs.

# **KEY MILESTONE SCHEDULE SIX-MONTH LOOKAHEAD**

The state of the s	Milestone Date	Jan-11	Feb-11	Mar-11	Apr-11	May-11	Jun
HOT Lane Project							
Issue NTP	1/7/2011A	Metro					
Adams Blvd Type Selection Report Report	02/08/11		0				
I-110 60% Civil/Structural Design	02/28/11		0				
USDOT Extension (MOU)	02/28/11		FHWA				
USDOT I-10 Tolling Agreement	03/01/11			FHWA			
USDOT I-110 Tolling Agreement	03/01/11			FHWA			
I-110 60% Electrical/Communication Design	n 03/15/11			0			
I-10 60% Civil/Structural Design	04/09/11				0		
I-110 100% Civil/Structural Design	05/10/11					0	
I-10 60% Electrical/Communication Design	05/14/11					0	
Adams Boulvard 60% Design	06/08/11						
Transit Facilities Improvement							
Division 13 - New Construction							
Metro Prepare DBB Construction Bid Package	ge 03/11/11			<b>™</b> <sub>Metro</sub>			
Advertise Contract	05/23/11					M <sub>Metro</sub>	
Construction Contractor Award	06/24/11						<b>@</b> "
Constituction Contractor Award	00/21/11			l .		1	10
Harbor Transit Way Improvement	00/2 1/11						
	03/10/11			M <sub>Metro</sub>			
Harbor Transit Way Improvement				M <sub>Metro</sub>	M <sub>Metro</sub>		
Harbor Transit Way Improvement Install Bike Lockers	03/10/11			M <sub>Metro</sub>	Metro Metro		
Harbor Transit Way Improvement Install Bike Lockers ART Program Installation	03/10/11 04/12/11			Metro			
Harbor Transit Way Improvement Install Bike Lockers ART Program Installation Award Bus Stop Cutouts Contract	03/10/11 04/12/11 04/15/11			Metro	Metro	<b>₩</b> Metro	
Harbor Transit Way Improvement Install Bike Lockers ART Program Installation Award Bus Stop Cutouts Contract 37th Sta Pilot Installation Sound Enclosure	03/10/11 04/12/11 04/15/11 04/29/11			Metro	Metro	Metro Metro	
Harbor Transit Way Improvement Install Bike Lockers ART Program Installation Award Bus Stop Cutouts Contract 37th Sta Pilot Installation Sound Enclosure Issue NTP Bus Cutouts	03/10/11 04/12/11 04/15/11 04/29/11			Metro	Metro	Metro	
Harbor Transit Way Improvement Install Bike Lockers ART Program Installation Award Bus Stop Cutouts Contract 37th Sta Pilot Installation Sound Enclosure Issue NTP Bus Cutouts  El Monte Transit Center	03/10/11 04/12/11 04/15/11 04/29/11 05/02/11			Metro	Metro	Metro	
Harbor Transit Way Improvement Install Bike Lockers ART Program Installation Award Bus Stop Cutouts Contract 37th Sta Pilot Installation Sound Enclosure Issue NTP Bus Cutouts El Monte Transit Center Design & Relocation of 20" Gas Line	03/10/11 04/12/11 04/15/11 04/29/11 05/02/11			Metro Metro	Metro	Metro	
Harbor Transit Way Improvement Install Bike Lockers ART Program Installation Award Bus Stop Cutouts Contract 37th Sta Pilot Installation Sound Enclosure Issue NTP Bus Cutouts El Monte Transit Center Design & Relocation of 20" Gas Line Milestone #3 100% Design	03/10/11 04/12/11 04/15/11 04/29/11 05/02/11 01/05/11 01/14/11				Metro	Metro	
Harbor Transit Way Improvement Install Bike Lockers ART Program Installation Award Bus Stop Cutouts Contract 37th Sta Pilot Installation Sound Enclosure Issue NTP Bus Cutouts El Monte Transit Center Design & Relocation of 20" Gas Line Milestone #3 100% Design Turnover Temp North Road	03/10/11 04/12/11 04/15/11 04/29/11 05/02/11 01/05/11 01/14/11 03/01/11			0	Metro	Metro Metro	
Harbor Transit Way Improvement Install Bike Lockers ART Program Installation Award Bus Stop Cutouts Contract 37th Sta Pilot Installation Sound Enclosure Issue NTP Bus Cutouts  El Monte Transit Center Design & Relocation of 20" Gas Line Milestone #3 100% Design Turnover Temp North Road Milestone #5 Issued for Construction	03/10/11 04/12/11 04/15/11 04/29/11 05/02/11 01/05/11 01/14/11 03/01/11			0	Metro	Metro	

## **PROGRAM SUMMARY SCHEDULE**



## **CRITICAL PATH NARRATIVE**

The Critical Path of the HOT Lanes DBOM contract runs through the Toll Implementation design/procurement/test related activities. The schedule assumes a one month end-to-end testing period for each of the corridors, following installation of the Toll Operation Service Center and two months of integrated test period for the entire system following the corridor-wide testing. Our design consultants have confirmed that those durations are adequate for the testing activities.

Staff continues to work with FTA/FHWA partners regarding the need for a schedule extension to ensure all roadway and tolling installations are completed prior to opening the Hot Lanes. Due to the high risk posed by the ongoing work being performed by the Caltrans I-10 Rehab contractor on the I-10 corridor, Metro is in discussions with FHWA to have the I-110 tolling operation open before the I-10 tolling operation. The projected date for the opening of the I-110 Hot Lanes is October 2012 and the I-10 Hot Lanes is February 2013. However, now that the DBOM Contract has been awarded, these dates will be analyzed, with the concurrence of USDOT, and will be finalized once the DBOM Contractor provides its project schedule.

#### **I-10 Rehab Construction**

Caltran's I-10 Rehab contractor (Atkinson) provided Metro the latest schedule update, which shows 3 month delay compared to the original baseline schedule. Metro revised the master schedule to incorporate the phase opening site access window to meet a phased opening schedule requirement.

#### **Transit Service Improvement**

Foothill and Gardena Transit – No changes to the critical path.

Torrance Transit – Bus delivery will be delayed due to Chapter 11 declaration by hybrid engine manufacturer. Bus order placed on hold pending resolution of Chapter 11 reorganization. New Flyer offered an alternative bus replacement model which is currently being evaluated by Torrance. Torrance Transit has met with New Flyer and decided to cancel its order for hybrid buses, due to the propulsion company declaring Chapter 11 bankruptcy, and instead purchase CNG buses. The order will be placed in March 2011 with delivery in November 2011.

#### **Transit Facility Improvement**

El Monte Transit Center - No changes to the critical path.

Pastaouras Plaza - No changes to the critical path.

Harbor Transitway - No changes to the critical path.

Division 13 Facility - No changes to the critical path.

# **CRITICAL PATH NARRATIVE (Contd)**

## **Metrolink Pomona Station**

No changes to the critical path.

#### **Transit Signal Priority in Downtown**

The original completion date of December 31, 2010 was moved to August 31, 2011 due to a prolonged review process for the E-76 Authorization to Proceed with Construction and due to LADOT internal reorganization which resulted in Project Management being transferred to another group.

### **ExpressPark Project**

Schedule will be delayed by 1 month due to proposals received exceeding project budget.

## **PROGRAM COST STATUS**

CONGESTION REDUCTION DEMONSTRATION PROGRAM COMBINED COST REPORT BY PROJECT METRO CONSTRUCTION MANAGEMENT DIVISION

PERIOD ENDING: JANUARY 2011

	PROJECT	NOTES	ADOPTED BUDGET	CURI	RENT FORECAST	C	OMMITMENTS*	EXF	PENDITURES*	BUDGET / FORECAST
	PROJECT	TES	ADOPTED BUDGET	PERIOD	TO DATE	PERIOD	TO DATE	PERIOD	TO DATE	VARIANCE
CP 201059 - PROCUR	E 41 BUSES		27,214,617	-	27,214,617	-	27,214,617	-	27,214,617	
CP 202001 - UNION D	IVISION		95,000,000	-	95,000,000	3,532	14,364,786	74,809	13,266,881	
CP 202286 - EL MONT	E TRANSIT CTR & PATSOURAS CONNECTOR		60,106,000	-	60,106,000	352,647	47,308,108	1,953,133	11,259,275	
CP 202287 - HARBOR	TRANSITWAY IMPROVEMENTS		3,850,000	٠	3,850,000	34,369	2,490,722	35,528	1,071,703	
CP 210115 - BIKE LO	CKERS		101,012		101,012	•	101,012	•	101,012	
CP 210120 - TOLLTEC	CHNOLOGY & ROADWAY IMPROVEMENTS	1	120,635,000	٠	120,635,000	784,590	11,411,406	249,501	10,100,158	
	METRO & CALTRANS TOTAL		306,906,629	-	306,906,629	1,175,139	102,890,651	2,312,971	63,013,645	
	OTHER AGENCIES OR OTHER METRO COSTS:									
METROLINK	POMONA METROLINK STATION - INC. PARKING		10,815,476	•	10,815,476	1	9,402,068	671,325	8,804,719	
METRO	OPERATING SUBSIDY FOR DEMO		6,300,000		6,300,000	-	-	-	-	
METRO	I-110 Adams Flyover PSR - METRO:	3	7,840,790		7,840,790	-	-	-	-	
FOOTHILL TRANSIT	PROCURE 12 BUSES		7,500,000	-	7,500,000		7,271,014	-	7,269,819	
FOOTHILL TRANSIT	OPERATING SUBSIDY FOR DEMO		3,200,000	-	3,200,000	-	-	-	-	
TORRANCE TRANSIT	PROCURE 4 BUSES		2,800,000	-	2,800,000	-	4,000,000	-	-	
TORRANCE TRANSIT	OPERATING SUBSIDY FOR DEMO		1,200,000	-	1,200,000	-	-	-	-	
GARDENA TRANSIT	PROCURE 2 BUSES		1,200,000	-	1,200,000	-	1,183,043	-	948,757	
GARDENA TRANSIT	OPERATING SUBSIDY FOR DEMO		600,000	-	600,000	-	-	-	-	
LADOT	TRANSIT SIGNAL PRIORITY		1,129,561	-	1,129,561	-	493,393	-	493,393	
METRO	FACILITY O&M			-	-	-	-	-	-	
METRO	VANPOOLS		400,000	-	400,000	-	-	-	-	
LADOT	EXPRESSPARK		18,500,000	-	18,500,000		210,000		210,000	
	OTHER AGENCIES OR OTHER METRO COSTS:		61,485,827		61,485,827		22,559,518	671,325	17,726,688	
	TOTAL CRD PROGRAM:	2	368,392,456	-	368,392,456	1,175,139	125,450,169	2,984,296	80,740,333	

NOTE 1: \$120.6M ADOPTED BUDGET DOES NOT INCLUDE O&M COSTS FOR FIRST YEAR DEMONSTRATION.
NOTE 2: ADOPTED BUDGET OF APPROXIMATELY \$368.4M IS THE \$331.8M BUDGET BOARD APPROVED IN DEC-10 PLUS PARTNER LOCAL MATCH AND OTHER NON-CRD FUNDS TO BE USED IN CRD PROGRAM.
NOTE 3: FUNDED BY ISTEA EARMARK AND LOCAL MATCH
"EXPENDITURES ARE CUMULATIVE THROUGH DECEMBER 31, 2010

## METRO EXPRESSLANES PROGRAM FINANCIAL/GRANT STATUS

#### **METRO EXPRESSLANES PROGRAM**

(IN MILLIONS OF DOLLARS)

#### January 2011

#### STATUS OF FUNDS BY SOURCE

			FUNDING SO					(A)
PROJECT	FED CMAQ TRANSIT	FED CMAQ HIGHWAY	FED FTA 5307	STATE SLPP	LOCAL FUNDS	NON CRD FUNDS	CURRENT FORECAST	APPROVED BUDGET
METRO BUS PROCUREMENT	\$0.000	\$0.000	\$23.572	\$0.000	\$3.643	\$0.000	\$27.215	\$27.215
UNION DIVISION	\$0.000	\$0.000	\$0.000	\$0.000	\$0.000	\$95.000	\$95.000	\$95.000
EL MONTE TRANSIT CTR & PATSAOURAS CONNECTOR	\$0.000	\$0.000	\$42.900	\$0.000	\$12.306	\$4.900	\$60.106	\$60.106
HARBOR TRANSITWAY IMPROVEMENTS	\$0.000	\$0.000	\$3.120	\$0.000	\$0.730	\$0.000	\$3.850	\$3.850
BIKE LOCKERS	\$0.000	\$0.000	\$0.040	\$0.000	\$0.061	\$0.000	\$0.101	\$0.101
TOLL TECHNOLOGY & ROADWAY IMPROVEMENTS	\$0.000	\$29.800	\$0.000	\$20.000	\$29.635	\$41.200	\$120.635	\$120.635
METRO OPERATIONS & FACILITY O&M	\$6.300	\$0.000	\$0.000	\$0.000	\$0.000	\$0.000	\$6.300	\$6.300
VANPOOLS	\$0.400	\$0.000	\$0.000	\$0.000	\$0.000	\$0.000	\$0.400	\$0.400
BUS PROCUREMENT & OPERATIONS (OTHER AGENCIES)	\$5.000	\$0.000	\$11.500	\$0.000	\$0.000	\$0.000	\$16.500	\$16.500
ADAMS FLYOVER PSR (CALTRANS)	\$0.000	\$0.000	\$0.000	\$0.000	\$0.000	\$7.841	\$7.841	\$7.841
POMONA METROLINK STATION (SCRRA)	\$0.000	\$0.000	\$4.480	\$0.000	\$1.120	\$5.215	\$10.815	\$10.815
EXPRESS PARK (LADOT)	\$0.000	\$15.000	\$0.000	\$0.000	\$0.000	\$3.500	\$18.500	\$18.500
TRANSIT SIGNAL PRIORITY (LADOT)	\$0.000	\$1.000	\$0.000	\$0.000	\$0.000	\$0.130	\$1.130	\$1.130
TOTAL FUNDS	\$11.700	\$45.800	\$85.612	\$20.000	\$47.495	\$157.786	\$368.393	\$368.393

<sup>(</sup>A) Budget approved by Metro Board on September 2008. Expenditures are cumulative through December 2010.

		FUNDING	SOURCES - AC	TUAL EXPENDI	TURES		
PROJECT	FED CMAQ	FED CMAQ	FED FTA 5307	STATE SLPP	LOCAL	NON CRD	TOTAL
	TRANSIT	HIGHWAY			FUNDS	FUNDS	
METRO BUS PROCUREMENT (CP 201059):							
EXPENDITURES			\$22.589		\$4.626		\$27.215
BILLED TO FUNDING SOURCE			\$22.589		\$4.626		\$27.215
UNION DIVISION (CP 202001):							
EXPENDITURES						\$13.267	\$13.267
BILLED TO FUNDING SOURCE						\$13.192	\$13.192
EL MONTE TRANSIT CTR & PATSAOURAS CONNECTOR:							
(CP 202286) EXPENDITURES			\$9.007		\$2.252		\$11.259
BILLED TO FUNDING SOURCE			\$7.504		\$1.876		\$9.380
HARBOR TRANSITWAY IMPROVEMENTS (CP 202287):							
EXPENDITURES			\$0.858		\$0.214		\$1.072
BILLED TO FUNDING SOURCE			\$0.800		\$0.200		\$1.000
BIKE LOCKERS (CP 210115):							
EXPENDITURES			\$0.020		\$0.081		\$0.101
BILLED TO FUNDING SOURCE			\$0.020		\$0.081		\$0.101
TOLL TECHNOLOGY & ROADWAY IMPROVEMENTS:							
(CP 210120) EXPENDITURES					\$10.100		\$10.100
BILLED TO FUNDING SOURCE					\$6.966		\$6.966
METRO OPERATIONS & FACILITY O&M:							
EXPENDITURES							\$0.000
BILLED TO FUNDING SOURCE							\$0.000
VANPOOLS							
EXPENDITURES							\$0.000
BILLED TO FUNDING SOURCE							\$0.000
BUS PROCUREMENT & OPERATIONS (OTHER AGENCIES)							
EXPENDITURES						\$8.218	\$8.218
ADAMS FLYOVER PSR (CALTRANS):							
EXPENDITURES							\$0.000
POMONA METROLINK STATION (SCRRA):			•	•			
EXPENDITURES						\$8.805	\$8.805
EXPRESS PARK (LADOT):			•	•			
EXPENDITURES						\$0.210	\$0.210
TRANSIT SIGNAL PRIORITY (LADOT):							
EXPENDITURES						\$0.493	\$0.493
TOTAL EXPENDITURES	\$0.000	\$0.000	\$32.474	\$0.000	\$17.273	\$30.993	\$80.740

## **PROGRAM COST ANALYSIS**

### **Adopted Budget**

The new Adopted Budget reflects the Metro Board which was approved in December 2010 to increase the original adopted Life-of-Project (LOP) Budget in the amount of approximately \$290 million to approximately \$331.8 million plus partner local match and other Non-CRD Funds to be used in the CRD Program, bringing the total CRD Program Budget from approximately \$320 million to approximately \$368 million.

### **Adopted Budget and Current Forecast**

The Current Forecast of approximately \$368 million is the same as the new Adopted Budget approved at the December 9, 2010 Board Meeting.

#### Commitments

The Commitments increased by \$1,175,139 this period primarily for Metro and other agency staff charges, awarding of task orders to miscellaneous design and construction management consulting firms, and for soils testing services at the El Monte Transit Center.

#### **Expenditures**

Expenditures increased by \$2,984,296 this period primarily for expenditures for design and construction management consulting firms, construction of the El Monte Transit Center and Metro and Other Agency staff labor charges. The \$80.7 million in Project Expenditures to date represent 21.9% of the Adopted Budget.

Metro LA CRD (ExpressLanes) Program
Monthly Project Status Report

January 2011 (Revised)

# **STATUS OF FUNDS ANTICIPATED**

#### FEDERAL CMAQ:

Transit Signal Priority (LADOT): \$758,521 of CMAQ funds are available for drawdown. Express Park (LADOT): \$15,000,000 of CMAQ funds are available for drawdown. ExpressLanes (Metro): \$25.762M of CMAQ funds are available for drawdown. A second request for \$41.238M in CMAQ funding will be submitted to Caltrans in February 2011.

#### FEDERAL FTA 5307:

Metro Bus Procurement: An FTA grant application of \$23.572M (CA-90-Y716) was awarded on July 2, 2009. Funds are available for drawdown.

El Monte Transit Center: An FTA grant application of \$2.160M (CA-90-Y716) was awarded on July 2, 2009. Funds are available for drawdown.

Patsaouras Connector: An FTA grant application of \$1.2M (CA-90-Y716) was awarded on July 2, 2009. Funds are available for drawdown.

Harbor Transitway Improvements: An FTA grant application of \$2.0M (CA-90-Y716) was awarded on July 2, 2009. Funds are available for drawdown.

Bus Procurement and Operations (Other Agencies):

Foothill Transit: A grant application for \$7.5M (CA-90-Y715) has been approved and funds are available for drawdown.

Torrance Transit: A grant application for \$2.6M (CA-90-Y715) has been approved and funds are available for drawdown.

Gardena Transit: A grant application for \$969K (CA-90-Y707) has been approved and funds are available for drawdown.

Metrolink: A grant application for \$5.26M (CA-90-Y777) was approved in September 2010 and funds are available for drawdown. A separate grant for \$339K (CA-90-Y840) has been approved and funds are available for drawdown.

#### STATE SLPP:

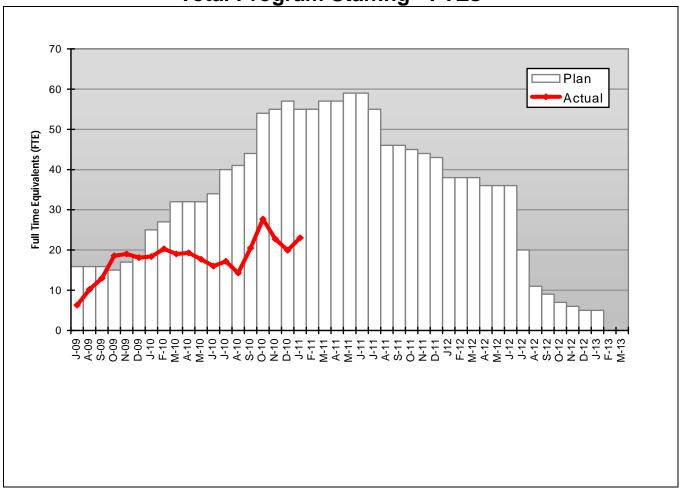
ExpressLanes (Metro): The CTC rather than approving a \$20M allocation in SLPP Funds approved a \$20M Letter of No Prejudice (LONP) at the September 2010 CTC Meeting. Per the Metro Board approval in August 2010, the use of Local Funds (PC25) will be the fund source for the LONP. The State will reimburse Metro once the SLPP funds become available.

#### **NON CRD FUNDS:**

Division 13 Proposition 1B Funds: An initial \$4.99M funding request was approved by the State in February 2008. However, Metro's second funding request of \$12.7M has been put on hold pending resolution of the State budget or securing of alternative funding sources.

ADAMS FLYOVER PSR ISTEA FUNDS: \$4,104,000 of ISTEA funds is available for drawdown. A second request for \$2,127,000 was submitted to Caltrans in January 2011.

# STAFFING STATUS Total Program Staffing - FTEs



# **Total Program Staffing**

Now that the DBOM Contract has been awarded and the Division 13 Project has been scheduled to be advertised, a study is underway to revise the staffing plan. The Total Program Staffing Plan will be updated in the next report to reflect the current plan.

# **REAL ESTATE STATUS**

- The Hot Lanes Project will be built entirely within existing Caltrans ROW, no additional project ROW will be required.
- No additional ROW is required for any of the remaining projects.

#### **REAL ESTATE STATUS TO DATE**

Number of Parcels	Required	In Appraisal Process	Appraisal Process Complete	Offer Made	Closing	Acquired	Turned Over to Contractor
This Period	0	0	0	0	0	0	0
Last Period	0	0	0	0	0	0	0

## **ENVIRONMENTAL STATUS**

There are eight (8) projects that require environmental approval. The status of each is as follows:

- I-10 and I-110 HOV Conversion to HOT Lanes EIR/EA. NEPA approved May 2010. CEQA approved June 2010.
- Harbor Transitway Improvements Listed Categorical Exclusion/Exemption, no approval required.
- El Monte Transit Center Improvements Categorical Exclusion (NEPA)/Categorical Exemption (CEQA). Submitted September 2009. NEPA approved November 2009. CEQA approved December 2009.
- Patsaouras Plaza Connector Categorical Exclusion (NEPA)/Categorical Exemption (CEQA). NEPA and CEQA approved September 2, 2010. NEPA and CEQA approvals are pending. Still waiting for the PR/PSR approval from Caltrans. Approvals expected in February 2011.
- Division 13 (Union Division) Categorical Exclusion (NEPA)/Categorical Exemption (CEQA). CEQA submitted August 2008 and approved September 2008. NEPA submitted and approved in December 2009.
- Transit Signal Priority Categorical Exclusion (NEPA)/Categorical Exemption (CEQA). NEPA and CEQA approved September 2009.
- ExpressPark Categorical Exclusion (NEPA)/Categorical Exemption (CEQA).
   NEPA and CEQA approved October 2009.
- Pomona Metrolink Station Improvements Categorical Exclusion (NEPA)/Statutory Exemption (CEQA). NEPA and CEQA submitted November 2007. CE approved July 2010.

## **COMMUNITY/MEDIA RELATIONS STATUS**

During the month of January 2011 no outreach briefings were provided to the Gateway Cities Council of Governments Transportation Committee, Inland Empire Institute of Transportation Engineers Vendor Day, and Transportation Research Board Conference.

The total number of program briefings held from April 25, 2008 through January 31, 2011 is 193, as follows:

- Program stakeholder briefings, technical advisory group meetings, live web chats, and community workshops: 140
- Legislative briefings: 34
- Corridor Advisory Group meetings: 11
- Public hearings: 8

As of the end of January 2011, the ExpressLanes stakeholder database included 1,883 contacts.

During the month of January 2011, one media stories mentioned the ExpressLanes Program:

• January 12, "ExpressLanes Project Picks Contractor", The Source Blog

## **QUALITY ASSURANCE STATUS**

#### ExpressLanes Program

- Attended kickoff meeting with Contractor and made short presentation on Quality Program requirements.
- Reviewed and approved Design Quality Manual.
- Initiated requisition for Metro independent test laboratory.
- Attended Weekly Progress Meetings.

#### C0958 – El Monte Busway & Transit Center

- Reviewed and approved resume for replacement Project Quality Manager (PQM).
- Reviewed and approved credentials for Smith Emery field inspector.
- Met with new Contractor PQM to review status of Quality Program implementation.
- Attended Weekly Progress Meetings.

## **SAFETY STATUS**

#### **El Monte Transit Center**

- Participated in weekly progress with CM and KPRS management personnel and Tool Box meetings to discuss safety/security issues and construction schedule.
- Conducted an Administrative Audit and Job Hazard Analysis reviews.
- Participated in Contract Readiness Review Meetings.
- Monitored daily construction activities to ensure compliance with contract specifications.
- KPRS and their subcontractors reported zero incidents and 6,944 work hours for the month of January 2011. Total Program-to-Date work hours are 27,832 and the incident rate is zero.

# THIRD PARTY AGREEMENT STATUS THIRD PARTY ADMINISTRATION AGREEMENTS

Agency	Agreement Type	Purpose	Special Provisions	Funding Amount	Type of Funds	Completion Status
Caltrans	Cooperative/ Funding Agreement	Outline roles; funding for environmental document and roadway improvements; Funding for Design/Construction Oversight and balance of Environmental Document	Includes Caltrans Review/ Approval Deadlines	\$6.9M	Capital	Executed
Caltrans	Encroachment Permit				Capital	Completed
Ехро	MOU	Overcrossing at Adams to Exposition			Capital	Completed
LADWP	Electrical Service Agreement	Drops by PB/IBI Application Only			Capital	DWP is still working on the design. DWP is reviewing the draft MOU.
So Cal Edison	Electrical Service Agreement	Drops by PB/IBI Application Only			Capital	SCE is still working on the design. Letter was sent to SCE.
City of Los Angeles	Maintenance Agreement	Adams Blvd. Pedestrian Bridge				Draft agreement pending.
City of Los Angeles	Amendment to Master Cooperative Agreement	Design Review for Adams Blvd. and POC		TBD	Capital	City signed the letter. May need to prepare SPP's, need to confirm with the City.
County of Los Angeles	Amendment to Master Cooperative Agreement	Design Review		TBD	Capital	Waiting for the County to sign the letter.
SCRRA	мои	Design Review and Support Services Agreement		TBD	Capital	Re- submitted draft agreement to SCRRA. Waiting for their approval.

## **AGENCY NOISE AGREEMENTS**

Agency	Agreement Type	Purpose	Special Provisions	Funding Amount	Type of Funds	Completion Status
City of Los Angeles	Nighttime and Weekend Variance	Includes POC Bridge at Adams Blvd.			Capital	No variance from LAPD. Contractor is responsible for obtaining their own variance on a case by case basis.
City of Monterey Park		Freeway Median Area	City Variance Not Required			N/A
City of Rosemead		Freeway Median Area	City Variance Not Required			N/A
City of El Monte		Freeway Median Area	City Variance Not Required			N/A
City of Baldwin Park		N/A	No Work in this Jurisdiction			N/A

## **INTEROPERABILITY AGREEMENTS**

Agency	Agreement Type	Purpose	Special Provisions	Funding Amount	Type of Funds	Completion Status
Bay Area Toll Authority	User Fee Agreement	User Fee (Title 21 Interoperability)		\$0	Operating	Not Started
Golden Gate Bridge, Highway & Transportation District	User Fee Agreement	User Fee (Title 21 Interoperability)		\$0	Operating	Not Started
Orange County Transportation Authority	User Fee Agreement	User Fee (Title 21 Interoperability)		\$0	Operating	Not Started
San Diego Association of Governments	User Fee Agreement	User Fee (Title 21 Interoperability)		\$0	Operating	Not Started
SR125 Southbay Expressway, Chula Vista	User Fee Agreement	User Fee (Title 21 Interoperability)		\$0	Operating	Not Started
TCA	User Fee Agreement	User Fee (Title 21 Interoperability)		\$0	Operating	Executed 6/8/10
Alameda County Express Lanes I-680	User Fee Agreement	User Fee (Title 21 Interoperability)		\$0	Operating	Not Started

# **OPERATIONS AND MAINTENANCE AGREEMENTS**

Agency	Agreement Type	Purpose	Special Provisions	Funding Amount	Type of Funds	Completion Status
Caltrans	Cooperative Agreement	Outline roles for operations and maintenance of HOT Lanes		\$0	Operating	Executed
Caltrans	Joint Use Agreement	Advisory Committee & Sec. 166 Definitions			Operating	In Process
CHP	MOU	Dedicated Enforcement: 4 vehicles	Data Collection Requirement	\$500,000 CMAQ or Toll Revenues	Operating	In Process
DMV	Requestor Account	Allows access to DMV records	None	\$250	Operating	Not Started
USDOT	Tolling Agreement	Comply w/USC 166		\$0	Operating	In Process
TCA	License Agreement	FasTrak Logo License	None	\$1	Operating	Executed 6/8/10
MTA	FSP Agreement	Amend FSP Agreement for dedicated trucks			Operating	Not Started
MTA	Collection Agency Agreement				Operating	Not Started
MTA	MOU	Non Revenue Usage MOUs	Required for various agencies		Operating	Not Started
MTA	Welcome Package	Materials needed for new Customer Welcome Package			Operating	Not Started

# TRANSIT IMPROVEMENT AGREEMENTS

Agency	Agreement Type	Purpose	Special Provisions	Funding Amount	Type of Funds	Completion Status
Caltrans	Cooperative Agreement	Patsaouras Plaza		TBD	Capital	In Process
Caltrans	MOU	El Monte Transit Center		N/A	Capital	Executed
Caltrans	MOU	Harbor Transitway		N/A	Capital	Executed April 2010
LADWP	Electrical Service Agreement	Drops by Application Only			Capital	DWP is currently working on the design
So Cal Edison	Electrical Service Agreement	Drops by Application Only			Capital	SCE is currently working on the design

# **FUNDING AGREEMENTS**

TONDING AGREEMENTS						
Agency	Agreement Type	Purpose	Special Provisions	Funding Amount	Type of Funds	Completion Status
Caltrans	Cooperative Agreement	Initial Study for Environmental Document		\$200,000 Prop C	Capital	Executed June 2009
Caltrans	Funding Agreement	I-110 Flyover PSR and PA/ED		\$7,395,790	Capital	In Process
Foothill Transit Agency	LOA	Purchase 10 42' buses and funding for 1 year operating subsidy	Data Collection Requirement	\$7,461,000 FTA 5307 \$3,200,000 CMAQ	Capital and Operating	Executed August 2009
Foothill Transit Agency	LOA – Amendment #1	Purchase of 2 additional buses	No Additional Operating Subsidy	\$7,461,000 FTA 5307 \$3,200,000 CMAQ	Capital and Operating	Executed November 2009
Gardena Municipal Bus Lines	LOA	Purchase 2 gas/hybrid buses and funding for 1 year operating subsidy	Data Collection Requirement	\$1,200,000 FTA 5307 \$580,187 CMAQ	Capital and Operating	Executed September 2009
Torrance Transit	LOA	Purchase 4 buses and funding for 1 year operating subsidy	Data Collection Requirement	\$2,800,000 FTA 5307 \$1,160,373 CMAQ	Capital and Operating	Executed July 2009
Los Angeles Department of Transportation	LOA	Intelligent Parking Management Program	Data Collection Requirement	\$15,000,000 CMAQ	Capital	Executed August 2009
Los Angeles Department of Transportation	LOA	Install Transit Signal Priority in Downtown Los Angeles	Data Collection Requirement	\$1,000,000 CMAQ	Capital	Executed August 2009
Southern California Regional Rail Authority	LOA	Construct 100 parking spaces and expand platform at the Metrolink Pomona Station	Data Collection Requirement	\$4,480,000 FTA 5307 \$1,120,000 Prop C 10%	Capital	Executed August 2009

## **FUNDING AGREEMENTS**

Agency	Agreement Type	Purpose	Special Provisions	Funding Amount	Type of Funds	Completion Status
USDOT	MOU	Award CRD funding for I-10 and SR-210 Demonstration Project	Tolling Authority Required by 10/15/08; Revenue Operations by 12/31/10	\$213.6 Million FTA 5309	Capital	Executed April 2008
USDOT	MOU – Amendment #1	Shift from SR-210 to I-110 and I-10 Demonstration Project	Tolling Authority Required by 10/15/08; Revenue Operations by 12/31/10	\$210.6 Million FTA 5309	Capital	Executed July 2008
USDOT	MOU – Amendment #2	Administrative Amendment/ Reconcile MOU with Tolling Authority Legislation	Capacity Improvements by 12/31/08; Revenue Operations by 12/31/10	\$210.6 Million FTA 5309	Capital	Executed November 2008
USDOT	MOU – Amendment #3	Amendment #3 for Schedule Extension		\$210.6 Million FTA 5309	Capital	In Process

# **DBOM CONTRACTOR RESPONSIBILITY**

Agency	Agreement Type	Purpose	Special Provisions	Completion Status
FCC	License	Needed for Operation	DBOM	
	Agreement	of Fastrak	Contractor to	
		Transponders?	secure	
TBD	Maintenance	Toll Electrical and	DBOM	
	Agreement	Equipment	Contractor to	
		Maintenance	secure	
TBD	Facility Lease	Needed for Customer	DBOM	
		Service Center	Contractor to	
			secure	
TBD	Credit		DBOM	
	Card/Bank		Contractor to	
	Processing		secure	
	Agreements			
TBD	Website		DBOM	
	Hosting		Contractor to	
	Agreement		secure	
TBD	Phone/		DBOM	
	Internet		Contractor to	
	Service		secure	
	Agreement			
TBD	Mail		DBOM	
	Processing		Contractor to	
	Agreement		secure	
TBD	Armored Car		DBOM	
	Service		Contractor to	
	Agreement		secure	

# **CHRONOLOGY OF EVENTS**

April 24, 2008	MOU w/USDOT for \$210 million Grant Award (I-210/I-10).
July 23, 2008	CTC Eligibility Finding.
July 24, 2008	1 <sup>st</sup> Amendment to MOU w/USDOT (Changes Demo Project from I-210/1-10 to I-110/I-10).
August 24, 2008	Preliminary Concept of Operations for I-10 and I-110.
September 28, 2008	State Tolling Authority Legislation Approved (Expires 1/15/13).
September 29, 2008	Metro/Caltrans certify funding available for ExpressLanes.
November 24, 2008	2 <sup>nd</sup> Amendment to MOU w/USDOT (administrative changes).
December 4, 2008	ExpressLanes Project Inclusion in RTP approved.
December 22, 2008	Key Physical Capacity Improvements identified to USDOT.
January 14, 2009	FTIP approved: Amend #1 to the RTP and Amend 08-01 to 2008 RIP.
January 22, 2009	Public Outreach & Communications Plan approved by Metro Board.
February 17, 2009	RFIQ for Toll Systems Integrator released.
April 15, 2009	Preliminary Engineering begins for Electronic Toll Collection.
May 4, 2009	Short List of Toll Systems Integrator Firms completed.
June 22, 2009	Public Hearings for Toll Rates (6).
July 23, 2009	Toll Rates and Toll Policy adopted.
January 20, 2010	Metro Board Approved USDOT National Evaluation Plan.
February 12, 2010	Circulation of the Draft EIR/EA for the the I-10 and I-110.
March 9 & 10, 2010	Public hearings held for the draft EIR/EA for I-10 and I-110.
March 25, 2010	Metro Board Approved Low Income Commuter Assessment.

# **CHRONOLOGY OF EVENTS**

April 7, 2010	CTC Authorizes Design-Build Authority for I-10 and I-110 HOT Lanes.
April 22, 2010	Metro Board Approved Administrative Account Fee Schedule.
April 28, 2010	EIR/FONSI for the I-10 and I-110 HOT Lanes is approved. FHWA Project Oversight Agreement Executed.
May 14, 2010	Environmental Assessment for the I-10 and I-110 HOT Lanes is approved.
June 7, 2010	DBOM RFP released.
June 16, 2010	Issued DBOM RFP Addendum #1.
June 30, 2010	CEQA Documents Approved for I-10 and I-110 HOT Lanes.
August 31, 2010	DBOM RFP Proposals Received.
Sept. 20, 2010	Received E-76 from FHWA for CMAQ Funds.
Sept. 22, 2010	CTC Approval of LONP for SLPP Funds. El Monte Transit Center Groundbreaking.
Sept. 29, 2010	State Tolling Authority extended until 1/15/15 (AB1244 Eng).
October 4, 2010	USDOT announced award of \$47.75 million in Federal Discretionary Grant Funds for Division 13 Facility.
November 30, 2010	Notice of Intent to Award DBOM Contract Circulated to LACMTA Board of Directors.
December 9, 2010	LACMTA Board Approval Life of Project (LOP) Budget Increase.
December 16, 2010	DBOM Contract Award to Atkinson Contractors, LP.
January 11, 2011	Notice to Proceed (NTP) given to DBOM Contractor.

Metro LA CRD (ExpressLanes) Program	January 2011 (Revised)
Monthly Project Status Report	

## "GO LIVE" DEPLOYMENT SCHEDULE

Timeline:

**Scheduled Start of Operation ExpressLanes Program** 

2009		
8/2009 (Actual)	Bicycle Lockers @ Artesia Transit Center	
2010		
12/2010 (Actual)	Sheriff's substation @ Artesia Transit Center	
12/2010 (Actual)	Metrolink Pomona (North) Station Improvements	
2011		
6/2011	Noise Pilot @ 37 <sup>th</sup> Street Harbor Transitway Station	
8/2011	Transit Signal Priority Expansion in Downtown LA	
8/2011	Bus Stop Cutouts @ Slauson & Manchester Transitway Stations	
9/2011	CCTV & Lighting @ Harbor Transitway Stations	
10/2011	ExpressPark	
10/2011	Community-based Vanpool Formation	
Late 2011 – early 2012	New Buses for I-10 El Monte Busway	
Late 2011 – early 2012	New Buses for I-110 Harbor Transitway	
2012		
5/2012	El Monte Station Expansion	
10/2012	I-110 ExpressLanes & Adams Blvd. Street Widening	
10/2012	I-110 Adams Blvd. Flyover – Project Study Report*	
12/2012	Patsaouras Plaza Connector	
12/2012 Division 13		
2013		
2/2013	I-10 ExpressLanes	
10/2013	I-110 Adams Blvd. Flyover – Environmental Document*	

<sup>\*</sup> The dates reflected are completion dates. The Project is not fully funded for actual construction.

### LA CRD PRE-DEPLOYMENT DATA COLLECTION

Silver Line Ridership

Month	Average Weekday Boardings	% Change from Jan. 2010	Average Saturday Boardings	Average Sunday Boardings
Dec. 2009*	4,208		969	1,335
Jan. 2010	6,612		2,231	1,411
Feb. 2010	6,974	5.47%	2,489	1,768
Mar. 2010	7,170	8.44%	2,566	1,805
Apr. 2010	7,173	8.48%	2,860	1,744
May 2010	7,422	12.25%	2,758	1,895
June 2010	7,227	9.30%	2,880	1,929
July 2010	7,488	13.24%	2,815	2,045
Aug. 2010	7,487		2,811	1,919
Sept. 2010	7,741	17.07%	2,788	2,018
Oct. 2010	8,118	22.78%	2,892	2,044
Nov. 2010	7,522	13.76%	2,304	1,474
Dec. 2010	7,889	19.31%	2,430	1,788
Jan. 2011	8,049	21.73%	2,800	1,701

<sup>\*</sup>Silver Line started operation on 12/13/09 so ridership estimate represents partial month.

<sup>\*\*</sup> December shake-up occurred on 12/12/10 so ridership number reflects a partial month.

**El Monte Transit Center Parking Data** 

Date of Count	Time of Count	Count	Total Capacity	% Utilization
Jan. 12, 2010	10:30 AM	1,486	1,761	84.38%
June 10, 2010	11:45 AM	1,492	2,069	72.11%
July 8, 2010	12:15 PM	1,457	2,069	70.42%
August 12, 2010	12:45 PM	1,449	2,053	69.85%
Sept. 9, 2010	10:45 AM	1,449	2,053	70.58%
October 14, 2010	12:30 PM	1,187	1,196	99.25%
Nov 10, 2010	4:15 PM	1,138	1,196	95.15%
Dec. 9, 2010	12:00 PM	1,162	1,196	97.16%
Jan. 13, 2011	1:15 PM	1,188	1,196	99.33%

**Harbor Transitway Parking Data** 

Transcr Transcrivay				0/
Date of Count	Time of Count	Count	Total Capacity	% Utilization
June 10, 2010	10:00 AM	607	1,862	32.55%
July 8, 2010	10:30 AM	606	1,862	32.54%
August 12, 2010	10:45 AM	609	1,862	32.71%
Sept. 9, 2010	2:15 PM	607	1,862	32.60%
Oct. 14, 2010	11:00 AM	637	1,862	34.21%
Nov. 10, 2010	1:30 PM	636	1,862	34.16%
Dec. 9, 2010	11:00 AM	590	1,862	31.68%
Jan. 13, 2011	11:00 AM	655	1,862	35.18%

**El Monte Transit Center Bike Parking Data** 

Date of Count	Time of Count	Count	Total Capacity	% Utilization
Nov. 10, 2010	4:15 PM	25	56	44.64%
Dec. 9, 2010	12:00 AM	34	56	60.71%
Jan. 13, 2011	1:15 PM	21	56	37.50%

#### **Artesia Transit Center Bike Data**

Date of Count	Time of Count	Count	Total Capacity	% Utilization
Oct. 14, 2010	11:00 AM	1	16	6.25%
Nov. 10, 2010	2:15 PM	0	22	0%
Dec. 9, 2010	11:15 AM	1	22	4.54%

Metro LA CRD (Ex Monthly Project S	•	rogram		January 201	1 (Revised)
Jan. 13, 2011	11:20 AM	4	22	18.18%	

**Pomona Metrolink Station Parking Data** 

1 Omona wetromik				%
Date of Count	Time of	Count	Total Capacity	Utilization
	Count			
Sept. 16, 2009	10:45 AM	230	230	100%
Oct. 21, 2009	10:30 AM	230	230	100%
Nov. 18, 2009	10:15 AM	230	230	100%
Dec. 16, 2009	10:45 AM	230	230	100%
Jan. 20, 2010	10:00 AM	230	230	100%
Mar. 17, 2010	10:15 AM	230	230	100%
Apr. 21, 2010	10:30 AM	230	230	100%
May 19, 2010	10:15 AM	230	230	100%
June 9, 2010	1:00 PM	307	373	82.53%
July 15, 2010	10:15 AM	310	373	83.33%
August 12, 2010	1:30 PM	310	372	83.33%
Sept. 9, 2010	11:45 AM	310	372	83.33%
Oct. 14, 2010	1:25 PM	344	372	92.47%
Nov. 10, 2010	3:40 PM	271	372	72.85%
Dec. 9, 2010	1:00 PM	232	372	62.36%
Jan. 13, 2011	12:20 PM	291	372	78.23%

Metrolink San Bernardino Line Ave. Weekday Inbound Ridership

		% Change from
Date	Boardings	Previous Month
June 2009	6,264	
July 2009	6,185	-1.26%
August 2009	5,969	-3.49%
September 2009	6,028	0.99%
October 2009	6,122	1.56%
November 2009	5,915	-3.38%
December 2009	5,501	-7.00%
January 2010	5,750	4.53%
February 2010	5,762	0.21%
March 2010	5,959	3.42%
April 2010	5,911	-0.81%
May 2010	5,854	-0.97%
June 2010	5,797	-0.98%
July 2010	5,510	-4.95%
August 2010	5,381	-2.40%
September 2010	5,595	3.98%
October 2010	5,720	2.23%
November 2010	5,635	-1.48%
December 2010	5,069	-11.16%
January 2011	5,646	11.38%

Metro LA CRD (ExpressLanes) Program	January 2011 (Revised)
Monthly Project Status Report	

### Cumulative Media Articles

Date	Article	Publication or Blog
1/12/11	ExpressLanes Project Picks Contractor	The Source Blog
12/16/10	The Truth About HOT Lanes	The Infrastructurist
12/1/10	ExpressPark Aims to Give Smarts to Downtown's Parking Spots	Blogdowntown.co
11/22/10	What a Difference Two Years Makes. Warm Reception for Congestion Pricing in the San Gabriel Valley	LA Streetsblog
11/16/10	MTA Considers More Freeway Toll Lanes to Reduce Congestion	LA Times
11/16/10	Paying to Use Those Carpool Lanes	Long Beach Press- Telegram
11/16/10	Our View: Taking the Free From Our Freeways	San Gabriel Valley Tribune
11/16/10	57, 10 Freeways List As Candidates for Toll Lanes	San Gabriel Valley Tribune
11/15/10	Some Like it HOT: Metro Studying More Roads for Congestion Pricing	LA Streetsblog
11/15/10	MTA Considering More Freeway Toll Lanes To Reduce Congestion	LA Times
11/15/10	Will HOV Lanes Be Converted to Congestion Pricing Toll Lanes? Read the Study	The Source Blog
9/22/10	Metro Breaks Ground on New State-of-the-Art Transit Facility at the El Monte Station	Metro Media Release
9/22/10	Construction Begins on \$45 Million El Monte Bus Station	Pasadena Star-News
9/21/10	Busiest Transit Center West of Chicago Expands	Metro Media Advisory
9/15/10	New Temporary El Monte Bus Terminal Begin Operations	Mid Valley News Online
9/9/10	New Temporary El Monte Bus Terminal to Being Operations on Sunday, September 12	Metro Media Release
9/9/10	New Temporary El Monte Bus Terminal Begins Operations on Sunday	The Source, Metro's Blog
8/22/10	LA Program Aims to Make Parking Easier	LA Times
2/8/10	HOT Lanes Project Draft EIR/EA Available for Public Review	Caltrans News Release
12/9/09	Silver Line Launches Sunday, Ready to Take You to the HOT Lane	Curbed LA
7/24/09	MTA Changes Course, Opening Carpool Lanes to Solo Drivers – For a Fee	LA Times
7/23/09	LA Transportation Officials Approve Letting Solo Drivers Pay a Toll to Use Carpool Lanes	LA Times

### Cumulative Media Articles

7/23/09	10 & 100 Freeways to Get Express Toll Lanes in 2010	Laist
7/23/09	Metro Board Approves Toll Rates for Freeway ExpressLanes as Part of Congestion Reduction Demonstration Project	Metro Media Release
7/23/09	MTA Board Approves Toll Rates for 10, 110 Freeways	Pasadena Star News
7/19/09	Coming Soon: Fast Lanes for the Rich	Daily Breeze Op Ed
7/2/09	Sign On To Metro's Next Chat and Ask Questions About ExpressLanes, Toll and Other Congestion Reduction Strategies	Metro Media Release
6/28/09	Harbor Area Neighborhood Councils Form Alliance	Daily Breeze
6/26/09	Express Lanes Coming To Our County	LBPost.com
6/22/09	Congestion Pricing: More Heat Than Light	CityWatchLA.com
6/15/09	Congestion Pricing – The Only Thing That Works	LA Times Op Ed
6/14/09	Letters to the Editor: Divisions on Toll Lanes	LA Times
6/13/09	For Whom The Toll Benefits	LA Times Op Ed
6/12/09	Metro Response to LA Times' Tim Rutten Column on Congestion Reduction Demonstration Project	Metro Media Release
6/10/09	Congestion Pricing – A Slippery Slope to Toll Roads	LA Times Op Ed
6/9/09	Fashioning Faster Freeways	Daily Breeze
6/9/09	A Pagar En Las Vìas	La Opinion
6/9/09	Congestion Pricing Considered	LA Times
6/9/09	Solo Drivers Would Pay to Use Carpool Lanes Under Plan	Orange County Register
6/8/09	MTA Mulling Solo Harbor Freeway Carpool Lane Use – For a Fee	Daily Breeze
6/8/09	LA County Considers Toll Charges on Two Freeways	LA Times
6/8/09	Would You Pay \$1.40/Mile to Use the Carpool Lane Solo?	LAist
6/8/09	Metro to Hold Series of Community Public Hearings on Proposed Tolling Prices for Freeway ExpressLanes as Part of Congestion Reduction Demonstration Project	Metro Media Release
6/8/09	Toll Roads	Socalnews.com
6/8/09	MTA Details Toll Lane Plans for 10 and 110 Freeways	Whittier Daily News, San Gabriel Valley Tribune, and Pasadena Star News

### **Cumulative Media Articles**

6/5/09	Metro and Caltrans Officials to Hold Media Briefing on Status of I-10 and I-110 Freeway ExpressLanes Congestion Reduction Demonstration Project	Metro Media Advisory
8/26/08	Road Sage; Pricing May Not Hurt the Poor	LA Times
7/9/08	Road Sage; Congestion Pricing Plan May Switch Routes	LA Times
6/10/08	Road Sage; Leaders Try to Stall Toll Lanes	LA Times
5/3/08	The Way To Go; Freeway Toll Lanes Aren't an Experiment – They're Proven Congestion Busters	LA Times Op Ed
4/29/08	Not-So-Free ways; Toll Lanes Are One Answer to Our Traffic Problems. But the MTA Might Have Taken a Better Route	LA Times Op Ed
4/26/08	Diamond Lanes for the Rich	LA Times Op Ed
4/24/08	U.S. Offers Funds for Toll Lanes; MTA Will Weigh Congestion Pricing on Parts of 10 and 210, But Fees to use Freeways Remain Controversial	LA Times
4/14/08	Road Sage; Tolls on Freeways a Tough Sell	LA Times

### Cumulative Media Broadcasts

Date	Broadcast	Media Outlet
6/8/09	The John and Ken Show	KFI-AM 640
6/8/09	Tom Haule/Linda Nunez and KNX 1070 Newsradio	KNX-AM 1070 Newsradio
6/8/09	CBS 2 News	KCBS-TV Channel 2
6/8/09	Today in LA and Channel 4 News Nightside	KNBC-TV Channel 4
6/8/09	Eyewitness News at 5:30 am, 6:00 am, and 6:00 pm	KABC-TV Channel 7
6/8/09	KCAL 9 News at 12:00 noon, 3:00 pm and 4:00 pm	KCAL-TV Channel 9
6/8/09	Fox News at 11:00 am	KCOP-TV Channel 13
6/9/09	Today in LA at 5:30 am and 6:00 am	KNBC-TV Channel 4
6/9/09	KTLA News at 6:00 am, 9:00 am, Morning News, 1:00 pm, and Prime News at 10:00 pm	KTLA-TV Channel 5
6/9/09	Fox 11 Morning News at 5:00 am and 6:00 am	KTTV-TV Channel 11
6/9/09	Fox 11 Morning News at 6:00 am	KTTV-TV Fox Channel
6/10/09	Today in LA	KNBC-TV Channel 4

## APPENDICES COST AND BUDGET TERMINOLOGY

ADOPTED BUDGET: The Approved Project Budget as established by Metro Board of Directors at the time it authorizes Construction Project Management Division to commence full design and construction of the project (Project Adoption).

CURRENT FORECAST: Evaluation of costs to go combined with actual expenditures.

COMMITMENTS: The total of actual contract awards, executed change orders or amendments, approved work orders of Master Cooperative Agreements, offers accepted for purchase of real estate, and other Metro actions which have been spent or result in the obligation of specific expenditures at a future time. Also includes commitments reported by other agencies.

EXPENDITURES: The total dollar amount of funds expended by Metro for contractor or consultant invoices, third party invoices, staff salaries, real estate and other expenses that is reported in Metro's Financial Information System (FIS and expenditures reported by other agencies.

# APPENDIX LIST OF ACRONYMS

ARRA American Recovery & Reinvestment Act
AWIS Automated Work Zone Information Systems

BRT Bus Rapid Transit

CADD Computer Aided Drafting and Design CALTRANS California Department of Transportation

CCTV Closed Circuit Television

CD Calendar Day

CDFG California Department of Fish and Game

CM Construction Manager

CMAC Congestion Mitigation Air Quality
CMIA Cash Management Improvement Act

CMS Changeable Message Signs

CN Change Notice
CNG Natural Gas
CO Change Order
COE Corps of Engineers
COLA City Of Los Angeles
CONOPS Concept of Operations
CPM Critical Path Method

CPUC California Public Utilities Commission

CR Camera Ready

CRD Congestion Reduction Demonstration CTC California Transportation Commission

D-B Design-Build D-B-B Design-Bid-Build

DBOM Design, Build, Operate and Maintain

DD Design Development

DEIR Draft Environmental Impact Report
DWP Department of Water and Power
EA Environmental Assessment
EIR Environmental Impact Report
EIS Environmental Impact Statement

FD Final Design

FEIR Final Environmental Impact Report FHWA Federal Highway Administration FIS Financial Information System

FOCT Fiber Optics Cable Transmission System

FTE Full Time Equivalent

GDSR Geotechnical Design Summary Report

GSA General Services Administration GSRD Gross Solids Removal Devices

HAR Highway Advisory Radio

Metro LA CRD (ExpressLanes) Program
Monthly Project Status Report

January 2011 (Revised)

# APPENDIX LIST OF ACRONYMS (Continued)

January 2011 (Revised)

Metro LA CRD (ExpressLanes) Program Monthly Project Status Report

HOT High Occupancy Toll HOV High Occupancy Vehicle

IFB Invitation for Bid

IPO Integrated Project Office

ITS Intelligent Transportation Systems

LA Los Angeles

LABOE Los Angeles Bureau of Engineering

LACFCD Los Angeles County Flood Control District
LADOT Los Angeles Department of Transportation
LADPW Los Angeles Department of Public Works
LADWP Los Angeles Department of Water and Power

LARTMC Los Angeles Regional Transportation Management Center

LFAT Local Field Acceptance Test
LNTP Limited Notice To Proceed
LONP Letter Of No Prejudice

LOP Life of Project

MCA Master Cooperative Agreement

METRO Los Angeles County Metropolitan Transportation Authority

MIS Major Investment Study MOT Maintenance of Traffic

MOU Memorandum of Understanding MPSR Monthly Project Status Report

MVDS Microwave Vehicle Detection System

MVP Maintenance Vehicle Pullouts MWD Metropolitan Water District

N/A Not Applicable

NEPA National Environmental Protection Act

NHS National Highway System

NOA Notice of Award
NTE Not to Exceed
NTP Notice To Proceed

NTSC National Television System Committee

P6 Primavera Project Planner® (scheduling software)

PC Project Control

PE Preliminary Engineering
PIP Project Implementation Plan

PM Project Manager

PMA Project Management Assistance

PMP Project Management Plan P&P Policies & Procedures

PR Project Report

PS&E Plans, Specs & Engineering

#### **APPENDIX**

### LIST OF ACRONYMS (Continued)

PSR Project Study Report QA Quality Assurance

QAR Quality Assurance Report

QC Quality Control

QPSR Quarterly Project Status Report

RFC Request For Change or Released for Construction (based on context)

RFP Request For Proposal RMS Ramp Metering Systems ROM Rough Order of Magnitude

ROW Right-Of-Way

SIT System Integration Testing

RSTP Regional Surface Transportation Program RWQCB Regional Water Quality Control Board

SAFETEA- Safe, Accountable, Flexible, Efficient Transportation Equity Act: A Legacy for

LU- Users

SCE Southern California Edison

SEMP Systems Engineering Management Plan

SONET Synchronous Optical Network
SOV Single Occupant Vehicle
SOW Statement Of Work
SP Special Provision

SP Special Provision TBD To Be Determined

TCRP Traffic Congestion Relief Program

TMS/CS Traffic Monitoring Stations/Count Stations

TPM Transportation Management Plan UPS Uninterrupted Power Supply

USDOT United States Department of Transportation

VE Value Engineering

WBS Work Breakdown Structure

WP Work Package