

Board Report

File #:2016-0790, File Type:Informational Report

Agenda Number:23.

SYSTEM SAFETY, SECURITY AND OPERATIONS COMMITTEE OCTOBER 20, 2016

SUBJECT: MONTHLY UPDATE ON TRANSIT POLICING PERFORMANCE

ACTION: RECEIVE AND FILE

RECOMMENDATION

RECEIVE AND FILE monthly update on Transit Policing performance.

ISSUE

On September 4, 2014, the board requested that staff provide a monthly update on transit policing performance to Systems Safety and Operations Committee. Specifically, the board requested monthly updates on criminal activity, fare enforcement, response time, deployment and perception of safety.

DISCUSSION

In August 2016, staff continues to be proactive in working with Operations, Los Angeles County Sheriff's Department (LASD), and Communications in addressing perception of safety, criminal activity, fare enforcement, response time, and deployment.

In the new law enforcement services contract, staff is including key performance indicators as tools to track performance.

Below are the key highlights for August 2016:

Actions to Improve the Ridership Experience

- Staff is utilizing Problem Oriented Policing strategies to develop innovative solutions at the Westlake/MacArthur Park Station.
- Staff is developing a strategic plan to address homelessness on the Metro Transit System.
- High Visibility
 - Transit Security Officers (TSO) and Los Angeles County Sheriffs (LASD) have been

engaging and interacting with patrons and operators to increase presence and increase the perception of safety on the Metro system. LASD has a 20 deputy train riding team (10 cover the Red and Gold Lines and 10 cover Blue, Expo and Green Lines. The goal of these operations is to combat quality of life issues on the Metro system. TSO's conduct high visibility both on bus and rail.

• TSO High Visibility Activity:

	Mode	Fare Chec	k B oardings/Fixed
	Rail	41.19	BO Stations
August	Bus	6.55	379 Boardings

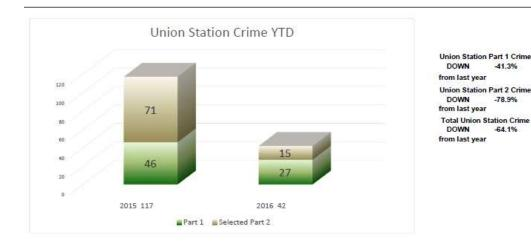
 LASD High Visibility Activity: The total number of LASD train rides for the month of August 2016 is 1,865. The total number of fares checked in the month of August 2016 is 93,094.

Criminal Activity:

AUGUST 2016



File #:2016-0790, File Type:Informational Report



Bus Operator Assaults:

- From January to August 2016, there were 80 operator assaults. Of the 80 total operator assaults, 35% of the total assaults have had a suspect taken into custody. The majority of bus operator assaults are caused by fare related followed by missed stop.
- Comparing January-August 2015 to January-August 2016, Operator Assaults have decreased 32%.
- Of the 80 total operator assaults from January to August 2016, there were 69 non-aggravated assaults, 8 aggravated assaults, and 3 sex crimes. The method of assault was as follows: 38 used hands/feet, 25 used spit, 5 threw cold liquid, 4 threw an object, 3 used a weapon, there were 3 sex crimes and there was 2 robberies.
- Attachment B contains the matrix for the suspects who have assaulted Bus Operators that LASD has been tracking.
- From January to August 2016, there were 206,369,188 bus boardings and 80 total operator assaults, equating to 1 bus operator assault per 2.5 million boardings.

Operator Safety:

- The Metro Communications team completed phase one in July 2016 for a campaign targeted at reducing Bus Operator assaults.
- The ongoing Transit Ambassador Program focuses on classes that address conflict resolution for Operators and Supervisors.
- Metro Operations is continuing to move forward with the installation of barriers and monitors in the remaining serviceable fleet.

- For the rest of Metro's fleet (about 1300 buses), staff will be starting a program to retrofit operator barriers onto buses starting in June 2016. This program is expected to run for approximately 24 months. Staff is also developing a new program to have video monitors retrofit onto the rest of Metro's bus fleet.
- As of September 16, 2016 the Metro New Flyer Buses that in service are as follows:
 - Number of New Flyer buses in service (LA Metro & Contract Services) = 848 of 900
 - Number of buses "in-service" with protective barriers = 693
 - Number of buses "in-service" with live video monitors = 839
 - All other New Flyer Buses are on track to be retrofitted with barriers by the end of 2016

Significant Activities

8/17/2016- Transit Bureau North deputies responding from the Chatsworth sub-station, found two stabbing victims aboard a Metro bus at the intersection of Sepulveda Boulevard and Chase Street. At approximately 2:02 PM, the victims were still coherent enough to give the deputies a detailed description of the suspect. The deputies, believing that the suspect may have boarded another bus, fanned out and checked several buses in the area. They found the suspect, detained him, and transported him back to the location of the victims. They positively identified the detained suspect and he was arrested for assault with a deadly weapon. During the arrest, the suspect attempted to fight with deputies, but he was subdued and remained in custody with no injuries noted. The victims were transported to a local hospital with non-life threatening injuries.

Transit Policing Division detectives responded to the scene and are handing the investigation. Based on the severity of the attack, the suspect may be subject to additional charges of attempted murder, and resisting a peace officer.

- 8/23/2016 LASD Executive Officer (Undersheriff) Neal Tyler, Assistant Sheriff Richard Barrantes, joined Transit Division Chief Ronene Thomas, along with Transit Bureau Captains Bateman and Schow, at the 1st Annual Partnership in Safety Community Appreciation Day. The event was held at the Rosa Parks Transit Complex in Willowbrook from 4:00 PM to 7:00 PM. Transit Policing Division units from the Threat Interdiction Unit, Explosives Detection K9 Unit, and Sheriff's Recruitment Bureau, had displays for the public and Metro patrons. Several specialty LASD vehicles and motorcycles were also on display. Metro recruitment and community affairs were also on hand to greet patrons. The event was well attended and covered by the Long Beach Post and the Los Angeles County Channel.
- 8/26/2016 A Transit Bureau North, early morning unit responded to 7th Street and Hill Street in regard to vandalism to a Metro bus call, at approximately 1:24 AM. The Bus Operator informed responding units that a male had shattered the front windshield of the bus with a metal pipe. Responding deputies learned the same suspect had also shattered the front windshields of two other buses at 7th Street and Olive Street, and Olive Street and Grand Avenue. Deputies canvassed the area and located the suspect who was identified by the Bus Operators as the person who shattered their windshields. The suspect was placed under

arrest for felony vandalism. The investigation is continuing as this suspect may be responsible for other vandalisms.

Fare Enforcement:

- In August 2016, law enforcement performed 809,732 fare checks on the rails and Orange Line. Based on the monthly targets, in August 2016 law enforcement had a 9% saturation rate.
- Based on the chart, green checks occur when a patron has valid fare and has tapped at a turnstile or stand-alone validator. Yellow checks occur when a patron has valid fare, but failed to TAP at a transfer point. Red checks occur when a patron either has a daily/weekly/monthly pass and has not tapped at all during their trip, has stored value and failed to TAP, or has no stored value.
- At the discretion of the fare inspector, patrons are encouraged to make payment at the ticket vending machine or TAP their card on the validator in lieu of receiving a citation.

					2016				
AUGUST	FARES	GREEN	YELLOW	RED	TICKETS	TARGET*	RIDERSHIP	TAP ENTRIES	*MONTHLY
	CHECKED	CHECKS	CHECKS	CHECKS		ATTAINED			TARGET
Red/Purple	243,540	216,490	10,093	16,957	1,594	6%	4,040,258	3,175,256	220,000
Blue	154,194	97,917	39,151	17,126	750	73%	2,211,363	1,326,598	212,000
Green	129,951	112,407	8,818	8,726	88	96%	982,710	982,710	136,000
Gold	139,967	125,058	5,880	9,029	151	121%	1,442,672	1,010,490	116,000
Expo	63,262	50,782	6,939	5,541	6	70%	1,261,597	769,391	90,000
Orange	67,333	60,140	3,294	3,899	72	73%	636,813	450,833	92,000
Bus	11,485	9,481	1,018	986	134		-	-	
Total	809,732	672,275	75,193	62,264	2,795		10,575,413	7,715,278	
SATURATION RATE	9%								

Traffic Enforcement Activity in the Bus Rapid Transit Lanes:

• In August 2016, there were 107 "Failure to Obey Signs" citations issued on Wilshire Blvd.

Response Time:

- In August 2016, the average response time for "Calls for Service" (Emergency, Priority and Routine) for all rail lines and buses was 18.6 minutes.
- LASD currently complies with Metro's Performance Metrics requirement of average of 30 minutes for calls for service. The response time for emergency calls was 5.3 minutes for August 2016.

ATTACHMENTS

File #:2016-0790, File Type:Informational Report

Attachment A - Transit Policing Division Report August 2016 Attachment B - Matrix of Bus Operator Assault Suspects

Prepared by: Alex Wiggins, Chief, System Security and Law Enforcement, (213) 922-4433

Reviewed by:

Stephanie Wiggins, Deputy Chief Executive Officer, (213) 922-1023

Phillip A. Washington Chief Executive Officer

LOS ANGELES COUNTY SHERIFF'S DEPARTMENT TRANSIT POLICING DIVISION RONENE M. THOMAS, CHIEF



MTA MONTHLY REPORT August 2016

Prepared by the Crime Analysis Unit



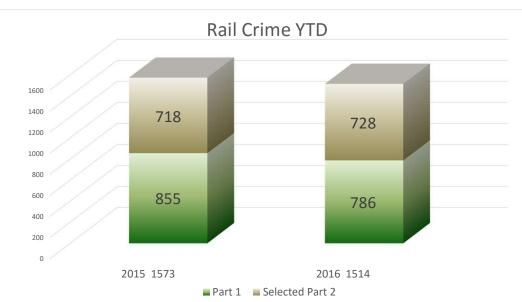
LOS ANGELES COUNTY SHERIFF'S DEPARTMENT TRANSIT POLICING DIVISION RONENE M. THOMAS, CHIEF

TABLE OF CONTENTS

Monthly Statistics

Summary	3
Summary	4
Part 1 Crimes by Month - Rail	5
Part 1 Crimes by Month - Bus	6
Blue Line	7
Green Line	8
Expo Line	9
Red Line	10
Gold Line	11
Orange Line	12
Silver Line	13
South Bus	14
North Bus	15
Union Station	16
Reserve Company Services	17

TRANSIT POLICING DIVISION - 2016



Rail Part 1 CrimeDOWN-8.1%from last yearRail Part 2 CrimeUP1.4%from last yearTotal Rail CrimeDOWN-3.8%from last year-3.8%



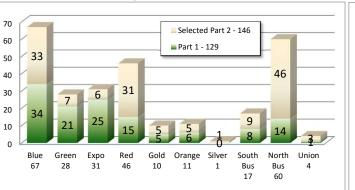
Union Station Crime YTD

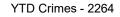
Bus Part 1 Crime Down -23.0% from last year Bus Part 2 Crime DOWN -19.0% from last year Total Bus Crime DOWN -20.7% from last year

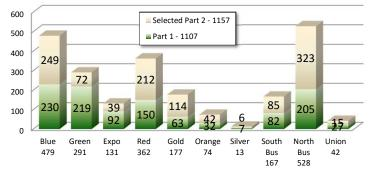
Union Station Part 1 Crime DOWN -41.3% from last year Union Station Part 2 Crime DOWN -78.9% from last year Total Union Station Crime DOWN -64.1% from last year

TRANSIT POLICING DIVISION - 2016

Aug Crimes - 275



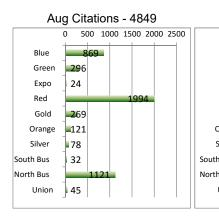




Part 1 Crimes per 1,000,000 Riders

	2016	2015	2014	2013
	Jan - Aug	Jan - Aug	Jan - Aug	Jan - Aug
Blue	13.7 🦊	14.9	13.3	14.5
Green	29.2 1	24.2	25.0	24.5
Ехро	11.3 👎	15.1	11.8	19.6
Red	4.9 👎	5.3	4.5	4.8
Gold	5.8 🔶	11.1	5.5	6.9
Orange	6.2 🦊	8.2	7.8	6.6
Silver	2.3 🞝	2.4	3.6	0.8
Bus	1.4 🖊	1.8	1.7	1.4

Arrow indicates an increase or decrease from last year.



YTD Citations - 38504

	0	5,000	10,	000	15,000
Blue		7,263	-		
Green	2,1	63			
Expo	73	5			
Red			1	3,898	3
Gold	_2,5	02			
Orange	2,1	14			
Silver	45	5			
uth Bus	214	1			
rth Bus		88	307		
Union	353	3			

Aug Calls For Service - 2814

Aug Arrests - 454

100

114

29

150

50

0

37

15

31

29

3

15

Blue

Green

Expo

Red

Gold

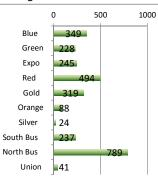
Orange

Union 18

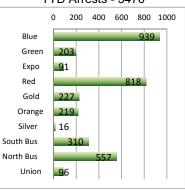
Silver

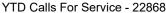
South Bus

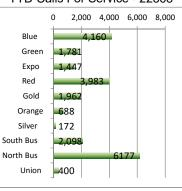
North Bus



YTD Arrests - 3476







SATURATION RATE

August	BLUE	GREEN	EXPO	RED	GOLD	ORG	TOTAL
Ridership	2,211,363	982,710	1,261,597	4,040,258	1,442,672	636,813	10,575,413
Contacts	155,114	130,074	63,285	245,672	140,202	67,441	801,788
%Passengers Inspected	7.01%	13.24%	5.02%	6.08%	9.72%	10.59%	7.58%
Boardings	0	0	0	0	0	0	0
Rides	701	46	155	963	0	19	1,884
Fare Warnings	0	0	0	0	0	0	0

YTD	BLUE	GREEN	EXPO	RED	GOLD	ORG	TOTAL
YTD Ridership	16,849,347	7,491,309	8,167,514	30,465,881	10,886,262	5,176,787	79,037,100
YTD Contacts*	1,153,146	1,049,782	452,762	2,004,163	1,110,001	559,524	6,329,378
%Passengers Inspected	6.84%	14.01%	5.54%	6.58%	10.20%	10.81%	8.01%
Boardings	0	0	0	0	0	57	57
Rides	701	46	155	963	0	19	1,884
Fare Warnings	0	0	0	0	0	5	5

* Contacts are calculated by adding MPV checks and citations.

System-Wide Highlights

Part 1 Crimes have decreased by 14% from Jan - Aug 2016 compared to Jan - Aug 2015.

All rail lines had a decrease in part 1 crimes per 1,000,000 riders except the Green Line and Red Line

Overall, buses had a decrease in part 1 crimes per 1,000,000 riders from the same period last year.

*Part 1 Crimes by Month - Rail

Blue Line	Jan	Feb	Mar	Apr	May	Jun	Jul	Aug	Sep	Oct	Nov	Dec	YTD
Homicide	0	0	0	1	0	0	0	0	0	0	0	0	1
Rape	0	0	0	0	0	0	0	0	0	0	0	0	0
Robbery	13	6	5	4	9	13	9	11	0	0	0	0	70
Agg Assault	2	5	7	0	9	4	7	6	0	0	0	0	40
Agg Assault on Op	0	0	0	0	0	0	0	0	0	0	0	0	0
Burglary	0	0	0	0	0	0	0	0	0	0	0	0	0
Grand Theft	7	3	9	3	4	6	4	4	0	0	0	0	40
Petty Theft	3	4	8	6	3	8	5	8	0	0	0	0	45
GTA	1	0	4	3	1	2	3	1	0	0	0	0	15
BTFV	3	3	1	0	2	4	2	4	0	0	0	0	19
Arson	0	0	0	0	0	0	0	0	0	0	0	0	0
Total	29	21	34	17	28	37	30	34	0	0	0	0	230

Green Line	Jan	Feb	Mar	Apr	May	Jun	Jul	Aug	Sep	Oct	Nov	Dec	YTD
Homicide	0	0	0	0	0	0	0	0	0	0	0	0	0
Rape	1	0	0	0	0	0	0	0	0	0	0	0	1
Robbery	8	3	8	6	11	11	9	11	0	0	0	0	67
Agg Assault	6	1	2	2	3	0	2	6	0	0	0	0	22
Agg Assault on Op	0	0	0	0	0	0	0	0	0	0	0	0	0
Burglary	0	0	0	0	0	0	0	0	0	0	0	0	0
Grand Theft	9	1	2	7	3	5	3	2	0	0	0	0	32
Petty Theft	1	7	5	4	7	5	7	1	0	0	0	0	37
GTA	4	5	3	0	2	8	10	1	0	0	0	0	33
BTFV	2	2	2	5	1	7	7	0	0	0	0	0	26
Arson	1	0	0	0	0	0	0	0	0	0	0	0	1
Total	32	19	22	24	27	36	38	21	0	0	0	0	219

Expo Line	Jan	Feb	Mar	Apr	May	Jun	Jul	Aug	Sep	Oct	Nov	Dec	YTD
Homicide	0	0	0	0	0	0	0	0	0	0	0	0	0
Rape	0	0	0	0	0	0	0	0	0	0	0	0	0
Robbery	0	6	3	2	6	3	4	3	0	0	0	0	27
Agg Assault	0	2	1	2	1	1	4	2	0	0	0	0	13
Agg Assault on Op	0	0	0	0	0	0	0	0	0	0	0	0	0
Burglary	0	0	0	0	0	0	0	0	0	0	0	0	0
Grand Theft	4	6	0	2	3	0	2	3	0	0	0	0	20
Petty Theft	2	0	0	0	2	5	4	16	0	0	0	0	29
GTA	0	0	1	0	0	0	0	0	0	0	0	0	1
BTFV	0	0	1	0	0	0	0	1	0	0	0	0	2
Arson	0	0	0	0	0	0	0	0	0	0	0	0	0
Total	6	14	6	6	12	9	14	25	0	0	0	0	92

Red Line	Jan	Feb	Mar	Apr	May	Jun	Jul	Aug	Sep	Oct	Nov	Dec	YTD
Homicide	0	0	0	0	0	0	0	0	0	0	0	0	0
Rape	1	0	0	0	0	0	0	0	0	0	0	0	1
Robbery	6	4	2	5	3	3	5	7	0	0	0	0	35
Agg Assault	4	8	2	3	4	7	9	2	0	0	0	0	39
Agg Assault on Op	0	0	0	0	0	0	0	0	0	0	0	0	0
Burglary	0	0	0	0	0	0	0	0	0	0	0	0	0
Grand Theft	2	3	3	5	4	2	5	4	0	0	0	0	28
Petty Theft	6	5	3	10	2	10	4	1	0	0	0	0	41
GTA	1	0	1	0	0	2	0	1	0	0	0	0	5
BTFV	0	0	0	0	0	0	1	0	0	0	0	0	1
Arson	0	0	0	0	0	0	0	0	0	0	0	0	0
Total	20	20	11	23	13	24	24	15	0	0	0	0	150

Gold Line	Jan	Feb	Mar	Apr	May	Jun	Jul	Aug	Sep	Oct	Nov	Dec	YTD
Homicide	0	0	0	0	0	0	0	0	0	0	0	0	0
Rape	0	0	0	0	0	0	0	0	0	0	0	0	0
Robbery	1	1	0	1	0	0	0	1	0	0	0	0	4
Agg Assault	2	0	0	0	0	1	3	0	0	0	0	0	6
Agg Assault on Op	0	0	0	0	0	0	0	0	0	0	0	0	0
Burglary	0	0	0	0	0	1	0	0	0	0	0	0	1
Grand Theft	1	0	0	1	1	1	0	0	0	0	0	0	4
Petty Theft	1	0	4	3	2	4	2	2	0	0	0	0	18
GTA	0	0	1	1	2	0	0	0	0	0	0	0	4
BTFV	5	0	9	4	3	2	1	1	0	0	0	0	25
Arson	0	0	0	0	0	0	0	1	0	0	0	0	1
Total	10	1	14	10	8	9	6	5	0	0	0	0	63

* Part 1 Crimes are calcuated in accordance with the FBI Uniform Crime Report standards. Homicides, Rapes, and Aggravated Assaults are counted by the number of victims.

Part 1 Crimes by Month - Bus

0	lan	Esh	Max	A	Maria			A	C	0.4	Maria	Dee	VTD
Orange Line	Jan 0	Feb 0	Mar 0	Apr 0	May 0	Jun	Jul	Aug 0	Sep 0	0 0	Nov 0	Dec 0	YTD
Homicide	0	0	0	0	0	0	0	0	0	0	0	0	0
Rape													0
Robbery	1	0	0	0	1	1	0	0	0	0	0	0	3
Agg Assault	0	0	1	1	3	3	1	3	0	0	0	0	12
Agg Assault on Op	0	0	0	0	0	0	0	0	0	0	0	0	0
Burglary	0	0	0	0	0	0	0	0	0	0	0	0	0
Grand Theft	1	0	0	1	0	0	0	0	0	0	0	0	2
Petty Theft	1	2	1	0	1	4	0	1	0	0	0	0	10
GTA	0	0	1	1	0	1	0	1	0	0	0	0	4
BTFV	0	0	0	0	0	0	0	1	0	0	0	0	1
Arson	0	0	0	0	0	0	0	0	0	0	0	0	0
Total	3	2	3	3	5	9	1	6	0	0	0	0	32
			_		_								
Silver Line	Jan	Feb	Mar	Apr	May	Jun	Jul	Aug	Sep	Oct	Nov	Dec	YTD
Homicide	0	0	0	0	0	0	0	0	0	0	0	0	0
Rape	0	0	0	0	0	0	0	0	0	0	0	0	0
Robbery	2	1	0	1	0	0	0	0	0	0	0	0	4
Agg Assault	1	0	0	1	0	0	0	0	0	0	0	0	2
Agg Assault on Op	0	0	0	0	0	0	0	0	0	0	0	0	0
Burglary	0	0	0	0	0	0	0	0	0	0	0	0	0
Grand Theft	0	0	0	1	0	0	0	0	0	0	0	0	1
Petty Theft	0	0	0	0	0	0	0	0	0	0	0	0	0
GTA	0	0	0	0	0	0	0	0	0	0	0	0	0
BTFV	0	0	0	0	0	0	0	0	0	0	0	0	0
Arson	0	0	0	0	0	0	0	0	0	0	0	0	0
Total	3	1	0	3	0	0	0	0	0	0	0	0	7
		· · ·											لنــــــا
South Bus	Jan	Feb	Mar	Apr	May	Jun	Jul	Aug	Sep	Oct	Nov	Dec	YTD
Homicide	0	0	0	0	0	0	0	0	0	0	0	0	0
Rape	0	0	0	0	0	0	0	0	0	0	0	0	0
Robbery	4	4	1	2	1	3	4	2	0	0	0	0	21
Agg Assault	2	3	3	0	1	1	1	3	0	0	0	0	14
Agg Assault on Op	0	0	0	0	1	0	0	1	0	0	0	0	2
Burglary	0	0	0	0	0	0	0	0	0	0	0	0	0
Grand Theft	1	2	6	2	1	2	2	0	0	0	0	0	16
Petty Theft	5	0	4	2	6	0	1	2	0	0	<u> </u>	0	20
GTA	2	0	0	0	0	0	0	0	0	0	0	0	
BTFV	1	1	1	1	1	0	1	0	0	0	0	0	2
Arson	0	0	0	0	0	1	0	0	0	0	0	0	1
Total	15	10	15	7	11	7	9	8	0	0	0	0	82
Total	15	10	15	'		'	3	0	0	0	0	0	02
North Bus	Jan	Feb	Mar	Apr	May	.lun	Jul	Αυσ	Sen	Oct	Nov	Dec	YTD
North Bus Homicide	Jan 0	Feb 0	Mar 0	Apr 0	May 0	Jun 0	Jul 0	Aug 0	Sep 0	Oct 0	Nov	Dec 0	YTD
Homicide	0	0	0	0	0	0	0	0	0	0	0	0	0
Homicide Rape	0	0	0	0	0	0	0	0	0	0	0	0	0
Homicide Rape Robbery	0 0 6	0 0 5	0 0 3	0 0 1	0 0 5	0 2 1	0 0 7	0 0 3	0 0 0	0 0 0	0 0 0	0 0 0	0 2 31
Homicide Rape Robbery Agg Assault	0 0 6 6	0 0 5 7	0 0 3 5	0 0 1 8	0 0 5 5	0 2 1 9	0 0 7 3	0 0 3 5	0 0 0 0	0 0 0 0	0 0 0 0	0 0 0 0	0 2 31 48
Homicide Rape Robbery Agg Assault Agg Assault on Op	0 0 6 6 0	0 0 5 7 1	0 0 3 5 1	0 0 1 8 0	0 0 5 5 0	0 2 1 9 1	0 0 7 3 0	0 0 3 5 1	0 0 0 0	0 0 0 0	0 0 0 0	0 0 0 0	0 2 31 48 4
Homicide Rape Robbery Agg Assault Agg Assault on Op Burglary	0 0 6 0 0	0 0 5 7 1 0	0 0 3 5 1 2	0 0 1 8 0 0	0 0 5 5 0 0	0 2 1 9 1 0	0 0 7 3 0 0	0 0 3 5 1 0	0 0 0 0 0	0 0 0 0 0	0 0 0 0 0	0 0 0 0 0	0 2 31 48 4 2
Homicide Rape Robbery Agg Assault Agg Assault on Op Burglary Grand Theft	0 0 6 0 0 14	0 0 5 7 1 0 9	0 0 3 5 1 2 6	0 0 1 8 0 0 9	0 0 5 5 0 0 5	0 2 1 9 1 0 7	0 0 7 3 0 0 8	0 0 3 5 1 0 1	0 0 0 0 0 0	0 0 0 0 0 0	0 0 0 0 0 0	0 0 0 0 0 0	0 2 31 48 4 2 59
Homicide Rape Robbery Agg Assault Agg Assault on Op Burgjary Grand Theft Petty Theft	0 6 6 0 0 14 5	0 0 5 7 1 0 9 11	0 0 3 5 1 2 6 10	0 0 1 8 0 0 9 5	0 5 5 0 0 5 4	0 2 1 9 1 0 7 6	0 7 3 0 0 8 7	0 0 3 5 1 0 1 3	0 0 0 0 0 0 0 0	0 0 0 0 0 0 0 0	0 0 0 0 0 0 0 0	0 0 0 0 0 0 0 0	0 2 31 48 4 2 59 51
Homicide Rape Robbery Agg Assault Agg Assault on Op Burglary Grand Theft Petty Theft GTA	0 0 6 0 0 14 5 0	0 5 7 1 0 9 11 1	0 0 3 5 1 2 6 10 0	0 0 1 8 0 0 9 5 0	0 5 5 0 0 5 4 0	0 2 1 9 1 0 7 6 1	0 0 7 3 0 0 8 7 0	0 0 3 5 1 0 1 3 1	0 0 0 0 0 0 0 0 0	0 0 0 0 0 0 0 0 0	0 0 0 0 0 0 0 0 0 0	0 0 0 0 0 0 0 0 0	0 2 31 48 4 2 59 51 3
Homicide Rape Robbery Agg Assault Agg Assault on Op Burglary Grand Theft Petty Theft GTA BTFV	0 0 6 0 0 14 5 0 0 0	0 0 5 7 1 0 9 11 1 1	0 0 3 5 1 2 6 10 0 3	0 0 1 8 0 0 9 5 0 0	0 0 5 0 0 5 4 0 0	0 2 1 9 1 0 7 6 1 0	0 0 7 3 0 0 8 7 0 0	0 0 3 5 1 0 1 3 1 0	0 0 0 0 0 0 0 0 0 0	0 0 0 0 0 0 0 0 0 0	0 0 0 0 0 0 0 0 0 0	0 0 0 0 0 0 0 0 0 0	0 2 31 48 4 2 59 51 3 3 4
Homicide Rape Robbery Agg Assault Agg Assault on Op Burglary Grand Theft Petty Theft GTA BTFV Arson	0 0 6 0 0 14 5 0 0 0 0 0	0 0 5 7 1 0 9 11 1 1 0	0 0 3 5 1 2 6 10 0 3 1	0 0 1 8 0 0 9 5 0 0 0 0	0 5 5 0 0 5 4 0 0 0 0	0 2 1 9 1 0 7 6 1 0 0	0 7 3 0 0 8 7 0 0 0 0	0 0 3 5 1 0 1 3 1 0 0	0 0 0 0 0 0 0 0 0 0 0 0	0 0 0 0 0 0 0 0 0 0 0 0	0 0 0 0 0 0 0 0 0 0 0 0	0 0 0 0 0 0 0 0 0 0 0 0	0 2 31 48 4 2 59 51 3 3 4 1
Homicide Rape Robbery Agg Assault Agg Assault on Op Burglary Grand Theft Petty Theft GTA BTFV	0 0 6 0 0 14 5 0 0 0	0 0 5 7 1 0 9 11 1 1	0 0 3 5 1 2 6 10 0 3	0 0 1 8 0 0 9 5 0 0	0 0 5 0 0 5 4 0 0	0 2 1 9 1 0 7 6 1 0	0 0 7 3 0 0 8 7 0 0	0 0 3 5 1 0 1 3 1 0	0 0 0 0 0 0 0 0 0 0	0 0 0 0 0 0 0 0 0 0	0 0 0 0 0 0 0 0 0 0	0 0 0 0 0 0 0 0 0 0	0 2 31 48 4 2 59 51 3 3 4
Homicide Rape Robbery Agg Assault Agg Assault on Op Burglary Grand Theft Petty Theft GTA BTFV Arson Total	0 0 6 0 0 14 5 0 0 0 31	0 0 5 7 1 0 9 11 1 1 0 35	0 0 3 5 1 2 6 10 0 3 3 1 31	0 0 1 8 0 0 9 5 0 0 0 0 23	0 0 5 0 0 5 4 0 0 0 0 19	0 2 1 9 1 0 7 6 1 0 0 27	0 0 7 3 0 0 8 7 0 0 0 0 25	0 0 3 5 1 0 1 3 1 0 0 0 14	0 0 0 0 0 0 0 0 0 0 0 0 0 0	0 0 0 0 0 0 0 0 0 0 0 0 0 0 0	0 0 0 0 0 0 0 0 0 0 0 0 0 0 0	0 0 0 0 0 0 0 0 0 0 0 0 0	0 2 31 48 4 2 59 51 3 3 4 4 1 205
Homicide Rape Robbery Agg Assault Agg Assault on Op Burglary Grand Theft Petty Theft GTA BTFV Arson	0 0 6 0 0 14 5 0 0 0 0 0	0 0 5 7 1 0 9 11 1 1 0	0 0 3 5 1 2 6 10 0 3 1	0 0 1 8 0 0 9 5 0 0 0 0	0 5 5 0 0 5 4 0 0 0 0	0 2 1 9 1 0 7 6 1 0 0	0 7 3 0 0 8 7 0 0 0 0	0 0 3 5 1 0 1 3 1 0 0	0 0 0 0 0 0 0 0 0 0 0 0	0 0 0 0 0 0 0 0 0 0 0 0	0 0 0 0 0 0 0 0 0 0 0 0	0 0 0 0 0 0 0 0 0 0 0 0	0 2 31 48 4 2 59 51 3 3 4 1
Homicide Rape Robbery Agg Assault Agg Assault on Op Burglary Grand Theft Petty Theft GTA BTFV Arson Total Union Station Homicide	0 0 6 0 0 14 5 0 0 0 31 Jan	0 0 5 7 1 0 9 11 1 1 0 35 Feb	0 0 3 5 1 2 6 10 0 3 1 31 31 Mar 0	0 0 1 8 0 0 9 5 0 0 0 0 23 Apr 0	0 0 5 0 0 5 4 0 0 0 0 19 May	0 2 1 9 1 0 7 6 1 0 27 27 Jun	0 0 7 3 0 0 8 7 0 0 0 0 25 Jul 0	0 0 3 5 1 0 1 3 1 0 0 0 14 Aug 0	0 0 0 0 0 0 0 0 0 0 0 0 0 0 0 0 0 0	0 0 0 0 0 0 0 0 0 0 0 0 0 0 0 0 0	0 0 0 0 0 0 0 0 0 0 0 0 0 0 0 0 0 0	0 0 0 0 0 0 0 0 0 0 0 0 0 0 0 0 0 0 0	0 2 31 48 4 2 59 51 3 4 1 205 YTD 0
Homicide Rape Robbery Agg Assault Agg Assault on Op Burglary Grand Theft Petty Theft GTA BTFV Arson Total Union Station Homicide Rape	0 0 6 6 0 0 14 5 0 0 0 31 Jan 0	0 0 5 7 1 0 9 11 1 1 1 0 35 Feb 0	0 0 3 5 1 2 6 10 0 3 3 1 31 Mar	0 0 1 8 8 0 0 9 5 0 0 0 23 Apr 0 0	0 0 5 5 0 0 5 4 0 0 0 19 May 0	0 2 1 9 1 0 7 6 1 0 0 27 Jun 0	0 0 7 3 0 0 8 7 0 0 0 25 Jul	0 0 3 5 1 0 1 3 1 0 0 0 14 Aug	0 0 0 0 0 0 0 0 0 0 0 0 0 0 0 0 0	0 0 0 0 0 0 0 0 0 0 0 0 0 0 0 0 0 0 0	0 0 0 0 0 0 0 0 0 0 0 0 0 0 0 0 0 0	0 0 0 0 0 0 0 0 0 0 0 0 0 0 0 0 0 0	0 2 31 48 4 2 59 51 3 4 1 205 YTD 0 1
Homicide Rape Robbery Agg Assault Agg Assault on Op Burglary Grand Theft Petty Theft GTA BTFV Arson Total Union Station Homicide Rape Robbery Adg Assault	0 0 6 0 0 14 5 0 0 0 31 Jan 0 0	0 0 5 7 1 0 9 11 1 1 1 0 355 Feb 0 1	0 0 3 5 1 2 6 10 0 3 3 1 31 Mar 0 0	0 0 1 8 0 0 9 5 0 0 0 0 23 Apr 0	0 0 5 5 0 0 5 4 0 0 0 0 19 May 0 0	0 2 1 9 1 0 7 6 1 0 0 27 Jun 0 0	0 0 7 3 0 0 8 7 0 0 0 0 25 Jul 0 0	0 0 3 5 1 1 0 1 3 1 0 0 0 14 Aug 0 0	0 0 0 0 0 0 0 0 0 0 0 0 0 0 0 0 0 0	0 0 0 0 0 0 0 0 0 0 0 0 0 0 0 0 0	0 0 0 0 0 0 0 0 0 0 0 0 0 0 0 0 0 0 0	0 0 0 0 0 0 0 0 0 0 0 0 0 0 0 0 0 0 0	0 2 31 48 4 2 59 51 3 4 1 205 YTD 0 1 1
Homicide Rape Robbery Agg Assault Agg Assault on Op Burglary Grand Theft Petty Theft GTA BTFV Arson Total Union Station Homicide Rape Robbery Adg Assault	0 0 6 0 0 14 5 0 0 0 31 Jan 0 0 0 0	0 0 5 7 1 0 9 9 11 1 1 1 1 0 35 Feb 0 1 1 0	0 0 3 5 1 2 6 10 0 3 1 31 31 Mar 0 0 0	0 0 1 8 0 0 9 5 5 0 0 0 0 23 2 3 2 3 0 0 0 0 0	0 0 5 5 0 0 0 5 4 0 0 0 19 19 9 May 0 0 0	0 2 1 9 1 0 7 6 1 0 0 27 27 Jun 0 0 0	0 0 7 3 0 0 8 7 0 0 0 25 5 Jul 0 0 1	0 0 3 5 1 0 1 3 3 1 0 0 14 4 Aug 0 0 0	0 0 0 0 0 0 0 0 0 0 0 0 0 0 0 0 0 0 0	0 0 0 0 0 0 0 0 0 0 0 0 0 0 0 0 0 0 0	0 0 0 0 0 0 0 0 0 0 0 0 0 0 0 0 0 0 0	0 0 0 0 0 0 0 0 0 0 0 0 0 0 0 0 0 0 0	0 2 31 48 4 2 59 51 3 4 1 205 YTD 0 1
Homicide Rape Robbery Agg Assault Agg Assault on Op Burglary Grand Theft Petty Theft GTA BTFV Arson Total Union Station Homicide Rape Robbery Agg Assault Agg Assault on Op	0 0 6 0 0 14 5 0 0 0 31 Jan 0 0 0 0 0 0 0 0 0 0 0 0 0	0 0 5 7 1 1 0 9 9 11 1 1 0 35 Feb 0 1 1 0 0 0	0 0 3 5 1 6 6 10 0 3 1 31 31 Mar 0 0 0 0 0 0	0 0 1 8 0 9 9 5 0 0 0 23 Apr 0 0 0 0 0 0 0 0 0 0	0 0 5 5 0 0 5 4 0 0 0 19 May 0 0 0 0 0 0 2 0	0 2 1 9 1 0 7 6 1 0 0 27 Jun 0 0 0 0 0 0 0	0 0 7 3 0 8 8 7 0 0 0 25 Jul 0 0 0 1 1 1 0	0 0 3 5 1 0 1 3 1 0 0 14 Aug 0 0 0 0 0 0 0 0 0	0 0 0 0 0 0 0 0 0 0 0 0 0 0 0 0 0 0 0	0 0 0 0 0 0 0 0 0 0 0 0 0 0 0 0 0 0 0	0 0 0 0 0 0 0 0 0 0 0 0 0 0 0 0 0 0 0	0 0 0 0 0 0 0 0 0 0 0 0 0 0 0 0 0 0 0	0 2 311 48 4 4 2 59 59 51 3 3 4 4 1 1 205 YTD 0 1 1 1 4 4 0
Homicide Rape Robbery Agg Assault Agg Assault on Op Burglary Grand Theft Petty Theft GTA BTFV Arson Total Union Station Homicide Rape Robbery Agg Assault Agg Assault Agg Assault on Op Burglary	0 0 6 6 0 0 14 5 0 0 0 0 31 Jan 0 0 0 1 2	0 0 5 7 1 0 9 11 1 0 35 Feb 0 1 1 0 0 1 1 0 1 1 1 0 1 1 1 1 0 1 1 1 1 0 1 1 1 1 1 1 1 1 1 1 1 1 1	0 0 3 5 1 2 6 10 0 3 1 3 1 31 31 Mar 0 0 0 0 0 0 1	0 0 1 8 0 9 5 0 0 0 0 23 0 0 0 0 0 0 0 0 0 0 0 0 0 0	0 0 5 5 0 0 5 4 0 0 0 0 19 May 0 0 0 0 0 0 0 0 0 0 0 0 0 0	0 2 1 9 1 7 6 1 0 0 27 Jun 0 0 0 0 0 0 0 0 0 0 0	0 0 7 3 0 0 8 7 0 0 0 0 25 Jul 0 0 1 1 1 0 0	0 0 3 5 1 1 0 1 1 3 1 0 0 0 1 4 Aug 0 0 0 0 0 0 0 0 0 0 0	0 0 0 0 0 0 0 0 0 0 0 0 0 0 0 0 0 0 0	0 0 0 0 0 0 0 0 0 0 0 0 0 0 0 0 0 0 0	0 0 0 0 0 0 0 0 0 0 0 0 0 0 0 0 0 0 0	0 0 0 0 0 0 0 0 0 0 0 0 0 0 0 0 0 0 0	0 2 311 48 4 2 59 51 3 3 4 1 205 YTD 0 0 1 1 1 4 0 0 4
Homicide Rape Robbery Agg Assault Agg Assault on Op Burglary Grand Theft Petty Theft GTA BTFV Arson Total Union Station Homicide Rape Robbery Agg Assault Agg Assault on Op Burglary Grand Theft	0 0 6 6 0 0 14 5 0 0 0 31 Jan 0 0 0 1 0 0 0 0 0 0 0 0 0 0 0 0 0	0 0 5 7 1 1 0 9 9 11 1 1 0 35 Feb 0 1 1 0 0 0	0 0 3 5 1 6 10 0 0 3 1 31 31 Mar 0 0 0 0 0 0 0	0 0 1 8 0 9 9 5 0 0 0 0 23 23 23 0 0 0 0 0 0 0 0 0 0 0	0 0 5 5 0 0 5 4 0 0 0 19 May 0 0 0 0 0 0 2 0	0 2 1 9 1 7 6 1 0 0 27 Jun 0 0 0 0 0 0 0 0 0 1	0 0 7 3 0 8 8 7 0 0 0 25 Jul 0 0 0 1 1 1 0	0 0 3 5 1 0 1 3 1 0 0 14 Aug 0 0 0 0 0 0 0 0 0	0 0 0 0 0 0 0 0 0 0 0 0 0 0 0 0 0 0 0	0 0 0 0 0 0 0 0 0 0 0 0 0 0 0 0 0 0 0	0 0 0 0 0 0 0 0 0 0 0 0 0 0 0 0 0 0 0	0 0 0 0 0 0 0 0 0 0 0 0 0 0 0 0 0 0 0	0 2 311 48 4 59 551 3 3 4 4 1 205 YTD 0 1 1 1 4 0 0 4 4 3
Homicide Rape Robbery Agg Assault Agg Assault on Op Burglary Grand Theft Petty Theft GTA BTFV Arson Total Union Station Homicide Rape Robbery Agg Assault Agg Assault Agg Assault on Op Burglary Grand Theft Petty Theft	0 0 6 6 0 0 14 5 0 0 0 31 Jan 0 0 0 1 0 0 1 0 0 3 3 0 0 0 0 3 1 0 0 0 0 0 0 0 0 0 0 0 0 0	0 0 5 7 1 0 9 9 11 1 1 0 35 Feb 0 1 1 0 0 0 1 1	0 0 3 5 1 6 10 0 0 3 1 31 31 Mar 0 0 0 0 0 0 0 0 0 1 1 0 2	0 0 0 1 8 0 9 9 5 0 0 0 0 2 3 Apr 0 0 0 0 0 0 0 0 0 0 0 0 0 0 0 0 0 0 0	0 0 5 5 0 0 5 5 4 0 0 0 0 0 0 0 0 0 0 0	0 2 1 9 1 7 6 1 0 0 27 Jun 0 0 0 0 0 0 0 0 0 1 2	0 0 7 3 0 8 8 7 7 0 0 0 25 Jul 0 0 0 1 1 1 0 0 0 2 1	0 0 3 5 1 1 0 1 1 3 1 0 0 0 0 0 0 0 0 0 0 0 0 0	0 0 0 0 0 0 0 0 0 0 0 0 0 0 0 0 0 0 0	0 0 0 0 0 0 0 0 0 0 0 0 0 0 0 0 0 0 0	0 0 0 0 0 0 0 0 0 0 0 0 0 0 0 0 0 0 0	0 0 0 0 0 0 0 0 0 0 0 0 0 0 0 0 0 0 0	0 2 311 48 49 59 51 3 4 4 1 205 YTD 0 1 1 1 1 4 0 4 3 3 12
Homicide Rape Robbery Agg Assault on Op Burglary Grand Theft Petty Theft GTA BTFV Arson Total Union Station Homicide Rape Robbery Agg Assault on Op Burglary Grand Theft Petty Theft GTA	0 0 6 6 0 14 5 0 0 0 31 Jan 0 0 0 1 2 0 3 0 0 0 0 0 0 0 0 0 0 0 0 0	0 0 5 7 1 0 9 11 1 0 35 Feb 0 1 0 0 1 0 0 1 0 0 1 0 0 0 1 0 0 0 0 1 0 0 0 0 0 0 0 0 0 0 0 0 0	0 0 3 5 1 2 6 10 0 3 1 31 Mar 0 0 0 0 0 0 0 1 0 0 0 0 0 0 0 0 0 0 0 0 0	0 0 1 8 0 9 5 0 0 0 0 23 Apr 0 0 0 0 0 0 0 0 0 0 0 0 0	0 0 5 5 0 0 5 4 0 0 0 0 19 May 0 0 0 0 0 0 0 0 0 0 0 0 0 0 0 0 0 0 0	0 2 1 1 9 1 7 6 1 0 0 27 Jun 0 0 0 0 0 0 0 0 0 0 0 0 0 0 0 0 0 0 0	0 0 7 3 0 0 8 7 0 0 0 25 Jul 0 0 0 0 1 1 1 0 0 2 2 1 0 0	0 0 3 5 1 1 0 1 3 1 0 0 0 1 4 Aug 0 0 0 0 0 0 0 0 0 0 0 0 1 1	0 0 0 0 0 0 0 0 0 0 0 0 0 0 0 0 0 0 0	0 0 0 0 0 0 0 0 0 0 0 0 0 0 0 0 0 0 0	0 0 0 0 0 0 0 0 0 0 0 0 0 0 0 0 0 0 0	0 0 0 0 0 0 0 0 0 0 0 0 0 0 0 0 0 0 0	0 2 311 48 4 2 59 51 3 4 1 205 YTD 0 1 1 1 1 4 0 0 1 1 1 4 4 3 3 12 1 2 1
Homicide Rape Robbery Agg Assault Agg Assault on Op Burglary Grand Theft Petty Theft GTA BTFV Arson Total Union Station Homicide Rape Robbery Agg Assault Agg Assault on Op Burglary Grand Theft Petty Theft GTA BTFV	0 0 6 6 0 14 5 0 0 0 0 31 Jan 0 0 0 0 1 0 0 0 0 0 0 0 0 0 0 0 0 0	0 0 5 7 1 0 9 11 1 1 0 35 Feb 0 1 0 0 0 1 0 0 0 1 0 0 0 0 0 0 0 0 0 0 0 0 0	0 0 3 3 5 1 6 6 10 0 3 3 1 31 31 Mar 0 0 0 0 0 0 0 0 0 0 0 0 0 0 0 0 0 0 0	0 0 1 1 8 0 9 9 5 0 0 0 0 23 23 Apr 0 0 0 0 0 0 0 0 0 0 0 0 0 0 0 0 0 0 0	0 0 5 5 0 5 4 0 0 0 19 0 0 0 0 0 0 0 0 0 0 0 0 0 0 0	0 2 1 9 1 0 7 6 1 0 0 27 Jun 0 0 0 0 0 0 0 0 0 0 0 0 0 0 0 0 0 0 0	0 0 7 3 0 8 8 7 0 0 0 25 Jul 0 0 0 1 1 1 0 0 2 1 1 0 0 0 2 1 1 0 0 0 0	0 0 3 3 5 1 1 0 1 3 1 0 0 0 0 0 0 0 0 0 0 0 0 0 0	0 0 0 0 0 0 0 0 0 0 0 0 0 0 0 0 0 0 0	0 0 0 0 0 0 0 0 0 0 0 0 0 0 0 0 0 0 0	0 0 0 0 0 0 0 0 0 0 0 0 0 0 0 0 0 0 0	0 0 0 0 0 0 0 0 0 0 0 0 0 0 0 0 0 0 0	0 2 311 48 4 59 51 3 3 4 4 1 205 YTD 0 1 1 1 4 4 0 0 1 1 1 4 4 3 3 122 1 0
Homicide Rape Robbery Agg Assault Agg Assault on Op Burglary Grand Theft Petty Theft GTA BTFV Arson Total Union Station Homicide Rape Robbery Agg Assault Agg Assault Agg Assault Crand Theft Petty Theft GTA BTFV Arson	0 0 6 6 0 14 5 0 0 0 0 31 0 0 0 0 1 0 0 0 1 0 0 0 0 0 0 0 0 0 0 0 0 0	0 0 5 7 1 0 9 9 11 1 0 35 Feb 0 1 0 0 0 1 0 0 0 0 0 0 0 0 0 0 0 0 0	0 0 3 3 5 1 6 6 10 0 3 3 1 31 31 0 0 0 0 0 0 0 0 0 0 0	0 0 0 1 8 0 9 9 5 0 0 0 0 0 0 0 0 0 0 0 0 0 0 0 0	0 0 5 5 4 0 0 5 5 4 0 0 0 0 0 0 0 0 0 0	0 2 1 9 1 7 6 1 0 0 0 27 Jun 0 0 0 0 0 0 0 0 0 0 1 1 2 0 0 0 0 0 0 0	0 0 7 3 0 8 8 7 0 0 0 0 0 25 Jul 0 0 0 1 1 1 0 0 0 2 2 1 1 0 0 0 0	0 0 3 3 5 1 1 0 1 3 1 0 0 0 0 0 0 0 0 0 0 0 0 0 0	0 0 0 0 0 0 0 0 0 0 0 0 0 0 0 0 0 0 0	0 0 0 0 0 0 0 0 0 0 0 0 0 0 0 0 0 0 0	0 0 0 0 0 0 0 0 0 0 0 0 0 0 0 0 0 0 0	0 0 0 0 0 0 0 0 0 0 0 0 0 0 0 0 0 0 0	0 2 311 48 48 4 2 59 59 51 3 4 4 1 205 YTD 0 1 1 1 1 1 4 0 0 4 4 3 12 12 1 1 0 0 1
Homicide Rape Robbery Agg Assault Agg Assault on Op Burglary Grand Theft Petty Theft GTA BTFV Arson Total Union Station Homicide Rape Robbery Agg Assault Agg Assault on Op Burglary Grand Theft Petty Theft GTA BTFV	0 0 6 6 0 14 5 0 0 0 0 31 Jan 0 0 0 0 1 0 0 0 0 0 0 0 0 0 0 0 0 0	0 0 5 7 1 0 9 11 1 1 0 35 Feb 0 1 0 0 0 1 0 0 0 1 0 0 0 0 0 0 0 0 0 0 0 0 0	0 0 3 3 5 1 6 6 10 0 3 3 1 31 31 Mar 0 0 0 0 0 0 0 0 0 0 0 0 0 0 0 0 0 0 0	0 0 1 1 8 0 9 9 5 0 0 0 0 23 23 Apr 0 0 0 0 0 0 0 0 0 0 0 0 0 0 0 0 0 0 0	0 0 5 5 0 5 4 0 0 0 0 19 May 0 0 0 0 0 0 2 0 0 0 0 0 0 0 0 0 0 0 0	0 2 1 9 1 0 7 6 1 0 0 27 Jun 0 0 0 0 0 0 0 0 0 0 0 0 0 0 0 0 0 0 0	0 0 7 3 0 8 8 7 0 0 0 25 Jul 0 0 0 1 1 1 0 0 2 1 1 0 0 0 2 1 1 0 0 0 0	0 0 3 3 5 1 1 0 1 3 1 0 0 0 0 0 0 0 0 0 0 0 0 0 0	0 0 0 0 0 0 0 0 0 0 0 0 0 0 0 0 0 0 0	0 0 0 0 0 0 0 0 0 0 0 0 0 0 0 0 0 0 0	0 0 0 0 0 0 0 0 0 0 0 0 0 0 0 0 0 0 0	0 0 0 0 0 0 0 0 0 0 0 0 0 0 0 0 0 0 0	0 2 311 48 4 59 51 3 3 4 4 1 205 YTD 0 1 1 1 4 4 0 0 1 1 1 4 4 3 3 122 1 0
Homicide Rape Robbery Agg Assault Agg Assault on Op Burglary Grand Theft Petty Theft GTA BTFV Arson Total Union Station Homicide Rape Robbery Agg Assault Agg Assault Agg Assault Crand Theft Petty Theft GTA BTFV Arson	0 0 6 6 0 14 5 0 0 0 0 31 0 0 0 0 1 0 0 0 1 0 0 0 0 0 0 0 0 0 0 0 0 0	0 0 5 7 1 0 9 9 11 1 0 35 Feb 0 1 0 0 0 1 0 0 0 0 0 0 0 0 0 0 0 0 0	0 0 3 3 5 1 6 6 10 0 3 3 1 31 31 0 0 0 0 0 0 0 0 0 0 0	0 0 1 1 8 0 9 9 5 0 0 0 0 23 Apr 0 0 0 0 0 0 0 0 0 0 0 0 0	0 0 5 5 4 0 0 5 5 4 0 0 0 0 0 0 0 0 0 0	0 2 1 9 1 7 6 1 0 0 0 27 Jun 0 0 0 0 0 0 0 0 0 0 1 1 2 0 0 0 0 0 0 0	0 0 7 3 0 8 8 7 0 0 0 0 0 25 Jul 0 0 0 1 1 1 0 0 0 2 2 1 1 0 0 0 0	0 0 3 3 5 1 1 0 1 3 1 0 0 0 0 0 0 0 0 0 0 0 0 0 0	0 0 0 0 0 0 0 0 0 0 0 0 0 0 0 0 0 0 0	0 0 0 0 0 0 0 0 0 0 0 0 0 0 0 0 0 0 0	0 0 0 0 0 0 0 0 0 0 0 0 0 0 0 0 0 0 0	0 0 0 0 0 0 0 0 0 0 0 0 0 0 0 0 0 0 0	0 2 311 48 48 4 2 59 59 51 3 4 4 1 205 YTD 0 1 1 1 1 1 4 0 0 4 4 3 12 12 1 1 0 0 1
Homicide Rape Robbery Agg Assault Agg Assault on Op Burglary Grand Theft Petty Theft GTA BTFV Arson Total Union Station Homicide Rape Robbery Agg Assault Agg Assault on Op Burglary Grand Theft Petty Theft GTA BTFV Arson Total	0 0 6 6 0 14 5 0 0 0 0 31 Jan 0 0 0 0 1 2 0 0 0 0 0 0 0 0 0 0 0 0 0	0 0 5 7 1 1 0 9 11 1 1 0 35 Feb 0 1 0 0 1 0 0 1 0 0 0 1 0 0 0 0 0 0 0 0 0 0 0 0 0	0 0 3 5 1 2 6 10 0 3 1 31 Mar 0 0 0 0 0 0 0 0 0 0 0 0 0	0 0 0 1 8 0 9 9 5 0 0 0 0 0 0 0 0 0 0 0 0 0 0 0 0	0 0 5 5 4 0 0 0 0 19 May 0 0 0 0 0 0 0 0 0 0 0 0 0 0 0 0 0 0 0	0 2 1 1 9 1 7 6 1 0 0 0 27 Jun 0 0 0 0 0 0 0 0 0 0 0 0 0	0 0 7 3 0 8 7 0 0 0 0 25 Jul 0 0 0 1 1 1 0 0 1 1 1 0 0 2 1 1 0 0 0 5 5	0 0 3 3 5 1 1 0 1 3 1 0 0 0 0 0 0 0 0 0 0 0 0 0 0	0 0 0 0 0 0 0 0 0 0 0 0 0 0 0 0 0 0 0	0 0 0 0 0 0 0 0 0 0 0 0 0 0 0 0 0 0 0	0 0 0 0 0 0 0 0 0 0 0 0 0 0 0 0 0 0 0	0 0 0 0 0 0 0 0 0 0 0 0 0 0 0 0 0 0 0	0 2 311 48 4 59 51 3 3 4 1 205 YTD 0 1 1 1 4 4 0 0 1 1 20 5 205 205 205 205 205 205 205 205 20
Homicide Rape Robbery Agg Assault on Op Burglary Grand Theft Petty Theft GTA BTFV Arson Total Union Station Homicide Rape Robbery Agg Assault on Op Burglary Grand Theft Petty Theft GTA BTFV Arson Total	0 0 6 6 0 14 5 0 0 0 0 31 0 0 0 0 0 0 1 0 0 0 0 0 0 0 0 0 0 0 0 0	0 0 5 7 1 0 9 9 11 1 1 0 35 Feb 0 1 0 0 1 0 0 0 0 1 0 0 0 0 1 Feb Feb Feb Feb Feb Feb Feb Feb Feb Feb Feb Feb Feb Feb Feb Feb Feb Feb Feb Feb Feb Feb Feb Feb Feb Feb Feb Feb Feb Feb Feb Feb Feb Feb Feb Feb Feb Feb Feb Feb Feb Feb Feb Feb Feb Feb Feb Feb Feb Feb Feb Feb Feb Feb Feb Feb Feb Feb Feb Feb Feb Feb Feb Feb Feb Feb Feb Feb Feb Feb Feb Feb Feb Feb Feb Feb Feb Feb Feb Feb Feb Feb Feb Feb Feb Feb Feb Feb Feb Feb Feb Feb Feb Feb Feb Feb Feb Feb Feb Feb Feb Feb Feb Feb Feb Feb Feb Feb Feb Feb Feb Feb Feb Feb Feb Feb Feb Feb Feb Feb Feb Feb Feb Feb Feb Feb Feb Feb Feb Feb Feb Feb Feb Feb Feb Feb Feb Feb Feb Feb Feb Feb Feb Feb Feb Feb Feb Feb Feb Feb Feb Feb Feb Feb Feb Feb Feb Feb Feb Feb Feb Feb Feb Feb Feb Feb Feb Feb Feb Feb Feb Feb Feb Feb Feb Feb Feb Feb Feb Feb Feb Feb Feb Feb Feb Feb Feb Feb Feb Feb Feb Feb Feb Feb Feb Feb Feb Feb Feb Feb Feb Feb Feb Feb Feb Feb Feb Feb Feb Feb Feb Feb Feb Feb Feb Feb Feb Feb Feb Feb Feb Feb Feb Feb Feb Feb Feb Feb Feb Feb Feb Feb Feb Feb Feb Feb Feb Feb Feb Feb Feb Feb Feb Feb Feb Feb Feb Feb Feb Feb Feb Feb Feb Feb Feb Feb Feb Feb Feb Feb Feb Feb Feb Feb Feb Feb Feb Feb Feb Feb Feb Feb Feb Feb Feb Feb Feb Feb Feb 	0 0 3 3 5 6 10 0 0 3 1 31 31 0 0 0 0 0 0 0 0 0 0 0	0 0 0 1 8 0 9 9 5 0 0 0 0 2 3 Apr 0 0 0 0 0 0 0 0 0 0 0 0 0 0 0 0 0 0 0	0 0 5 5 4 0 0 0 0 19 0 0 0 0 0 0 0 0 0 0 0 0 0 0	0 2 1 9 1 0 7 6 1 1 0 0 27 27 0 0 0 0 0 0 0 0 0 0 0 0 0 0 0	0 0 7 3 0 8 8 7 0 0 0 0 25 0 0 0 0 1 1 1 0 0 0 1 1 1 0 0 2 2 1 1 0 0 0 5 5	0 0 3 3 5 1 1 0 1 3 1 0 0 0 0 0 0 0 0 0 0 0 0 0 0	0 0 0 0 0 0 0 0 0 0 0 0 0 0 0 0 0 0 0	0 0 0 0 0 0 0 0 0 0 0 0 0 0 0 0 0 0 0	0 0 0 0 0 0 0 0 0 0 0 0 0 0 0 0 0 0 0	0 0 0 0 0 0 0 0 0 0 0 0 0 0 0 0 0 0 0	0 2 311 48 4 59 51 3 3 4 4 1 205 7 7 7 0 1 1 1 4 4 0 0 1 1 1 2 7 7 7 7 7 7 7 7
Homicide Rape Robbery Agg Assault on Op Burglary Grand Theft Petty Theft GTA BTFV Arson Total Union Station Homicide Rape Robbery Agg Assault Agg Assault Agg Assault Agg Assault Carad Theft Petty Theft GTA BTFV Arson Total	0 0 6 6 0 14 5 0 0 0 0 31 Jan 0 0 0 0 0 0 1 1 2 0 0 0 0 0 0 0 0 0 0 0 0 0	0 0 5 7 1 1 0 9 11 1 1 0 35 Feb 0 1 0 0 1 0 0 1 0 0 1 0 0 1 1 0 35 Feb 0 1 1 0 35 Feb 0 1 1 0 1 1 1 1 0 1 1 1 1 1 1 1 1 1 1 1 1 1	0 0 3 3 5 1 1 2 6 6 10 0 3 3 1 3 1 3 1 3 1 3 1 0 0 0 0 0 0	0 0 0 1 8 0 9 9 5 0 0 0 0 2 3 Apr 0 0 0 0 0 0 0 0 0 0 0 0 0 0 0 0 0 0 0	0 0 5 5 4 0 0 0 0 0 0 0 0 0 0 0 0 0 0 0	0 2 1 1 9 1 7 6 1 0 0 0 27 Jun 0 0 0 0 0 0 0 0 0 0 0 0 0 0 0 0 0 0 0	0 0 0 7 3 0 8 8 7 0 0 0 0 0 25 Jul 0 0 0 1 1 1 0 0 0 0 1 1 1 0 0 0 0 2 5 Jul 0 0 0 0 0 5 5 5	0 0 3 3 5 1 1 0 1 3 1 0 0 0 0 0 0 0 0 0 0 0 0 0 0	0 0 0 0 0 0 0 0 0 0 0 0 0 0 0 0 0 0 0	0 0 0 0 0 0 0 0 0 0 0 0 0 0 0 0 0 0 0	0 0 0 0 0 0 0 0 0 0 0 0 0 0 0 0 0 0 0	0 0 0 0 0 0 0 0 0 0 0 0 0 0 0 0 0 0 0	0 2 311 48 4 2 59 51 3 4 1 205 YTD 0 0 1 1 1 4 4 0 0 4 3 3 12 1 1 0 1 27 YTD
Homicide Rape Robbery Agg Assault Agg Assault on Op Burglary Grand Theft Petty Theft GTA BTFV Arson Total Union Station Homicide Rape Robbery Agg Assault on Op Burglary Grand Theft Petty Theft GTA BTFV Arson Total Total Petty Theft GTA BTFV Arson Total Rape Rape Rape Rape Robbery	0 0 6 6 0 14 5 0 0 0 0 31 Jan 0 0 0 0 1 0 0 0 0 0 0 0 0 0 0 0 0 0	0 0 5 7 1 0 9 11 1 0 35 Feb 0 1 0 0 0 1 0 0 0 1 0 0 0 1 0 0 0 1 1 0 5 Feb 0 0 1 Feb 0 0 Feb 0 0 Feb 0 0 Feb 0 0 Feb 0 0 Feb 0 0 Feb 0 0 Feb 0 0 Feb 0 0 Feb 0 0 Feb 0 0 Feb 0 0 Feb 0 0 Feb 0 0 0 Feb 0 0 0 0 0 0 0 0 0 0 0 0 0	0 0 3 3 5 1 6 6 10 0 3 1 3 1 31 0 0 0 0 0 0 0 0 0 0 0 0	0 0 1 8 0 9 5 0 0 0 2 3 Apr 0 0 0 0 0 0 0 0 0 0 0 0 0	0 0 5 5 4 0 0 0 0 0 0 0 0 0 0 0 0 0 0 0	0 2 1 9 1 0 7 6 1 0 0 27 Jun 0 0 0 0 0 0 0 0 0 0 0 0 0	0 0 7 3 0 8 8 7 0 0 0 25 Jul 0 0 0 1 1 1 0 0 2 5 Jul 0 0 0 5 5 Jul 0 0 39	0 0 3 3 5 1 1 0 1 3 1 0 0 0 0 0 0 0 0 0 0 0 0 0 0	0 0 0 0 0 0 0 0 0 0 0 0 0 0 0 0 0 0 0	0 0 0 0 0 0 0 0 0 0 0 0 0 0 0 0 0 0 0	0 0 0 0 0 0 0 0 0 0 0 0 0 0 0 0 0 0 0	0 0 0 0 0 0 0 0 0 0 0 0 0 0 0 0 0 0 0	0 2 311 48 4 59 51 3 3 4 4 1 205 YTD 0 1 1 1 4 4 0 0 1 1 1 27 YTD 1 5 5 263
Homicide Rape Robbery Agg Assault Agg Assault on Op Burglary Grand Theft Petty Theft GTA BTFV Arson Total Union Station Homicide Rape Robbery Agg Assault Agg Assault Op Burglary Grand Theft Petty Theft GTA BTFV Arson Total Diff Petty Theft GTA BTFV Arson Total Total Nobery Agg Assault Agg Assault Homicide Rape Robbery Agg Assault	0 0 6 6 0 14 5 0 0 0 0 0 0 0 0 0 0 0 0 0	0 0 5 7 1 1 0 9 11 1 1 0 35 Feb 0 1 0 0 1 0 0 1 0 0 1 0 0 1 1 0 35 Feb 0 1 1 0 35 Feb 0 1 1 0 1 1 1 0 1 1 1 1 0 1 1 1 1 0 1 1 1 1 0 1 1 1 1 0 1 1 1 1 0 1 1 1 1 0 1 1 1 0 1 1 1 0 1 1 1 0 1 1 1 0 1 1 1 0 1 1 1 0 1 1 1 0 1 1 1 0 0 1 1 0 0 1 1 0 0 1 1 0 0 0 1 1 0 0 0 1 0 0 0 1 1 0 0 0 0 1 0 0 0 0 1 0 0 0 0 1 0 0 0 0 0 0 1 0 0 0 0 1 0 0 0 0 1 0 0 0 0 1 0 0 0 0 1 0 0 0 0 1 0 0 0 1 0 0 0 0 1 0 0 0 0 1 0 0 0 0 0 0 1 0 0 0 0 0 0 0 1 0 0 0 0 0 0 0 0 0 0 0 0 0	0 0 3 3 5 1 1 2 6 6 10 0 3 3 1 3 1 3 1 3 1 3 1 0 0 0 0 0 0	0 0 1 1 8 0 9 9 5 0 0 0 0 2 3 Apr 0 0 0 0 0 0 0 0 0 0 0 0 0 0 0 0 0 0 0	0 0 5 5 4 0 0 0 0 0 0 0 0 0 0 0 0 0 0 0	0 2 1 1 9 1 7 6 1 0 0 0 27 Jun 0 0 0 0 0 0 0 0 0 0 0 0 0 0 0 0 0 0 0	0 0 0 7 3 0 8 8 7 0 0 0 0 0 25 Jul 0 0 0 1 1 1 0 0 0 0 1 1 1 0 0 0 0 2 5 Jul 0 0 0 0 0 5 5 5	0 0 3 3 5 1 1 0 1 3 1 0 0 0 0 0 0 0 0 0 0 0 0 0 0	0 0 0 0 0 0 0 0 0 0 0 0 0 0 0 0 0 0 0	0 0 0 0 0 0 0 0 0 0 0 0 0 0 0 0 0 0 0	0 0 0 0 0 0 0 0 0 0 0 0 0 0 0 0 0 0 0	0 0 0 0 0 0 0 0 0 0 0 0 0 0 0 0 0 0 0	0 2 311 48 4 2 59 51 3 3 4 4 1 205 YTD 0 1 1 1 4 4 0 0 1 1 1 4 4 0 0 1 1 1 2 7 7 YTD 7 7 7 7 7 7 7 7 7 7 7 7 7 7 7 7 7 7 7
Homicide Rape Robbery Agg Assault on Op Burglary Grand Theft Petty Theft GTA BTFV Arson Total Union Station Homicide Rape Robbery Agg Assault Agg Assault Durglary Grand Theft Petty Theft GTA BTFV Arson Total Direct Robbery Agg Assault Agg Assault	0 0 0 14 5 0 0 0 0 0 0 0 0 0 0 0 0 0	0 0 5 7 1 0 9 9 11 1 1 0 35 Feb 0 1 0 0 1 0 0 0 1 0 0 0 1 0 0 0 1 0 0 1 0 5 5 5 5 5 5 5 5 5 5 5 5 5	0 0 3 3 5 1 2 6 6 10 0 3 1 1 31	0 0 0 1 8 0 9 9 5 0 0 0 0 0 0 0 0 0 0 0 0 0	0 0 5 5 4 0 0 5 5 4 0 0 0 0 0 0 0 0 0 0	0 2 1 9 1 7 6 1 0 0 27 Jun 0 0 0 0 0 0 0 0 0 0 0 0 0	0 0 7 3 0 8 8 7 0 0 0 0 25 0 0 0 0 0 1 1 1 0 0 0 1 1 1 0 0 0 0 5 5 9 31	0 0 3 3 5 1 1 0 1 3 1 0 0 0 0 0 0 0 0 0 0 0 0 0 0	0 0 0 0 0 0 0 0 0 0 0 0 0 0 0 0 0 0 0	0 0 0 0 0 0 0 0 0 0 0 0 0 0 0 0 0 0 0	0 0 0 0 0 0 0 0 0 0 0 0 0 0 0 0 0 0 0	0 0 0 0 0 0 0 0 0 0 0 0 0 0 0 0 0 0 0	0 2 311 48 4 59 51 3 3 4 4 1 205 YTD 0 1 1 1 4 4 0 0 1 1 1 27 YTD 1 5 5 263
Homicide Rape Robbery Agg Assault Agg Assault on Op Burglary Grand Theft Petty Theft GTA BTFV Arson Total Union Station Homicide Rape Robbery Agg Assault Agg Assault on Op Burglary Grand Theft Petty Theft GTA BTFV Arson Total Total Notal Petty Agg Assault Agg Assault Agg Assault Rape Robbery Agg Assault Agg Assault Homicide Rape Robbery Agg Assault Agg Assault on Op Burglary	0 0 0 6 6 0 0 14 5 0 0 0 0 0 31 0 0 0 0 0 1 0 0 0 0 0 0 0 0 0 0 0 0 0	0 0 5 7 1 0 9 9 11 1 1 0 35 Feb 0 1 0 0 0 1 0 0 0 0 1 1 0 Seb Seb Seb Seb Seb Seb Seb Seb Seb Seb Seb Seb Seb Seb Seb Seb Seb Seb Seb Seb Seb Seb Seb Seb Seb Seb Seb Seb Seb Seb Seb Seb Seb Seb Seb Seb Seb Seb Seb Seb Seb Seb Seb Seb Seb Seb Seb Seb Seb Seb Seb Seb Seb Seb Seb Seb Seb Seb Seb Seb Seb Seb Seb Seb Seb Seb Seb Seb Seb Seb Seb Seb Seb Seb Seb Seb Seb Seb Seb Seb Seb Seb Seb Seb Seb Seb Seb Seb Seb Seb Seb Seb Seb Seb Seb Seb Seb Seb Seb Seb Seb Seb Seb Seb Seb Seb Seb Seb Seb Seb Seb Seb Seb Seb Seb Seb Seb Seb Seb Seb Seb Seb Seb Seb Seb Seb Seb Seb Seb Seb Seb Seb Seb Seb Seb Seb Seb Seb Seb Seb Seb Seb Seb Seb Seb Seb Seb Seb Seb Seb Seb Seb Seb Seb Seb Seb Seb Seb Seb Seb Seb Seb Seb Seb Seb Seb Seb Seb Seb Seb Seb Seb Seb Seb Seb Seb Seb Seb Seb Seb Seb Seb Seb Seb Seb Seb Seb Seb Seb Seb Seb Seb Seb Seb Seb Seb Seb Seb Seb Seb Seb Seb Seb Seb Seb Seb Seb Seb Seb Seb Seb Seb Seb Seb Seb Seb Seb Seb Seb Seb Seb Seb Seb Seb Seb Seb Seb Seb Seb Seb Seb Seb Seb Seb Seb Seb Seb Seb Seb Seb Seb Seb Seb Seb Seb Seb Seb Seb Seb Seb Seb Seb Seb Seb Seb Seb Seb Seb Seb Seb Seb Seb Seb Seb Seb Seb Seb Seb Seb Seb Seb Seb Seb Seb Seb Seb Seb Seb Seb Seb	0 0 3 3 5 1 2 6 10 0 3 1 31 Mar 0 0 0 0 0 0 0 0 0 0 0 0 0	0 0 0 1 1 8 0 9 9 5 0 0 0 23 Apr 0 0 0 0 0 0 0 0 0 0 0 0 0	0 0 5 5 4 0 0 0 0 19 0 0 0 0 0 0 0 0 0 0 0 0 0 0	0 2 1 9 1 0 7 6 1 0 0 0 27 Jun 0 0 0 0 0 0 0 0 0 0 0 0 0	0 0 7 3 0 8 8 7 0 0 0 25 9 0 0 0 25 9 0 0 1 1 1 0 0 0 1 1 1 0 0 0 2 5 9 9 1 0 0 0 39 31 0 0 0 0 0 0 0 0 0 0 0 0 0 0 0 0 0 0	0 0 3 3 5 1 1 0 1 3 1 0 0 0 0 0 0 0 0 0 0 0 0 0 0	0 0 0 0 0 0 0 0 0 0 0 0 0 0 0 0 0 0 0	0 0 0 0 0 0 0 0 0 0 0 0 0 0 0 0 0 0 0	0 0 0 0 0 0 0 0 0 0 0 0 0 0 0 0 0 0 0	0 0 0 0 0 0 0 0 0 0 0 0 0 0 0 0 0 0 0	0 2 311 48 4 2 59 5 5 1 205 YTD 0 1 1 1 4 4 0 0 1 1 1 205 YTD 0 0 1 1 1 1 205 YTD 0 0 1 1 1 1 205 YTD 0 0 1 1 1 205 YTD 0 0 1 1 1 205 YTD 0 0 1 1 205 YTD 0 0 1 1 1 205 YTD 0 0 1 1 1 205 YTD 0 0 1 1 1 205 YTD 0 0 1 1 1 205 YTD 0 0 0 1 1 1 205 YTD 0 0 0 1 1 1 205 YTD 0 0 0 1 1 1 205 YTD 0 0 0 1 1 1 205 YTD 0 0 0 1 1 1 205 YTD 0 0 0 0 1 1 1 205 YTD 0 0 0 0 1 1 1 1 205 YTD 0 0 0 0 1 1 1 1 205 YTD 0 0 0 0 1 1 1 1 205 YTD 0 0 0 0 1 1 1 1 205 YTD 0 0 0 0 0 1 1 1 1 205 YTD 0 0 0 0 0 1 1 1 1 205 YTD 0 0 0 0 0 0 0 0 0 0 0 0 0 0 0 0 0 0 0
Homicide Rape Robbery Agg Assault Agg Assault on Op Burglary Grand Theft Petty Theft GTA BTFV Arson Total Union Station Homicide Rape Robbery Agg Assault Agg Assault on Op Burglary Grand Theft Petty Theft GTA BTFV Arson Total Total Union Station Homicide Rape Rape Rape Rape Rape Rape Grand Theft GTA GTA BTFV Arson Total GTA BTFV Arson Total GTA GTA GTA BTFV Arson Total GTA GTA GTA GTA GTA GTA BTFV Arson Total GTA GTA GTA GTA GTA GTA GTA BTFV Arson Total GTA GTA GTA GTA GTA GTA GTA GTA GTA GTA	0 0 0 6 6 0 0 14 5 0 0 0 0 0 0 0 0 0 0 1 0 0 0 0 0 0 0 0 0 0 0 0 0	0 0 5 7 1 0 9 9 11 1 1 0 35 Feb 0 1 0 0 0 1 0 0 0 0 1 0 0 0 1 1 0 S S S S S S S S	0 0 3 3 5 1 2 6 10 0 3 1 31 Mar 0 0 0 0 0 0 0 0 0 0 0 0 0	0 0 0 1 1 8 0 9 9 5 0 0 0 2 3 Apr 0 0 0 0 0 0 0 0 0 0 0 0 0	0 0 5 5 4 0 0 0 0 0 0 0 0 0 0 0 0 0 0 0	0 2 1 9 1 0 7 6 1 0 0 27 Jun 0 0 0 0 0 0 0 0 0 0 0 0 0	0 0 7 3 0 8 8 7 0 0 0 25 0 0 0 25 0 0 0 1 1 1 0 0 0 2 1 1 0 0 0 5 5 7 0 0 0 0 1 1 1 0 0 0 2 5 7 7 0 0 0 0 0 0 0 0 0 0 0 0 0 0 0 0 0	0 0 0 3 3 5 1 1 0 1 3 1 0 0 0 0 0 0 0 0 0 0 0 0 0 0	0 0 0 0 0 0 0 0 0 0 0 0 0 0 0 0 0 0 0	0 0 0 0 0 0 0 0 0 0 0 0 0 0 0 0 0 0 0	0 0 0 0 0 0 0 0 0 0 0 0 0 0 0 0 0 0 0	0 0 0 0 0 0 0 0 0 0 0 0 0 0 0 0 0 0 0	0 2 311 48 4 4 2 59 51 3 3 4 4 1 205 YTD 0 1 1 1 4 4 0 0 1 1 1 4 4 0 0 1 1 1 227 YTD 777 YTD 777 777 205
Homicide Rape Robbery Agg Assault on Op Burglary Grand Theft Petty Theft GTA BTFV Arson Total Union Station Homicide Rape Robbery Agg Assault on Op Burglary Grand Theft Petty Theft GTA BTFV Arson Total Diffe Rape Robbery Agg Assault on Op Burglary Grand Theft Rape Robbery Agg Assault on Op Burglary Grand Theft Petty Theft	0 0 0 14 5 0 0 0 0 0 0 0 0 0 0 0 0 0	0 0 5 7 1 1 0 9 11 1 1 0 35 Feb 0 1 1 0 0 1 1 0 0 1 1 0 0 1 1 0 5 Feb 0 1 1 Feb 0 1 1 Feb 0 0 1 1 Feb 0 0 1 Feb 0 0 1 1 Feb 0 0 1 1 Feb 0 0 1 1 Feb 0 0 1 1 Feb 0 0 1 1 1 0 0 0 1 1 1 0 0 0 1 1 1 0 0 0 0 1 1 0 0 0 0 1 1 0 0 0 0 1 1 0 0 0 0 1 1 0 0 0 0 1 1 0 0 0 0 0 1 1 0 0 0 0 0 1 1 0 0 0 0 0 1 1 0 0 0 0 0 0 0 0 1 1 0 0 0 0 0 0 1 1 0 0 0 0 0 0 0 1 1 0 0 0 0 0 0 1 1 0 0 0 0 0 0 0 0 0 0 0 0 0	0 0 3 3 5 1 2 6 6 10 0 3 1 3 1 3 1 3 1 3 1 3 1 3 1 3 1 3	0 0 0 1 8 0 9 5 0 0 0 0 0 0 0 0 0 0 0 0 0	0 0 5 5 4 0 0 0 0 0 19 May 0 0 0 0 0 0 0 0 0 0 0 0 0 0 0 0 0 0 0	0 2 1 9 1 0 7 6 1 0 0 0 27 Jun 0 0 0 0 0 0 0 0 0 0 0 0 0	0 0 7 3 0 8 7 0 0 0 25 9 0 0 0 0 0 1 1 1 0 0 0 0 1 1 1 0 0 0 0	0 0 0 3 3 5 1 1 0 0 0 1 4 0 0 0 0 0 0 0 0 0 0 0 0 0	0 0 0 0 0 0 0 0 0 0 0 0 0 0 0 0 0 0 0	0 0 0 0 0 0 0 0 0 0 0 0 0 0 0 0 0 0 0	0 0 0 0 0 0 0 0 0 0 0 0 0 0 0 0 0 0 0	0 0 0 0 0 0 0 0 0 0 0 0 0 0 0 0 0 0 0	0 2 311 48 4 2 59 51 205 YTD 0 1 1 4 0 0 1 1 4 0 1 1 205 YTD 1 5 263 203 205 205 205 205 205 205 205 205
Homicide Rape Robbery Agg Assault Agg Assault on Op Burglary Grand Theft Petty Theft GTA BTFV Arson Total Union Station Homicide Rape Robbery Agg Assault Agg Assault on Op Burglary Grand Theft Petty Theft GTA BTFV Arson Total Total Total Petty Theft Gg Assault Agg Assault on Op Burglary Grand Theft Patty Theft GTA Agg Assault on Op Burglary Grand Theft Petty Theft GTA GTA GTA GTA GTA GTA GTA GTA GTA GTA	0 0 0 6 6 0 0 14 5 0 0 0 0 0 0 0 0 0 0 0 0 0	0 0 5 7 1 0 9 9 11 1 0 35 Feb 0 1 0 0 0 1 0 0 0 1 0 0 0 1 0 0 0 1 0 0 0 1 1 0 35 Feb 0 0 1 1 0 0 0 0 1 1 0 0 0 0 0 0 0 0 0 0 0 0 0	0 0 3 3 5 1 2 6 6 10 0 3 3 1 3 1 3 1 3 1 3 1 0 0 0 0 0 0	0 0 0 1 8 0 9 9 5 0 0 0 0 2 3 Apr 0 0 0 0 0 0 0 0 0 0 0 0 0 0 0 0 0 0 0	0 0 5 5 4 0 0 0 0 19 9 0 0 0 0 0 0 0 0 0 0 0 0 0	0 2 1 9 1 0 7 6 1 0 0 0 27 Jun 0 0 0 0 0 0 0 0 0 0 0 0 0	0 0 0 7 3 0 8 8 7 0 0 0 0 2 5 9 0 0 1 1 1 0 0 0 1 1 1 0 0 0 2 1 1 0 0 0 5 5 5 5 5 5 9 0 0 0 0 0 0 2 5 9 9 39 30 0 0 0 0 0 0 0 0 0 0 0 0 0 0 0	0 0 3 3 5 1 1 0 1 3 1 0 0 0 0 0 0 0 0 0 0 0 0 0 0	0 0 0 0 0 0 0 0 0 0 0 0 0 0 0 0 0 0 0	0 0 0 0 0 0 0 0 0 0 0 0 0 0 0 0 0 0 0	0 0 0 0 0 0 0 0 0 0 0 0 0 0 0 0 0 0 0	0 0 0 0 0 0 0 0 0 0 0 0 0 0 0 0 0 0 0	0 2 311 48 4 29 59 51 205 YTD 0 1 1 0 1 1 4 4 0 1 1 205 YTD 0 1 1 1 205 YTD 0 YTD 0 YTD 1 205 YTD 0 YTD 1 2 0 YTD 0 YTD 1 2 0 YTD 0 YTD 0 YTD 1 YTD 0 YTD 0 YTD 1 YTD 0 YTD 0 YTD 0 YTD 1 YTD 0 YTD 1 YTD 1 YTD 1 YTD 1 YTD 2 X YTD 1 YTD X YTD X YTD X X X X X X X X
Homicide Rape Robbery Agg Assault Agg Assault on Op Burglary Grand Theft Petty Theft GTA BTFV Arson Total Union Station Homicide Rape Robbery Agg Assault Agg Assault on Op Burglary Grand Theft Petty Theft GTA BTFV Arson Total Total Narson Total BTFV Arson Total BTFV Arson Total BTFV Arson Total BTFV Arson Total BTFV Arson Total BTFV Arson Total BTFV Arson Total BTFV Arson Total BTFV Arson Total BTFV Arson Total BTFV Agg Assault on Op Burglary Grand Theft Petty Theft GTA BTFV Agg Assault on Op Burglary Grand Theft Petty Theft GTA BTFV	0 0 0 6 6 0 0 14 5 0 0 0 0 0 0 0 0 0 0 0 0 0	0 0 5 7 1 0 9 9 11 1 1 0 35 Feb 0 1 0 0 0 1 0 0 0 1 0 0 0 1 0 0 0 1 1 0 5 Feb 0 1 1 0 Feb 0 0 1 0 0 0 1 0 0 0 0 0 1 0 0 0 0 0 1 0 0 0 0 0 0 0 0 0 0 0 0 0	0 0 3 3 5 1 2 6 10 0 3 1 31 Mar 0 0 0 0 0 0 0 0 0 0 0 0 0	0 0 0 1 1 8 0 9 9 5 0 0 0 0 2 3 Apr 0 0 0 0 0 0 0 0 0 0 0 0 0	0 0 5 5 4 0 0 0 0 0 0 0 0 0 0 0 0 0 0 0	0 2 1 9 1 0 7 6 1 0 0 27 Jun 0 0 0 0 0 0 0 0 0 0 0 0 0	0 0 7 3 0 8 8 7 0 0 0 25 9 0 0 0 25 9 0 0 0 1 1 1 0 0 0 2 5 9 9 1 1 0 0 0 0 5 9 9 331 0 0 0 0 2 5 9 1 1 1 0 0 0 0 0 0 0 0 0 0 0 0 0 0 0 0	0 0 0 3 3 5 1 1 0 0 0 0 0 0 0 0 0 0 0 0 0 0 0 0 0	0 0 0 0 0 0 0 0 0 0 0 0 0 0 0 0 0 0 0	0 0 0 0 0 0 0 0 0 0 0 0 0 0 0 0 0 0 0	0 0 0 0 0 0 0 0 0 0 0 0 0 0 0 0 0 0 0	0 0 0 0 0 0 0 0 0 0 0 0 0 0 0 0 0 0 0	0 2 311 48 4 4 2 59 551 3 3 4 4 1 205 YTD 0 1 1 1 4 4 0 0 1 1 1 205 YTD 0 1 1 1 205 YTD 0 1 1 1 205 YTD 0 5 1 1 205 5 1 1 1 205 5 1 1 205 5 1 1 1 205 205 1 1 1 205 205 1 1 1 1 205 205 1 1 1 1 1 1 205 205 205 1 1 1 1 205 205 205 205 1 1 1 1 205 205 205 205 205 205 205 205 205 205
Homicide Rape Robbery Agg Assault Agg Assault on Op Burglary Grand Theft Petty Theft GTA BTFV Arson Total Union Station Homicide Rape Robbery Agg Assault Agg Assault on Op Burglary Grand Theft Petty Theft GTA BTFV Arson Total Total Total Petty Theft Gg Assault Agg Assault on Op Burglary Grand Theft Patty Theft GTA Agg Assault on Op Burglary Grand Theft Petty Theft GTA GTA GTA GTA GTA GTA GTA GTA GTA GTA	0 0 0 6 6 0 0 14 5 0 0 0 0 0 0 0 0 0 0 0 0 0	0 0 5 7 1 0 9 9 11 1 0 35 Feb 0 1 0 0 0 1 0 0 0 1 0 0 0 1 0 0 0 1 0 0 0 1 1 0 35 Feb 0 0 1 1 0 0 0 0 1 1 0 0 0 0 0 0 0 0 0 0 0 0 0	0 0 3 3 5 1 2 6 6 10 0 3 3 1 3 1 3 1 3 1 3 1 0 0 0 0 0 0	0 0 0 1 8 0 9 9 5 0 0 0 0 2 3 Apr 0 0 0 0 0 0 0 0 0 0 0 0 0 0 0 0 0 0 0	0 0 5 5 4 0 0 0 0 19 9 0 0 0 0 0 0 0 0 0 0 0 0 0	0 2 1 9 1 0 7 6 1 0 0 0 27 Jun 0 0 0 0 0 0 0 0 0 0 0 0 0	0 0 0 7 3 0 8 8 7 0 0 0 0 2 5 9 0 0 1 1 1 0 0 0 1 1 1 0 0 0 2 1 1 0 0 0 5 5 5 5 5 5 9 0 0 0 0 0 0 2 5 9 9 39 30 0 0 0 0 0 0 0 0 0 0 0 0 0 0 0	0 0 3 3 5 1 1 0 1 3 1 0 0 0 0 0 0 0 0 0 0 0 0 0 0	0 0 0 0 0 0 0 0 0 0 0 0 0 0 0 0 0 0 0	0 0 0 0 0 0 0 0 0 0 0 0 0 0 0 0 0 0 0	0 0 0 0 0 0 0 0 0 0 0 0 0 0 0 0 0 0 0	0 0 0 0 0 0 0 0 0 0 0 0 0 0 0 0 0 0 0	0 2 311 48 4 29 59 51 205 YTD 0 1 1 0 1 1 4 4 0 1 1 205 YTD 0 1 1 1 205 YTD 0 YTD 0 YTD 1 205 YTD 0 YTD 0 YTD 1 2 YTD 0 YTD 0 YTD 0 YTD 0 YTD 1 YTD 0 YTD 0 YTD 1 YTD 0 YTD 0 YTD 0 YTD 1 YTD 0 YTD 1 YTD 1 YTD 1 YTD 1 YTD 2 X YTD X YTD X X X X X X X X

BLUE LINE

REPORTED	CRIME		
PART 1 CRIMES	Aug	YTD	
Homicide	0	1	
Rape	0	0	Assault Victims YTD
Robbery	11	70	
Agg Assault	6	40	Domestic 10
Agg Assault on Op	0	0	Operator 5 25
Burglary	0	0	Deputy
Grand Theft	4	40	Other Non-Patron
Petty Theft	8	45	
Motor Vehicle Theft	1	15	
Burg/Theft From Vehicle	4	19	
Arson	0	0	
SUB-TOTAL	34	230	
Selected Part 2 Crimes			
Battery	4	51	Battery Victims YTD
Battery Rail Operator	0	0	4
Sex Offenses	0	11	□ Patron
Weapons	6	26	Domestic
Narcotics	14	68	Operator Deputy
Trespassing	7	56	Other Non-Patron
Vandalism	2	37	2
SUB-TOTAL	33	249	
TOTAL	67	479	

Part 1 Crimes per Station					
Station	Aug	YTD			
7th/Metro	2	14			
Pico	0	5			
Grand	1	4			
San Pedro	1	4			
Washington	1	2			
Vernon	0	6			
Slauson	2	11			
Florence	2	14			
Firestone	2	16			
103rd St	1	9			
Willowbrook	4	25			
Compton	1	13			
Artesia	1	18			
Del Amo	3	26			
Wardlow	3	11			
Willow	1	13			
РСН	6	19			
Anaheim	1	7			
5th St	0	2			
1st St	1	1			
Transit Mall	1	8			
Pacific	0	2			
Rail Yard	0	0			
Total	34	230			

300	YTD Totals		273	Part 1 Crimes -	• YTD	241.0
200	205	235				230
150						
100		50	Part :	L Crimes - 2015 8 37 30 34		_
50		0 Jan Feb	Mar Apr May	Jun Jul Aug	0 0 0 0 Sep Oct Nov	Dec
0	2011	2012	2013	2014	2015	2016

ARRESTS						
Type Aug YTD						
Felony	28	239				
Misdemeanor	86	700				
TOTAL 114 939						

CITATIONS						
Туре	Aug	YTD				
Fare Evasion Citations	553	5,019				
Other Citations	127	934				
Vehicle Code Citations	189	1,310				
TOTAL	869	7,263				

CALLS FOR SERVICE							
TYPE	Aug YTD						
	Total	Avg	Total	Avg			
Emergency	68	5.4	365	6.2			
Priority	33	102.4	2,079	14.2			
Routine	248	18.9	1,716	21.4			
Total	349	24.2	4,160	16.5			

FARE ENFORCEMENT						
Aug YTD						
Ridership	2,211,363	16,849,347				
Contacts	155,114	1,153,146				
% of Patrons Inspected	7.01	6.84				
Boardings	0	0				
Ride	701	701				
Fare Warning	0	0				

Blue Line Highlights

The Blue Line had 13 less part 1 crimes, which is a 8% decrease from the same period last year.

Part 1 crimes per 1,000,000 riders were down from the same period last year.

*5 yr average is based on the average of part 1 crimes from 2011 - 2015.

GREEN LINE

REPORTEI	D CRIME		
PART 1 CRIMES	Aug	YTD	
Homicide	0	0	
Rape	0	1	Assault Victims YTD
Robbery	11	67	
Agg Assault	6	22	Patron
Agg Assault on Op	0	0	Domestic 6
Burglary	0	0	Operator 3 13
Grand Theft	2	32	Deputy
Petty Theft	1	37	Other Non-Patron
Motor Vehicle Theft	1	33	l
Burg/Theft From Vehicle	0	26	
Arson	0	1	
SUB-TOTAL	21	219	
Selected Part 2 Crimes			
Battery	0	20	Battery Victims YTD
Battery Rail Operator	0	0	
Sex Offenses	2	3	Patron
Weapons	1	4	Domestic 3
Narcotics	1	19	Deputy 15
Trespassing	0	2	Other Non-Patron
Vandalism	3	24	
SUB-TOTAL	7	72	
TOTAL	28	291	

Station	Aug	YTD
Redondo Beach	0	3
	4	3
Douglas		-
El Segundo	0	7
Mariposa	1	4
Aviation	1	12
Hawthorne	2	14
Crenshaw	1	15
Vermont	2	23
Harbor	5	39
Avalon	2	17
Willowbrook	4	21
Long Beach	2	36
Lakewood	0	11
Norwalk	0	14
Total	21	219

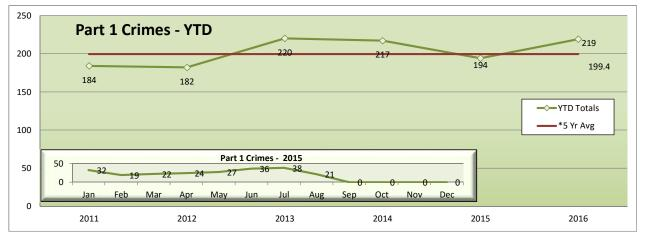
ARRESTS						
Type Aug YTD						
Felony	12	62				
Misdemeanor	25	141				
TOTAL	37	203				

CITATIONS					
Туре	Aug	YTD			
Fare Evasion Citations	53	870			
Other Citations	37	192			
Vehicle Code Citations	206	1,101			
TOTAL	296	2,163			

CALLS FOR SERVICE					
TYPE	Au	ıg	YTD		
	Total	Avg	Total	Avg	
Emergency	16	4.1	126	5.9	
Priority	83	11.7	711	11.8	
Routine	129	16.9	944	19.5	
Total	228	14.1	1781	15.5	

FARE ENFORCEMENT					
Aug YTD					
Ridership	982,710	7,491,309			
Contacts	130,074	1,049,782			
% of Patrons Inspected	13.24	14.01			
Boardings	0	0			
Ride	46	46			
Fare Warning	0	0			

<u>Green Line Highlights</u>
The Green Line had 25 more part 1 crimes, which is a 13% increase from the same period last year.
Part 1 crimes per 1,000,000 riders were up from the same period last
year.



^{*5} yr average is based on the average of part 1 crimes from 2011 - 2015.

EXPO LINE

REPORTEI	D CRIME		
PART 1 CRIMES	Aug	YTD	
Homicide	0	0	
Rape	0	0	Assault Victims YTD
Robbery	3	27	
Agg Assault	2	13	□ Patron
Agg Assault on Op	0	0	Domestic
Burglary	0	0	Operator 10
Grand Theft	3	20	Deputy
Petty Theft	16	29	Other Non-Patron
Motor Vehicle Theft	0	1	
Burg/Theft From Vehicle	1	2	
Arson	0	0	
SUB-TOTAL	25	92	
Selected Part 2 Crimes			
Battery	2	15	Battery Victims YTD
Battery Rail Operator	0	0	1
Sex Offenses	3	5	□ Patron 2
Weapons	0	0	Domestic
Narcotics	0	7	Operator Deputy 12
Trespassing	0	3	Other Non-Patron
Vandalism	1	9	2
SUB-TOTAL	6	39	
TOTAL	31	131	

Part 1 Crimes per Station			
Station	Aug	YTD	
7th/Metro	0	1	
Pico	2	4	
23rd St	1	7	
Jefferson/USC	0	4	
Expo/USC	0	0	
Expo/Vermont	0	4	
Expo/Western	1	6	
Expo/Crenshaw	1	5	
Farmdale	0	12	
La Brea	1	5	
La Cienega	4	6	
Culver City	6	21	
Palms	1	2	
Expo/Westwood	1	1	
Expo/Sepulveda	2	4	
Expo/Bundy	1	2	
26th St /Bergamot	1	2	
17th St/SMC	2	2	
D/T Santa Monica	1	4	
Total	25	92	

ARRESTS				
Туре	Aug	YTD		
Felony	4	19		
Misdemeanor 11 72				
TOTAL 15 91				

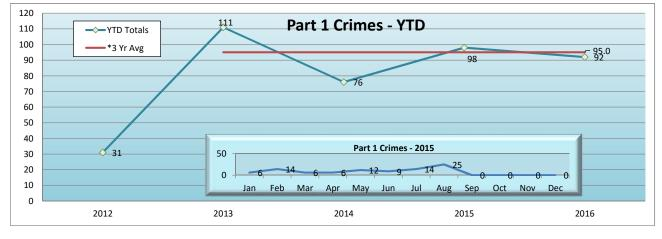
CITATIONS				
Туре	Aug	YTD		
Fare Evasion Citations	5	270		
Other Citations	1	49		
Vehicle Code Citations	18	416		
TOTAL 24 735				

CALLS FOR SERVICE					
TYPE	Αι	ıg	YTD		
	Total	Avg	Total	Avg	
Emergency	17	4.1	86	5.2	
Priority	109	11.9	756	16.7	
Routine	119	22.7	605	21.8	
Total	245	16.6	1447	16.7	

FARE ENFORCEMENT						
Aug YTD						
Ridership	1,261,597	8,167,514				
Contacts	63,285	452,762				
% of Patrons Inspected	5.02	5.54				
Boardings	0	0				
Ride	155	155				
Fare Warning	0	0				

Expo Line Highlights
The Expo Line had 6 less part 1 crime, which is a 6% decrease from the same period last year.

Part 1 crimes per 1,000,000 riders were down from the same period last year.



*Expo line opened in April 2012, so a 3 yr average from 2013 - 2015 is calculated.

DEDADTED ADME

RED LINE

REPORTEI	D CRIME		
PART 1 CRIMES	Aug	YTD	
Homicide	0	0	
Rape	0	1	Assault Victims YTD
Robbery	7	35	ASSAULT VICUITIS FID
Agg Assault	2	39	
Agg Assault on Op	0	0	Domestic 35
Burglary	0	0	Operator
Grand Theft	4	28	Deputy 31
Petty Theft	1	41	Other Non-Patron
Motor Vehicle Theft	1	5	
Burg/Theft From Vehicle	0	1	
Arson	0	0	
SUB-TOTAL	15	150	
Selected Part 2 Crimes			Dattory Victime VTD
Battery	13	89	Battery Victims YTD
Battery Rail Operator	0	0	3
Sex Offenses	4	17	Deatron
Weapons	2	7	Domestic 24
Narcotics	3	50	Operator 58
Trespassing	7	30	Other Non-Patron
Vandalism	2	19	
SUB-TOTAL	31	212	
TOTAL	46	362	

Part 1 Crimes per Station			
Station	Aug	YTD	
Union Station	0	14	
Civic Center	0	5	
Pershing Square	1	9	
7th/Metro	0	5	
Westlake	2	19	
Wilshire/Vermont	3	13	
Wilshire/Normandie	0	0	
Vermont/Beverly	2	5	
Wilshire/Western	1	9	
Vermont/Santa Monica	1	8	
Vermont/Sunset	0	4	
Hollywood/Western	1	6	
Hollywood/Vine	1	8	
Hollywood/Highland	1	10	
Universal	1	8	
North Hollywood	1	26	
Red Line Rail Yard	0	1	
Total	15	150	

ARRESTS				
Aug	YTD			
22	168			
107	650			
129	818			
	Aug 22 107			

CITATIONS			
Туре	Aug	YTD	
Fare Evasion Citations	1,687	11,346	
Other Citations	118	1,033	
Vehicle Code Citations	189	1,519	
TOTAL	1,994	13,898	

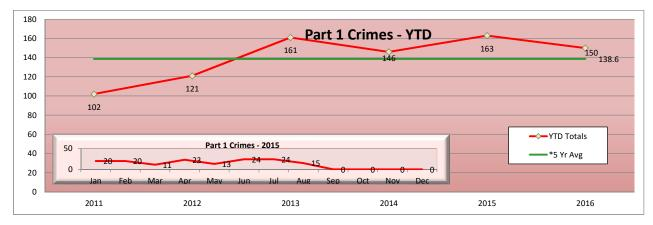
CALLS FOR SERVICE				
TYPE	A	ug	ΥT	D
	Total	Avg	Total	Avg
Emergency	31	6.5	232	6.1
Priority	247	17.5	2126	15.3
Routine	216	26.5	1625	24.5
Total	494	20.7	3983	18.5

FARE ENFORCEMENT				
	Aug	YTD		
Ridership	4,040,258	30,465,881		
Contacts	245,672	2,004,163		
% of Patrons Inspected	6.08	6.58		
Boardings	0	0		
Ride	963	963		
Fare Warning	0	0		

RED	lina	High	lights
NLD	LINE	<u>i ng n</u>	iigiits

The Red Line had 13 less part 1 crimes which is a 8% decrease from the same period last year.

Part 1 crimes per 1,000,000 riders were down compared to the same peiod last year.



*5 yr average is based on the average of part 1 crimes from 2011 - 2015.

GOLD LINE

REPORTED CRIME			
PART 1 CRIMES	Aug	YTD	-
Homicide	0	0	
Rape	0	0	
Robbery	1	4	Assault Victims YTD
Agg Assault	0	6	Assault victims ITD
Agg Assault on Op	0	0	
Burglary	0	1	Patron 2
Grand Theft	0	4	Domestic Operator
Petty Theft	2	18	Deputy 4
Motor Vehicle Theft	0	4	Other Non-Patron
Burg/Theft From Vehicle	1	25	
Arson	1	1	
SUB-TOTAL	5	63	-
Selected Part 2 Crimes			
Battery	2	28	Battery Victims YTD
Battery Rail Operator	0	0	1
Sex Offenses	1	7	Patron
Weapons	0	1	Domestic 6
Narcotics	0	8	Operator 3 18
Trespassing	0	38	Deputy
Vandalism	2	32	
SUB-TOTAL	5	444	
SUB-TUTAL	5	114	_

Part 1 Crimes p	oer Stati	on
Station	Aug	YTD
APU/Citrus College	0	2
Azusa Downtown	0	1
Irwindale	0	1
Duarte	0	1
Monrovia	0	3
Arcadia	2	4
Sierra Madre	0	3
Allen	0	4
Lake	0	1
Memorial Park	0	1
Del Mar	0	0
Fillmore	0	0
South Pasadena	0	1
Highland Park	0	1
SW Museum	0	0
Heritage Square	0	2
Lincoln Heights	0	15
Chinatown	1	3
Union Station	0	0
Little Tokyo	0	0
Pico	0	0
Mariachi	0	0
Soto	0	4
Indiana	0	5
Maravilla	0	0
East La	0	0
Atlantic	2	11
Total	5	63



*5 yr average is based on the average of part 1 crimes from 2011 - 2015.

ARRESTS					
Type Aug YTD					
Felony	3	27			
Misdemeanor 28 200					
TOTAL 31 227					

CITATIONS				
Туре	Aug	YTD		
Fare Evasion Citations	158	1,429		
Other Citations	14	155		
Vehicle Code Citations	97	918		
TOTAL 269 2,502				

CALLS FOR SERVICE					
TYPE	Au	g	۲۲	D	
	Total	Avg	Total	Avg	
Emergency	16	6.7	111	6.8	
Priority	172	16.6	1045	15.2	
Routine	131	22.2	806	23.6	
Total	319	18.4	1962	18.2	

FARE ENFORCEMENT					
Aug YTD					
Ridership	1,442,672	10,886,262			
Contacts	140,202	1,110,001			
% of Patrons Inspected	9.72	10.20			
Boardings	0	0			
Ride	0	0			
Fare Warning	0	0			

Gold Line Highlights

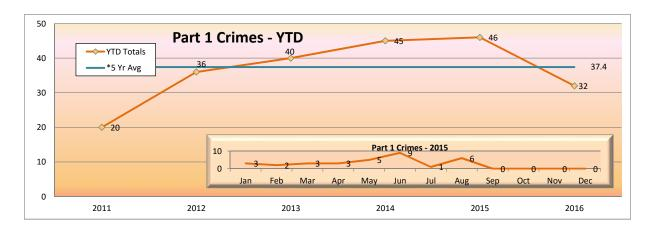
The Gold Line had 41 less part 1 crimes, which is a 39% decrease of from the same period last year.

Part 1 crimes per 1,000,000 riders were down from the same period last year.

ORANGE LINE

REPORTEI	D CRIME		
PART 1 CRIMES	Aug	YTD	
Homicide	0	0	
Rape	0	0	Assault Victims YTD
Robbery	0	3	
Agg Assault	3	12	Patron 1
Agg Assault on Op	0	0	Domestic
Burglary	0	0	Operator
Grand Theft	0	2	Deputy 11
Petty Theft	1	10	Other Non-Patron
Motor Vehicle Theft	1	4	
Burg/Theft From Vehicle	1	1	
Arson	0	0	
SUB-TOTAL	6	32	
Selected Part 2 Crimes			
Battery	0	9	Battery Victims YTD
Battery Bus Operator	1	2	
Sex Offenses	0	5	□ Patron
Weapons	0	1	Domestic 2
Narcotics	4	17	Operator 2 6
Trespassing	0	0	Deputy
Vandalism	Ó	8	Other Non-Patron
SUB-TOTAL	5	42	
TOTAL	11	74	

Part 1 Crimes	s per St	ation
Station	Aug	YTD
North Hollywood	1	5
Laurel Canyon	1	2
Valley College	0	0
Woodman	1	3
Van Nuys	0	3
Sepulveda	0	2
Woodley	0	0
Balboa	0	1
Reseda	0	1
Tampa	0	1
Pierce College	1	4
De Soto	0	0
Canoga	0	3
Warner Center	1	1
Sherman Way	0	3
Roscoe	1	1
Nordhoff	0	0
Chatsworth	0	2
Total	6	32



Aug	YTD
3	27
26	192
29	219
	3

CITATIONS			
Туре	Aug	YTD	
Fare Evasion Citations	65	1,444	
Other Citations	8	78	
Vehicle Code Citations	48	592	
TOTAL	121	2,114	

CALLS FOR SERVICE				
TYPE	A	ug	YTD	
	Total	Avg	Total	Avg
Emergency	6	10.5	45	9.2
Priority	45	15.1	415	14.3
Routine	37	32.3	228	32.2
Total	88	22.0	688	19.9

FARE ENFORCEMENT					
Aug YTD					
Ridership	636,813	5,176,787			
Contacts	67,441	559,524			
% of Patrons Inspected	10.59	10.81			
Boardings	0	57			
Ride	19	19			
Fare Warning	0	5			

	Oran	ge Line	Highli	ights
--	------	---------	--------	-------

The Orange Line had 14 less part 1 crimes, which is a 30% decrease from the same period last year.

Part 1 crimes per 1,000,000 riders were up from the same period last year.

ILVER LINE

REPORTEI	CRIME		
PART 1 CRIMES	Aug	YTD	
Homicide	0	0	
Rape	0	0	Assault Victims YTD
Robbery	0	4	
Agg Assault	0	2	□ Patron
Agg Assault on Op	0	0	Domestic
Burglary	0	0	Operator
Grand Theft	0	1	Deputy 2
Petty Theft	0	0	Other Non-Patron
Motor Vehicle Theft	0	0	
Burg/Theft From Vehicle	0	0	
Arson	0	0	
SUB-TOTAL	0	7	
Selected Part 2 Crimes			
Battery	0	2	Battery Victims YTD
Battery Bus Operator	0	0	
Sex Offenses	1	3	Patron
Weapons	0	1	Domestic 1 1
Narcotics	0	0	Operator
Trespassing	0	0	Deputy
Vandalism	0	0	Other Non-Patron
SUB-TOTAL	1	6	
TOTAL	1	13	

Part 1 Crime	s per S	Station
Station	Aug	YTD
El Monte	0	0
Cal State LA	0	0
LAC/USC	0	1
Alameda	0	0
Downtown	0	1
37th St/USC	0	0
Slauson	0	2
Manchester	0	0
Harbor Fwy	0	3
Rosecrans	0	0
Harbor/Gateway	0	0
Total	0	7

ARRESTS				
Туре	Aug	YTD		
Felony	0	3		
Misdemeanor	3	13		
TOTAL	3	16		

CITATIONS			
Туре	Aug	YTD	
Fare Evasion Citations	18	22	
Other Citations	37	209	
Vehicle Code Citations	23	224	
TOTAL	78	455	

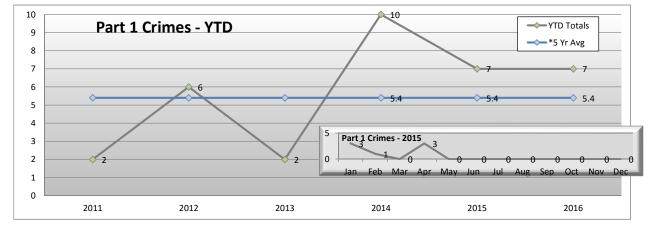
CALLS FOR SERVICE				
TYPE	Au	g	YTD	
	Total	Avg	Total	Avg
Emergency	2	0.0	9	4.7
Priority	10	13.5	84	12.4
Routine	12	27.8	79	24.0
Total	24	19.9	172	17.3

FARE ENFORCEMENT					
Aug YTD					
Ridership	378,440	3,074,105			
Contacts	11,367	50,197			
% of Patrons Inspected	3.00	1.63			
Boardings	0	468			
Ride	0	0			
Fare Warning	0	29			

Silver Line Highlights

The Silver Line had the same amount of part 1 crimes compared to the same period last year.

Part 1 crimes per 1,000,000 riders were down from the same period last year.



*5 yr average is based on the average of part 1 crimes from 2011 - 2015.

South Bus Patrol

REPORTED CRIME				Part 1 Crime	es per S	Sector
PART 1 CRIMES	Aug	YTD		Sector	Aug	YTD
Homicide	0	0		Gateway Cities	4	18
Rape	0	0	Assault Victims YTD	South Bay	4	64
Robbery	2	21	Assault victims TTD	Total	8	82
Agg Assault	3	14	1			•
Agg Assault on Op	1	2	Domestic 21			
Burglary	0	0	Operator			
Grand Theft	0	16	Deputy 12	<u></u>		
Petty Theft	2	20	Other Non-Patron		$\widehat{}$	
Motor Vehicle Theft	0	2			~~~~	1
Burg/Theft From Vehicle	0	6			1 mg	
Arson	0	1	~	5	~ ~	
SUB-TOTAL	8	82		}	Г <u></u>	520
Selected Part 2 Crimes			~	~~~~~~~~~~~~~~~~~~~~~~~~~~~~~~~~~~~~~~~		- Chang
Battery	6	20	Pattory Vistims VTD		Gateway	Cities
Battery Bus Operator	0	17	Battery Victims YTD	South B	<u>~1</u> _	
Sex Offenses	1	6	2	المر	Ĩ {	1
Weapons	1	8	Patron	ha	fatt	2
Narcotics	0	8	Domestic 18	~	rw	
Trespassing	0	1	Operator 17 Deputy			
Vandalism	1	25	Other Non-Patron			
SUB-TOTAL	9	85				
TOTAL	17	167				

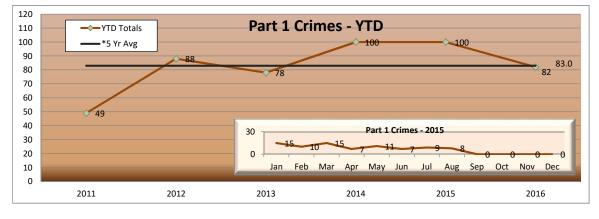
ARRESTS							
Type Aug YTD							
Felony	7	68					
Misdemeanor	8	242					
TOTAL	15	310					

CITATIONS							
Туре	Aug	YTD					
Fare Evasion Citations	16	112					
Other Citations	2	26					
7 Vehicle Code Citations	14	76					
TOTAL	32	214					

CALLS FOR SERVICE						
TYPE	Au	g	YTD			
	Total	Avg	Total	Avg		
Emergency	14	7.8	124	8.4		
Priority	131	15.8	1,277	16.3		
Routine	92	27.2	697	32.7		
Total	237	19.7	2,098	21.2		

FARE ENFORCEMENT*

*South Bus Fare Enforcement data is combined with North Bus.



The South bus Lines had 18 less part 1 crime, which is a 18% decrease from the same period last year.

*5 yr average is based on the average of part 1 crimes from 2011 - 2015.

South Bus Highlights

14

North Bus Patrol

REPORTE	D CRIME			Part 1 Crim	es per	Sector
PART 1 CRIMES	Aug	YTD		Sector	Aug	YTD
Homicide	0	0		San Gabriel	1	13
Rape	0	2		Westside	1	12
Robbery	3	31	Assault Victims YTD	San Fernando	4	20
Agg Assault	5	48	4 2	Central	8	160
Agg Assault on Op	1	4	□ Patron 1	Total	14	205
Burglary	0	2	Domestic			•
Grand Theft	1	59	Operator Deputy 45			
Petty Theft	3	51	Other Non-Patron		<u>h</u> .	
Motor Vehicle Theft	1	3		San Fernando	La S	·
Burg/Theft From Vehicle	0	4			1 m	
Arson	0	1		Westside F C	entral J	San Gabriel Valle
SUB-TOTAL	14	205				-524
Selected Part 2 Crimes			1	2	—	~~
Battery	17	122	Battery Victims YTD	$\langle \rangle$	Ľ.	لم
Battery Bus Operator	4	50	5	`	5	
Sex Offenses	3	35	Patron	5	2.000	5
Weapons	2	10	Domestic 50	m	A grand	~
Narcotics	0	20	Operator 5112			
Trespassing	1	2	Deputy Other Non-Patron			
Vandalism	19	84				
SUB-TOTAL	46	323				
TOTAL	60	528	-			

ARRESTS					
Туре	Aug	YTD			
Felony	11	100			
Misdemeanor	52	457			
TOTAL	63	557			

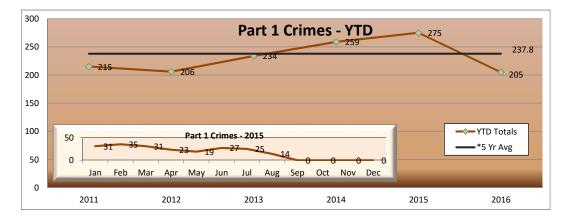
	CITATIONS								
	Туре	Aug	YTD						
	Fare Evasion Citations	9	262						
	Other Citations	9	127						
7	Vehicle Code Citations	1,103	8,418						
	TOTAL	1,121	8,807						

CALLS FOR SERVICE						
TYPE	Α	ug	۲۱	YTD		
	Total	Avg	Total	Avg		
Emergency	54	8.2	346	8.4		
Priority	411	16.6	3,547	16.6		
Routine	324	35.9	2,284	28.7		
Total	789	24.0	6,177	20.6		

FARE ENFORCEMENT								
Aug YTD								
Ridership*	24,958,589	197,947,189						
Contacts	1,031	12,327						
% of Patrons Inspected	0.00	0.01						
Boardings	2,753	28,682						
Rides	1,447	11,066						
Fare Warning	491	3,379						

North Bus Highlights

The North Bus Lines had 70 less part 1 crimes, which is a 25% decrease from the same period last year.

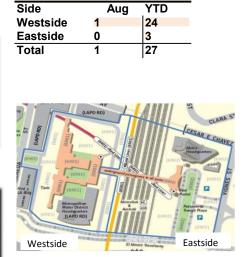


*5 yr average is based on the average of part 1 crimes from 2011 - 2015.

Union Station

Part 1 Crimes at Union Station

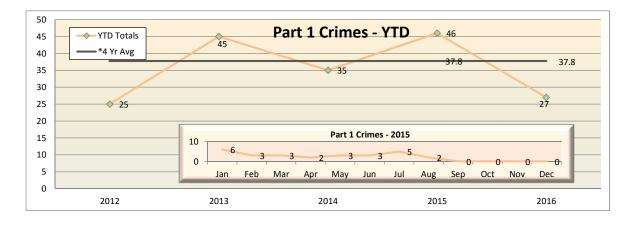
REPORTEI			
PART 1 CRIMES	Aug	YTD	
Homicide	0	0	
Rape	0	1	
Robbery	0	1	Assault Victims YTD
Agg Assault	0	4	
Agg Assault on Op	0	0	□ Patron
Burglary	0	4	Domestic 1 1
Grand Theft	0	3	Operator
Petty Theft	1	12	Deputy 2
Motor Vehicle Theft	0	1	Other Non-Patron
Burg/Theft From Vehicle	0	0	
Arson	0	1	
SUB-TOTAL	1	27	
Selected Part 2 Crimes			
Battery	3	10	Battery Victims YTD
Battery Bus Operator	0	0	
Sex Offenses	0	1	□ Patron 2
Weapons	0	0	Domestic 4
Narcotics	0	0	Operator Deputy 4
Trespassing	0	0	Other Non-Patron
Vandalism	0	4	
SUB-TOTAL	3	15	
TOTAL	4	42	



ARRESTS							
Type Aug YTD							
Felony	5	23					
Misdemeanor	13	73					
TOTAL	18	96					

CITATIONS							
Туре	Aug	YTD					
Fare Evasion Citations	5	56					
Other Citations	40	202					
Vehicle Code Citations	0	105					
TOTAL	45	363					

CALLS FOR SERVICE										
TYPE	Αι	ıg	YTD							
	Total	Avg	Total	Avg						
Emergency	0	0.0	10	2.6						
Priority	19	6.2	215	16.4						
Routine	22	8.1	175	14.6						
Total	41	7.2	400	15.3						



Union Station Highlights

Union Station had 19 less part 1 crimes, which is a 41% decrease from the same period last year.

*4 yr average is based on the average of part 1 crimes from 2012 - 2015.



LOS ANGELES COUNTY SHERIFF'S DEPARTMENT TRANSIT POLICING DIVISION RONENE M. THOMAS, CHIEF

ALLOCATION OF LAW ENFORCEMENT SERVICES RESERVE COMPANY SERVICES August 2016

	JAN	FEB	MAR	APR	MAY	JUN	JUL	AUG	SEP	OCT	NOV	DEC	YTD
TSB San Fernando Valley	12	40	61	21	24	22	16	53					249
Westside/Central Motors	161	120	155	181	189	155	109	171					1241
SGV Volunteer Company	16	21	24	16	16	24	16	16					149
Blue/Green Line Sector	16	16	16	12	32	32	16	8					148
TOTAL	205	197	256	230	261	233	157	248	0	0	0	0	1787

*Each month, Reserve totals will display totals from the previous month because totals are not submitted until the end of each month.

The LASD reserve units are attached to regular LASD units of assignments. The reserves are there to perform the same function as any deputy. In that way, the reserves augment the force at no increase in cost. Contract agencies benefit significantly by the presence of reserves since they are directly paying for the LASD contract and do not have to pay for the additional reserve force.

*N/C = Not Complete

www.lasdreserve.org.

Bus Operator Assault Matrix

Reason	Line	Div Type	Date	Day Time	Narrative	Flyer E	Barrier	Arrest	Charges Requested	Charges Filed	Sentence (Probation/Time/Jail or Prison)
Passenger Pass Up	L244	15 Battery			DSus MB/50/510/180/Blk/Bro spit in the bus op face for passing him up, no barrier	γ			0		
-		,			Battery sus arrested for bumping bus op outside of bus after she asked for fare, barrier,						
Fare	L2	10 Battery	1/8/2016	5 Fri 19:3	7 only half shut			Yes	243.3 PC	243.3 PC	
Fare	L111	18 Battery	1/11/2016	5 Mon 15:1	Sus MH/35/601/250 spit on the bus op after he was asked for fare	Y					
					Battery sus arrested for spitting on bus op after he wouldn't stop the bus where the sus						
Demand Stop	L207	18 Battery	1/16/2016	5 Sat 12:5	2 wanted			Yes	243.3 PC	243.3 PC	
Missed stop	L164	8 Battery	1/17/2016	5 Sun 17:19	9 Battery sus arrested for pucnhing bus op in the face for missing her stop, no barrier			Yes	243.3 PC	243.3 PC	
					Sus MB/18-20 threw cold liquid on bus op after sus stated his TAP card wasn't working, vic						
Fare	L240	8 Battery	1/21/2016	5 Thu 17:50	0 said Whatever, no barrier	Y					
Disorderly	L245	8 Battery	2/2/2016	5 Tue 16:3	0 Sus FW/25-30 spit on bus op when he asked her to leave for yelling, no barrier						
Other/Bus Pass	L45	1 Battery	2/3/2016	Wed 9:2	5 Sus MB/25-30/511/thin spit on bus op after he asked to see his day pass	Y					
					Battery sus arrested for throwing coin slot cover at bus op for not holding bus for her			Voc	243.3 PC		Case given to Probation for review
Policy/door	L243	8 Battery	2/5/2016	5 Fri 11:3	0 brother and requesting fare			TES	245.5 PC	243.3 PC	case given to Probation for review
No Reason	L-Unk	3 Battery	2/10/2016	5 Wed 23:20	0 Sus MH/25/507/508/175 punched bus op in the face unprovoked, no barrier	Y					
					Battery sus arrested for hitting bus op in the head with a purse for missing a stop, barrier						
Missed stop	L51	2 Battery			5 installed, only bottom portion being used			Yes	242/243.3 PC	242/243.3 PC	Convicted - 12 Months Summary Probation
Other/Calling Police	L115	18 Battery	2/13/2016	5 Sat 16:10	DBattery sus arrested for assaulting vic1 and then spitting on bus op for calling the police			Yes	243.3 PC	243.3 PC	Misdemeanor filed; Case # 6DN05865
					Sus MB/50s/602-603/240 threw beer can at bus op, hit him in the chest, and vic injured						
Passenger Pass Up	L780	3 Assault	2/17/2016	5 Wed 14:0	Delbow in fall outside of bus for passing sus up at stop (no barrier, incident outside of bus)						
					Sus MB/20-25/511/170 reached over barrier and poured water on bus op after he asked						
Fare	L62	1 Battery	2/19/2016	5 Fri 9:5	9 for fare, barrier in use						
					Sus MW/509/170/Bro/Blu grabbed bus op shoulders with both hands and held on, vic						
No Reason	L165	9 Battery	2/20/2016	5 Sat 11:4	5 pushed him away	Y					
					Battery sus arrested for attacking bus op and 2 other patrons, mentally ill, happened						
Mentally III	L234	15 Battery	2/21/2016	5 Sun 19:4	6 outside bus (no barrier)			Yes	243.3 PC	243.3 PC	Case Closed/Unable to file Reason: 5150
1					L264 City of Hope Hospital 2/21 2010hrs - Sus MB/20-25/511/250/Blk/Bro rubbed his						
	L264	9 Sex Crime	2/21/2016	5 Sun 20:10	D crotch against vic's thigh and grabbed her breast, no barrier						

Missed stop	L705	7 Battery	2/26/2016 Fri	16:32 Sus MB/20/507/140 spit on bus op for passing sus stop b/c it was a rapid bus, no barrier Y	Τ			
				Sus MB/50/600/165/Blk/Bro attempted to assault bus op for no reason, but was unable to	-			
No Reason	L110	5 Battery	2/27/2016 Sat	13:34 get to vic because barrier was up, vic hurt his knee & back avoiding sus				
Policy/Blocking	L2	7 Battery	2/29/2016 Mon	22:20 Sus MW/35/207/150 spit on bus op for telling sus to move bags out of the aisle				
				Sus MB/20s/508/160/Blk/Bro punched the bus op in the face for vic asking him to leave at				
Policy/end of line	L210	18 Battery	3/6/2016 Sun	23:08 the end of the line, no barrier (bus op standing in front of bus) Y				
				Battery sus arrested for pushing & punching bus op for asking sus to exit bus at the end of				
Policy/out of service	L704	10 Battery	3/7/2016 Mon	10:00 service, no barrier (bus op standing in front of bus)		Yes 242 PC	242 PC	Misdemeanor referred to diff court; Case # 6AR21962
				L40 MLK Blvd/Normandie 3/9 1555hrs - Battery sus arrested for throwing cold liquid on				
Policy/drugs	L40	18 Battery	3/9/2016 Wed	15:55 the bus op after telling sus he could not board w/ marijuana,				
				Battery sus arrested for punching and kicking bus op outside bus when vic told her to		243.3 PC	243.3 PC	Misdemeanor filed: Case # 6EM01973. Bk # 4603176
Policy/Boarding	L487	9 Battery	3/10/2016 Thu	14:20 board at passenger pickup, no barrier (outside bus)		Yes 243.3 PC	243.3 PC	Wisdemedilor filed; Case # belvio1973, BK # 4003176
Other/Closed door on sus	L204	5 Battery	3/11/2016 Fri	23:01 Sus FB/25-35 kicked and slapped the bus op for closing the rear door on her				
				Battery sus arrested for spitting on bus op after he told sus he would have to board at the				
Policy/Boarding	L745	10 Battery	3/12/2016 Sat	5:40 bus stop, (spit through window)		Yes 243.3 PC	243.3 PC	Convicted - 60 days jail & 3 years Summary Probation
				Sus MB/60s/600/160-170/Bald spit on the bus op for rapid bus missing his designated				
Missed stop	L728	3 Battery	3/17/2016 Thu	10:50 stop, no barrier - but monitor				
				Assault sus arrested for swinging plank at bus op outside bus when vic asked sus to exit				
Other/Indecent Behavior	L90	15 Assault	3/19/2016 Sat	12:10 dur to indecent behavior, no barrier (outside)		Yes 245(a)(4) PC	245(a)(4) PC	Convicted - 3 Years Formal Probation
Demand Stop	L45	1 Battery	3/19/2016 Sat	15:58 Battery sus arrested for punching bus op in the face and demanded to be let out of the bus		Yes 243.3 PC	243.3 PC	Case Rejected/Reason: Interest of Justice
				Sus MW/35-40/600/180 punched the bus op in the face for not stopping to pick him up				
Other/Closing door on sus	L270	95 Battery		18:00 and closing the doors on his wife				
Fare	L207	5 Battery	3/25/2016 Fri	18:40 Sus MB/510/180/40yrs spit on bus op over not having fare Y				
Missed stop	L207	5 Battery		17:55 Sus FB/18-25/504/slim/Brn/Brn threw dirt on bus op after missing stop	<u> </u>			
Missed stop	L45	1 Battery		10:41 Sus FB/506/160/30-40 punched bus op 3 times for missing stop Y				
Demand Stop	L234	15 Battery	3/29/2016 Tue	16:16 MB sus arrested for punching bus op after he demanded a stop		Yes 243.3 PC	243.3 PC	Felony filed; Case # LA083122; Arraignment Hearing 9/20/16
				Sus FW/27/508/200 struck bus op in face after she asked for fare; sus not arrested due to				
Fare	Dash	Battery	4/14/2016 Thu	15:00 developmental disability		Yes 243.3PC	243.3PC	Sus not arrested due to developmental disability

-										
Fare	L200	2 Battery			20:20 Sus FH/500/50s punched bus op in shoulder over fare - no barrier					
Other	L51	2 Battery	4/22/2016	Fri 🗄	17:00 Sus MH/509/145/40-50yrs punched bus op b/c of his driving					
					Sus MH/507-508/215-220 threw liquid onto bus op b/c he wouldn't let him board with					
Policy/Hazardous Materials	L762	9 Battery	4/25/2016	Mon :	16:12 hazardous materials, no barrier	Y				
					Sus MB/21-22/506/130/Blk/Bro spit on the bus op when she wouldn't let him ride for fre	ee,				
Fare	L745	10 Battery	4/29/2016	Fri 🗄	13:13 no barrier	Y				
					Sus FB/18-20/500/120/Blk/Bro spit on bus op b/c she wanted to exit the bus, barrier not	:				
Missed stop	L120	18 Battery	4/29/2016	Fri 🗄	17:55 used properly	Y				
Missed stop	L53	1 Battery	4/30/2016	Sat 1	15:45 Sus MH/35-40/507/200 poked the bus op in the arm asking to be let out					
		0.11			Sus MH/26/602/173 took a swing at bus op after he told sus to exit the bus when it was					
Policy/end of line	L-Orange	8 8 8	5/5/2016	Thu 🗄	14:45 having mechanical problems, vic non-desirous; no barrier, incident outside bus					
No Reason	L110	5 Assault	5/5/2016	Thu	5:38 Sus MH/508/215/Blk/Bro attempted to stab bus op w/ screwdriver, no barrier	Y				
					Sus MW/510/200/BIn spit on bus op when he asked sus to leave b/c bus was out of					
Policy/out of service	L2	1 Battery	5/10/2016	Tue	8:05 service, barrier not used properly, half closed	Y				
					Sus MB/38/511/185/Blk/Bro struck the bus op in the neck when he didn't stop the bus					
Missed stop	L45	3 Battery	5/10/2016	Tue	17:15 where the vic wanted to exit	Y				
		, in the second s			Battery sus arrested for throwing cup at bus op for telling sus to exit when he was					
Disorderly	L210	18 Battery	5/12/2016	Thu	9:30 harrassing patrons		Yes	243.3PC	243.3 PC	Misdemenaor filed - City Attorney
· · · · ·					Assault sus arrested for punching bus op in the face after she was asked to exit for being					
Disorderly	L612	2 Assault	5/12/2016	Thu 🗄	17:47 too loud		Yes	245(a)(1) PC & 243.3 PC	245(a)(1) PC & 243.3 PC	Felony filed; Case # BA446659
Policy/standing	L28	3 Battery	5/13/2016	Fri 🗄	17:01 Sus MH/506/200/Blk/Bro spit on bus op when she asked him to take a seat	Y				
					Sus FB/45/506/165/Bro/Bro wiped her fingers on bus op for no reason, then exited, no					
No Reason	L704	10 Battery	5/15/2016	Sun	17:25 barrier	Y				
Missed stop	L40	18 Battery	5/23/2016	Mon 1	18:30 Sus FB/18-25/508-511/100-120 spit on bus op for missing sus stop, no barrier	Y				
					Sus FB/45-50/510/162/Red/Bro spit and punched bus op for almost passing her up, no					
Passing up sus	L740	5 Battery	5/23/2016	Mon	18:51 barrier	Y				
					Battery sus arrested for choking and punching bus op because he wanted to go back to ja	ail,				
Mentally III	L28	3 Battery	5/29/2016	Sun	15:55 no barrier		Yes	243.3 PC	243.3 PC	Misdemeanor filed; Case # 6MZ00636; Further proceedings 9/16/16
Mentally III	L204	5 Battery	6/5/2016	Sun 🗄	13:35 MB sus spit on bus op, possibly mental illness, Sus ID'd, vic non-desirous, no barrier					
Fare	L260	9 Battery	6/6/2016	Mon	14:15 MA sus arrested for hitting bus op over fare		Yes	243.3 PC	243.3 PC	Misdemeanor filed; Case # 6ES02852; pre-trial hearing 9/27/16

Disorderly	L40	5 Battery	6/6/2016 Mon 1	15:00	Sus FB/504/115/20 threatened bus op and spit on her					
Disorderly	L762	9 Battery	6/7/2016 Tue 2	21:00	Sus MH/510/180/braids punched bus op in face when she told sus to sit down, no barrier					
Fare	L733	10 Battery	6/14/2016 Tue 1	16:35	MB sus arrested for kicking bus op over fare	Y	es	243.3 PC	243.3 PC	Case declined; Referred to CA for Misdemeanor consideration
Other	L210	18 Assault	6/14/2016 Tue 1	15:20	Sus MB/511/250/45 attempted to hit bus op with baton, road rage					
No Reason	L4	10 Battery	6/17/2016 Fri	5:00	Sus MH/510/240/35yrs punched bus op for no reason, no barrier					
Fare	L758	8 Battery	6/18/2016 Sat 1	12:05	Sus FW/Blonde/45 spat on bus op over fare	Y				
No Reason	L51	2 Battery	6/18/2016 Sat 1	17:17	Sus MB/510/180/30-35yrs slapped bus op in the back of head for no reason	Y				
Driving slow	L20	7 Battery	6/19/2016 Sun		Battery sus arrested for punching <mark>bus op</mark> in the arm for taking too long to let wheelchair patron off bus, no barrier	Y	'es	243.3 PC	243.3 PC	Case Rejected/City Attorney Reason: Interest of Justice
	L460	1 Sex Crime	6/20/2016 Mon	5:43	sus MB/40/500-501/180 exposed himself to bus driver as she pulled into bus layover					
Passing up sus	L20	10 Battery	6/21/2016 Tue 1		ius MH/25-30/506/180/Blk/Bro spit on the bus op for passing him at previous stop, barrier not used properly, only bottom half used	Y				
Missed stop	L2	7 Battery		15:55 E	Battery sus arrested for spitting on bus op when she missed his stop due to construction	Y	'es	242 PC & 243.35(a) PC	242 PC & 243.35(a) PC	Misdemeanor filed w/ City Attorney
Disorderly	L-Orange	8 Assault	7/7/2016 Thu 2	23:00 t		Y	'es	244 PC	244 PC	Case Pending; Case # 36363164
Disorderly	L260	9 Battery	7/12/2016 Tue 1	16:20 t	Battery sus arrested for running wheelchair into bus op's leg and punching him multiple imes; no barrier (incident in aisle of bus)	Y	'es	243.3 PC	243.3 PC	Case Submitted for filing on 8/9/16; Arraignment Hearing 9/12/16 Case # 6ES03486
Blocking bus	L16	1 Battery	7/14/2016 Thu 1	15:28 ł	sus MB/24-26/509/160/Blk/Blk spit on bus op & punched him in the face after driver told nim to watch out, no barrier (outside of bus)					
Blocking bus	L14	7 Battery		15:00 k	sus MH/20-25/507/120 spit on bus op outside of his window for passing sus who was on pike, no barrier (outside of bus)					
No Reason	L210	18 Battery	7/21/2016 Thu 1		MB sus arrested for hitting bus op for no reason	Y	'es	243.3 PC	243.3 PC	Waiting for report to be processed
Policy/out of service	L167	98 Battery		13:58 t	Battery sus arrested for punching bus op when he told sus bus was out of service, no parrier (outside of bus)	Y	'es	243.3 PC	243.3 PC	Referred to CA for misdemeanor consideration; Case # 36132870
Passing up sus	L108	5 Battery			Sus FB/502/125/20-24yrs spit and punched bus op multiple times, barrier not used	_				
Passing up sus	L-Orange	8 Battery	8/2/2016 Tue		Sus MB/508/150 punched bus op for passing him up when not at bus stop					
					Sus MB/25/510/160 spit on bus op when she asked for fare, barrier not used properly (top					
Fare	L4	7 Battery	8/4/2016 Thu 1							
Delia. (Deieliae		5 Datter	0/5/2010 5-1		Sus FB/35-40/506/160 sprayed bus op w/ pepper spray when he told them not to drink					
Policy/Drinking	L757 L720	5 Battery 13 Battery	8/5/2016 Fri 1		Aconol, Battery sus arrested for punching <mark>bus op</mark> in the mouth for no reason,					
No Reason	L/20	13 Battery	9/0/2010/201	10:02 F	sallery sus arrested for punching bus op in the mouth for no reason,					
Disorderly	L40	13 Assault	8/18/2016 Thu 2	22:46	sus MB/20/510/175 punched the bus op in the face after arguing w/ other passengers	Y				
Fare	L2	13 Assault	8/23/2016 Tue 1	18:20	Sus MB/30/600/160 choked bus op for quoting the fare					
	L28	NF Sex Crime	8/25/2016 Thu	2:00	ndecent Exp sus arrested for masturbating in front of bus op	Y	'es			
Fare	L720	13 Battery	8/27/2016 Sat 1		sus MH/40/502-504/140-160 spit on bus op after advising sus his tap card was empty, no parrier					