

December 18, 2020

TO:

DISTRIBUTION

FROM:

SAMEH GHALY

SR. EXECUTIVE OFFICER/PROJECT MANAGEMENT

SUBJECT:

CRENSHAW/LAX TRANSIT PROJECT

November 2020 MONTHLY PROJECT STATUS REPORT

Attached herewith is the Monthly Project Status Report for the Crenshaw/LAX Transit Project. This report contains the Los Angeles County Metropolitan Transportation Authority's (LACMTA) representation of the Crenshaw/LAX Transit Project status for the period ending November 27, 2020.

If you have any questions regarding this report or its supporting information, please contact Bill Brown, Deputy Executive Officer Program Control at (323) 903-4109.

SG: TS Enclosure

Crenshaw/LAX Transit Project



CRENSHAW/LAX TRANSIT PROJECT

MONTHLY PROJECT STATUS REPORT

THE PREPARATION OF THIS DOCUMENT HAS BEEN FINANCED IN PART THROUGH A GRANT FROM THE U. S. DEPARTMENT OF TRANSPORTATION, FEDERAL TRANSIT ADMINISTRATION (FTA).

TABLE OF CONTENTS

	Page No.
Project Overview	1-6
Executive Summary	7-12
Project Update	
Project Schedule	
Project Summary Schedule	13
Progress Summary	14
Planned vs. Actual Progress	14
Key Milestones Six-Month Look Ahead	15
Major Equipment Delivery Status	16
Critical Path	17
Project Schedule Contingency Drawdown	18
Risk Management Narrative	19
Project Cost	
Project Cost Status & Analysis	20-21
Cost Contingency Drawdown and Analysis	22
Summary of Contract Modifications	23
Disadvantaged Business Enterprise (DBE)	24
Project Labor Agreement	25
Financial/Grant	26
Project Staffing	27-28
Real Estate	29
Quality Assurance	29
Environmental	30
Construction and Community Relations	31
Creative Services	31
Safety and Security	32
Chronology of Events	33-34

PROJECT OVERVIEW

Project Background

The Crenshaw/LAX Transit Project is a north/south light rail line that serves the cities of Los Angeles, Inglewood, Hawthorne and El Segundo as well as portions of unincorporated Los Angeles County. The alignment extends 8.5 miles, from the intersection of Crenshaw and Exposition Boulevards to a connection with the Metro Green Line south of the Aviation/LAX Station. The project provides major connections with the Los Angeles International Airport (LAX) as well as links to the C Line (Green), the E Line (Expo) and countywide bus network.

Two additional stations, Leimert Park and Westchester/Veterans were funded by the City of Los Angeles and by Metro and were approved to be part of the project by the Metro Board in May 2013. The Metro Board in July 2014 and again in May 2015 approved a revision to the project alignment to include accommodations to the alignment at 96th Street to not preclude a future light rail Metro Rail station being developed as part of the Airport Metro Connector (AMC) project. The accommodations included shifting the ultimate track configuration to the west side of the alignment to confine the revised trackwork on Metro Right-of-Way to mitigate potential cost exposure. These accommodations are not funded by the Crenshaw/LAX Transit Project but are paid for by the AMC project.

The alignment is comprised of a double-tracked rail line consisting of sections of at-grade instreet, at-grade within railroad right-of-way, aerial, and below-grade guideway sections, eight stations, park and ride facilities at two locations, utilities, landscaping, roadway improvements required by the project and a maintenance & storage facility (Southwestern Yard).

The Project configuration is based on years of planning and environmental work that is reflected in the following milestones:

- Major Investment Study 2003
- Metro Board approval of Alternative Analysis December 2009
- Initiation of Preliminary Engineering September 2010
- Metro Board certification of Final EIS/EIR September 2011
- FTA issuance of Record of Decision December 2011
- TIFIA and TIGER II Grants approved September 2012



Major Procurements

Contract C0990 Crenshaw/LAX Advanced Utility Relocations

The design of several early utility relocations was advanced sufficiently into final design to allow for bidding of critical early utility relocations. This contract includes relocating three (3) existing duct banks that feed various NAVAIDS on the south airfield complex. New duct bank infrastructure was built by Metro with the fiber replacement work and cut-over by FAA/LAWA. These duct banks contain fiber lines and power lines which belong to both LAWA and FAA. Since the track alignment is below grade at these crossings, the duct banks were relocated in advance to allow for the construction of the track alignment. In addition, other wet utilities along the Harbor Branch and Crenshaw Boulevard segments of the corridor that can be relocated in advance were included as part of this contract.

Design-Build Contract C0991 Southwestern Yard

The Board-adopted 2009 Long Range Transportation Plan (LRTP) for Los Angeles County envisioned one new central Light Rail Transit (LRT) Maintenance facility to be used by all projects. Since the LRTP adoption, substantial progress on light rail system planning and development, including more accurate vehicle assignments, cost estimates, and functional requirements, has led Metro to conclude that two new LRT yards, an Eastern Yard and a Southwestern Yard, are necessary. This contract constructed the Southwestern Yard which consolidated maintenance facility requirements for this project as well as the operating Metro Green Line, proposed South Bay Metro Green Line Extension and proposed Metro Green Line to LAX. Southwestern Yard is complete and maintained by Metro Operations.

Contract C0992 Crenshaw/LAX Concrete Ties and Assembly Items

Metro added a contract for procuring owner-supplied equipment for the Design-Build Contract C0988 Crenshaw/LAX Transit Corridor Contractor. The equipment within the contract scope of work includes concrete ties and assembly items. Procurement completed and delivered to the project.

Contract C0992A Crenshaw/LAX Rail and Bumping Posts Procurement

Metro added a contract for rebidding the procurement of running rail and bumping posts for the Design-Build Contract C0988 Crenshaw/LAX Transit Corridor Contractor including a bumping post for the Design-Build Contract C0991 Southwestern Yard. Procurement completed and delivered to the project.

Design-Build Contract C0988 Crenshaw/LAX Transit Corridor

This is the largest project contract which completes final design and construction of the infrastructure required along the corridor alignment. The structures required to be constructed are eight stations (at-grade, elevated and underground), grade separations including flyover structures, cut and cover trenching, tunneling and two park-n-ride facilities. The scope of work includes all the necessary systems work including train control, traction power supply substations and distribution, overhead catenary, communications, and systems tie-in to the existing C Line (Green). The project delivery method for this contract was design-build utilizing a two-step best value procurement approach with submittal of qualification statements through an RFQ process, prequalification of qualified proposers followed by release of an RFP soliciting technical and price proposals with an option at Metro's discretion for best and final offers (BAFO).

Light Rail Vehicles

The Board approved exercising Option 1 of Contract P3010 with KinkiSharyo International (KI) to provide light rail vehicles (LRV) for the Crenshaw/LAX project. The total number of vehicles in the Option is 28 which include 20 LRVs for the Crenshaw/LAX project and two additional cars for spares. The remaining six cars are for replacement of Metro's current fleet. The first Option 1 P3010 car was delivered in May 2017. The final P3010 car (22nd car) for Crenshaw/LAX project was delivered in September 2017, completing the Option delivery for the Crenshaw

Project. All twenty-two Crenshaw cars are currently in revenue service on the C Line (Green) and A Line (Blue). In coordination with the mainline contractor, vehicle software field verification started at the C Line (Green) tie-in, Segment A, and will continue for the remaining Segments (B & C), as the areas are available for night testing.

Rail Operations Center (ROC)

The existing functional operations at the ROC are being expanded to accommodate the central control functions associated with five new rail lines including Crenshaw/LAX Project. The Project is contributing \$3.5 million towards this expansion for Crenshaw/LAX Project.

ROC installation and testing was mostly completed in February 2020. SCADA software development is in final stages of coordination and completion pending field testing. Preparations are being made to start SIT-2 testing as soon as the CTS-Fiber backbone system is connected, tested by main-line contractor, relevant SIT-1 testing and cross connects are complete (including test reports). SIT-2 testing of completed systems, by location, could start 45 days prior to SIT-1 scheduled completion.

Fare Collection

A notice-to-proceed was issued on January 30, 2018 to the existing Metro Universal Fare System (UFS) contractor, Cubic Transportation Systems, to procure UFS equipment for the Crenshaw/LAX Project eight stations. The equipment has been manufactured and is stored locally until the Crenshaw/LAX Project stations are ready for installation to commence. UFS contractor and mainline contractor are continuing to coordinate the details required for preparation, access, and installation at each station. Field coordination is continuing with issues identified and addressed with the mainline contractor.

Program Management

The WSCC contract is being managed by a team of Metro and consultant personnel jointly located at the Integrated Project Management Office (IPMO). Mott MacDonald provides engineering and design support services while Stantec, Inc., provides construction management support services. An overview of staffing is provided under the Staffing section of this report. The on-site program management team is also supported by Metro Headquarters resources to include, but not limited to, engineering, risk management, environmental, quality management, operations, and creative services departments. In addition, a Project Management Support Services (PMSS) consultant is providing resources to supplement staff.

Project Schedule:

Metro issued in September 2018 a non-compensable unilateral change order to WSCC to extend their substantial completion milestone to December 11, 2019. Project continues to fall behind the dates reset in the non-compensable unilateral change order. There is still considerable work left to be completed by WSCC. This includes rework, prerequisite construction work to allow follow-on subcontractors to complete systems installation, local field acceptance tests and systems integration tests. Field issues are being addressed but continue to impact any potential mitigation and recovery plan.

WSCC in their October 2020 monthly schedule update reflects a WSCC Substantial Completion forecast date of March 29, 2021. This Milestone date represents exclusion of activities that do not impact the completion of WSCC's System Integration Testing (SIT-1), such as street restoration. Metro is concerned that the current schedule forecast from WSCC continues to reflect slower than planned progress every month without meaningful mitigation efforts made by WSCC. Metro is also concerned that WSCC is not applying enough labor to complete the remaining prerequisite work including permanent power, control wiring, system installations and testing.

Project Budget:

In May 2013, the Metro Board approved a Motion that amended the fiscal year 2014 Proposed Metro Budget to include funding for an underground station at Leimert Park Village and an atgrade station at Westchester/Veterans as part of the baseline project. This Motion added \$135 million to the LOP budget which included \$80 million in uncommitted fiscal year 2014 funding and \$55 million from the City of Los Angeles. Metro reached agreement with the City of Los Angeles to cover the incremental cost of the stations above the \$80 million identified in fiscal year 2014 funding which the Metro Board approved in May 2013.

With Metro Board approval on June 27, 2013, the additional \$135 million is included in the sources of funds chart as well as the additional \$160.1 million for the increased cost of the base work. All recommendations were approved by the Metro Board on June 27, 2013 except that change order authority was maintained at \$500,000. This board action amended the life of project budget to \$2,058 million.

The Metro Board approved on May 28, 2015, an increase in the amount of funding that the Crenshaw/LAX Project is contributing toward the total cost of the Southwestern Yard Project. An additional \$10.8 million is required to be funded by drawdown from the Unallocated Contingency Current Budget SCC 90 and added to the Southwestern Yard Current Budget SCC 30. The current budget includes the 49% cost allocation share that the project is responsible for paying which includes funding of the design and construction for the Southwestern Yard. This amount is revised to \$150.2 million out of a new total of \$307.2 million adopted by the Metro Board.

Due to the extension of the Project's Substantial Completion date to December 2020, the Metro Board of Directors action on May 28, 2020 increased the Life-of-Project Budget by \$90 million. The additional funding is required to provide funding for professional services that support the completion of the Project. The required support includes Metro staff and professional services consultants who provide various services to assist in the management and oversite of the Project.

Construction and Community Relations:

The Construction and Community Relations team is tasked with promoting the Project and performing public outreach within the community to keep stakeholders informed of construction activities occurring along the Project alignment. To facilitate the communication, community leadership councils have been formed which represent geographic-based constituent groups along the Project.

The Project is also engaged in social media outreach and various marketing and advertising efforts designed to keep the public informed and excited about the Project. These efforts are aimed at promoting businesses that are affected by construction

System Integration:

The Project's integration of three separate lines, each possessing distinct system technologies, presents significant challenges for both the Project and Metro. The Project is coordinating the systems interface design, construction, testing, and commissioning while the Agency maintains revenue service on the operating lines. The Crenshaw Project tie-in with the Metro Rail C Line (Green) was substantially completed and tested by August 2020. However, there are a few elements remaining to be finalized later this year.

Metro project team is coordinating progress with operations, mainline contractor and ROC management team to ensure all requirements, including procedures, are in place to support upcoming System Integration Testing Phase 2 (SIT-2).

Rail Activation:

The Project and Metro Operations recognize the extensive planning required in preparation for rail activation of the new regional light rail service the Project will enable through the south Los Angeles area. Associated detailed rail activation planning and scheduling efforts are underway. Metro Operations have completed Southwestern Yard (Division 16) rail activation and Metro Operations continues to provide support to the mainline contractor testing efforts as needed.

EXECUTIVE SUMMARY

The Project has achieved 97.7% completion based on earned value measurements for design and construction.

The following is an overview of current design and construction activities.

Design Status

Design - Build Contract C0988 (Mainline Contractor) -

Walsh-Shea Corridor Constructors (WSCC) continues design and engineering in support of construction, installation, testing and commissioning. The design/engineering support during construction is identified as a concern and potential risk in the project due to extensive repair, rework and field issues resolutions required (for more details see Key Concerns 3 and 4, affecting all areas of construction, electrical and mechanical installation, system's work and testing). Metro and WSCC have added design staff to support coordination and resolution of engineering issues including submittals, studies, NCR's, Etc.

Construction Status

Design - Build Contract C0988 Mainline Contractor -

WSCC continues construction along all areas of the alignment. The four at-grade stations, underground structures (UG1, UG3 & UG4) and all six bridge superstructures including the aerial structure concrete placements are mostly completed and continuing with finishes, systems installations and testing. The three underground stations remain at various levels of completion with emphasis on electrical, mechanical, systems, finish work inside the stations, entrance structures and plaza finishes. WSCC is continuing with system's Local Field Acceptance Testing (LFAT) at various locations on the project. The WSCC commissioning agent continue the coordination and planning process for the underground structures and stations. The required test/commissioning procedures have been submitted, reviewed and approved by Metro for the equipment in the underground stations. WSCC/EEI commissioning agent has begun day-by-day planning and start-up of tunnel booster fans, ejection pumps and various fans at the underground stations.

Trackwork and OCS/OCR are mostly completed, including the plinth repair work and rail damage repair. Above ground segments are energized and under track allocation control. Wayside train control installation is mostly complete along the alignment including in the underground stations and tunnels. System installation, conduits and wiring continues in the stations for traction power, train control and various communication systems including LFAT's. WSCC and Metro continue to coordinate with utility companies (power, water, gas, water and communication) at various locations.

- Finish work continues at all stations including tiles, ceiling panels, tiles, lighting, landscaping, end devices (Speakers, cameras, smoke detectors, etc.) and plaza work.
- All TPSS sites and Auxiliary power sites are energized.
- Elevator installations, including roofing is mostly complete at all stations. Pre-commissioning verification checklist is continuing.
- Wiring and terminations of electrical systems are continuing at Leimert Park Station, Martin Luther King Jr. Station and Expo Station.

- Testing of equipment and electrical systems continues including distributing permanent power to MCC's to various parts of the stations and equipment.
- All booster fans are mostly complete with wiring and termination in the underground structures awaiting permanent distributed power availability, control wiring and other prerequisites completion for WSCC commissioning agent (EEI). Start-up of booster fans at UG1 and UG4 has been performed and UG3 is planned to start next month.
- Underground emergency ventilation fans (EVF) installation are mostly complete. WSCC
 continues with power and controls conduits and wiring at all underground stations awaiting
 completion of prerequisites, and permanent power availability to bump and commission.
- Continue wiring and termination from auxiliary power sites provide power to cross passages, radio equipment, sump pumps, ventilation, and other systems in the cross passages and underground structures, awaiting completion of prerequisites, and permanent power availability to start-up and commission..
- Radio system installation including radiax, coaxial cable, antenna and equipment installation is continuing in the underground stations and other underground structures and continue with testing of radio signals.
- System integration tests, Phase 1, including running vehicles for clearance test, live wire, train
 control was completed included the Arbor Vitae Street crossing. Segment A2 has been turned over
 to P3010 contractor for onboard vehicle verification testing at nights.
- WSCC continues MSE Wall-202L repair mitigation measures including production of jet grouting.
- The fiber optic innerduct and fiber optic for CTS are installed along the alignment. Fujitsu
 equipment have been energized tested and connected to fibers at C Line (Green) and the
 E Line (Expo). Metro is coordinating efforts to complete cross-connect jumpers of various
 systems to CTS ring in preparation for Metro's SIT-2 pre-testing.

Cost and Schedule Summary

Metro Board of Directors action in May 2020 increased the Life-of-Project Budget by \$90 million. The increase is required due to the forecast delay of Substantial Completion to December 2020. The additional funding is required to provide funding for professional services that support the completion of the Project. Detailed cost information is provided later in this report.

WSCC in their October 2020 monthly schedule update reflects a WSCC Substantial Completion forecast date of March 29, 2021. Metro is concerned that the current schedule forecast from WSCC, continues to reflect slower than planned progress every month without meaningful mitigation efforts made by WSCC. Potential mitigation proposed by WSCC such as increased work crews, double shift and overtime, has not been fully implemented by WSCC. There is still considerable work left to be completed by WSCC. This includes rework, prerequisite construction work to allow follow-on subcontractors to complete systems installation, local field acceptance tests and systems integration tests.

WSCC Schedule Metrics – Mainline Contractor

	Original Contract Date	Time Extension (CD)	Current Contract Schedule	Forecast (Contractor)	Variance CD
NTP	09/10/13				
Substantial Completion including SIT-1	09/08/18	459	12/11/19	3/29/21	-474 days

To date, the design and construction changes for WSCC related to base scope represent approximately 14.3% of the contract value. Metro anticipates future changes initiated by Metro will mostly be "credit" changes.

Key Management Concerns

No. 1: WSCC Construction Schedule Progress

Status/Action

WSCC has submitted an October 2020 monthly schedule update which reflects a WSCC Substantial Completion (SIT-1) forecast date of March 29, 2021. Metro is concerned that the current schedule forecast from WSCC, which slipped an additional 26 calendar days in one month, continues to reflect slower than planned progress every month without meaningful mitigation efforts made by WSCC. Potential mitigation proposed by WSCC such as increased work crews, double shift and overtime, has not been fully implemented by WSCC. There is still considerable work left to be completed by WSCC. This includes rework, prerequisite construction work to allow follow-on subcontractors to complete systems installation, local field acceptance tests and systems integration tests.

No 2: Remaining Contingency is less than 2% of Total Project Budget.

Status/Action

Metro monthly monitors and reports on the drawdown of contingency. In November 2020, there was a contingency replenishment of \$1.1 million which increased the remaining contingency to \$25.7 million. The remaining contingency is 1.23% of total project current forecast and 18.53% of total project cost-to-go.

No. 3: WSCC Design/Engineering Support during Construction, Installation and Testing

Status/Action

There are engineering/design support activities during construction (test procedures, test reports, submittals, re-submittals, requests for information, studies, NCR's, power coordination studies and deviation requests) that are impacting the field work progress. The impact is creating potential delays to construction, systems installation, testing and commissioning. A full time HNTB (Engineer of Record) engineer is assigned to the Project to help manage and expedite issue resolution. New and unresolved existing issues requiring design support and resolution are continuing to affect schedule progress.

No. 4: WSCC Required Rework and Impact to Follow-on Subcontractors

Status/Action

Several areas of work along the alignment could not be completed due to damaged, incomplete and missing components. This has impacted and slowed down progress on various stations systems work such as radio, fire alarm systems and testing. There are still issues with field installation of conduits, layouts, and coring, which are impacting planned follow-on work by subcontractors in the underground stations. WSCC's prerequisite work needs to be completed to allow follow-on subcontractor work to be expedited to minimize effect of schedule progress. Other items such as issues with EMP screens, MSE Wall-202, etc. are continuing to effect schedule progress.

No. 5: 3rd Party Coordination and Impact on follow on activities

Status/Action

Multiple areas of work along the alignment require close coordination with 3rd parties. Metro is working with WSCC to resolve any issues as quickly as possible. WSCC needs to mitigate any issues to avoid impact to train testing and other Project testing activities. Issues related to permanent energization have been resolved and utility company equipment has been energized.

No. 6: COVID-19 Impact on progress of the Project

Status/Action

Construction continues as an essential service under guidelines set forth by the City of Los Angeles. Safety protocols are required and monitored. Preventive measures have been implemented and impact of COVID-19 on project progress is being monitored by WSCC and Metro. WSCC continues to submit notifications of potential impacts to work. Each impact claim will be assessed consistent with Contract terms. Number of cases in Los Angeles area have increased.

No. 7: MSE-Wall 202 Settlement and Movement

Status/Action

Construction activities in the area of MSE Wall 202L movement were suspended pending detail analysis of the cause of movement and mitigation measures. WSCC and their engineer of record have evaluated the results of their investigation and have developed a repair plan, including proposed mitigation measures, which have been accepted by Metro engineering. The train control and vehicle testing were impacted by MSE Wall-202L movement which impacted any vehicle movement near the wall. Two light rail vehicles were moved past the wall on July 7, 2020. This allows train testing to continue as needed north of the impacted area during the wall repair and restoration work. The repair work (jet grouting) has started with a plan of three jet grouting piles per day.

No. 8: EMP Screen Display Omissions by WSCC

Status/Action

Several key components of EMP screen display of emergency hatch alarm and ventilation scenarios were omitted by WSCC. This is a safety issue and needs to be addressed prior to systems operations. Metro and WSCC are working together to resolve the issue and to

minimize schedule impact and address any safety concerns. Coordination efforts and development of required EMP screens are proceeding and issues are being resolved expeditiously by red-lining the drawings. Programming process has commenced by WSCC's subcontractor.

No. 9: LFAT and SIT-1 Progress Rate of Testing


Status/Action

Remaining required WSCC testing effort including LFAT, Commissioning and SIT-1 is significant. The actual production rate of successful testing does not support WSCC's Monthly Schedule Update.

PROJECT CONSTRUCTION PHOTOS



LA Brea Station - MSE Wall 202L repairs, jet grouting.



Veterans Station – Station platforms with Metro Messaging LCD screens installed



Downtown Inglewood- Station name pylon and safety steel bollards Installed.



Park Mesa Heights - Train testing.



Leimert Park Station – Applying finishing paint to main entrance canopy outriggers at plaza level.

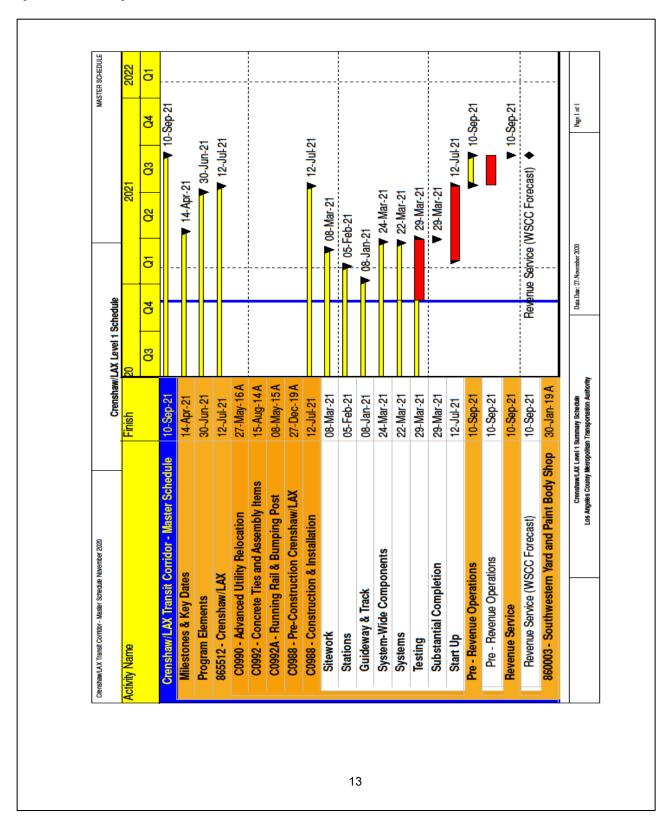


UG4- Testing and inspection of tunnel booster fans in preparation for start-up-energization.

PROJECT UPDATE

PROJECT SCHEDULE

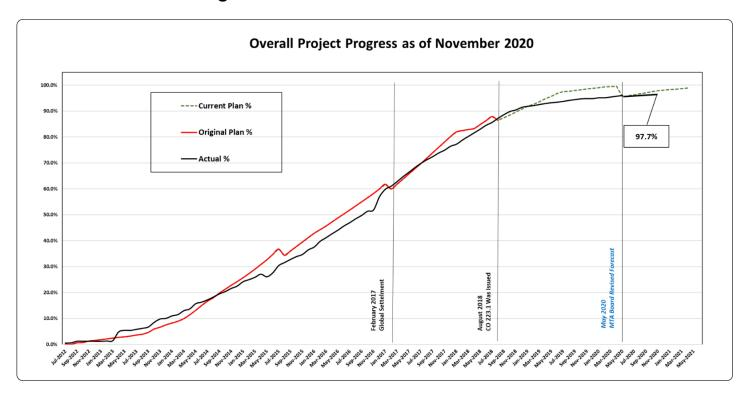
Project Summary Schedule – reflects "Current Forecast"



Progress Summary

	Status	Change from Last Period	Comment
Current Revenue Service:	5/24/2021	N/A	
Forecast Revenue Service:	9/10/2021	-2 days	Forecast by Contractor
Final Design Progress:			
Contract C0988	99.8%	0.0%	Design Completed. Design Services During Construction Continues
Contract C0990	100%	None	Design Completed
Contract C0991	100%	None	Design Completed
Contract C0992	100%	None	Design Completed
Contract C0992A	100%	None	Design Completed
Construction Contracts Progress:			
Contract C0988	96.2%	0.7%	Behind Schedule
Contract C0990	100%	None	Completed
Contract C0991	100%	None	Completed
Contract C0992	100%	None	Completed
Contract C0992A	100%	None	Completed

Planned vs. Actual Progress



Key Milestones Six Months Look-Ahead

	Milestone Date	Nov-20	Dec-20	Jan-21	Feb-21	Mar-21	Apr-21
Aux Power at 104th St - Permanent Power Drop - LADWP - Install Equipment, Cable, Energize & test *	11/20/20A	\triangleright					
UG1 Ventilation LFAT/Commission (Tunnel Booster Fans)	11/23/20A	0					
UG4 Ventilation LFAT/Commission (Tunnel Booster Fans)	11/24/20A	\bigcirc					
P3010 Contractor Start Segment A2 Vihicle Field Verification Testing	11/30/20	\Diamond					
TPSS-10, LFAT Expo Energize MCC *	12/19/20						
Radio Room Ready LFAT - UG3	12/29/20						
Commission Century/Avaiation Station Equipment	12/29/20						
P3010 Contractor Start Segment B2 Vihicle Field Verification Testing	01/08/21			\Diamond			
TPSS-09, LFAT MLK Energize MCC *	01/09/21			0			
UG3 Ventilation LFAT/Commissioning (Tunnel Booster Fans)	01/19/21			\bigcirc			
Ventilation Equipment - Leimert Station Installation/Testing/Commission*	01/20/21			\bigcirc			
Ventilation Equipment - Expo. Station Installation and Testing *	01/25/21						
Ventilation Equipment - MLK Station Installation/Testing/Commission *	01/29/21						
P3010 Contractor Start Segment B1 Vihicle Field Verification Testing	02/01/21				\Diamond		
Metro Start SIT-2 (45 days overlap with SIT-1)	02/12/21				•		
WSCC Systems Substantial Completion (SIT-1)	03/29/21					\bigcirc	
WSCC Substantial Completion (Non-Systems)	04/14/21						
♠ MTA Staff MTA Board Action ★ FTA (Federal Transit Administration) Utility Company ⚠ Other Agencies □ C0991 D/B Contractor □ Design Consultant □ C0988 D/B Contractor "A" following date is actual and completed ★ New Date							

Major Equipment Delivery Status


Metro S	Supplied	l Equipmen	t
---------	----------	------------	---

Equipment	Initial Procurement	Scheduled Delivery	Scheduled Installation
LRT Vehicles	(NTP) 8/20/12 A	Option 1 9/1/17 A	N/A
Ticket Vending Machines and Equipment	1/30/18 A	2/28/19 A (Warehoused)	TBD (Prior to RSD)

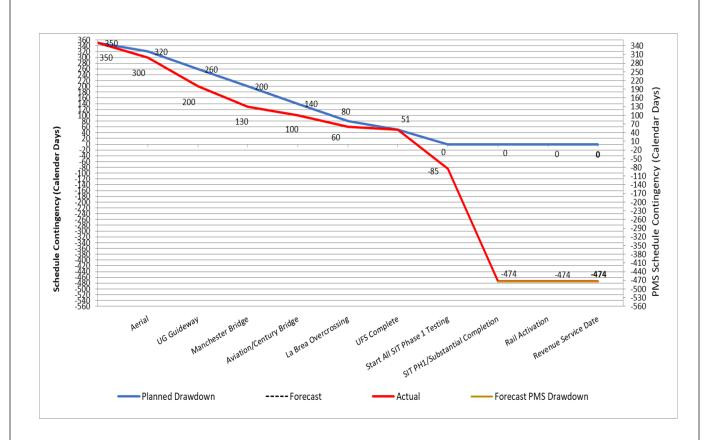
Mainline Contractor Equipment Delivery Requirements

Activity Name	Early Finish	Need Date				
Fabricate, Underground Station Signage *	December 2020	September 2019				
Fabricate Supervisory Kiosk @ Expo Station	January 2021	September 2019				
*Requires schedule mitigation by Mainline Contractor						

CRITICAL PATH - reflects "Current WSCC Forecast"



Project Schedule Contingency Drawdown



Metro issued in August 2018 a non-compensable unilateral change order to WSCC to extend their substantial completion milestone to December 11, 2019. Thus, performance measurement is now tracked against this new date.

RISK MANAGEMENT NARRATIVE

Summary of Risks

Within this reporting period one risk was closed. No new risk was added. There is a total of eighteen (18) risks remaining to be managed in the next reporting period.

Of the eighteen (18) risks, eight (8) are scored as high (10 to 20 risk rating), eight (8) as medium (4 to 9 risk rating), and two (2) as low (Less than 4 risk rating).

Top Risks: The table below shows the top project risks:

Risk	scc	Risk	Risk
ID		Description	Rating
359	80	Extended Overhead or productivity loss claims exposure not covered by cost impacts in individual risks.	20
124	50	Main Line testing prior to pre-revenue operations may take longer than expected, resulting in increased Main Line Metro and Consultant costs and potential delay to Substantial Completion.	16
362	50	Schedule activities that are critical to completion (Trackwork, OCR/OCS, TPSS and Auxiliary Power Energization, Emergency Fans, Train Control wiring/testing and Communications equipment installation/wiring/testing, Fire Alarm including Damaged Tunnel Conduits).	16
379	20	LFAT, Procedures and Testing Schedule and Rate of Testing Progress	15
380	20	SIT-1, Procedures and Testing Schedule and Rate of Testing Progress	15
373	20	WSCC Damaged, Repair, Rework and Incomplete work including tunnel conduits (Complete), Track plinths, Communication (Fire Alarm System).	13
355	50	Issues with long lead delivery or improper planning for integration, testing and startup of Communication systems.	12
376	20	WSCC Damaged, Repair, & Rework - MSE Wall 202 movement and settlement	10

Newly Identified Risks: There is no new item added to the risk register.

Closed Risks: One risk is closed in this period.

Risk Score Changes: No risk score is changed this period.

Actions in Next Reporting Cycle

Continuous efforts in Risk Management will be made through the following actions:

Update the project risk register.

PROJECT COST Project Cost Analysis

scc	SCC DESCRIPTION		CURRE	NT BUDGET	COMN	IITMENTS	EXPE	NDITURES	CURREN	T FORECAST	FORECAST
CODE	DECORN HON	BUDGET	PERIOD	TO DATE	PERIOD	TO DATE	PERIOD	TO DATE	PERIOD	TO DATE	VARIANCE
10	GUIDEWAYS	471,335,000	-	417,788,306	(163,615)	416,371,887	79,992	414,724,335	(163,615)	416,371,887	(1,416,419)
20	STATIONS	153,906,000	-	308,067,041	(1,640,522)	306,172,618	1,374,838	297,389,489	-	307,813,140	(253,900)
30	SUPPORT FACILITIES SOUTHWEST YARD	66,673,000	-	66,919,206	43,909	66,899,628	-	66,062,342	(22,860)	66,896,347	(22,860)
40	SITEWORK\SPECIAL CONDITIONS	235,576,000	-	404,953,359	591,661	404,058,874	1,356,418	372,520,246	680,225	406,067,762	1,114,403
50	SYSTEMS	125,132,000	-	175,073,936	77,682	174,721,772	1,125,150	158,791,649	-	175,387,848	313,911
	CONSTRUCTION SUBTOTAL (10-50)	1,052,622,000		1,372,801,849	(1,090,886)	1,368,224,778	3,936,398	1,309,488,062	493,750	1,372,536,984	(264,865)
60	RIGHT-OF-WAY	132,294,000	-	137,726,295	1,997,987	139,884,181	1,877,783	139,439,911	1,997,987	139,884,281	2,157,987
70	LRT VEHICLES	87,780,000	-	83,571,544	(1,413,470)	82,158,074	-	81,876,859	-	83,571,544	-
80	PROFESSIONAL SERVICES	273,147,000	-	501,844,251	(2,516,088)	451,644,268	2,382,439	426,431,809	(3,557,614)	500,252,095	(1,592,156)
	SUBTOTAL (10-80)	1,545,843,000		2,095,943,938	(3,022,457)	2,041,911,301	8,196,619	1,957,236,641	(1,065,877)	2,096,244,903	300,965
90	UNALLOCATED CONTINGENCY	177,157,000	-	26,056,062	-		-		1,065,877	25,755,097	(300,965)
100	FINANCE CHARGES		-	-	-	-	-	-	-		-
	TOTAL PROJECT 865512 (10-90)	1,723,000,000	-	2,122,000,000	(3,022,457)	2,041,911,301	8,196,619	1,957,236,641	0	2,122,000,000	(0)
	ENVIRONMENTAL/PLANNING - 405512	5,526,150	-	5,526,150		5,526,150	-	5,526,150	•	5,526,150	-
ENVIRONMENTAL/PLANNING - 465512		20,473,850	-	20,473,850	-	20,022,881	-	20,022,881	-	20,473,850	-
TO	TAL PROJECTS 405512 & 465512 (ENV / PLAN'G)	26,000,000	-	26,000,000	-	25,549,031		25,549,031		26,000,000	•
	TOTAL PROJECTs 405512, 465512 & 865512	1,749,000,000		2,148,000,000	(3,022,457)	2,067,460,332	8,196,619	1,982,785,671	0	2,148,000,000	(0)

^{1.} Expenditures are Cumulative through October 30, 2020.

The project numbers 405512, 465512, 865512 and 860003 are internal to Metro and are used to differentiate between environmental/planning and construction.

Original Budget:

The Board in November 2011 established the Life-of-Project (LOP) Original Budget of \$1,749 million for the Crenshaw/LAX Transit Project.

Current Budget:

In May 2020, the Board amended the LOP budget by \$90 million, increasing the Total LOP Current Budget to \$2,148 million. This action was necessary due to the extension of the Project's Substantial Completion date to December 2020 and revenue service to commence in 2021. The LOP budget was amended to provide additional funding for professional services that are required to support the completion of the Project. The required support includes Metro staff and professional services consultants who provide services to assist in the management and oversight of the Project.

Commitments:

Commitments decreased by \$3.0 million this period to \$2,067.5 million which represents 96.3% of the current budget. The total decrease is related to design-build Contract C0988 Crenshaw/LAX Transit Corridor and professional services.

The Project Staff has completed a detailed review of all commitments of the existing Purchase Order and de-committed funds under line items that have been cancelled and superseded by other Modifications as well as items that have been reallocated to other Metro projects.

^{2.} Expenditures exclude \$6.6 million for State Board of Equalization (SBOE) decision to tax LRT Vehicle deliveries since August 2016. Metro is appealing the decision but paid tax so as not to incur any late fees.

Expenditures:

Expenditures increased by \$8.2 million this period to \$1,982.8 million which represents 92.3% of the current budget. The total increase is for costs associated with design-build Contract C0988 Crenshaw/LAX Transit Corridor, real estate, and professional services.

Current Forecast

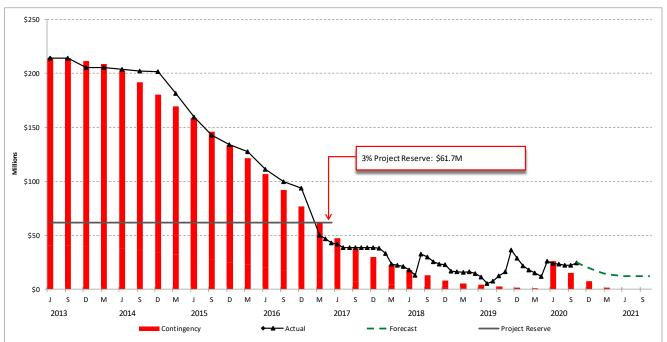
The total current forecast remains the same as the total current budget.

Non-Crenshaw/LAX Transit Project Funded Scope of Work

The costs shown in the table below are not part of Crenshaw/LAX Transit Project costs but are funded by other Metro projects using the services of the alignment design-builder (Contract C0988).

C0988 NON-CRENSHAW/LAX TRANSIT PROJECT FUNDED SCOPE OF WORK									
DESCRIPTION		CURRENT BUDGET		COMMITMENTS		EXPENDITURES		CURRENT FORECAST	
DESCINII FION	PERIOD	TO DATE	PERIOD	TO DATE	PERIOD	TO DATE	PERIOD	TO DATE	VARIANCE
405556 SYSTEMWIDE TRANSIT PLANNING	-	320,035	-	320,035	-	320,035	-	320,035	ı
210090/93 FARE GATE PROJECT	-	4,891,226	-	4,891,226	18,250	4,488,180	-	4,891,226	-
210152 CRENSHAW/LAX BUS TRANSFER FACILITY	-	2,200,000	-	2,200,000	179,665	1,930,483	-	2,200,000	-
460303 AIRPORT METRO CONNECTOR	-	37,914,465	-	37,360,028	-	37,360,028	-	37,914,465	•
500013 C/LAX LAWA SCOPE OF WORK	-	1,575,362	-	581,918	-	520,666	1	1,575,362	
405522 HIGHWAY PLANNING	-	105,373,900	-	105,457,668	-	105,402,636	-	105,373,900	-
TOTAL	-	152,274,988	-	150,810,875	197,915	150,022,028	-	152,274,988	•





Cost Contingency Drawdown Analysis

In May 2020, the Board amended the LOP budget by \$90 million, increasing the Total LOP Current Budget to \$2,148 million. The increase included \$14.2 million for additional unallocated contingency. The drawdown plan is correlated to anticipate risk trends and measures drawdown moving forward.

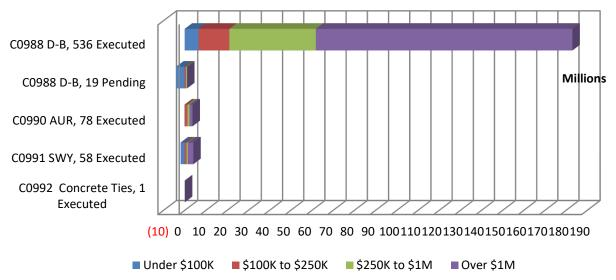
Included in the project contingency drawdown is a 3% project reserve threshold. The Board is to be notified when it becomes necessary to drawdown contingency below the project reserve line to cover project costs. This notification request was adopted by the Metro Board of Directors in September 2012. In February 2017, the project contingency drawdown curve went below the 3% project reserve level and the Board was notified.

This month, \$1,065,877 was added to the contingency. The remaining total project contingency (allocated and unallocated) is \$25,755,097.

PROJECT COST CONTINGENCY (through 27-Nov-2020)									
UNITS IN DOLLARS	UNITS IN DOLLARS								
	Original Contingency	Previous Period	Current Period	To-Date	Remaining Contingency (Forecast)				
Unallocated Contingency	173,500,000	(148,810,781)	1,065,877	(147,744,904)	25,755,097				
Allocated Contingency	40,366,792	(40,366,792)	-	(40,366,792)	-				
Total Contingency	213,866,792	(189,177,573)	1,065,877	(188,111,696)	25,755,097				

SUMMARY OF CONTRACT MODIFICATIONS





	C09	88	C09	90	COS	91	C09	92	_	4-1	
536 Execute		Executed	78 Executed			58 Executed		1 Executed		Total	
Under \$100K	\$	5,147,929	\$	(70,251)	\$	(1,918,854)	\$	81,738	\$	3,240,561	
\$100k to \$250K	\$	14,744,952	\$	1,280,184	\$	875,202	\$ -		\$	16,900,338	
\$250K to \$1M	\$	40,778,058	\$	984,662	\$	590,334	\$		\$	42,353,054	
Over \$1M	\$	121,191,340	\$	1,417,202	\$	2,590,000	\$ -		\$	125,198,542	
Total Contract MODs	\$	181,862,278	\$	3,611,797	\$	2,136,682	\$	81,738	\$	187,692,495	
Contract Award Amount	\$	1,272,632,356	\$	7,827,500	\$	172,312,695	\$	2,161,297	\$	1,454,933,848	
% of Contract MODs		14.29%		46.14%		1.24%		3.78%		12.90%	

Five hundred and thirty-five (535) changes with a total value of \$181.8 million have been executed since award of Contract C0988. There are an additional nineteen (19) changes with a total credit value of \$3.9 million pending the administrative approval process.

Seventy-eight (78) changes with a total value of \$3.61 million have been executed for completed Contract C0990.

Fifty-eight (58) changes with a total value of \$2.14 million have been executed since award of Contract C0991.

One (1) change with a value of \$81,738 was executed for completed Contract C0992.

Percent of Contract modifications equals the total Change modifications divided by the Contract Award amount

DISADVANTAGED BUSINESS ENTERPRISE (DBE)

Contract C0988 Crenshaw/LAX Transit Corridor Design-Build

(Reported Data as of September 2020)

•	DBE Goal (Design) – Anumerically expressed	20.00%
	percentage of funds apportioned to Design Contracts	
	and is calculated based upon the relative availability	
	of DBE firms as compared to all firms in the relevant	
	geographic market area.	

•	Current DBE Commitment – Total DBE	\$25,799,791	(20.00%)
	Committed Dollars divided by Total Contract		
	Value for Design or Construction.		

• Current DBE Participation – Total amount \$30,211,430 (21.57%) paid to date to DBEs divided by the amount paid to date to Prime.

Twenty-Six (26) Design subcontractors have been identified to-date

•	DBE Goal (Construction) - A numerically	20.00%
	expressed percentage of funds apportioned	
	to Construction Contracts and is calculated	
	based upon the relative availability of DBE firms as compared to all firms in the relevant geographic	
	market area.	

•	DBE Commitment - Contract commitment	\$259,865,769	(20.00%)
	divided by current contract value for Cor	nstruction	

•	Current DBE Commitment - Actual		
	commitments as Construction work is	\$290,627,130	(22.37%)
	awarded		

Current DBE Participation - Total amount paid to date to DBEs divided by the amount paid to date to Prime (\$1,215,211,181)
 Current DBE Participation - Total samount paid to date to DBEs divided \$341,407,161 (27.80%)

Three Hundred Forty-Six (346) Construction subcontractors have been identified to-date.

PROJECT LABOR AGREEMENTS (PLA)

Contract C0988 Crenshaw/LAX Transit Corridor Design-Build

(Reported Data as of September 2020)

•	Targeted Worker Goal – Construction work to be performed by residents from Economically Disadvantaged Area of LA County	40.00%
•	Targeted Worker Current Attainment	59.33%
•	Apprentice Worker Goal – Construction work to be performed by Apprentices	20.00%
•	Apprentice Worker Current Attainment	23.99%
•	Disadvantaged Worker Goal – Construction work to be performed by Disadvantaged Workers whose primary place of residence is within LA County	10.00%
•	Disadvantaged Worker Current Attainment	10.61%

Crenshaw/LAX Transit Project Monthly Project Status Report

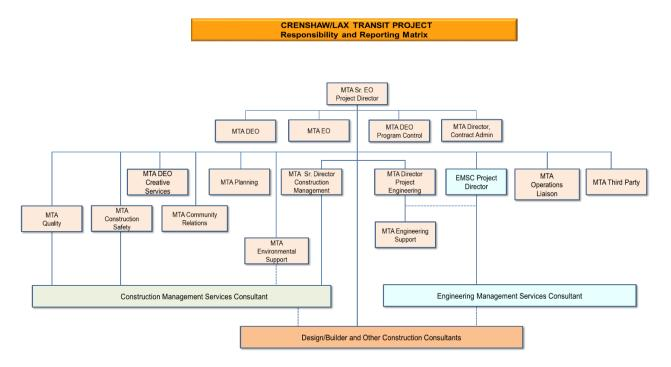
FINANCIAL/GRANTS

NOVEMBER 2020		S	ΓΑΤ	JS OF FUNDS	BY	SOURCE					
	(A)	(B)		(C)		(D)	(D/B)	(E)	(E/B)	(F)	(F/B)
	ORIGINAL	TOTAL		TOTAL		COMMITMEN		EXPENDITU		BILLED TO	
SOURCE	BUDGET	FUNDS		FUNDS		COMMITTIVIE	110	EXI LIVETTO	I	SOURCE	ONDING
		ANTICIPATED		AVAILABLE		\$	%	\$	%	\$	%
FEDERAL - CMAQ	68.200	137.100		104.000		117.230	86%	115.969	85%	104.000	76%
FEDERAL - SECTION 5309 BUS CAPITA	8.600	8.563		8.563		8.563	100%	8.563	100%	8.563	100%
FEDERAL - REGIONAL STP	20.000	103.116		103.116		101.374	98%	92.414	90%	91.243	88%
FEDERAL - ALTERNATIVE ANALYSIS	1.200	1.200		1.200		1.200	100%	1.200	100%	1.200	100%
FEDERAL - TIGER II	-	13.904		13.904		13.904	100%	13.904	100%	13.904	100%
	36.522										
STATE REGIONAL IMPROVEMENT PRO	30.522	36.600		36.600		36.600	100%	36.600	100%	36.600	100%
STATE PPM	0.178	0.178		0.178		0.178	100%	0.178	100%	0.178	100%
STATE PROP 1B PTMISEA	201.200	128.950		128.950		128.950	100%	128.950	100%	128.950	100%
STATE PROP 1 B LOCAL PARTNERSH	-	49.529		49.529		49.529	100%	49.529	100%	49.529	100%
MEASURE R - TIFIA LOAN	545.900	545.900		545.900		545.900	100%	545.900	100%	545.900	100%
MEASURE R 35%	661.100	512.445		512.445		512.445	100%	494.892	97%	432.502	84%
CITY CONTRIBUTION	52.400	101.707		101.707		43.558	43%	43.558	43%	40.707	40%
GENERAL FUNDS		54.300		54.300		54.300	100%	54.300	100%	54.300	100%
MISC. REVENUE		1.700		1.700		1.700	1.000				
PROPOSITION C 25% HIGHWAY	148.900	392.758		392.758		391.979	100%	391.979	100%	391.979	100%
PROPOSITION C 40% DISCRETIONARY	-	0.000		0.000		-	-	-	0%	-	0%
PROPOSITION A 35% RAIL CAPITAL	4.800	4.850		4.850		4.850	100%	4.850	100%	4.850	100%
MEASURE M		55.200		55.200		55.200	0%				
TOTAL	1,749.000	2,148.000		2,114.900		2,067.460	96%	1,982.786	92%	1,904.405	89%
OTES: EXPENDITURES ARE CUMULATIVE THE TOTAL NEW LOP APPROVED IN MAY 2 ORIGINAL BUDGET BASED ON BOARD	2020 IS \$2,148	BM.		FUNDING/EXP	EN	DITURE PI A	N.				

⁴ EXPENDITURES EXCLUDE \$6.6 MILLION FOR STATE BOARD OF EQUALIZATION DECISION TO TAX LRT VEHICLE DELIVERIES SINCE AUGUST 2016 (METRO APPEALING DECISION BUT PAID TAXES TO NOT INCLUDE LATE FEES).

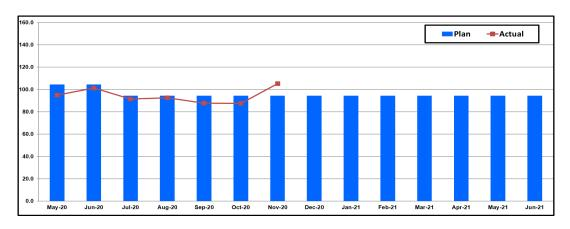
PROJECT ORGANIZATION AND STAFFING

The design-build contract is being managed by joint team of Metro and consultant personnel jointly located at the Integrated Project Management Office (IPMO).



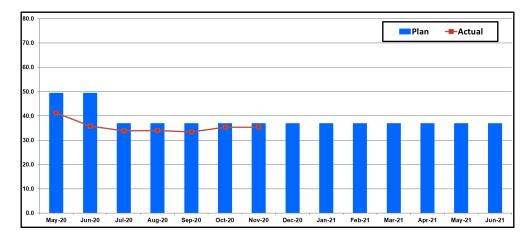
The project staffing charts have been updated with a revised FY21 staffing plan. The overall FY21 Total Project Staffing Plan averages 94.5 Full Time Equivalent (FTEs) per month consisting of 36.9 for Metro Agency staff, 46.3 for Construction Management Support Services Consultant and 11.3 for Design and Engineering Support Services Consulting staff.

For November 2020, total project staffing were 105.2 FTEs for the month consisting of 35.3 FTEs for Metro's project administration staff, 56.8 FTEs for Construction Management Support Services Consultant and 13.1 FTEs for Design and Engineering Support Services Consulting staff.

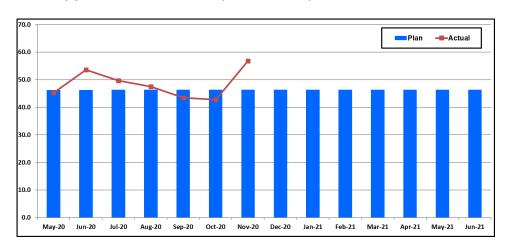


Crenshaw/LAX Transit Project Monthly Project Status Report

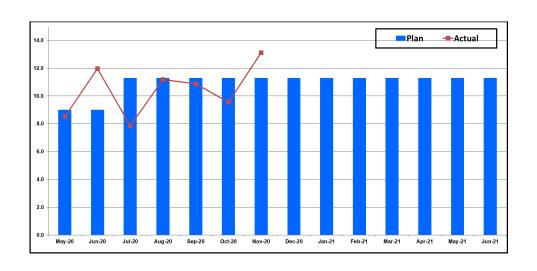
Metro Staff



CM Support Services Staff (Consultant)



Engineering Services Staff (Consultant)



Staffing by Group

The opposing graphs represent planned vs. actual staffing levels by group.

Metro staffing includes full time staff located in the IPMO as well as part-time support located at Gateway Headquarters.

Staffing plans are developed for each fiscal year based on project needs.

REAL ESTATE

- Metro has obtained Right-of-Entry (ROE) agreements for most properties requiring access due to revised construction schedule.
- Metro is working on initiating process for Street Vacations / Dedications.

QUALITY ASSURANCE

- Attended weekly Quality Team Meetings with WSCC Lead Quality personnel.
- Obtained weekly update for items related to City of Los Angeles Bureau of Contract Administration (ConAd).
- WSCC Quality issued one (1) Nonconformance Report (NCR) during this period.
- Metro Quality reviewed the CWP for Stainless Steel Sheet Metal.
- No Readiness Review meetings were conducted during this period.
- Metro Quality participated in Internal Project Review Weekly Meetings.
- Metro Quality reviewed procedures and participated in project closeout meetings.
- Metro Quality continued conducting the 2020 Project Annual Audit.
- Metro's Independent Testing Lab (ITL) was not scheduled to perform verification inspections, material sampling and testing during this month.

ENVIRONMENTAL STATUS

- Noise and vibration spot checks continue to be conducted weekly at multiple sensitive locations, and at locations of new activities along the project alignment.
- SWPPP inspections of all project areas were conducted weekly by WSCC and spot checks by Metro to observe site conditions and report on performance of stormwater protection Best Management Practices and overall housekeeping.
- No fugitive dust complaints were received during the reporting period.
- EMS and Environmental Compliance Progress meetings were held during this reporting period on 11/06/20 and 11/19/20.
- Spot check nighttime noise monitoring was performed by Metro on 11/09/20, 11/14/20, 11/20/20, and 11/21/20, and 11/30/20. Nighttime noise exceedances were observed on one night (11/14) by Metro environmental inspectors. WSCC personnel were informed of the exceedances and corrective actions were taken.

CONSTRUCTION/COMMUNITY RELATIONS

- Continued working with WSCC to minimize the impacts of full street and lane closures along the Crenshaw/LAX Transit Project.
- Circulated bilingual public notice for project construction activities. The notices were distributed via-email, social media platforms, and hand delivered to stakeholders, and phone calls were made to stakeholders directly impacted by construction activities.
- Continued coordinating with WSCC to mitigate impacts to businesses and residents along the Crenshaw/LAX Transit Project.
- Ongoing coordination with WCSS and Metro Bus Operations to plan for bus detour routes to accommodate lane reductions and closures required to implement construction activities.
- Continued outreach to area stakeholders including the LAX area regarding ongoing construction activities, mitigation measures and train testing.
- Continued outreach to key stakeholders and community organizations via-phone calls, emails, and virtual briefings.
- Planning and organizing for the January 2021 virtual community construction update meeting.
- Ongoing virtual presentations to key stakeholder groups.
- Ongoing coordination and partnership with first responders and city staff to address issues with homeless encampments, traffic plans and street closures.

CREATIVE SERVICES

- Participated in weekly Art Program and Signage coordination meetings with DB Contractor
- Coordinated RFI responses for sign fabrication
- Reviewed shop drawings for Aviation Art Fence, West Station TVM Art Panels, Mosaic Glass Tile, and Porcelain Enamel Steel Artworks at Station Canopies and At-Grade Stations
- Reviewed Contractor submitted Work Plan for Mosaic Art Tile Installation
- Reviewed Requests for Information for Mosaic Artwork at Expo Station, and Art Glass Gasket at pavilion entrance locations.

SAFETY AND SECURITY

- Conducted Monthly All Hands Safety & Security meeting with WSCC on 12/17/2020 and the following topics were discussed- Track Allocation, incident review, staffing plan update, COVID- 19 reporting procedures, ventilation, Energization and weekend work.
- Participated in WSCC's daily briefings regarding lessons learned, participated in weekly Monday Safety huddles/Safety briefings at EXPO, MLK and VERNON stations, weekly progress/scheduled meetings where we discussed safety related issues.
- Participated in the Wednesday weekly corporate safety conference call to update the safety team emphasis on coverings and shields and construction safety activities.
- Monitored underground stations and alignment and participated in the weekly Monday, Wednesday and Friday safety walks surveying construction activities daily including weekends to ensure compliance with contract specifications.
- Total Days Away (DART) Injury Rate: Six (6) Days Away from Work (DART) Injuries is 0.1. The National Ave is 1.7.
- Project to Date Total Days Away Rate (561 Days Away from Work) is 12.2. (No National Published Rate. Contract C0988 (WSCC) completed 113,547.74 work hours with (0) recordable/Days Away from Work injury for the month of November 2020. Total Project to Date work hours is 10,415,504.5 with a total of one hundred and two (102) recordable incidents. The Project Recordable Rate is 2.00
- The Bureau of Labor Statistics (BLS) average recordable rate per 200,000 work hours is 2.5

	CHRONOLOGY OF EVENTS
November 2011	Board approved the Life-of-Project Budget of \$1.749 billion.
December 30, 2011	Received Record of Decision from FTA.
March 12, 2012	Received Statement of Qualifications for Contract C0988 C/LAX Transit Corridor.
May 30, 2012	Awarded Contract No. C0990 C/LAX Advanced Utility Relocations to Metro Builders and Engineers Group LTD.
May 23, 2013	Board amended the Agency's FY14 Proposed Budget to include funding of \$80 million for an underground station at Leimert Park Village as part of the baseline project.
June 27, 2013	The Board awarded Contract C0988 Crenshaw/LAX Transit Corridor to Walsh-Shea Corridor Constructors.
September 10, 2013	Issued Notice to Proceed to Walsh-Shea Corridor Constructors, Contract C0988 Crenshaw/LAX Transit Project.
December 5, 2013	The Board approved Memorandum of Understanding with the Los Angeles World Airports for a parallel design and possible construction modifications near Aviation/Century Station to accommodate elements of LAWA's SPAS.
December 5, 2013	The Board awarded Contract C0992 with Rocla Concrete Tie, Inc, for the procurement of concrete ties and assembly items.
January 21, 2014	A Groundbreaking Ceremony was held at the Crenshaw/Exposition Station.
January 23, 2014	The Board awarded Contract C0992A Rail and Bumping Posts to LB Foster Rail Technologies Corp.
August 21, 2014	Substantial Completion issued for Advanced Utility Relocations Contract C0990.

CHRONOLOGY OF EVENTS (Continued)	
May 28, 2015	The Board awarded Contract C0991 Division 16: Southwestern Yard to Hensel Phelps/Herzog JV. Also increased by \$22.0 million the Life of Project Budget for the Southwestern Yard Project to a new amount of \$307.2 million.
May 28, 2015	The Board approved Design Option 3 for the track alignment to accommodate the future Metro Connector Transit Station (96 th St. Station).
June 29, 2015	Issued Notice to Proceed to Hensel Phelps/Herzog JV, Contract C0991 Division 16: Southwestern Yard.
April 27, 2016	The Tunnel Boring Machine was launched and drilling from north to south of the alignment started.
May 7, 2016	Held Halfway There Community Celebration at Leimert Park marking the halfway point of the project.
May 27, 2016	Held Groundbreaking Ceremony for the Southwestern Yard (Division 16).
April 6, 2017	The northbound tunnel boring machine completed mining with the hole thru at Leimert Park Station.
June 15, 2018	Restoration of the road over the three underground stations along Crenshaw Blvd. commenced at Leimert Park Station area and the atgrade transition section.
January 30, 2019	Substantial completion was achieved by the Southwestern Yard (Division 16) Contract C0991 Contractor, Hensel/Phelps/Herzog JV.
May 28, 2020	The Board amended the Life-of-Project budget by \$90 million for a new total of \$2,148 million. The Project Schedule was revised to reflect a 2021 revenue service date.